Meet the relatives: a reintroduction to the clinical pharmacology of 'typical' antipsychotics (Part 2)[†]

ARTICLE

David Cunningham Owens

SUMMARY

This second of two articles on the 'typical' ('first-generation') antipsychotics covers nonphenothiazines: thioxanthenes (flupentixol and zuclopenthixol), butyrophenones/diphenylbutylpiperidines (including one-time world marketleader haloperidol, and pimozide) and sulpiride, for many years the only substituted benzamide available in the UK. Several tolerability issues ascribed specifically or more frequently to older antipsychotics are also discussed.

DECLARATION OF INTEREST None.

This is the second of two articles reviewing the antipsychotic drugs often referred to as 'firstgeneration', 'conventional' or 'typical' – in reality, compounds marketed before 1993. The first article considered phenothiazines (Owens 2012, this issue). Here, I review the thioxanthenes, butyrophenones (plus the closely related diphenylbutylpiperidines) and substituted benzamides currently available in the UK in oral formulations. As maximising prescribing choices depends on an individualised 'risk-benefit appraisal', the article also considers safety and tolerability issues more prevalent or reported more frequently with the older compounds.

Thioxanthenes

Thioxanthenes were synthesised in Denmark in 1958 and represent only a slight structural modification to the phenothiazine molecule. However, the substitution of carbon for nitrogen at position 10 means that these molecules exhibit stereoisomerism – i.e. R_2 substitutions can attach in mirror-image ways. The pharmacological consequence is substantial, in that only one isomer (the *cis* or *Z*)^a is an effective D_2 dopamine receptor antagonist. Although widely used internationally, the first thioxanthene, chlorprothixene, was not marketed in the UK.

Flupentixol (flupenthixol) (Table 1)

Flupentixol is the thioxanthene analogue of fluphenazine and, although mainly used in the UK in its decanoate formulation as a depot, is also available (as dihydrochloride) in tablet form, a presentation traditionally popular with general practitioners.

Flupentixol (along with fluphenazine) is among the most potent of all antipsychotics. This, combined with a relatively benign general adverse effect profile, makes it one of those antipsychotics most likely to be subject to unnecessary dose escalations. Minimum effective dose and true equivalence are therefore hard to assess. Usually assumed to be around 50 times more potent than chlorpromazine (Atkins 1997; Gardner 2010), in reality the figure may be closer to 100 times (Wyatt 1976). Certainly, even taking a conservative view of its relative antipsychotic potency, the British National Formulary (BNF) recommendations of up to 18 mg/day for oral use still seem excessive (British Medical Association 2012). Its half-life (~19-39h) makes it comfortably suitable for oncedaily dosing (Jorgensen 1980).

In addition to powerful D_2 actions, flupentixol has anti-serotonergic $(5\text{-}HT_2)$ and anti-adrenergic (predominantly α_1) actions, but its activity at cholinergic sites is too little to be clinically relevant (Fig. 1). It can therefore be associated with hypotension on first oral exposure and with extrapyramidal side-effects, though with gradual introduction and doses kept low, it is generally well tolerated.^b

Flupentixol has the greatest D_1 antagonist activity of all the older antipsychotics. The significance of this is unclear for, clinically, it does not stand out as correspondingly different – apart from in one possible regard. Flupentixol has long been associated in low dose with antidepressant and anti-anxiety actions (Reiter 1969; Hall 1973; Predescu 1973; Frolund 1974; Gruber 1991). Most reports are anecdotal (e.g. Trueman 1974; Becker 2002) or find easy explanation in different dose

David Cunningham Owens is

Professor of Clinical Psychiatry at the University of Edinburgh and an honorary consultant psychiatrist at the Royal Edinburgh Hospital. He trained originally in general medicine and neurology before turning to psychiatry, where his interests have revolved around the biological basis and treatment of psychotic disorders, especially schizophrenia He is a member of the teaching faculty of the British Association for Psychopharmacology and of the UK drug regulatory authority, the Commission on Human Medicines Professor Owens is one of the few remaining clinical academics in the UK to partake in routine general adult psychiatric practice. Correspondence Professor David Cunningham Owens, Royal Edinburgh Hospital, Kennedy Tower, Morningside Terrace, Edinburgh EH10 5HF, UK, Email: david.owens@ ed.ac.uk

[†]See pp. 323–336 and 351–352, this issue

a. The cis/trans system by which these isomers were originally known (Johnstone 1978) is ineffective for describing side-chain attachments with more than two substituents on a double bond. For complex organic compounds such as antipsychotics, the Z(zusammen, Ger: 'together': cis)/E(entgegen, Ger: 'opposite': = trans) nomenclature was adopted. b. The BNF is confused on dosing and indications for oral flupentixol, which is listed under both antipsychotics and antidepressants. In the latter case, a dosage of <3 mg/day is recommended, but the indications are 'depressive illness; psychoses', without explanation of whether 'psychoses' here means 'affective psychoses' or 'psychoses in general'. As reference to the antipsychotics section listing for the drug indicates, the BNF would consider 3 mg/day very low for schizophrenia.

		Clinica	Clinical pharmacology	λĐ				
	Recepto	vr binding	Receptor binding Liability to non-	on-target actions	Suggested ^a (clinical)			
Group Drug	Potency (D ₂)	/ Breadth	General	Extrapyramidal	equivalence to 100 mg CPZ, mg	Pros	Cons	Suggested ^a dosing
Thioxanthenes Flupentixol (flupenthixol)	ol Very high xol) (one of the most potent of all anti- psychotics)	e e s)	Low	Very high	1.5–2 As an ultra-high potency drug, assumptions favour a low-dosage interpretation of equivalence	Long-established use, especially in primary care High margin of safety Data (which are scant) suggest once-daily dosing appropriate: half-life -35 h Clear antidepressant actions, at least in mild to moderate disorder	Very high potency Few general side-effects: easy for doses to be escalated beyond EPS threshold Likelihood of adverse symptom persistence for polonged periods (long half-life/high potency) No clearly established dose regime for psychosis	<i>For psychosis</i> Initial: 3mg daily for 5–7 days, then increments of 1–3 mg at similar intervals Therapeutic: unknown (BNF recommendations of 18 mg daily probably excessive). Evaluate after stability on 6–9 mg <i>For depression</i> ^b Initial: 1 mg daily for 5–7 days, then increments 0.5 mg at similar intervals Therapeutic: BNF recommendations: max 3 mg daily
Zuclopenthixo (zuclopentixol	Zuclopenthixol) Intermediate Narrow (zuclopentixol)	te Narrow	Low	Moderate	Refined: 16 (racemate: 32.5)	High margin of safety Refined isomer (more focused action) Mildly sedative Half-life (~20 hours) suggests single dosing possible with repeat administration	Very sparse database to support antipsychotic action with oral formulation Dose-response data very weak	Initial: 10 mg twice daily for 5–7 days Then, increase by 10–12 mg every 5–7 days (with chronic dosing, once-daily administration should be possible in most instances) Therapeutic: BNF max recommendation of 150 mg probably excessive. Aim for 60–80 mg in first instance and assess
BNF, British National Formulary; CPZ, chlorpromazine; EPS, extrapyramidal side-effects	CPZ, chlorpromazii	ne; EPS, extrap	yramidal side-eft	fects.				

It- British National Formulary; CP-4, chlorpromazine; EP-5, extrapyramidal side-effects. Suggested values are based on minimum effective doses in the literature and on the author's experience. Despite established efficacy of flupentixol for mild to moderate depression, antipsychotics carry an inherent risk of EPS (especially tardive dyskinesia) not in general shared by antidepressants. , in

regimes between flupentixol and comparator drugs (Wistedt 1983), but a clinically impressive antidepressant action has been demonstrated in good trials. In a two-arm non-placebocontrolled study, Young et al (1976) found that in mild to moderate depression, flupentixol had antidepressant efficacy comparable to that of amitriptyline, with greater anti-anxiety effects. In terms of quality of life, Hertling et al (2003) found that people with schizophrenia treated with flupentixol felt subjectively more relaxed and better able to deal with stress than those on risperidone.

We have seen similar claims for many early antipsychotics, especially when the search for marketable indications was active (Owens 2012, this issue). However, a reputation for beneficial mood actions must surely have stuck to flupentixol longest and most consistently - perhaps sufficiently so to accept the claim as valid. This is the only older antipsychotic with UK approval for use in depression.

In line with recent trends, such affective benefits have been attributed to serotonergic actions (Becker 2002), but autoreceptor effects - presynaptic D₁ antagonism diminishing tonic inhibition of the transmitter synthetic enzyme tyrosine hydroxylase (or 3-monooxygenase) highlighting as they do a prominent action of flupentixol, would seem worthy of consideration. However, the notion that flupentixol's clinical pharmacology might allow it to be considered a 'partial atypical' antipsychotic (Rachid 2004) is to turn the taxonomical embarrassment of 'atypicality' (Owens 2008) seriously surreal.

Zuclopenthixol (zuclopentixol) (Table 1)

Clopentixol, the thioxanthene analogue of perphenazine, was introduced in the early 1960s, with the literature repeating an established pattern - therapeutic benefit in chronic schizophrenia unresponsive to other medications (Ban 1963; Wolpert 1967). As with flupentixol, it was originally presented as a racemic mix which, like flupentixol, has a striking impact on its pharmacology (Johnstone 1978). The pure trans (E) isomer, with minimal dopamine antagonistic activity, has little antipsychotic action, although it is highly sedative. Mixed racemates (e.g. clopentixol tablets, which have a trans:cis ratio of 2:1) share this sedative property, whereas purer cis isomers (e.g. Clopixol® depot, with a trans:cis ratio of 1:49) do so to a lesser degree (Nolen 1983). Furthermore, while the pure *cis* isomer was found to have the same antipsychotic effect, on a mg/mg basis it was approximately twice as active

Non-phenothiazine older antipsychotics for oral use: thioxanthenes

TABLE 1

as the *trans* (Gravem 1978). The purified *cis* isomer (subsequently renamed the Z isomer, incorporated in the marketed name, zuclopenthixol) was introduced to the UK in the late 1970s and is now the only form available.

Although refining the product increased potency and reduced the adverse effect profile, it did not abolish tolerability problems. Zuclopenthixol, perhaps because of its mild antihistaminic action, remains a more sedative preparation than flupentixol (even comparing depot formats) and, with little antimuscarinic activity, is prone to promote extrapyramidal side-effects (EPS) above a certain threshold, though these may be less persistent during acute treatment than those associated with haloperidol (Heikkila 1992).

Unfortunately, that threshold is hard to determine as, once again, the dose-finding literature for oral formulations is poor, a particular problem when constituent components have changed. Older publications suggest chlorpromazine:clopentixol equivalence at between 4:1 and 5:1 (Wyatt 1976; Rey 1989), though a more recent perception is of greater relative potency (~10:1; Gardner 2010). Some early trials utilised restraint in dosage (e.g. Wolpert 1967: 50 mg/day), but most studies on which equivalence tables are based used much higher doses (e.g. Serafetinides 1972: average 227 mg/day). The problem of older studies using racemic mixes in which sedative properties may have contributed to the therapeutic 'package' is insurmountable, and zuclopenthixol equivalence at, say, 8:1 (Gardner 2010) is largely guesswork. Certainly, the drug is best considered as of intermediate potency (doses in tens of milligrams per day; see Owens 2012, this issue), with efficacy likely at the lower end of BNF recommendations (i.e. $\leq 80 \text{ mg/day}$) and possibly as low as 60 mg(Gardner 2010). The BNF also places a singledose restriction (40 mg) on zuclopenthixol (British Medical Association 2012). Although somewhat more active at noradrenergic sites than flupentixol, clinical experience would not suggest particular blood pressure concerns to justify such caution, especially with repeat dosing.

Unlike injectable formulations, oral zuclopenthixol has never enjoyed prescribing prominence with psychiatrists in the UK, for reasons that are not clear. Nonetheless, with a mildly sedative profile and wide dose range, tablet formats have probably been underutilised in specialist practice.

Butyrophenones (phenylbutylpiperidines)

Haloperidol, the foundation butyrophenone, was discovered through the pharmacologist



FIG1 Receptor binding profiles of some thioxanthene antipsychotics by percentage of total binding contributed to by each transmitter type (after Hyttel 1985).

Paul Janssen's interest in the effects of physical properties on complex organic molecules. By subjecting pethidine (meperidine) to heat, he created nor- (or desmethyl-) pethidine, which when itself heated, transformed more or less to haloperidol. By 1988, the 30th anniversary of this elegant finding, haloperidol was the world market-leader antipsychotic in sales terms. What was not clear was how much its widespread use in US emergency rooms contributed to stellar sales, although by the late 1980s the shift in American psychiatry towards high-potency antipsychotics - and its detrimental consequences in terms of increased liability to extrapyramidal side-effects - had already been highlighted (Baldessarini 1984). The prominence haloperidol still holds in US practice can be seen in more recent consensus equivalence recommendations (Kane 2003), which are based on this, and not chlorpromazine, as the standard.^c There is, of course, no reason why haloperidol should not be considered the standard antipsychotic for reference purposes - provided one can be confident that this is a drug that clinicians have traditionally used thoughtfully, with restraint. The evidence does not support such an assumption (Owens 2008).

Haloperidol (Table 2)

Haloperidol was traditionally referred to as a 'selective' dopamine antagonist (Hyttel 1985) and, although there is some truth to this, others can lay better claim to the title (see below). It is, however, active across the dopamine receptor family, and at D_2 subtypes in particular produces among the greatest affinities of any antipsychotic. It has modest 5-HT $_{\rm 2A}$ actions and slightly greater affinity for α_1 receptors (Fig. 2). As a result, it can be associated with hypotension, though this is usually mild, restricted to postural effects and rapidly habituates. For this reason haloperidol, along with other butyrophenones, has long been seen as suitable for parenteral administration, though the intravenous route should always be used with care and appropriate monitoring.

c. Cementing the US trend away from chlorpromazine as reference antipsychotic, Gardner *et al* (2010) also chose as the standard haloperidol for parenterals – and olanzapine for orals.

r antipsychotics for oral use: butyrophenones
TABLE2 Non-phenothiazine older

				Clinical pt	l pharmacology	6 N				
			Receptor binding		iability to no	Liability to non-target actions	Suggested ^a (clinical)			
Group	Type	Drug	Potency (D ₂)	Breadth	General	Extrapyramidal	equivalence to 100mg CPZ, mg	Pros	Cons	Suggested ^a dosing
Butyrophenones	Phenylbutyl- piperidine	Haloperidol Very high Narrow	Very high	Narrow	Low	Very high (possibly the greatest liability of all antipsychotics)	رن ت	Long-established use Very high margin of safety Relatively low liability to general adverse effects, making parenteral use feasible (with caution): thus, invaluable in prevention/management of psychiatric emergencies	Perceived as an easy drug to use, obscuring the reality Very high potency/affinity Very high (? unique) liability to promote EPS Likelihood of adverse symptom persistence for prolonged periods (months) Professional perception of dosage substantially higher than pharma- cology suggests (strong tendency to overuse)	Perceived as an easy drug to use, obscuringAim to assess efficacy in doses drug to use, obscuringdrug to use, obscuring the reality<5 mg/day in first instance
	Diphenylbutyl- Pimozide piperidine	Pimozide	Very high (among the highest of all anti- psychotics)	Very narrow ('highly selec- tive')	Low (but possible ion channel antagonism)	Very high	1 (possibly 1.5)	Longest half-life of old antipsychotics (50+ h) Been shown in randomised controlled trials to be suitable for intermittent dosing ? Particular advantage with poor adherence	Ion channel activity may increase risks: implicated in sudden death at high dose ECG monitoring specifi- cally recommended High EPS liability with symptom durability (months)	Initial: 2mg daily for 7 days Then, increase by 2mg every 7–10 days Therapeutic: keep daily doses ≤6–8mg if possible (when con- comitant anticholinergics may not be necessary) BNF max recommendation (20mg) should be viewed as high (unless as part of a planned 'intermittent exposure' strategy)
BNF, British National Formulary, CP2, chlorpromazine, ECG, electrocardiogram: EPS, extrapyramidal side-effects. BNF, British National Formulary, CP2, chlorpromazine, ECG, electrocardiogram: EPS, extrapyramidal side-effects. a. Suggested values are based on minimum effective doses in the literature and on the author's experience. b. Haloperidol has a long half-life and is easily suited to once-daily dosing. Spreading doses during acute treatme	Formulary: CPZ, chl are based on minimi ong half-life and is u	lorpromazine; E um effective do easily suited to	CG, electrocal ses in the liter once-daily do	rdiogram; EPS, rature and on 1 sing. Spreadin	, extrapyramidal the author's exp ig doses during a	BNF, British National Formulary; CPZ, chlorpromazine; ECG, electrocardiogram; EPS, extrapyramidal side-effects. a. Suggested values are based on minimum effective doses in the literature and on tha author's experience. b. Haloperidol has a long half-life and is easily suited to once-daily dosing. Spreading doses during acute treatment may help control non-specific symptoms.	lp control non-specific s	symptoms.		

The drug has no significant antihistaminic or antimuscarinic actions (Chew 2008). This lack of inherent anticholinergic activity could, in such a potent dopamine antagonist, account for a high liability to EPS and an accordingly poorer performance compared with other antipsychotics with broader binding profiles (Rosenheck 2005). Haloperidol is, however, also among the most active compounds at sigma-1 (σ_1) receptors (Largent 1987; Cobos 2008) and, although the clinical significance of this remains unclear, it has been suggested that these receptors play a role in control of voluntary movement, especially through modulation of muscle tone.

Haloperidol is the high-potency antipsychotic par excellence, with all the advantages and disadvantages that come with that sobriquet. The advantages lie with a therapeutic index that is highly favourable - the drug retains a remarkable margin of safety over a seemingly limitless dose range. At the 30th anniversary meeting held in Antwerp in 1988, the pioneering psychopharmacologist Dr Frank Ayd caught his audience's attention by describing a patient who received over 700 mg in 24 h! In translating a therapeutic index to practice, however, excellent safety becomes all too often confused with excellent tolerability - and therein lies the core of the disadvantages. Because of its limited receptor binding profile, haloperidol may be safe, but because of its exceptional antidopaminergic potency (and possibly actions at other sites), its EPS tolerability is very poor perhaps uniquely so (Owens 1999) - making this, in my experience, a 'difficult' drug for doctors to prescribe.

This aspect of 'difficulty of use' can be related to evidence suggesting that, for maximal subjective experience, a very low dose in the range of 2.5 mg haloperidol achieves the ideal D_2 occupancy (de Haan 2003). These data support the view that subjective effects of antipsychotics are indeed extrapyramidally mediated and hence may reflect the inherent action of all compounds in the class (see Owens 2012, this issue).

Because haloperidol has traditionally been used in unnecessarily – sometimes cavalierly – high doses, standardising dose equivalences is difficult. Older American recommendations, based on studies at a time when restraint was more evident, suggested a chlorpromazine:haloperidol equivalence of about 40:1 (Wyatt 1976). With the gradual increase in high-potency drug use, equivalence favoured a 20:1 ratio. This tended to be the benchmark adopted in most comparator studies for new antipsychotics. However, we know that therapeutic efficacy without EPS

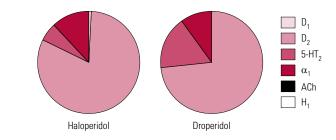


FIG2 Receptor binding profiles of two butyrophenone antipsychotics by percentage of total binding contributed to by each transmitter type (after Hyttel 1985).

can be attained with doses lower than 5 mg/ day (Rosebush 1999; Oosthuizen 2001) and that such regimes are confirmed by functional brain imagining to achieve the desired D₂ occupancy of <80% %, thereby avoiding EPS (Kapur 1997). A relative potency of 50:1 can be inferred from Davis & Chen (2004), but even these authors acknowledge that 3.3–4 mg/day was the near-maximal effective dose range. Thus, it may be more appropriate to consider chlorpromazine:haloperidol relative potency as closer to 100:1, acceptance of which would demand a considerable shift in clinical practice.

Acute (single) dosing studies suggest that haloperidol has a half-life between 14 and 36 h (Kudo 1999), making it comfortably suitable for once-daily dosing. However, as with other antipsychotics, split dosing may be better for managing non-specific symptoms. With repeat dosing, however, the half-life of haloperidol can be extended considerably - in almost half of patients, to longer than 3 days (de Leon 2004). Cumulation may be another reason for the drug's peculiar proneness to EPS. Like many, I previously advised that anticholinergics should be prescribed only if and when EPS emerged (Owens 1999), but I would now recommend, along with others (Rosenheck 2005), that with high-potency, selective drugs such as haloperidol, anticholinergics should be automatically co-prescribed (Owens 2010).

Butyrophenones are pharmacologically 'much of a muchness'. Droperidol, with similar noradrenergic and somewhat greater 5-HT activity compared with haloperidol, was for many years a mainstay of emergency treatment in the UK. It fell for 'commercial reasons', but essentially on the back of the same QTc concerns that killed thioridazine (Reilly 2000, 2002). The extent to which this reflected the drug *per se* or the emergency (and often restraint) circumstances in which it was used remains unclear (see below).

Benperidol, the only other butyrophenone available in the UK, has a similar profile to others of the group, although its antihistaminic and antiadrenergic actions are evident only at high dose (Schwarz 2005). Popular in some continental countries, especially Germany, it never found favour as an antipsychotic in the UK and is somewhat misclassified in the BNF. Here, its use has largely been restricted to controlling excessive or deviant sexual behaviour (as a so-called antilibidinal) (British Medical Association 2012). It seems unlikely that its actions in this regard, poorly established anyway, are unique, while its cost (some 50 times that of the very similar haloperidol) is exorbitant for a drug on the market for over 40 years. Its persistence is probably an historical anomaly and its cost-effectiveness hard to envisage.

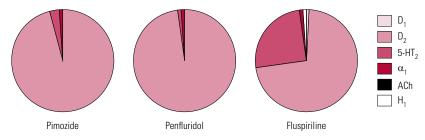
Diphenylbutylpiperidines

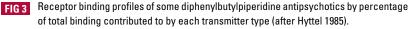
Only a relatively minor modification of the butyrophenone (or phenylbutylpiperidine) molecule produces the diphenylbutylpiperidines. These are therefore hardly a separate chemical group, although they are characterised by the longest half-lives of any of the older antipsychotics.

Pimozide (Table 2)

Pimozide can lay better claim to being a 's elective' D_2 antagonist than haloperidol (Fig. 3). It is probably the most potent of the currently available antipsychotics, with powerful affinity for D_2 receptors, in contrast to negligible D_1 and muscarinic cholinergic actions. It does interact weakly at 5-HT₂ and to a lesser extent α_1 sites, though its affinity for histamine H_1 receptors is minimal (Sekine 1999). Furthermore, pimozide has significant calcium channel antagonist properties (Galizzi 1986), implicated in both favourable (mood elevating) and unfavourable (cardiac) actions. It is also one of only a handful of antipsychotics to inhibit biogenic amine transporters to a potentially clinically significant degree (Tatsumi 1999).

Pimozide was one of a small number of drugs originally thought to be 'novel' (Owens 2008) and its use was initially targeted on 'activating' withdrawn individuals with chronic schizophrenia.





Its blockade of transporter proteins (especially the serotonin and dopamine transporters), although less than that of antidepressants, might have accounted for an 'alerting' action, but yet again such action did not withstand closer scrutiny (Sims 1975; Wilson 1982). The proposal that pimozide could also be an effective treatment for tardive dyskinesia likewise fell, any benefits probably arising simply from suppression with the use of relatively large doses (Owens 1999) or masking by Parkinsonism (Claveria 1975).

Even in the more restrained prescribing atmosphere of the 1970s, pimozide was considered to have a chlorpromazine-equivalent potency of approximately 80:1 (Wyatt 1976), an assessment that has held (Gardner 2010), though this is not a drug licensed or much used as an antipsychotic in the USA. A more conservative assessment might rate its potency as high as 100:1 to 150:1. This, combined with a long half-life (~50h, sometimes greatly extended to 150 h) is relevant to the fact that pimozide is the only orally formulated antipsychotic whose value has been demonstrated convincingly with other than daily use. Given on 4 days a week, McCreadie et al (1980) found that it was as effective in maintenance as depot fluphenazine. In an intriguing study, it was then given once weekly to a group of in-patients using the same comparator (McCreadie 1982). On the basis of prior treatment regimes, doses ranged from 10 to 60 mg pimozide once weekly. Over a 9-month period, there was no difference in relapse rates between the groups. Blood monitoring showed a peak at 8h, with return to more or less pre-administration levels after 4 days.

The study's authors suggested that weekly treatment is genuinely 'intermittent' treatment. 'Drug holidays' (when treatment is temporarily suspended) were once popular for minimising exposure and reducing the risk of tardive dyskinesia but fell into disrepute when the opposite was demonstrated - namely, an increased risk of this side-effect (Jeste 1979). McCreadie and colleagues did record increased tardive dyskinesia ratings in their pimozide group, although this may have represented 'withdrawal-emergent' rather than the prognostically more sinister 'treatmentemergent' disorder. Two important findings were that elevations in prolactin were maintained only within a 48h window post-administration, possibly suggesting lower hyperprolactin-related sideeffects, and that substantial weight loss (on average 12lb or 5.4 kg) occurred in the pimozide group.

Penfluridol and fluspirilene This work highlights a long-held dream – an oral antipsychotic suitable for once-weekly maintenance. Penfluridol (Fig. 3)

once encapsulated this but was withdrawn from most markets on safety concerns. As the above suggests, the value of such strategies might extend beyond patient preference to encompass real medical advantages. Pimozide was, however, one of the first antipsychotics to become ensnared in the 'sudden death' issue (Committee on Safety of Medicines 1990), with subsequent upper limits on daily dose (20 mg) recommended in the BNF. It is doubtful whether the doses in the above study (mean single weekly dose of 40 mg) would be acceptable now, at least without monitoring. The same principle may, however, be worth exploring with newer drugs with very long half-lives (e.g. aripiprazole).

A further unrealised dream is that of a specific antipsychotic for a specific mental state disorder, though pimozide still clings to its reputation of possessing particular efficacy in monosymptomatic hypochondriacal psychosis and related disorders (see the BNF). This view sprang largely from the work of a single Canadian group (Riding 1975a,b) and related to small numbers of patients. It lacks clinical credibility and, if one classifies disorders of this type as 'delusional disorder' variants, does not stand literature review either (Manschreck 2006).

Fluspirilene (Fig. 3) was withdrawn in the UK a number of years ago but is of interest as being technically the first 'long-acting injectable' (LAI) (for the distinction between 'LAIs' and 'depots', see Owens 2010). It is a very poorly investigated compound, but at approximately 3 weeks, its half-life appears to be the longest of any antipsychotic. It is water-insoluble and requires parenteral administration, but given weekly as an aqueous particle suspension is as effective as depots (Abhijnhan 2007). Its half-life suggests that an even longer interval between injections may be possible.

Substituted benzamides

Manipulations of the benzene ring have proved productive routes to drug development in many branches of medicine. Sulpiride, the most durable antipsychotic of the group, is a modification of the anti-emetic metoclopramide, itself a modification of procainamide.

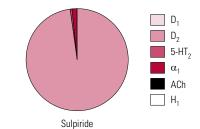
Sulpiride (Table 3)

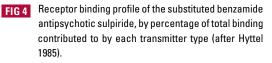
Sulpiride is the embodiment of the highly selective D_2 antagonist approach to 'anti-psychosis' (Fig. 4). With no appreciable actions at D_1 or D_4 sites, limited actions at D_3 (Strange 2001) and only the weakest at 5-HT_{2A} and α_1 receptors (not clinically significant), it is the validation in practice of the 'classical' dopamine antagonist hypothesis of antipsychotic action. It may therefore seem

perverse that it should be proposed by some as being 'atypical' (Naber 2009).

Elegant theories (e.g. limbic selectivity of action) have been constructed to explain this paradox, though an alternative pharmacokinetic explanation must not be discarded merely because it is simpler. In vitro D₂ binding suggests that sulpiride should be considered of intermediate potency, yet clinically it must be used in high - for an antipsychotic, sometimes ultra-high - doses to achieve efficacy. Benzamide is a poorly soluble substance and, unlike most antipsychotics, sulpiride is predominantly water, not lipid, soluble. As a result, its low bioavailability (~30%) reflects poor absorption not, as with most antipsychotics, heavy presystemic metabolism and/or wide distribution (Wiesel 1980; Owens 1998). Such absorption as does occur seems to take place via the clumsy mechanism of two sequential zero-order (i.e. saturable) processes (Bressolle 1992). That which is absorbed faces the further challenge of crossing the blood-brain barrier. It is to overcome these disadvantageous kinetic properties that high doses are required. This is a difficult drug to use in 'dose equivalence', as switches are likely to represent overall dose reductions from previous regimes, a point illustrated by the very low doses (~300-600 mg/day) now seen by specialists as appropriate (Gardner 2010). This is likely to be a significant reason for sulpiride still being considered 'atypical' - as it was 40 years ago (Owens 2008).d

Sulpiride's unusual and poorly acknowledged kinetics is one factor underlying a lack of consensus on equivalent dosing. Chlorpromazine:sulpiride equivalence is usually taken as being in the range of 1:2 to 1:3 (Rey 1989; Atkins 1997), which would make an upper recommended dose of around 800–1200 mg/day (maximum ~1500 mg). However, this remains a drug about which clinicians show confusion. While estimating sulpiride to be only 75% as potent as chlorpromazine, experts then suggested an identical target dose range (300–600 mg/day) for the two (Gardner 2010). The very





d. Such an explanation is even more worthy in regard to amisulpride, whose D_2 (and D_3) binding would suggest very high potency, something not borne out by clinical experience.

Non-phenothiazine older antipsychotics for oral use: substituted benzamides	
TABLE 3	

Receptor linding Lability to non-target actions equivalence to 100mg CP2, 100mg CP3, 100mg CP2, 100mg CP3, 100mg C				Clinical _F	Clinical pharmacology		Suggested ^a				
Potency (D2)BreadthConsProsConsHighVery narrowVery narrow<			Receptor	r binding	Liability to no	on-target actions	(clinical) equivalence to				
HighVery narrowVery lowLow210Excellent general and EPSShort half-life and poor(but effectMost(but effectMost(estimates musttolerabilitykinetics: split dosingmodifiedselective D2be consideredLow doses may haverecessary which, strictly,by veryantagonistin view of(autoreceptor) actions,? Particularpoor kineticunfavourable andpromoting betterin view of(autoreceptor) actions,properties)may bemay bemay bemay bemay beas ligh as 250)as ligh as 250persistence of D2 effects		Drug	Potency (D ₂)	Breadth	General	Extrapyramidal	100mg CPZ, mg	Pros	Cons	Suggested ^a dosing	
	Substituted S benzamides	Sulpiride	High (but effect modified by very poor kinetic properties)	Very narrow Most selective D ₂ antagonist	Very low	Low	210 (estimates must be considered approximate in view of unpredictable pharmacokinetics: may be as low as 130 or as high as 250)		Short half-life and poor kinetics: split dosing necessary which, strictly, should be 3 times a day ? Particular liability to promote hyperprolactinaemia Despite high-dose regimes, which imply low potency, persistence of D ₂ effects (affinity in reality high)	Initial: 200 mg ^b twice a day for 5–7 days Then increments of 200 mg ^b at similar intervals Therapeutic: Consider BNF recommendations as high 600–1000 mg/day: max ~1200–1400 mg/day (if necessary to go to the BNF recommended limit of 2.4g, consider adverse pharmacokinetic factors acting against maximising therapy) Poor response: consider splitting dose further (3 times a day) Watch for signs of hyperprolactinaemia	

a. Suggested values are based on minimum effective doses in the literature and on the author's experience. b. Difficult drug to 'fine-tune' maximally at the lower end of dose range in view of restricted tablet strengths (200 and 400 mg only). high upper dose recommended by the BNF (2.4g/ day; British Medical Association 2012) is likely to reflect a left-over from early studies, some of which utilised up to 3.2g per day. The value of 'mega-doses' has not been demonstrated and must be suspect, especially in view of the saturable absorption mechanism.

Although calculated values are discrepant, sulpiride is a drug of relatively short half-life for an antipsychotic (~6-8 h) (Jorgensen 1986) and ideally should be given a minimum of three times daily. Despite this, twice-daily regimes have become the norm but on the basis of convenience/ adherence rather than kinetics.

Sulpiride can be sedative in some patients, an action that does not find ready explanation in its known pharmacology nor, as it is largely excreted unchanged, in its metabolism. Moving beyond common receptor types, however, substituted benzamides interact with the γ -hydroxybutyrate (GHB) receptor (Ratomponirina 1998), which may have a bearing on sedative actions. Sulpiride also produces higher prolactin levels than other, broaderspectrum antipsychotics (Mannisto 1978; Harnryd 1984), something clinicians have long been aware of in increased rates of galactorrhoea. Extrapyramidal side-effects may not be the only non-target actions open to amelioration by broad receptor interactions, and brisk prolactin response may be the price that comes with high D_2 selectivity. In this regard, the highest prevalence rates for hyperprolactinaemia have been reported with amisulpride (Bushe 2008), its close relative with even greater D₂ affinity and dopaminergic selectivity.

Prescribing older antipsychotics: safety and tolerability

Antipsychotic prescribing, like all prescribing, involves an appraisal of risk run against benefit accrued (Owens 2008). At a population level, justification for antipsychotic use is easy. Untreated patients with schizophrenia have a reduced life expectancy compared with treated patients (Tiihonen 2009). Seen through this lens, 'benefit' is so massive as to easily outweigh not only tolerability but even safety issues for the class as a whole. Clinicians, however, must practise through a more sensitive lens - that focused on the individual suffering an illness defined by its own individual characteristics. With the evidence now pointing to the irrefutable fact that antipsychotics do not differ meaningfully in either efficacy or effectiveness, tolerability becomes key to 'tailored' prescribing.

Some adverse (or 'non-target') effects have been mentioned, especially those relating predictably to receptor actions, such as sedation and hypotension.

Overall, however, the list of potential tolerability issues is long (see Owens 2010) and only a few significant concerns of greater relevance to older drugs will be raised here.

QTc and sudden death

Twenty-five years ago the American Psychiatric Association set up a working party to look at sudden death syndrome (SDS) occurring in individuals taking psychotropic medications (Simpson 1987), though with antipsychotics the concern was long-standing (Hollister 1965). Although inconclusive, their report was followed by an expanding literature suggesting an association. A mechanism was subsequently outlined in prolongation of the QTc interval (the cardiac repolarisation phase corrected for heart rate), the risk emanating from the multifocal tachyarrhythmia, *torsade de pointes*. The pharmacological basis is believed to be blockade of the rapid component of the delayed rectifier potassium (I_{Kr}) channel.

It is now clear that patients receiving antipsychotics can develop prolonged QTc (Reilly 2000; Ray 2001) and that all compounds share this potential. Furthermore, epidemiological studies support an increased risk of sudden death in those taking antipsychotics (Reilly 2002; Ray 2009). However, these facts do not necessarily tell prescribers all they need to know.

Although QT prolongation may be the best predictor of serious dysrhythmias, it remains a weak one. It is an even weaker predictor of sudden death (Shah 2005; Sager 2008), leaving the literature difficult to interpret. For example, in Reilly *et al*'s (2002) sample, groups were not matched for exposure to diuretics, a major confound as hypokalaemia is known to prolong QTc (Witchel 2003); and although Ray *et al* (2009) established important dose–response relationships, the ranges devised bear little relationship to mainstream prescribing – unless antipsychotics are being used for non-specific purposes in patients vulnerable to QTc prolongation because of, for example, ischaemic heart disease.

Sudden death has been reported more often with older drugs, but one must again interpret this with caution as it largely reflects frequency of use rather than inherent risk. So-called atypicals are also implicated (Ray 2009). There is a further factor that can confound any apparent increased risk attributed to drugs, perhaps sufficiently powerful to explain the fact that with sophisticated analyses, independent effects of antipsychotics on QTc can be hard to demonstrate (Ramos-Rios 2010). 'Hyperarousal', especially in situations where emergency tranquillisation or high-dose regimes are administered, can itself be associated with QT prolongation (Bar 2007). This is thought to result from decreased parasympathetic modulation, which in turn exposes the heart to unopposed sympathetic drive ('sympathetic prolongation'). The loss of protective vagal modulation has been correlated with the severity of positive psychotic symptoms and duration of illness (Bar 2005). The circumstances associated with administering antipsychotics may thus confound the relationship between them and sudden death, something more likely to ensnare older drugs, which remain the favoured compounds for controlling disturbed behaviour. Enforced restraint and tranquillisation should always be viewed as major undertakings with the potential for serious consequences.

An electrocardiogram (ECG) as part of routine medical assessment represents good psychiatric practice. However, if the focus is solely the QTc, there is no evidence that routine ECGs are effective in detection/prediction and they are certainly not cost-effective. Of far greater importance is a detailed history, including prescription of QTprolonging drugs, and – crucially – family history of sudden premature death, heart disease and so on.

Cerebrovascular events in elderly people

In 2004, regulators received data from randomised controlled trials assessing the value of risperidone for the behavioural and psychological symptoms of dementia (BPSD) that suggested an unanticipated increase in cerebrovascular incidents. Concern extended to other new compounds, raising the question as to whether this was an issue with 'atypicals' or, of greater concern, an antipsychotic class effect.

Subsequent data have been contradictory and detailed exposition is beyond the scope of the present article. However, epidemiological findings do support an increased risk of cerebrovascular events, comparable with newer as with older drugs (Trifiro 2009) and perhaps greatest in the early weeks of exposure (Kleijer 2009). The increased risk appears to hold when the focus is narrowed to stroke, though some findings suggest that the 'atypicals' do present a slightly enhanced risk (Douglas 2008). However, Sacchetti and colleagues found the risk to be greatest (some sixfold) with phenothiazines and general frailty as opposed to dementia (Sacchetti 2008). These findings are worth noting as the study included data for stroke estimates in the unexposed elderly population that matched well with data from other international work, suggesting that the group captured a comprehensive sample. If true, this view weakens

the perception of the likes of promazine as 'benign' and of especial utility for elderly people.

Careful consideration must be given to prescribing antipsychotics for older people, especially the frail, with decision pathways clearly recorded.

Venous thromboembolism

Venous thromboembolism in patients on antipsychotics seems a lesser risk than was at one time thought, though recent work supports the view that low potency is a factor, especially in the 3 months after initiation (Parker 2010). The most likely explanation links thromboembolic events to weight gain, immobility, smoking and other lifestyle issues, but it remains possible that with phenothiazines (especially chlorpromazine), production of clot-promoting anticardiolipin antibodies is relevant.

Allergic and toxic reactions

Virtually all antipsychotics have been associated with isolated reports of allergic reactions, but the greatest risk lies with phenothiazines and, because of the ongoing frequency of its use, with chlorpromazine.

A typical hot, itching, erythematous skin rash coming on 10–14 days after first exposure and immediately on subsequent exposure affects up to 10% of patients. Hepatic dysfunction may show simply as deranged liver function tests or, in about 1% of individuals, frank jaundice. Although often described as allergically mediated, this cholestatic jaundice also comprises an element of toxicity (Owens 1998). It is usually asymptomatic, although it may be associated with nausea, fatigue, itching, etc. and, very rarely, can progress to acute liver failure. A biliary cirrhosis, generally less sinister than the idiopathic variety, can also be a serious medical development.

Between 60 and 70% of patients on long-term chlorpromazine develop autoantibodies, especially antinuclear antibodies, and polyclonal immunoglobulin M (IgM) elevations are commonly seen with phenothiazines in general (Canoso 1990). The long-term significance of immunopathic changes is unclear and although chlorpromazine has been implicated in drug-induced systemic lupus erythematosus, this is very rare and usually relatively benign.

Phenothiazines in high dose over long periods can precipitate deposition of a melanin-like substance in soft tissues, including the skin, eyes and internal organs (oculocutaneous melanosis). Many antipsychotics can sensitise to sunlight, but again the major 'culprit' is chlorpromazine. This side-effect is a mixture of phototoxicity and photoallergy, with action in the UVA range, so brightness more than heat is what matters. It results from UV-induced dissociation of the chlorine ions which stimulate damaging free radical actions (Moore 2002). Barrier creams should be routinely available to those taking chlorpromazine and those on other phenothiazines who develop itching or burning.

Antipsychotics can also produce toxic suppression of bone marrow elements and, rarely, severe allergic failure. Compared with the detail with which clozapine's effects on marrow have been charted, we know remarkably little about the long-term effects of older antipsychotics. However, even if routine monitoring reveals blood parameters within the normal or low-normal range, it is prudent to assume that in chronically treated patients, marrow is under stress with longterm antipsychotic exposure of any kind, a fact to bear in mind if clozapine-treated patients subject to polypharmacy suffer a fall in their neutrophil count and slip into 'amber' alert, when reducing/ stopping all additional medication should be the priority.

Hyperprolactinaemia

Rises in serum prolactin have been attributed to all older antipsychotics, while much has been made of the newer drugs, where it seems ill-sustained or even absent. The likelihood of hyperprolactinaemia cannot, however, be used to categorise antipsychotics into 'typical' or 'atypical'. Those newer drugs for which the phenomenon seems limited or absent are mostly of low potency with rapid dissociation characteristics $(from D_2)$ – essentially, clozapine and possibly quetiapine. Others are lower-potency compounds with broad binding profiles used in (relatively) low dose (e.g. olanzapine). A similar pattern would probably be expected with older drugs used with equal prudence. The clinical relevance of hyperprolactinaemia has been cogently argued (Dursun 2008) but remains unclear.

Extrapyramidal side-effects

Extrapyramidal dysfunction slipped (or was pushed) down the list of perceived problems associated with antipsychotic drug use but – of course – never went away. Some 'acute-end' EPS, especially acute dystonias, have undoubtedly decreased in prominence with use of newer drugs. This is probably related to a mixture of pharmacological differences (e.g. lower potency/ greater breadth of receptor interactions) and use in lower dose schedules than were previously in vogue for the older drugs. Differences in

usage might also explain diminution in rates of tardive motor disorders, though reductions here remain to be established. However, the major conceptual and practical EPS issue for clinicians is Parkinsonism, because its pervasiveness and wide boundaries have never been clearly acknowledged and clinical means of delineating it from illness and other similar phenomena are without proven validity. Nonetheless, the evidence we have is that Parkinsonism is as prominent a risk as ever (Miller 2008). The reader is referred to my previous article in *Advances* (Owens 2008) for why this remains of the utmost importance and to specialist sources for clinical accounts (e.g. Owens 1999).

The 'minimum effective dose'

While everyone agrees that treatment with all antipsychotics should revolve around the 'minimum effective dose' (Tables 1-3), what that is and how to achieve it is usually unstated. With older antipsychotics, this is partly because we do not have the data necessary to craft dosage 'algorithms' in the face of highly variable kinetic and response characteristics, and partly because management policies act against 'ideal' treatment planning. In traditional environments, psychiatrists often operate under pressure to discharge early when the timeline for 'improvement' is in reality more protracted, a deficit they cover with dose escalation. In home or community contexts, however, pressure comes from ensuring that treatment is 'adequate', as much to cover perceptions of risk as to manage active symptomatology.

The intuitive but unsound principle underlying rapid dose escalations is that response times can be shortened accordingly. Systematic review has replicated early findings that greatest improvement in psychotic symptoms in schizophrenia occurs during the first week or two of treatment (National Institute of Mental Health Psychopharmacology Service Center Collaborative Study Group 1964; Agid 2003). However, in my experience this reflects not fundamental improvement but nonspecific benefits in anxiety and general arousal, removing some of the 'drive' fuelling psychotic symptomatology. There is experimental support for such a view (Johnstone 1979). This being the case, the first priority is to avoid rapid dose escalations during the first week or two of exposure, especially since this is when kinetic parameters are changing to those of repeat exposure, which themselves may facilitate tolerability. It is also important to bear in mind that, pharmacologically, the largest dose increment of all is the one from zero to any starting regime, no matter how modest.

Thus, the key to maximising tolerability and ensuring minimum exposure with antipsychotics lies in the first few days of treatment.

One notion that has, for a second time, fallen into disregard is the 'neuroleptic threshold'. This was based on the simple, intuitive idea that once a certain D_2 occupancy is passed one has moved beyond the necessary therapeutic dose into the realms of side-effects and that this transition can be detected clinically by the presence of subtle extrapyramidal signs, the most widely discussed being changes in handwriting (Haase 1961). Once these, or any clinical markers of extrapyramidal dysfunction, emerge cautious reduction of dose should maximise the likelihood of benefit while minimising EPS risk.

Imaging work supports this principle (Farde 1992), and in the early 1990s these ideas were revived only to sink again with the introduction of new agents, with their unjustifiable reputation for beneficence. The variability of handwriting makes reliability an issue, but the principles of not increasing to a new dose until the likelihood of EPS emerging can be assessed on the existing dose, and not pushing doses beyond those that precipitate EPS, is a good framework for sound practice. Prescribers are encouraged to view BNF recommendations for escalations (e.g. every 3 days or so) as, in most instances, representing the 'rapid' end of the spectrum (British Medical Association 2102).

Conclusions

The use of older antipsychotics is not inherently more 'difficult' or more 'risky' than newer drugs. Perhaps the 'difficulty' with antipsychotics lies in trying to dispel the myths of the past two decades – that there is a group of these compounds inherently 'better' than what came before. The only thing inherent to antipsychotic drugs is that, as a class, they are all difficult to use – both for doctors who prescribe them and for patients who take them. Seeing antipsychotics as challenging therapeutic agents is the first step in acquiring the skills that utilising them to maximum effect demand and that should be part of every psychiatrist's core competencies.

References

Abhijnhan A, Adams CE, David A, et al (2007) Depot fluspirilene for schizophrenia. *Cochrane Database of Systematic Reviews* issue 1: CD001718 (doi: 10.1002/14651858.CD001718.pub2).

Agid O, Kapur S, Arenovich T, et al (2003) Delayed-onset hypothesis of antipsychotic onset – a hypothesis tested and rejected. *Archives of General Psychiatry* **60**: 1228–35.

Atkins M, Burgess A, Bottomley C, et al (1997) Chlorpromazine equivalents: a consensus of opinion for both clinical and research applications. *Psychiatric Bulletin*, **21**: 224–6.

Baldessarini RJ, Katz B, Cotton P (1984) Dissimilar dosing with highpotency and low-potency neuroleptics. *American Journal of Psychiatry* **141**: 748–52.

Ban TA, Ferguson K, Lehmann HE (1963) The effect of clopenthixol on chronic psychiatric patients. *American Journal of Psychiatry* **119**: 984–5.

Bar K-J, Letzsch A, Jochum T, et al (2005) Loss of efferent vagtal activity in acute schizophrenia. *Journal of Psychiatric Research* **39**: 519–27.

Bar K-J, Koschke M, Boettger MK, et al (2007) Acute psychosis leads to increased QT variability in patients suffering from schizophrenia. *Schizophrenia Research* **95**: 115–23.

Becker D, Grinberg Y, Weizman A, et al (2002) Association between flupenthixol treatment and emergence of manic symptoms. *European Psychiatry* **17**: 349–52.

Bressolle F, Bres J, Faure-Jeantis A (1992) Absolute bioavailability, rate of absorption, and dose proportionality of sulpiride in humans. *Journal of Pharmaceutical Sciences* 81: 26–32.

British Medical Association, Royal Pharmaceutical Society (2012) British National Formulary (63 March). BMJ Group & Pharmaceutical Press.

Bushe C, Yeomans D, Floyd T, et al (2008) Categorical prevalence and severity of hyperprolactinaemia in two UK cohorts of patients with severe mental illness during treatment with antipsychotics. *Journal of Psychopharmacology* **22** (suppl): 56–62.

Canoso RT, de Oliviera RM, Nixon RA (1990) Neuroleptic-associated autoantibodies: a prevalence study. *Biological Psychiatry* **27**: 863–70.

Chew ML, Mulsant BH, Pollock BG, et al (2008) Anticholinergic activity of 107 medications commonly used by older adults. *Journal of the American Geriatric Society* **56**: 1333–41.

Claveria LE, Teychenne PF, Calne DB, et al (1975) Tardive dyskinesia treated with pimozide. *Journal of Neurological Sciences* 24: 393–401.

Cobos EJ, Entrena JM, Nieto FR, et al (2008) Pharmacology and therapeutic potential of sigma (1) receptor ligands. *Current Neuropharmacology* 6: 344–66.

Committee on Safety of Medicines (1990) Cardiotoxic effects of pimozide. *Current Problems in Pharmacovigilance* **29**: 1.

Davis JM, Chen N (2004) Dose response and dose equivalence of antipsychotics. *Journal of Clinical Psychopharmacology* 24: 192–208.

de Haan L, Bruggen MD, Lavalaye J, et al (2003) Subjective experience and D2 receptor occupancy in patients with recent-onset schizophrenia treated with low-dose olanzapine or haloperidol: a randomised, doubleblind study. *American Journal of Psychiatry* **160**: 303–9.

de Leon J, Diaz FJ, Wedlund P, et al (2004) Haloperidol half-life after chronic dosing. *Journal of Clinical Psychopharmacology* **24**: 656–60.

Douglas IJ, Smeeth L (2008) Exposure to antipsychotics and risk of stroke: self controlled case series study. *BMJ* **337**: a1227 (doi:10.1136/bmj.a122).

Dursun SM, Wildgust HJ, Strickland P, et al (2008) The emerging physical health challenges of antipsychotic associated hyperprolactinaemia in patients with serious mental illness. *Journal of Psychopharmacology* **22** (2 suppl): 3–5.

Farde L, Norstrom AL, Wiesel FA, et al (1992) Positron emission tomographic analysis of central D1 and D2 dopamine receptor occupancy in patients treated with classical neuroleptics and clozapine: relation to extrapyramidal side-effects. *Archives of General Psychiatry* **49**: 538–44.

Frolund F (1974) Treatment of depression in general practice: a controlled trial of flupenthixol ('Fluanxol'). *Current Medical Research and Opinion* **2**: 78–89.

Galizzi J-P, Fosset M, Romey G, et al (1986) Neuroleptics of the diphenylbutylpiperidine series are potent calcium channel inhibitors. *Proceedings* of the National Academy of Science 83: 7513–7.

Gardner DM, Murphy AL, O'Donnell H, et al (2010) International consensus study of antipsychotic dosing. *American Journal of Psychiatry* **167**: 686–93.

Gravem A, Engstrand E, Guleng RJ (1978) Cis(Z)-clopenthixol and clopenthixol (Sordinol) in chronic psychotic patients: a double-blind clinical investigation. *Acta Psychiatrica Scandinavica* **58**: 384–8.

Gruber AJ, Cole JO (1991) Antidepressant effects of flupenthixol. *Pharmacotherapy*, **11**: 450–9.

Haase HJ (1961) Extrapyramidal modification of fine movements: a 'conditio sine qua non' of the fundamental neuroleptic action of neuroleptic drugs. *Review of Canadian Biology* **20**: 425–49.

Hall P, Coleman J (1973) Flupenthixol in the treatment of depressive states. *British Journal of Psychiatry* **122**: 120–1.

Harnryd C, Bjerkenstedt L, Gullberg B, et al (1984) Time course for effects of sulpiride and chlorpromazine on monoamine metabolites and prolactin levels in cerebrospinal fluid from schizophrenia patients. *Acta Psychiatrica Scandinavica Supplementum* **311**: 75–92.

Heikkila L, Eliander H, Vartiainen H, et al (1992) Zuclopenthixol and haloperidol in patients with acute psychotic states: a double-blind, multicentre study. *Current Medical Research and Opinion* **12**: 594–603.

Hertling I, Philipp M, Dvorak A, et al (2003) Flupenthixol versus risperidone: subjective quality of life as an important factor for compliance in chronic schizophrenic patients. *Neuropsychobiology* **47**: 37–46.

Hollister LE, Kosec JC (1965) Sudden death during treatment with phenothiazine derivatives. *JAMA* **192**: 1035–8.

Hyttel J, Larsen J-J, Christensen AV, et al (1985) Receptor-binding profiles of neuroleptics. In *Dyskinesia: Research and Treatment* (eds DE Casey, TN Chase, AV Christensen, et al): 9–18. Springer-Verlag.

Jeste DV, Potkin SG, Sinha S, et al (1979) Tardive dyskinesia: reversible and persistent. *Archives of General Psychiatry* **36**: 585–90.

Johnstone EC (1979) The clinical implications of dopamine receptor blockade in acute schizophrenia. In *Proceedings of an International Symposium on Neuroleptics and Schizophrenia, Cambridge 1978* (ed JM Simister): 21–8. Lundbeck.

Johnstone EC, Crow TJ, Frith CD, et al (1978) Mechanism of the antipsychotic effect in the treatment of acute schizophrenia. *Lancet* **1** (8069): 848–51.

Jorgensen A (1980) Pharmacokinetic studies in volunteers of intravenous and oral cis (Z)-flupentixol and intramuscular cis (Z)-flupentixol decanoate in Viscoleo. *European Journal of Clinical Pharmacology* **18**: 355–60.

Jorgensen A (1986) Metabolism and pharmacokinetics of antipsychotic drugs. In *Progress in Drug Metabolism Vol 9* (eds JW Bridges, LF Chasseaud): 117–74. Taylor & Francis.

Kane JM, Leucht S, Carpenter D, et al (2003) Optimising pharmacologic treatment of psychotic disorders: introduction – methods, commentary and summary. *Journal of Clinical Psychiatry* **64** (suppl 12): 1–100.

Kapur S, Zipursky R, Roy P, et al (1997) The relationship between D2 receptor occupancy and plasma levels on low dose oral haloperidol: a PET study. *Psychopharmacology (Berlin)* **131**: 148–52.

Kleijer BC, van Marum RJ, Egberts ACG, et al (2009) Risk of cerebrovascular events in elderly users of antipsychotics. *Journal of Psychopharmacology* 23: 909–14.

Kudo S, Ishizaki T (1999) Pharmacokinetics of haloperidol: an update. *Clinical Pharmacokinetics* **37**: 435–56.

Largent BL, Wikstrom H, Gundlach AL, et al (1987) Structural determinants of sigma receptor affinity. *Molecular Pharmacology* **32**: 772–84.

Mannisto PT, Korttila K, Seppala T (1978) Serum prolactin levels after a single and subchronic oral administration of chlorpromazine and sulpiride: a cross-over study in healthy volunteers. *Arzneimittel-Forschung* **28**: 76–8.

Manschreck TC, Khan NL (2006) Recent advances in the treatment of delusional disorder. *Canadian Journal of Psychiatry* **51**: 114–9.

McCreadie RG, Dingwall JM, Wiles DH, et al (1980) Intermittent pimozide versus fluphenazine decanoate as maintenance therapy in chronic schizophrenia. *British Journal of Psychiatry* **137**: 510–7.

McCreadie R, Mackie M, Morrison D, et al (1982) Once weekly pimozide versus fluphenazine decanoate as maintenance therapy in chronic schizophrenia. *British Journal of Psychiatry* **140**: 280–6.

Miller DD, Caroff SN, Davis SM, et al (2008) Extrapyramidal side-effects of antipsychotics in a randomised trial. *British Journal of Psychiatry* **193**: 279–88.

Moore DE (2002) Drug-induced cutaneous photosensitivity: incidence, mechanisms, presentation and management. *Drug Safety* **25**: 345–72.

Naber D, Lambert M (2009) The CATIE and CUtLASS studies in schizophrenia: results and implications for clinicians. *CNS Drugs* 23: 649–59.

National Institute of Mental Health Psychopharmacology Service Center Collaborative Study Group (1964) Phenothiazine treatment in acute schizophrenia: effectiveness. Archives of General Psychiatry 10: 246–61.

Nolen WA (1983) Dopamine and mania: the effects of trans- and cisclopenthixol in a double-blind pilot study. *Journal of Affective Disorders* 5: 91–96.

Oosthuizen P, Emsley RA, Turner J, et al (2001) Determining the optimal dose of haloperidol in first-episode psychosis. *Journal of Psychopharmacology* **15**: 251–5.

Owens DGC (1998) Drug treatment of schizophrenia. In *Seminars in General Adult Psychiatry* (Vol 1) (eds G Stein, G Wilkinson): 381–453. Gaskell.

Owens DGC (1999) A Guide to the Extrapyramidal Side-Effects of Antipsychotic Drugs. Cambridge University Press.

Owens DGC (2008) How CATIE brought us back to Kansas: a critical reevaluation of the concept of atypical antipsychotics and their place in the treatment of schizophrenia. *Advances in Psychiatric Treatment* **14**: 17–28.

Owens DGC (2010) Clinical psychopharmacology. In *Companion to Psychiatric Studies* (8th edn) (eds EC Johnstone, DGC Owens, SM Lawrie, et al): 227–94. Churchill Livingstone.

Owens DGC (2012) Meet the relatives: a reintroduction to the clinical pharmacology of 'typical' antipsychotics (Part 1). Advances in Psychiatric Treatment 18: 323–336.

Parker C, Coupland C, Hippisley-Cox J (2010) Antipsychotic drugs and risk of venous thromboembolism: nested case-control study. *BMJ* 341: c4245.

Predescu V, Ciurezu T, Timofte G, et al (1973) Symptomatic relief with flupentixol (Fluanxol) of the anxious-algetic-depressive syndrome complex in neurotic states: a double-blind, placebo-controlled study. *Acta Psychiatrica Scandinavica* **49**: 15–27.

Rachid F, Bertschy G, Bondolfi G, et al (2004) Possible induction of mania or hypomania by atypical antipsychotics: an updated review of reported cases. *Journal of Clinical Psychiatry* **65**: 1537–45.

Ramos-Rios R, Arrojo-Romero M, Paz-Silva E, et al (2010) QTc interval in a sample of long-term schizophrenia patients. *Schizophrenia Research* **116**: 35–43.

Ratomponirina C, Gobaille S, Hode Y, et al (1998) Sulpiride, but not haloperidol, up-regulates gamma-hydroxybutyrate receptors in vivo and in cultured cells. *European Journal of Pharmacology* **346**: 331–7.

Ray WA, Meredith S, Purushottam BT, et al (2001) Antipsychotics and the risk of sudden cardiac death. *Archives of General Psychiatry* 58: 1161–7.

Ray WA, Chung CP, Murray KT, et al (2009) Atypical antipsychotic drugs and the risk of sudden cardiac death. *New England Journal of Medicine* **360**: 225–35.

Reilly JG, Avis SA, Ferrier IN, et al (2000) QTc-interval abnormalities and psychotropic drug therapy in psychiatric patients. *Lancet* **355**: 1048–52.

Reilly JG, Ayis SA, Ferrier IN, et al (2002) Thioridazine and sudden unexplained death in psychiatric in-patients. *British Journal of Psychiatry* **180**: 515–22.

Reiter PJ (1969) On flupentixol, an antidepressant of a new chemical group. *British Journal of Psychiatry* **115**: 1399–402.

Rey M-J, Schulz P, Costa C, et al (1989) Guidelines for the dosage of neuroleptics. 1: Chlorpromazine equivalents of orally administered neuroleptics. *International Clinical Psychopharmacology* 4: 95–104.

Riding BE, Munro A (1975a) Pimozide in monosymptomatic psychosis. *Lancet* **1** (7903): 400–1.

Riding BE, Munro A (1975b) Pimozide in the treatment of monosymptomatic hypochondriacal psychosis. *Acta Psychiatrica Scandinavica* **52**: 23–30. Rosebush PI, Mazurek MF (1999) Neurologic side-effects in neurolepticnaïve patients treated with haloperidol and risperidone. *Neurology* **52**: 782–5.

Rosenheck RA (2005) Effectiveness versus efficacy of second-generation antipsychotics: haloperidol without anticholinergics as a comparator. *Psychiatric Services* **56**: 85–92.

Sacchetti E, Trifiro G, Caputi A, et al (2008) Risk of stroke with typical and atypical anti-psychotics: a retrospective cohort study including unexposed subjects. *Journal of Psychopharmacology* **22**: 39–46.

Sager PT (2008) Key clinical considerations for demonstrating the utility of preclinical models to predict clinical drug-induced torsades de pointe. *British Journal of Pharmacology* **154**: 1544–9.

Schwarz C, Hartung B, Leucht S (2005) Benperidol for schizophrenia. *Cochrane Database of Systematic Reviews* issue 2: CD003083 (doi: 10.1002/14651858.CD003083.pub2).

Sekine Y, Rikihisa T, Ogata H, et al (1999) Correlations between in vitro affinity of antipsychotics to various central neurotransmitter receptors and clinical incidence of their adverse drug reactions. *European Journal of Clinical Pharmacology* **55**: 583–7.

Serafetinides EA, Collins S, Clark ML (1972) Haloperidol, clopenthixol, and chlorpromazine in chronic schizophrenia. *Journal of Nervous and Mental Disease* **154**: 31–42.

Shah RR (2005) Drug-induced QT dispersion: does it predict the risk of torsades de pointes? *Journal of Electrocardiology* **38**: 10–8.

Simpson GM, Jefferson J, Davis J, et al (1987) *Report of the American Psychiatric Association Task Force on Sudden Death.* American Psychiatric Association.

Sims AC, Burnside IG (1975) Activity in chronic schizophrenic patients: comparison of pimozide with fluphenazine in a double blind trial. *Psychological Medicine* **5**: 161–4.

Strange PG (2001) Antipsychotic drugs: importance of dopamine receptors for mechanisms of therapeutic actions and side-effects. *Pharmacological Reviews* **53**: 119–33.

Tatsumi M, Jansen K, Blakely RD, et al (1999) Pharmacological profile of neuroleptics at human monoamine transporters. *European Journal of Pharmacology* **368**: 277–83.

Tiihonen J, Lonnqvist J, Wahlbeck K, et al (2009) 11-year follow-up of mortality in patients with schizophrenia: a population-based cohort study (FIN 11 study). *Lancet* **374**: 620–7.

Trifiro G, Spina E, Gambassi G (2009) Use of antipsychotics in elderly patients with dementia: do atypical and conventional agents have a similar safety profile? *Pharmacology Research* **59**: 1–12.

Trueman HR, Valentine MG (1974) Flupenthixol decanoate in schizophrenia. *British Journal of Psychiatry* **124**: 58–9.

Wiesel FA, Alfredsson G, Ehrnebo M, et al (1980) The pharmacokinetics of intravenous and oral sulpiride in healthy human subjects. *European Journal of Clinical Pharmacology* **17**: 385–91.

Wilson LG, Roberts RW, Gerber CJ, et al (1982) Pimozide versus chlorpromazine in chronic schizophrenia: a 52 week double-blind study of maintenance therapy. *Journal of Clinical Psychiatry* **43**: 62–5.

Wistedt B, Ranta J (1983) Comparative double-blind study of flupenthixol decanoate and fluphenazine decanoate in the treatment of patients relapsing in a schizophrenic symptomatology. *Acta Psychiatrica Scandinavica* **67**: 378–88.

Witchel HJ, Hancox JC, Nutt DJ, et al (2003) Antipsychotics, HERG and sudden death. *British Journal of Psychiatry* **182**: 171–2.

Wolpert A, Sheppard C, Merlis S (1967) An early clinical evaluation of clopenthixol in treatment-resistant female schizophrenic patients. *American Journal of Psychiatry* **124**: 702–5.

Wyatt RJ (1976) Biochemistry and schizophrenia (part IV). The neuroleptics – their mechanisms of action: a review of biochemical literature. *Psychopharmacology Bulletin* **12**: 5–50.

Young JPR, Hughes WC, Lader MH (1976) A controlled comparison of flupenthixol and amitriptyline in depressed outpatients. *BMJ* 1: 1116–8.

MCQ answers 1 b 2 d 3 d 4 e EMI matchings 1 a,d,e 2 j 3 b, f 4 a, e, f, h, k 5 c

MCQs

Select the single best option for each question stem

- 1 Of the following, the longest half-life is held by:
- a flupentixol
- b fluspirilene
- c haloperidol
- d pimozide
- e zuclopenthixol.
- 2 'Highly selective' dopamine D₂ antagonist applies most accurately to:
- a flupentixol
- b haloperidol
- c pimozide
- d sulpiride
- e zuclopenthixol.
- 3 QTc prolongation is a consequence of blockade of:
- a Ca_v2 calcium channels
- **b** GABA-chloride ionophore channels
- **c** K_{Ca} calcium-activated potassium channels
- d I_{Kr} potassium channels
- e Na_v1 sodium channels.

- 4 On the basis of a once-weekly dosing schedule, pimozide has been found to be associated with:
- a comparable maintenance effect to long-acting injectable risperidone
- **b** no tardive dyskinesia
- ${\bf c}~{\rm post-absorptive~blood~level~peak}~({\rm C}_{\rm max})~{\rm delayed}~{\rm until~day~4}$
- d prolactin levels sustained over the 7-day cyclee significant weight loss.

EMI

This question relates to both parts this article

Theme: Antipsychotic therapeutics

- Options
- a Chlorpromazine
- b Haloperidol
- c Flupentixol
- d Levomepromazine
- e Pericyazine
- f Perphenazine
- g Pimozide
- h Prochlorperazine
- i Promazine
- j Sulpiride
- k Trifluoperazine I Zuclopenthixol

Link up the most appropriate drug option(s) above with the statements below

- 1 in psychotic states, is particularly useful for sedative properties (choose 3)
- 2 is most likely to be associated with hyperprolactinaemia (choose 1)
- 3 is a moderate inhibitor of CYP2D6 (choose 2)
- 4 is approved in the UK for short-term/adjunctive use in severe anxiety (choose 5)
- 5 is approved in the UK for use in depressive states (choose 1).