www.cambridge.org/tro

## **Research Article**

Cite this article: Suazo-Ortuño I, Benítez-Malvido J, and Oropeza-Sánchez MT (2023). Functional and phylogenetic metrics to evaluate the potential of flagship species: the case of the salamander *Ambystoma ordinarium*. *Journal of Tropical Ecology*. **39**(e43), 1–11. doi: https://doi.org/10.1017/ S0266467423000251

Received: 4 August 2022 Revised: 6 July 2023 Accepted: 8 October 2023

#### **Keywords:**

Amphibian diversity; riparian zones; Sierra Madre del Sur; Species at risk; Trans-Mexican Volcanic Belt; tropical forest

**Corresponding author:** Marco Tulio Oropeza-Sánchez; Email: moropeza@cieco.unam.mx

© The Author(s), 2023. Published by Cambridge University Press. This is an Open Access article, distributed under the terms of the Creative Commons Attribution licence (https://creative commons.org/licenses/by/4.0/), which permits unrestricted re-use, distribution and reproduction, provided the original article is properly cited.



# Functional and phylogenetic metrics to evaluate the potential of flagship species: the case of the salamander *Ambystoma ordinarium*

## Ireri Suazo-Ortuño<sup>1</sup>, Julieta Benítez-Malvido<sup>2</sup> and Marco Tulio Oropeza-Sánchez<sup>2,3</sup>

<sup>1</sup>Instituto de Investigaciones sobre los Recursos Naturales (INIRENA), Universidad Michoacana de San Nicolás de Hidalgo, Av. San Juanito Itzícuaro s/n, Morelia, Michoacán, CP 58330, Mexico; <sup>2</sup>Instituto de Investigaciones en Ecosistemas y Sustentabilidad (IIES), Universidad Nacional Autónoma de México, Antigua Carretera a Pátzcuaro 8701, Morelia, Michoacán, CP 58190, Mexico and <sup>3</sup>Escuela Nacional de Estudios Superiores, unidad Morelia (ENES, Morelia), Universidad Nacional Autónoma de México, Antigua Carretera a Pátzcuaro 8701, Morelia, Michoacán, CP 58190, Mexico and <sup>3</sup>Escuela Nacional de Estudios Superiores, unidad Morelia (ENES, Morelia), Universidad Nacional Autónoma de México, Antigua Carretera a Pátzcuaro 8701, Morelia, Michoacán, CP 58190, Mexico

## Abstract

Flagship species are those chosen to raise support for broader conservation marketing campaigns and can be used as symbols of the ecosystem services and evolutionary history of particular areas. Thus, flagship species can be employed for the protection of endangered species and threatened ecosystems. Northeastern Michoacán, Mexico, is an important region for amphibian diversity but approximately 40% of its mature forest has been removed. Among northeastern Michoacán amphibians, the use of *Ambystoma ordinarium* as a flagship species is supported by its co-occurrence with other threatened amphibians along riparian zones. To support this proposal, however, it is important to assess the functional traits and evolutionary history of amphibian species sharing their habitat with *A. ordinarium*. To evaluate the potential of *A. ordinarium* as a flagship species, we estimated the functional and phylogenetic diversity of amphibian assemblages in 60 riparian zones. The results showed that amphibian assemblages sharing habitat with *A. ordinarium* presented higher functional and phylogenetic diversity than those in which this species was absent. These results highlight the potential of *A. ordinarium* as a flagship species for the protection of associated amphibian species, their functions, and evolutionary history.

## Introduction

Flagship species are those used for broader conservation marketing campaigns and are chosen based on the possession of one or more traits that appeal to the targeted audience (Verissimo et al. 2011, Verissimo et al. 2014). Among the attractive traits are the following: sharing their space with other species (or background species), having cultural significance, and playing a role in ecological processes (Andelman and Fagan 2000, Jepson and Barua 2015). For national and international conservation organisations, flagship species are used as emblems to help in fundraising. For example, the giant panda is an insignia of the World Wildlife Fund for Nature, just as the African elephant for the African Wildlife Foundation and for Save the Elephants (Clucas et al. 2008). On the local scale, flagship species can be used to establish small reserves (e.g., El Rosario Monarch Butterfly Sanctuary, in the state of Michoacán, in Mexico, or La Paz Bay whale shark refuge, in the state of Baja California, Mexico). Thus, flagship species can be employed for conservation awareness and for protection of species and ecosystems.

As a biodiversity conservation tool, flagship species can symbolise nature benefits (e.g., sea turtles for the Wider Caribbean Region; Eckert and Hemphill 2005) and the history of ecosystems (e.g., monitor lizards in the Philippines; Welton et al. 2010), in addition to extinction threat concerns. Therefore, species richness, ecological functions, and evolutionary history of other species that coincide in space and time with a flagship species should be considered. The use of functional diversity metrics can provide information about the productivity and stability of ecosystems (Tilman 2001, Mason et al. 2005). Furthermore, phylogenetic diversity metrics are useful for understanding the evolutionary history of species assemblages, as well as the processes that formed them (Winter et al. 2013). Both biological diversity metrics can be useful in defining priority conservation areas and conservation strategies, which are urgently needed for vulnerable ecosystems (Dalerum 2013).

Worldwide, riparian habitats diminished by 35% from 1970 to 2015, and Latin America has been one of the most affected regions with a loss of 59% (Darrah et al. 2019). Riparian habitats provide several ecosystem services, as well as resources for numerous faunal species (Brouwer et al. 2011, McClure et al. 2015, Land et al. 2016, Mokondoko et al. 2016, Suazo-Ortuño et al. 2011). For amphibians, which are the most threatened vertebrate group, riparian habitats are important as they frequently represent a key habitat for the completion of their life cycles (Becker et al. 2007,



Becker et al. 2010). Moreover, riparian habitats provide critical food and reproductive resources for amphibians and offer protection from desiccation in modified landscapes (Gray and Smith 2005, Peterman and Semlitsch 2014, Boissinot et al. 2015).

In the state of Michoacán, Mexico, around 40% of the original vegetation cover has been replaced by cropland and cattle pastures (Instituto Nacional de Estadística y Geografía (México) 2017). Northeastern Michoacán is a recognised endemism and diversity centre for amphibians because of environmental conditions associated with altitudinal gradients and the conjunction of two physiographic provinces: the Trans-Mexican Volcanic Belt and the Sierra Madre del Sur (Flores-Villela and Goyenechea 2003, Urbina-Cardona and Flores-Villela 2010). In northeastern Michoacán, the proportion of cropland in the landscape influences the distribution of amphibian species more than other types of vegetation cover (i.e., mature and secondary forest, pastures) or altitudinal condition (Oropeza-Sánchez et al. 2022). Thus, defining conservation strategies is urgently needed for protecting amphibian assemblages and guaranteeing both their ecosystem functions and their evolutionary history.

The endemic salamander Ambystoma ordinarium is a species at risk (IUCN 2023) that is found in northeastern Michoacán. This salamander can inhabit mature riparian forest and streams surrounded by up to 50% of cropland (Oropeza-Sánchez et al. 2021, Piñon-Flores et al. 2021). Furthermore, riparian areas inhabited by A. ordinarium showed higher numbers of amphibian species at risk (i.e., high values from the Environmental Vulnerability Index; See Table 1 from Methods Section) than areas without this salamander (Oropeza-Sánchez et al. 2022). In addition to extinction threat concerns, we propose that A. ordinarium can be considered as a flagship species in northeastern Michoacan since some other Ambystoma species are associated to the plight of conserving threatened aquatic ecosystems (e.g., Ambystoma mexicanum or A. dumerilli; Bride et al. 2008; Velarde-Mendoza 2012). These salamanders have an important role in local culture and traditional medicine, in Mexico (Díaz-García et al. 2019). Also internationally, Ambystoma salamanders are recognised by medical science as a result of their regeneration capacity (Tanaka 2003).

Besides A. ordinarium, we have estimated high occupancy probabilities for some amphibians in riparian surrounded by up to 50% of cropland, but these species present different traits (e.g., microhabitat preference; Oropeza-Sánchez et al. 2022). Because ecological traits are frequently result of phylogenetic conservatism (e.g., Kozak and Wiens 2010, Sato et al. 2020), modified riparian habitats could maintain both a high functional and high phylogenetic amphibian diversity. Since A. ordinarium co-occurred with disturbance-sensitive and disturbance-tolerant species, we predict that the protection of this salamander could provide further protection to amphibian assemblages with high functional and phylogenetic diversity. The objective of the present study was to evaluate amphibian functional and phylogenetic diversity between riparian habitats with and without the incidence of A. ordinarium and therefore to potentially support the use of this species as a flagship species for amphibian conservation.

## **Materials and methods**

### Potential flagship species

The Michoacan stream salamander (*Ambystoma ordinarium*) is an endangered member of the Ambystomatidae family. This salamander family includes species which remain with juvenile

morphology all their lives and are restricted to aquatic habitats (paedomorphosis), but there are some cases where this feature is facultative, such as *A. ordinarium* (Vitt and Caldwell 2013). Because of this attribute, *A. ordinarium* can go through a metamorphosis to reach terrestrial habitats and avoid some detrimental aquatic conditions (e.g., shallow pools or low oxygen levels; Denoël and Ficetola 2014). Currently, this salamander family presents population declines strongly associated with landscape modifications because of human activities (e.g., urbanisation and land-use change; AmphibiaWeb 2023). Distribution of *A. ordinarium* is restricted to riparian habitats above 1900 m.a.s.l in northeastern Michoacán (Anderson and Worthington 1971, Soto-Rojas et al. 2017), and its total occupation range is less than 500 km<sup>2</sup> (IUCN 2023).

#### Study area

The study area was delimited by combining the projected area of occupancy of *Ambystoma ordinarium* (IUCN SSC Amphibian Specialist Group 2015) and its potential distribution area in northeastern Michoacán (Escalera-Vázquez et al. 2018; Figure 1). The original vegetation of the study area consists of pine forest, pine-oak forest, cloud mountain forest, and deciduous forest (Rzedowski 2006). The elevation ranges from 700 to 3000 m.a.s.l, and the mean annual temperature varies from 10 to 26°C. Furthermore, the annual rainfall ranges from 600 to 1500 mm (Cuervo-Robayo et al. 2014a, 2014b).

### Data collection

To record the amphibian species inhabiting the study area, we selected 60 stream sections and the adjacent riparian zones. Considering the average dispersal capacity of amphibians (Rittenhouse and Semlitsch 2007), the selected stream sections with independent flow were at least 3 km apart to ensure their spatial independence. The extension of the study area was approximately 5,000 km<sup>2</sup> (see Figure 1). In each stream section, a fixed 50 x 25-m plot that included the riparian zone was established. Each plot was considered a sampling unit. To represent a gradient of land-use change, we selected stream sections with different proportions of mature forest. From February 2018 to October 2019, we conducted 12 sampling events in each sampling unit. The search for amphibians was only diurnal, between 09.00 and 18.00 h, because of logistical problems (e.g., insecure conditions). The amphibian search was performed by inspecting terrestrial microhabitats (in tree hollows, under logs and rocks, in leaf litter and on riverbanks) and aquatic microhabitats (at the bottom of the stream channel and under roots and rocks). This sampling design allowed us to record both active diurnal and inactive nocturnal species. A 30-cm diameter hand net was used for capturing the amphibians. In each unit, the sampling effort was standardised to 40 person-minutes per sampling event. We only recorded detections of juveniles and adults; all specimens collected in the field were identified to species level. Except for those species at risk, one individual of each species was deposited in the herpetological collection of the Universidad Michoacana de San Nicolás de Hidalgo.

### Data analysis

Detection data (e.g., abundance and presence) are strongly influenced by sampling design and environmental conditions; thus, these records can represent an unsuitable approximation of

**Table 1.** Amphibian species detected in riparian habitats from northeastern Michoacán and their morphological traits. Those species at risk (with higher EVI values) are presented in a shaded color. We show the following: type of microhabitat most frequently used (semi-aquatic = SemiAqua; terrestrial = Terr; arboreal = Tree; and aquatic = Aqua); type of breathing (pulmonary = Pulm; cutaneous = Cut; and gill = Gill); microhabitat used for spawning (Lotic, Lentic, Tree, Rock or Land); the presence of free aquatic larvae, presence of interdigital webbing, presence of toe pads, and snout-vent length. Information about egg place was taken from references at the bottom of the table.

Species	habitat	breathing	interdigital webbing	terminal disks	SVL (mm)	eggs place	larvae
Lithobates neovolcanicus <sup>1</sup>	SemiAqua	Pulm	present	not	40	Lotic/Lentic	free
Lithobates montezumae <sup>2</sup>	SemiAqua	Pulm	present	not	44.8	Lotic/Lentic	free
Lithobates zweifelli <sup>3</sup>	SemiAqua	Pulm	present	not	73	Lotic/Lentic	free
Lithobates berlandieri <sup>4</sup>	SemiAqua	Pulm	present	not	65.4	Lotic/Lentic	free
Lithobates spectabilis <sup>1</sup>	SemiAqua	Pulm	present	not	60	Lotic	free
Sarcohyla bistincta <sup>5</sup>	Tree	Pulm	present	present	33.2	Lotic	free
Dryophytes eximius <sup>6</sup>	Tree	Pulm	not	present	20.9	Lotic/Lentic	free
Dryophytes arenicolor <sup>4</sup>	Tree	Pulm	present	present	32	Lotic/Lentic	free
Tlalocohyla smithii <sup>7</sup>	Tree	Pulm	present	present	21.3	Lotic/Lentic	free
Agalychnis dacnicolor⁵	Tree	Pulm	present	present	65.1	Tree/Rock	free
Craugastor occidentalis <sup>8</sup>	Terr	Pulm	not	not	16.25	Land	not
Craugastor hobartsmithi <sup>8</sup>	Terr	Pulm	not	not	15	Land	not
Craugastor pygmaeus <sup>8</sup>	Terr	Pulm	not	not	16.3	Land	not
Eleutherodactylus nitidus <sup>8</sup>	Terr	Pulm	not	not	25.5	Land	not
Incilius marmoreus <sup>9</sup>	Terr	Pulm	present	not	43.8	Lotic/Lentic	free
Incilius occidentalis <sup>2</sup>	Terr	Pulm	present	not	50.5	Lotic	free
Rhinella horribilis <sup>10</sup>	Terr	Pulm	present	not	95.4	Lotic/Lentic	free
Isthmura bellii <sup>11</sup>	Terr	Cut	not	not	146	Land	not
Pseudoeurycea leprosa <sup>11</sup>	Terr	Cut	not	not	38.3	Land	not
Ambystoma ordinarium <sup>12</sup>	Terr/Aqua	Pulm/Cut/Gill	not	not	74.7	Lotic	free

(1) Hillis and Frost (1985); (2) IUCN (2023); (3) Canseco-Márquez and Gutiérrez-Mayén (2010); (4) Dodd (2013); (5) Duellman (2001); (6) Reyna-Bustos et al. (2007); (7) Álvarez-Grzybowska (2016); (8) Duellman and Trueb (1994); (9) Duellman (1961); (10) AmphibiaWeb (2023); (11) Stuart et al. (2008); (12) Anderson and Worthington (1971).

species contribution to assemblages. We used species detection histories to calculate the average occupation state of each amphibian species in the sampling units, then we estimated functional and phylogenetic traits. Values of the occupation state of the species *j* in each of the sampling units *i* ( $z_{ij}$ ) were obtained from the most likely model of six multispecies occupancy models (Oropeza-Sánchez et al. 2022). In the selected model, we considered the linear and quadratic effect of the proportion of cropland to explain occupancy probability, as well as humidity, to estimate the probability of detection of 20 amphibian species (Oropeza-Sánchez et al. 2022). To perform the statistical analyses, we considered the occupation state values  $z_{ij} \ge 0.194$  of each species *j* in each sampling unit *i*. This threshold value was defined to avoid overestimations in diversity metrics.

## Functional diversity

To estimate functional diversity, we considered species morphological traits that may be associated with microhabitat use, as well as reproductive strategy and biomass (Díaz-García et al. 2017, Alvarez-Grzybowska et al. 2020). For each species sampled, we recorded the following traits in the field: most frequently used microhabitat, respiration type, the presence of interdigital webbing, the presence of toe pads, snout-vent length (SVL) in millimetres, microhabitat used for spawning, and the presence or absence of free aquatic larvae (Table 1). We reviewed specialised literature to obtain information about reproductive traits (see Table 1). To estimate functional diversity in each sampling unit, we used four complementary metrics: functional richness (FRich), functional evenness (FEve), functional divergence (FDiv), and functional dispersion (FDis) (Villéger et al. 2008, Laliberté and Legendre 2010). FRich measures the minimum convex hull occupied by species in an assemblage in the functional space defined by species traits, and FEve expresses the abundance regularity of the species traits in the functional space of assemblages. Furthermore, FDis is the average distance of species with respect to the centroid in the trait space and measures the spread of species around a theoretical functionally average species, while FDiv estimates the degree to which the abundance distribution maximises the dispersion of functional traits of assemblages and is interpreted as a measure of functional similarity between dominant species (Laliberté and Legendre 2010, Mouchet et al. 2010, Pla et al. 2011).

We weighted Feve, FDiv, and FDis according to occupancy state  $(z_{ij})$  values of each species by sampling unit. Weighting these metrics with the occupancy state does not imply that  $z_{ij}$  values are a substitute for species abundance. By employing  $z_{ij}$  values, however, we assume that the occupancy probability of species in a local assemblage is related to the probability that its function is realised in this assemblage (Bender et al. 2019). Therefore, species with a

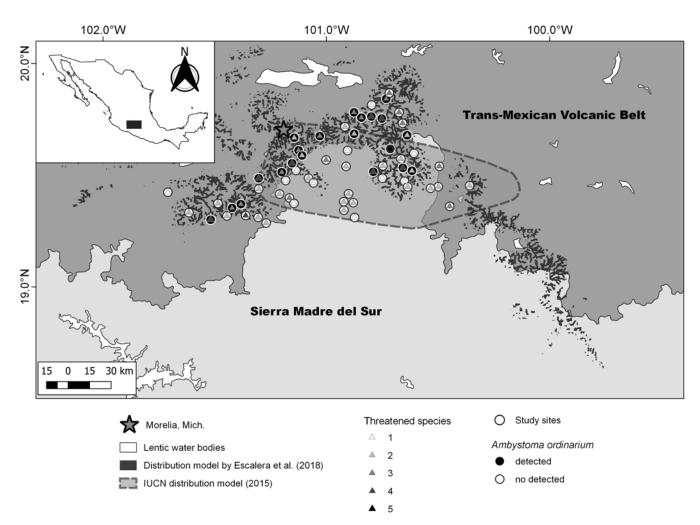


Figure 1. Estimated values of threatened species, geographic distribution model of Ambystoma ordinarium, and sampling unit with detection in northeastern Michoacán, Mexico.

lower occupancy state in an assemblage will affect the metrics less than those with higher values of  $z_{ii}$ .

To remove the influence of species richness on functional diversity metrics, we estimated their standardised values. First, we generated a random distribution under the null hypothesis of no association between A. ordinarium distribution area and traits of amphibian assemblages. Our null model developed from 1000 permutations of site  $\times$  species occupancy state  $(z_{ii})$  matrix, employing the 'independent swap' algorithm (Gotelli 2000; Henriques et al. 2017). This algorithm randomises species occurrence values maintaining the total of species richness or the species frequency observed of each sampling unit. Then, we estimated the standardised values (SES), by the following formula: SES = (Obs- $\mu$  null)/ $\sigma$  null, where Obs is each functional metric estimated initially (FRich, FEve, FDis, or FDiv),  $\mu$  null and  $\sigma$  null are the mean functional metric from simulated communities and their standard deviation, correspondingly (Swenson 2014). The standardised values allow quantifying when functional diversity metrics are lower (negative values), higher (positive values), or not differed (zero values) from the average random expected. The estimations were conducted using R (version 4.0, R Core Team, 2020), as well as the statistical packages FD (Laliberté et al. 2014) and picante (Kembel et al. 2010).

## Phylogenetic diversity

To evaluate the phylogenetic diversity, we built a regional phylogeny that included the 20 species recorded in our study (Hernández-Ordóñez et al. 2019) by pruning the globally calibrated phylogeny of 2,800 amphibian species of Pyron and Wiens (2011). For each sampling unit, we estimated the mean pairwise distance (MPD), mean distance to the nearest taxon (MNTD), and standardised values of both metrics (Swenson 2014; Tucker et al. 2017). Both metrics were weighted by the species occupancy state in each sampling unit. The MPD is the observed average phylogenetic distance in a community and is defined by the length of the phylogeny branches among all possible taxa in the sample. The MNTD is the average phylogenetic distance to the nearest taxon within a community and is defined by the distance of the nearest taxon of each species within the phylogeny. To exclude species richness influence in our estimations, we estimated the standardised values that allow quantifying when MPD or MNTD are lower or higher than expected. We also employed null models and estimations from simulated assemblages for phylogenetic diversity metrics, as previously mentioned for functional diversity metrics. Negative values of standardised MPD and MNTD indicated assemblages where species are more related than expected: clustering. On the other hand, positive standardised

MPD and MNTD suggest assemblages where species are less related than expected: overdispersion. Standardised values close to 0 indicate assemblages with random composition. The estimations were conducted using R (version 4.0, R Core Team, 2020) and the statistical package ape (Paradis and Schliep 2019).

### Statistical analysis

To evaluate the potential of *A. ordinarium* as a flagship species for amphibian conservation, we compared the values of functional and phylogenetic diversity between sampling units with and without detections of *A. ordinarium*. We employed a student's t-test or Wilcoxon signed-rank test to compare values of the units with and without *A. ordinarium*. All analyses were carried out using R (version 4.0, R Core Team, 2020).

## Results

From the 60 riparian sections in northeastern Michoacan, we used occupancy estimations of 20 amphibian species. We estimated that *A. ordinarium* occupied 21 of the 60 sampled stream sections. The species with the highest number of units occupied was the Pine Toad (*Incillius occidentalis*) with 53, while the Shiny Peeping Frog (*Eleutherodactylus nitidus*), the Dwarf Mexican Treefrog (*Tlalocohyla smithii*), and Rio Grande Leopard Frog (*Lithobates berlandieri*) occupied only one unit each. By sampling unit, we estimated that species richness oscillated from two to 10 amphibian species. Of the 21 sampling units occupied by *A. ordinarium*, species richness ranged from two to 10 species, while in those units without this salamander, species richness ranged from two to nine species.

#### Functional amphibian diversity

Since estimation of functional richness metrics requires data from at least three species, we used data from 56 of 60 sampling units. In riparian amphibian assemblages, FRich values ranged from 0.01 to 26.54. We estimated significantly higher values of FRich in sampling units where A. ordinarium was detected (mean ±  $SE = 10.7 \pm 0.81$ ) than where it was not (7.25 ± 0.86; W = 654, p < 0.001; Figure 2a). Standardised values of FRich, however, did not show differences between sampling units with A. ordinarium  $(-0.00 \pm 0.11)$  and without it  $(-0.15 \pm 0.14; W = 421, p = 0.30;$ Figure 2b). The FEve values ranged from 0.04 to 0.88, and there were significant differences in FEve between units where A. ordinarium was detected (0.68  $\pm$  0.03) and where it was not  $(0.60 \pm 0.03; W = 476, p = 0.04;$  Figure 2c). In addition, standardised values of FEve were significantly higher (0.42  $\pm$ 0.25) in units with A. ordinarium detection than those without this salamander (-0.27 ± 0.17; *t* = 2.25, *df* = 36.45, *p* = 0.02; Figure 2d). The FDis values ranged from 0.42 to 4.00. In assemblages where A. ordinarium was detected, the FDis values were significantly higher  $(3.34 \pm 0.11)$  as compared with assemblages where it was not detected  $(2.47 \pm 0.08; W = 686, p < 0.001;$  Figure 2e). Similarly, standardised values of FDis were significantly higher in those units where A. ordinarium was detected (0.65  $\pm$  0.10) in comparation with those where it is not (-0.52  $\pm$  0.17; W = 699, p < 0.001; Figure 2f). The FDiv ranged from 0.56 to 0.96; however, there were no significant differences for FDiv between sampling units with A. ordinarium detections  $(0.76 \pm 0.01)$  and without detections  $(0.77 \pm 0.01; t = -0.53, df = 53.5, p = 0.59;$  Figure 2g). In addition, standardised values of FDiv did not differ between sampling units

with *A. ordinarium* (-0.08  $\pm$  0.16) and without it (0.09  $\pm$  0.17; t = -0.73, df = 50.91, p = 0.46; Figure 2h).

## Phylogenetic amphibian diversity

In the study zone, MPD values ranged from 24.25 to 318.28. In sampling units with A. ordinarium, we estimated significantly higher values of MPD (mean  $\pm$  SE = 279.20  $\pm$  8.59) than for those units without A. ordinarium (177.78  $\pm$  10.15; t = 7.62, df = 56.68, p < 0.001; Figure 3a). For standardised MPD estimations, values ranged from -3.12 to 1.67, with significantly higher values for units with A. ordinarium  $(0.81 \pm 0.10)$  as compared with units where this species was undetected (-0.62  $\pm$  0.16; t = 7.47, df = 57.43, p < 0.001; Figure 3b). Values of MNTD ranged from 38.12 to 497.29, and we estimated higher values in units with A. ordinarium (206.7  $\pm$  17.66) than in units where it was undetected (144.73  $\pm$  10.87; t = 2.98, df = 35.34, p = 0.005; Figure 3c). Finally, the standardised MNTD ranged from -2.34 to 2.64. In units where A. ordinarium was detected, we found significantly higher values (0.84  $\pm$  0.25) in comparation with units without detections (-0.81  $\pm$  0.17; t = 5.35, df = 39.54, p < 0.001; Figure 3d).

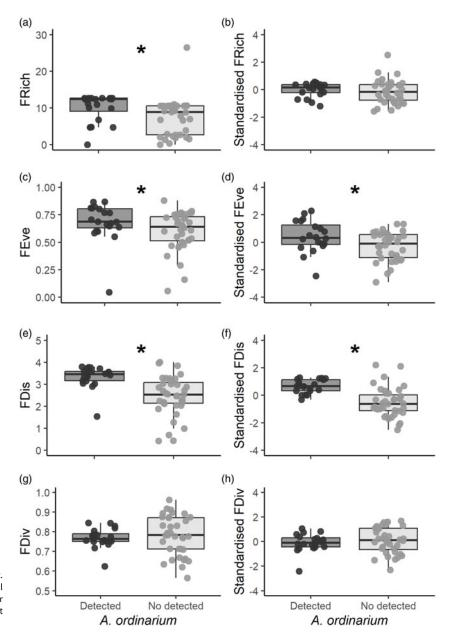
## Discussion

Our results showed that functional diversity metrics and the phylogenetic diversity of amphibians in riparian habitats were higher in assemblages where *A. ordinarium* has been detected. These results support the proposal of using *A. ordinarium* as a flagship species to protect different facets of amphibian diversity and riparian zones that coincide with the distribution range of this threatened salamander.

# *Functional diversity in riparian zones inhabited by* Ambystoma ordinarium

Because of species-specific habitat requirements (e.g., habitat specificity or optimal altitude), developing conservation strategies that consider all species assemblages with a wide variety of traits and differences in functional diversity is a major challenge (Dalerum 2013, Srivathsa et al. 2020, Kim et al. 2021). This is evident in spatially heterogeneous regions where networks of protected areas are established under the criterion of unique species distribution. This approach may not be successful because of the geographic limitations of most emblematic species (Shen et al. 2019, Srivathsa et al. 2020). For example, to evaluate the effectiveness of four Chinese reserves that held species that differed in altitude preferences, conservation actions focused on the distribution area of four terrestrial vertebrates: the black muntjac (Muntiacus crinifrons), Elliot's pheasant (Syrmaticus ellioti), giant panda (Ailuropoda melanoleuca), and takin (Budorcas taxicolor; Shen et al. 2019). Priority species narrowly co-occurred with the habitat of the four potential flagship species, however, making the flagship species' proposals unfeasible. An alternative approach consists of defining the zones where threatened or high conservation priority species inhabit and then proposing the flagship species (e.g., Srivathsa et al. 2020, Kim et al. 2021). Because we have estimated that A. ordinarium occupied riparian with a high number of species at risk, we consider that our proposal for this salamander to be regarded as a flagship species has meaningful support for its application in northeastern Michoacán (Oropeza-Sánchez et al. 2022).

Compared with modified environments, conserved habitats generally maintain higher species richness and species functions

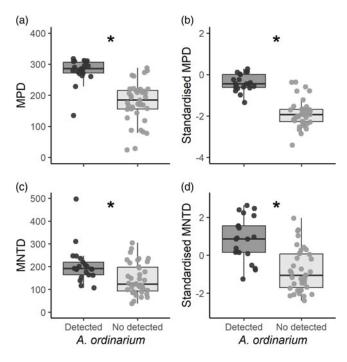


**Figure 2.** Estimated functional diversity for each sampling unit. We show the estimated values of functional richness, functional evenness, functional dispersion, functional divergence, and their standardised values. Graphs with an asterisk indicate significant differences among sampling units (p < 0.05).

because of greater resource availability (Hernández-Ordóñez et al. 2019, Strecker et al. 2011). Species assemblages, however, that include species with unique functional traits present higher functional richness than assemblages composed of species with shared functional traits (Jain et al. 2014, Leitão et al. 2016). In northeastern Michoacán, we estimated higher FRich in riparian zones where A. ordinarium was detected, albeit this salamander inhabits modified zones and is restricted to elevations above 1900 m.a.s.l. This pattern could be due to the fact that high-altitude species assemblages included unique functional traits that were not shared with species in lower altitudes. For instance, the lungless salamanders Pseudoeurycea leprosa and Isthmura bellii (or A. ordinarium) recorded at and above 1900 m.a.s.l, do not share functional traits such as cutaneous breathing and their large size (i.e., Isthmura bellii) with lower-altitude amphibian species (Alvarado-Díaz et al. 2013). Furthermore, these two Plethodontidae salamanders are catalogued as 'Threatened' by the Mexican Government (SEMARNAT (Secretaría de Medio

Ambiente y Recursos Naturales, México) 2019). Thus, the distribution area of *A. ordinarium* should be a priority for salamander conservation, for high-altitude amphibian species, and their unique functional traits. Because we estimated that FRich values were affected by species richness, exploring other functional diversity metrics can help to support and identify prioritised areas for conservation. Additionally, it cannot be assumed that zones with major species richness also present high functional diversity.

Contrary to modified environments, mature forests are commonly associated with higher values of functional evenness because of an assemblage structure less dominated by particular species traits (Maeshiro et al. 2013, Leitão et al. 2018). When native species of mature forest and disturbance-tolerant species share traits (i.e., high functional redundancy), differences in FEve between environments are not observed (Luck et al. 2013). In amphibians, FEve assessments between types of vegetation, land uses, or forest ages have not shown changes; this suggests a higher redundancy in amphibian functions (Díaz-García et al. 2017,



**Figure 3.** Estimated phylogenetic diversity for each sampling unit. We show estimated values of mean pairwise distance, mean distance to the nearest taxon, and their standardised values. Graphs with an asterisk indicate significant differences among sampling units (p < 0.05).

Alvarez-Grzybowska et al. 2020, Hernández-Ordóñez et al. 2019). It has been noted, however, that regional conditions such as precipitation (annual or seasonal), temperature and aridity can define the traits of the pool of amphibian species and thus the FEve of assemblages (Ochoa-Ochoa et al. 2019). Thus, the higher values of FEve in riparian inhabited by *A. ordinarium* could be the result of suitable humidity and temperature conditions of more diverse amphibian traits in the Trans-Volcanic Mexican Belt, where this salamander of high-altitude riparian habitats is mostly distributed.

In the Sierra Madre del Sur, the tropical dry forest presents conditions that allow the establishment of dry-tolerant species (i.e., higher environmental temperature variation and lack of refuges with optimal humidity; Rzedowski 2006) and rarely will those species sensitive to humidity changes become highly abundant. Even in this type of vegetation, it is recognised that amphibian activity is almost restricted to the rainy season (Suazo-Ortuño et al 2011, Alvarez-Grzybowska et al. 2020). In contrast, forests from the Trans-Volcanic Mexican Belt with more stable conditions could permit the entrance of species with different traits and not only those tolerant to dry conditions. Therefore, riparian habitats inhabited by *A. ordinarium* are markedly important as they sustain different amphibian functions and assemblages with a more stable structure.

Because *A. ordinarium* inhabits mature riparian forests as well as riparian zones bordering highly modified areas, the species is included in amphibian assemblages composed of highly disturbance-sensitive and disturbance-tolerant species regarding land-use change. In general, species tolerant to environmental disturbances share some traits (e.g., physiological or ethological) that allow population survival, the establishment of new populations, or a clustering pattern where species assemblages are integrated with functionally similar species (Hernández-Ordóñez et al. 2019, Mori et al. 2013, Menezes et al. 2020).

The estimated functional dispersion for localities with A. ordinarium detection suggests that assemblages are composed of species with distinct functional traits. Therefore, the presence of disturbance-tolerant species could be the result of different adaptative traits that have allowed them to survive in modified habitats (Díaz-García et al. 2017, Hernández-Ordóñez et al. 2019, Sol et al. 2020). Characteristics, such as higher temperature tolerance, a reproductive mode independent from vegetation structure, and dispersal events through streams, might enable species to cope with habitat modification. Such is the case of the tree frogs Dryophytes eximius and D. arenicolor, the leopard frog Lithobates neovolcanicus and A. ordinarium, which are dominant species in landscapes with a high proportion of croplands (Lemos-Espinal et al. 2018, Oropeza-Sánchez et al. 2021). Consequently, the use of A. ordinarium as a flagship species could be useful for the conservation of amphibian assemblages with high functional distinctiveness, even in modified landscapes.

## Phylogenetic diversity in A. ordinarium habitat

Less modified landscapes represent sources of species that help to maintain higher values of phylogenetic diversity even when the original vegetation is fragmented (Hernández-Ordóñez et al. 2019, Ribeiro et al. 2017). Our estimations, however, showed high phylogenetic diversity in the *A. ordinarium* distribution area, even though it includes modified riparian zones. By comparing regions, a greater phylogenetic diversity of amphibians has been associated with higher precipitation and stable temperatures (Amador et al. 2019, Paúl et al. 2023). Therefore, higher values of phylogenetic diversity can be the result of greater precipitation and less temperature variation for the *A. ordinarium* habitat than in riparian zones where this salamander is absent.

Northeastern Michoacán is a biogeographically complex region, where the amphibian lineages of Nearctic (leopard frogs, salamanders and Dryophytes spp. tree frogs) and Neotropical origin (leaf litter frogs and Incilius spp. toads) are represented (Pauly et al. 2004, Crawford and Smith 2005, Urbina-Cardona and Flores-Villela 2010, Duellman et al. 2016, Yuan et al. 2016). Thus, the higher values of phylogenetic diversity could be the result of the A. ordinarium habitat including transition zones inhabiting both species with Nearctic and Neotropical origins. The Trans-Mexican Volcanic Belt assemblages can maintain a suitable environment for movement or species establishment from both regions (Alvarado-Díaz et al. 2013, Vega-Agavo et al. 2021). While in the Sierra Madre del Sur, a marked dry season could represent an unsuitable area for Nearctic amphibians, which are adapted to high elevation conditions (i.e., salamanders and Dryophytes spp. tree frogs). Thus, protecting the A. ordinarium habitat can be a suitable conservation strategy for protecting amphibians from different origins.

Phylogenetic and functional diversity can be useful tools in defining priority areas for conservation when taxonomic diversity (i.e., species richness) alone does not lead to conclusive information (Cadotte et al. 2013, Forest et al. 2007, Strecker et al. 2011). For instance, in the Lower Colorado River Basin, in the United States, taxonomic, functional, and phylogenetic estimations were employed to identify priority areas for conserving native fishes (Strecker et al. 2011). By using only functional and phylogenetic metrics, it was possible to identify important conservation areas for native fishes, which did not represent a high priority when solely considering species richness. By using functional and phylogenetic metrics, it was possible to identify important areas for amphibian ecological functions and

evolutionary history. Furthermore, contrary to species richness values, functional and phylogenetic diversity information supports the proposal of *A. ordinarium* as a flagship in northeastern Michoacán (Oropeza-Sánchez et al. 2022).

## The role of Ambystoma ordinarium as a flagship species

Considering that the sampling units in which *A. ordinarium* was recorded showed a higher number of species at risk, we previously suggested that this salamander could be used as a flagship species (Oropeza-Sánchez et al. 2022). With the present results, the high values of functional and phylogenetic diversity reinforce the proposal of *A. ordinarium* as a flagship species. There are lower-altitude amphibian species at high extinction risk; therefore, implementing complementary conservation strategies could prevent future threats to this species group and its habitats.

For the conservation of biological diversity, various strategies in addition to flagship species have been used. For example, prioritise the protection of species with a high extinction risk. In the Republic of South Korea, species distribution modelling was used to conserve the white-naped crane (Antigone vipio) habitat, also providing protection to other species of waterbirds and even species with different ecological traits (Kim et al. 2021). Moreover, employing multiple flagship species seems a reasonable alternative in complex geographic regions (Shen et al. 2019). For instance, in India, it was estimated that protecting the distribution area of nine flagship carnivore species (eight canids and hyaenas) would lead to higher benefits for background species and vulnerable habitats than the current protected area network (Srivathsa et al. 2020). Multiple flagship species could be a reliable way to preserve northeastern Michoacán amphibians, while protected natural areas or more elaborate conservation strategies are adopted. To give provisional protection to amphibians outside the A. ordinarium distribution area, it would be important to protect species at lower altitudes or those within the Sierra Madre del Sur, after assessing the coincidence of high diversity values.

In addition to its biological relevance, the rationale for the use of A. ordinarium as a flagship species is strengthened by the cultural importance of the Ambystoma species (axolotls) in Mexico. Several Ambystoma species have been considered as deities and used for food since prehispanic times (Soto-Rojas and Suazo-Ortuño 2019). Additionally, axolotls have been used to treat health issues associated mainly with respiratory illness and melancholic states of mind (Velarde-Mendoza 2012; Díaz-García et al. 2017). Therefore, of all the riparian amphibian species, A. ordinarium is the most recognised and most regarded as beneficial by the human communities living within the distribution range of A. ordinarium. The main conservation threats of A. ordinarium are associated with the destruction and degradation of mountain streams and adjacent riparian habitats. Therefore, incorporation of local communities in the planning and implementation of actions for the conservation of riparian habitats and species is feasible if A. ordinarium is used as a symbol for this conservation effort.

Because of the limited dispersal of amphibians, conservation strategies must take into consideration the establishment of vegetation corridors. It will be important for these corridors to connect riparian habitats in modified landscapes to those with native forest. This can allow the availability of favourable environmental conditions for the preservation of species richness and the functional diversity of amphibians (Todd and Winne 2006, Santos-Barrera and Urbina-Cardona 2011).

## Conclusions

Our results showed that sampling units with the presence of *A. ordinarium* presented high phylogenetic and functional diversity of amphibian assemblages. Therefore, this salamander can be considered a flagship species as part of a conservation strategy for amphibians in the study region. To make this possible, we will need complementary information regarding amphibian functions and the status of their populations in modified landscapes. Consequently, we must assess other population traits, such as biotic interactions, survival rates, reproductive success, and the colonisation capability of different amphibian species.

**Acknowledgements.** We thank Erandi Monroy-Hernández, Julio Rosales-Vilchis, Andony Olmos-Mercado, Yunuen Soto-Sandoval, Mario Alberto Sosa-Toche, Patricia Hernández-Lopez, Miguel Piñon, Cinthya Mendoza-Almeralla, Alfredo Camarillo, and Andrea Raya for their help in the field search for amphibians; we also thank the local people for their permission and support. We also thank Juan Manuel Lobato-García and Jonatan Torres Pérez Coeto for their technical and logistical support. Additionally, we thank Ellen Andresen for her comments on this manuscript and Juan Manuel Díaz-García for his comments on the analysis section. Marco Tulio Oropeza-Sánchez obtained a scholarship from CONACyT (623120), Mexico. We are also grateful for the support (infrastructure, logistics, and administration team) provided by the Instituto de Investigaciones en Ecosistemas y Sustentabilidad (IIES-UNAM) and the Universidad Michoacana de San Nicolás de Hidalgo. The results of this study are part of the PhD thesis of the corresponding author, under the direction of ISO.

**Financial support.** This research was funded by the Comisión Nacional de Ciencia y Tecnología (CONACyT, number 259173) and a Rufford Small Grant (27008-1). This study was part of the project 'Efecto de la calidad del agua sobre parámetros poblacionales, fisiológicos y morfológicos de la salamandra de montaña (*Ambystoma ordinarium*)', from the Secretaría de Educación Pública/ Consejo Nacional de Ciencia y Tecnología Ciencia Básica 2015- 259173.

Competing interests. The authors declare none.

**Ethical statement.** This study complies with ethical standards. The scientific collecting permit number SGPA/DGVS/001450/18 was granted by SEMARNAT. We employed the guidelines for use of live amphibians in the field and laboratory research subscribed by the American Society of Ichthyologists and Herpetologists were followed for the collection and handling of specimens (2004).

### References

- Alvarado-Díaz J, Suazo-Ortuño I, Wilson LD and Medina-Aguilar O (2013) Patterns of physiographic distribution and conservation status of the herpetofauna of Michoacán, Mexico. *Amphibian & Reptile Conservation* 7, 128–170.
- Álvarez-Grzybowska E (2016) Inventario de los anfibios y reptiles del sitio arqueológico Guachimontones y sus alrededores en Teuchitlán, Jalisco, México. Tesis de licenciatura. Universidad de Guadalajara, México.
- Alvarez-Grzybowska E, Urbina-Cardona N, Córdova-Tapia F and García A (2020) Amphibian communities in two contrasting ecosystems: functional diversity and environmental filters. *Biodiversity and Conservation* 29, 2457–2485.
- Amador L, Soto-Gamboa M and Guayasamin JM (2019) Integrating alpha, beta, and phylogenetic diversity to understand anuran fauna along environmental gradients of tropical forests in western Ecuador. *Ecology and Evolution* 9, 11040–11052.
- AmphibiaWeb (2023) Editing Status 2019-02-01; re3data.org Registry of Research Data Repositories. Available at http://doi.org/10.17616/R3ZR2T (accessed 24 January 2023).
- Andelman SJ and Fagan WF (2000) Umbrellas and flagships: efficient conservation surrogates or expensive mistakes? *Proceedings of the National Academy of Sciences* 97, 5954–5959.

- Anderson JD and Worthington RD (1971) The life history of the Mexican salamander Ambystoma ordinarium Taylor. Herpetologica 27, 165–176.
- Becker CG, Fonseca CR, Haddad CFB, Batista RF and Prado PI (2007) Habitat split and the global decline of amphibians. *Science* **318**, 1775–1777.
- Becker CG, Fonseca CR, Haddad CFB and Prado PI (2010) Habitat split as a cause of local population declines of amphibians with aquatic larvae. *Conservation Biology* 24, 287–294.
- Bender IMA, Kissling WD, Böhning-Gaese K, Hensen I, Kühn I, Nowak L, Töpfer T, Wiegand T, Dehling DM and Schleuning M (2019) Projected impacts of climate change on functional diversity of frugivorous birds along a tropical elevational gradient. *Scientific Reports* 9, 1–12.
- **Boissinot A, Grillet P, Besnard A and Lourdais O** (2015) Small woods positively influence the occurrence and abundance of the common frog (*Rana temporaria*) in a traditional farming landscape. *Amphibia-Reptilia* **36**, 417–424.
- Bride IG, Griffiths RA, Meléndez-Herrada A and McKay JE (2008) Flying an amphibian flagship: conservation of the Axolotl Ambystoma mexicanum through nature tourism at Lake Xochimilco, Mexico. *International Zoo Yearbook* 42, 116–124.
- Brouwer R, Tesfaye A and Pauw P (2011) Meta-analysis of institutionaleconomic factors explaining the environmental performance of payments for watershed services. *Environmental Conservation* **38**, 380–392.
- Cadotte M, Albert CH and Walker SC (2013) The ecology of differences: assessing community assembly with trait and evolutionary distances. *Ecology letters* 16, 1234–1244.
- Canseco-Márquez L and Gutiérrez-Mayén G (2010) Anfibios y reptiles del Valle de Tehuacán-Cuicatlán. Ciudad de México: Comisión Nacional para el Conocimiento y Uso de la Biodiversidad. Fundación para la Reserva de la Biosfera Cuicatlán AC, Benemérita Universidad Autónoma de Puebla.
- Clucas B, McHugh K and Caro T (2008) Flagship species on covers of US conservation and nature magazines. *Biodiversity and Conservation* 17, 1517–1528.
- Crawford AJ and Smith EN (2005) Cenozoic biogeography and evolution in direct-developing frogs of Central America (Leptodactylidae: Eleutherodactylus) as inferred from a phylogenetic analysis of nuclear and mitochondrial genes. *Molecular Phylogenetics and Evolution* 35, 536–555.
- Cuervo-Robayo AP, Téllez-Valdés O, Gómez-Albores MA, Venegas-Barrera CS, Manjarrez J and Martínez-Meyer E (2014a) 'Precipitación anual en México (1910-2009)', escala: 1:1000000. modificado por CONABIO (2015). México, D. F. Available at http://www.conabio.gob.mx/informacion/metada ta/gis/preanu13gw.xml?\_httpcache=yes&\_xsl=/db/metadata/xsl/fgdc\_ html.xsl&\_indent=no (accessed October 2021).
- Cuervo-Robayo AP, Téllez-Valdés O, Gómez-Albores MA, Venegas-Barrera CS, Manjarrez J and Martínez-Meyer E (2014b) 'Temperatura media anual en México (1910-2009)', escala: 1:1000000. modificado por CONABIO (2015). México, D. F. Available at http://www.conabio.gob.mx/informacion/ metadata/gis/tman13gw.xml?\_httpcache=yes&\_xsl=/db/metadata/xsl/fgdc\_ html.xsl&\_indent=no (accessed October 2021).
- **Dalerum F** (2013) Phylogenetic and functional diversity in large carnivore assemblages. *Proceedings of the Royal Society B: Biological Sciences 280*, 20130049.
- Darrah SE, Shennan-Farpón Y, Loh J, Davidson NC, Finlayson CM, Gardner RC and Walpole MJ (2019) Improvements to the Wetland Extent Trends (WET) index as a tool for monitoring natural and human-made wetlands. *Ecological Indicators* 99, 294–298.
- Denoël M and Ficetola GF (2014) Heterochrony in a complex world: disentangling environmental processes of facultative paedomorphosis in an amphibian. *Journal of Animal Ecology* 83, 606–615.
- Díaz-García JM, Oropeza-Sánchez MT and Aguilar-López JL (2019) Servicios ecosistémicos de los anfibios en México: un análisis de diversidad, distribución y conservación. *Etnobiología* 17, 49–60.
- Díaz-García JM, Pineda E, López-Barrera F and Moreno CE (2017) Amphibian species and functional diversity as indicators of restoration success in tropical montane forest. *Biodiversity and Conservation* 26, 2569–2589.
- **Dodd Jr CK** (2013) *Frogs of the United States and Canada*. Baltimore, MD: John Hopkins University Press.

- **Duellman WE** (1961) The amphibians and reptiles of Michoacán, México. University of Kansas Publications, Museum of Natural History **15**, 1–148.
- **Duellman WE** (2001) *Hylid Frogs of Middle America*. Ithaca, NY: Society for the Study of Amphibians and Reptiles.
- **Duellman WE, Marion AB and Hedges SB** (2016) Phylogenetics, classification, and biogeography of the treefrogs (Amphibia: Anura: Arboranae). *Zootaxa* **4104**, 1–109.
- **Duellman WE and Trueb L** (1994) *Biology of Amphibians*. Baltimore, MD: John Hopkins University Press.
- Eckert KL and Hemphill AH (2005) Sea turtles as flagships for protection of the wider Caribbean region. *Maritime Studies* 3, 119–143.
- Escalera-Vázquez LH, Hernández-Guzmán R, Soto-Rojas C and Suazo-Ortuño I (2018) Predicting Ambystoma ordinarium habitat in Central Mexico using species distribution models. Herpetologica 74, 117–126.
- Flores-Villela OA and Goyenechea I (2003) Patrones de distribución de anfibios y reptiles en México. In Morrone JJ and Llorente Bousquets J (eds), Una Perspectiva Latinoamericana de la Biogeografía. Las Prensas de Ciencias, Facultad de Ciencias. México, DF: UNAM, 289–296.
- Forest F, Grenyer R, Rouget M, Davies TJ, Cowling RM, Faith DP, Balmford A, Manning JC, Procheş Ş, Van Der Bank M, Reeves G, Hedderson TAJ and Savolainen V (2007) Preserving the evolutionary potential of floras in biodiversity hotspots. *Nature* 445, 757–760.
- Gotelli NJ (2000) Null model analysis of species co-occurrence patterns. Ecology 81, 2606–2621
- Gray MJ and Smith LM (2005) Influence of land use on postmetamorphic body size of playa lake amphibians. *The Journal of Wildlife Management* 69, 515–524.
- Henriques DS, Rigal F, Borges PA, Ah-Peng C and Gabriel R (2017) Functional diversity and composition of bryophyte water-related traits in Azorean native vegetation. *Plant Ecology & Diversity* **10**, 127–137.
- Hernández-Ordóñez O, Santos BA, Pyron RA, Arroyo-Rodríguez V, Urbina-Cardona JN, Martínez-Ramos M, Parra-Olea G and Reynoso VH (2019) Species sorting and mass effect along forest succession: evidence from taxonomic, functional, and phylogenetic diversity of amphibian communities. *Ecology and Evolution* 9, 5206–5218.
- Hillis DM and Frost JS (1985) Three New Species of Leopard Frogs (Rana pipiens complex) from the Mexican Plateau (No. 59 UNI). Museum of Natural History, Lawrence, KS: University of Kansas.
- Instituto Nacional de Estadística y Geografía (INEGI, México) (2017) Anuario estadístico y geográfico de Michoacán de Ocampo 2017. Available at https://www.inegi.org.mx/app/biblioteca/ficha.html?upc=702825092092 (accessed October 2021).
- **IUCN** (2023) The IUCN Red List of Threatened Species. Version 2022-2. Available at https://www.iucnredlist.org (accessed January 2023).
- IUCN SSC Amphibian Specialist Group (2015) Ambystoma ordinarium. The IUCN Red List of Threatened Species 2015: e.T59066A53974247. Available at https://doi.org/10.2305/IUCN.UK.2015-4.RLTS.T59066A5397 4247.en (accessed October 2021).
- Jain M, Flynn DFB, Prager CM, Hart GM, Devan CM, Ahrestani FS, Palmer MI, Bunker DE, Knops JMH, Jouseau CF and Naeem S (2014) The importance of rare species: a trait-based assessment of rare species contributions to functional diversity and possible ecosystem function in tall-grass prairies. *Ecology and Evolution* 4, 104–112.
- Jepson P and Barua M (2015) A theory of flagship species action. Conservation and Society 13, 95–104.
- Kembel SW, Cowan PD, Helmus MR, Cornwell WK, Morlon H, Ackerly DD, Blomberg SP and Webb CO (2010) Picante: R tools for integrating phylogenies and ecology. *Bioinformatics* 26, 1463–1464.
- Kim JH, Park S, Kim SH and Lee EJ (2021) Identifying high-priority conservation areas for endangered waterbirds using a flagship species in the Korean DMZ. *Ecological Engineering* 159, 106080.
- Kozak KH and Wiens JJ (2010) Niche conservatism drives elevational diversity patterns in Appalachian salamanders. *The American Naturalist* 176, 40–54.
- Laliberté E and Legendre P (2010) A distance-based framework for measuring functional diversity from multiple traits. *Ecology* 91, 299–305.
- Laliberté E, Legendre P and Shipley B (2014) FD: measuring functional diversity from multiple traits, and other tools for functional ecology.

R package version 1.0-12.1. https://CRAN.R-project.org/package=FD (accessed February 2022).

- Land M, Granéli W, Grimvall A, Hoffmann CC, Mitsch WJ, Tonderski KS and Verhoeven JTA (2016) How effective are created or restored freshwater wetlands for nitrogen and phosphorus removal? A systematic review. *Environmental Evidence* 5, 1–26.
- Leitão RP, Zuanon J, Mouillot D, Leal CG, Hughes RM, Kaufmann PR, Villéger S, Pompeu PS, Kasper D, De Paula FR, Ferraz SFB and Gardner TA (2018) Disentangling the pathways of land use impacts on the functional structure of fish assemblages in Amazon streams. *Ecography* **41**, 219–232.
- Leitão RP, Zuanon J, Villéger S, Williams SE, Baraloto C, Fortunel C, Mendonça FP, and Mouillot D (2016) Rare species contribute disproportionately to the functional structure of species assemblages. *Proceedings of the Royal Society B: Biological Sciences* 283, 20160084.
- Lemos-Espinal JA, Smith GR and Woolrich-Piña GA (2018) Amphibians and reptiles of the state of San Luis Potosí, Mexico, with comparisons with adjoining states. *ZooKeys* 2018, 83–106.
- Luck GW, Carter A and Smallbone L (2013) Changes in bird functional diversity across multiple land uses: interpretations of functional redundancy depend on functional group identity. *PloS One* **8**, e63671.
- Maeshiro R, Kusumoto B, Fujii S, Shiono T and Kubota Y (2013) Using tree functional diversity to evaluate management impacts in a subtropical forest. *Ecosphere* **4**, 1–17.
- Mason NW, Mouillot D, Lee WG and Wilson JB (2005) Functional richness, functional evenness and functional divergence: the primary components of functional diversity. Oikos 111, 112–118.
- McClure CJ, Korte AC, Heath JA and Barber JR (2015) Pavement and riparian forest shape the bird community along an urban river corridor. *Global Ecology and Conservation* **4**, 291–310.
- Menezes BS, Martins FR, Carvalho ECD, Souza BC, Silveira AP, Loiola MIB and Araújo FS (2020) Assembly rules in a resource gradient: competition and abiotic filtering determine the structuring of plant communities in stressful environments. *PLoS ONE* **15**, 1–19.
- Mokondoko P, Manson RH and Pérez-Maqueo O (2016) Assessing the service of water quality regulation by quantifying the effects of land use on water quality and public health in central Veracruz, Mexico. *Ecosystem Services* 22, 161–173.
- Mori AS, Furukawa T and Sasaki T (2013) Response diversity determines the resilience of ecosystems to environmental change. *Biological Reviews* 88, 349–364.
- Mouchet MA, Villéger S, Mason NW and Mouillot D (2010) Functional diversity measures: an overview of their redundancy and their ability to discriminate community assembly rules. *Functional Ecology* 24, 867–876.
- Ochoa-Ochoa LM, Mejía-Domínguez NR, Velasco JA, Marske KA and Rahbek C (2019) Amphibian functional diversity is related to high annual precipitation and low precipitation seasonality in the New World. *Global Ecology and Biogeography* 28, 1219–1229.
- Oropeza-Sánchez MT, Suazo-Ortuño I, Benítez-Malvido J, Monroy-Hernández E and Munguía-Steyer R (2022) Amphibian richness along modified riparian areas of central Mexico: conservation priorities. *Ecological Processes* 11, 1–14.
- **Oropeza-Sánchez MT, Suazo-Ortuño I, Benítez-Malvido J and Munguía-Steyer R** (2021) Occupancy models including local and landscape variables are useful to assess the distribution of a salamander species at risk. *Population Ecology* **63**, 1–12.
- Paradis E and Schliep K (2019) ape 5.0: an environment for modern phylogenetics and evolutionary analyses in *R. Bioinformatics* 35, 526–528.
- Paúl MJ, Rosauer D, Tarroso P, Velo-Antón G and Carvalho SB (2023) Environmental and topographic drivers of amphibian phylogenetic diversity and endemism in the Iberian Peninsula. *Ecology and Evolution* 13, e9666.
- Pauly GB, Hillis DM and Cannatella DC (2004) The history of a Nearctic colonization: molecular phylogenetics and biogeography of the Nearctic toads (Bufo). *Evolution* 58, 2517–2535.
- Peterman WE and Semlitsch RD (2014) Spatial variation in water loss predicts terrestrial salamander distribution and population dynamics. *Oecologia* 176, 357–369.
- Piñon-Flores MA, Suazo-Ortuño I, Ramírez-Herrejón JP, Moncayo-Estrada R and del-Val E (2021) Habitat, water quality or geomorphological

degradation in the streams: which is most important for conserving an endemic amphibian of Central Mexico? *Journal for Nature Conservation* **64**, 126063.

- Pla L, Casanoves F and Di Rienzo J (2011) Quantifying Functional Biodiversity. New York, NY, USA: Springer Science & Business Media. SBN 978-94-007-2647-5.
- Pyron RA and Wiens JJ (2011) A large-scale phylogeny of Amphibia including over 2800 species, and a revised classification of extant frogs, salamanders, and caecilians. *Molecular Phylogenetics and Evolution* 61, 543–583.
- **Reyna-Bustos OF, Ahumada-Carrillo IT and Vázquez-Huizar O** (2007) Anfibios y reptiles del bosque La Primavera, Guía ilustrada. Centro Universitario de Ciencias Biológicas y Agropecuarias. México: Universidad de Guadalajara.
- Ribeiro J, Colli GR, Batista R and Soares A (2017) Landscape and local correlates with anuran taxonomic, functional and phylogenetic diversity in rice crops. *Landscape Ecology* **32**, 1599–1612.
- Rittenhouse TAG and Semlitsch RD (2007) Distribution of amphibians in terrestrial habitat surrounding wetlands. *Wetlands* 27, 153–161.
- **Rzedowski J** (2006) *Vegetación de México*, 1ra. Edición digital. México: Comisión Nacional para el Conocimiento y Uso de la Biodiversidad.
- Santos-Barrera G and Urbina-Cardona JN (2011) The role of the matrix-edge dynamics of amphibian conservation in tropical montane fragmented landscapes. *Revista Mexicana de Biodiversidad* 82, 679–687.
- Sato E, Kusumoto B, Şekercioğlu ÇH, Kubota Y and Murakami M (2020) The influence of ecological traits and environmental factors on the cooccurrence patterns of birds on islands worldwide. *Ecological Research* 35, 394–404.
- SEMARNAT (Secretaría de Medio Ambiente y Recursos Naturales, México) (2019) Proyecto de modifcación del Anexo Normativo III, Lista de especies en riesgo de la Norma Ofcial Mexicana NOM-059-SEMARNAT-2010, Protección ambiental -Especies nativas de México de flora y fauna silvestres - Categorías de riesgo y especificaciones para su inclusión, exclusión o cambio-Lista de especies en riesgo. Available at http://www.dof.gob.mx/normasOficiales/8007/semarnat11\_C/semarnat11\_C. html (accessed October 2021).
- Shen X, Li S, McShea WJ, Wang D, Yu J, Shi X, Dong W, Mi X and Ma K (2019) Effectiveness of management zoning designed for flagship species in protecting sympatric species. *Conservation Biology* 34, 158–167.
- Sol D, Trisos C, Múrria C, Jeliazkov A, González-Lagos C, Pigot AL, Ricotta C, Swan CM, Tobias JA and Pavoine S (2020) The worldwide impact of urbanization on avian functional diversity. *Ecology Letters* 23, 962–972.
- Soto-Rojas C and Suazo-Ortuño I (2019) Los ajolotes michoacanos. In: La biodiversidad en Michoacán. Estudio de Estado 2, vol. II. CONABIO, Mexico, pp. 499–502.
- Soto-Rojas C, Suazo-Ortuño I, Montoya Laos JA and Alvarado-Díaz J (2017) Habitat quality affects the incidence of morphological abnormalities in the endangered salamander *Ambystoma ordinarium*. PLoS One 12, e0183573.
- Srivathsa A, Majgaonkar I, Sharma S, Singh P, Punjabi GA, Chawla MM and Banerjee A (2020) Opportunities for prioritizing and expanding conservation enterprise in India using a guild of carnivores as flagships. *Environmental Research Letters* 15, 064009.
- Strecker AL, Olden JD, Whittier JB and Paukert CP (2011) Defining conservation priorities for freshwater fishes according to taxonomic, functional, and phylogenetic diversity. *Ecological Applications* 21, 3002–3013.
- Stuart SN, Hoffmann M, Chanson JS, Cox NA, Berridge RJ, Ramani P and Young BE (2008) *Threatened Amphibians of the World*. Barcelona, Spain: Lynx Edicions.
- Suazo-Ortuño I, Alvarado-Díaz J and Martínez-Ramos M (2011) Riparian areas and conservation of herpetofauna in a tropical dry forest in Western Mexico. *Biotropica* 43, 237–245.
- Swenson NG (2014) Functional and Phylogentic Ecology in R. New York: Springer.
- Tanaka EM (2003) Regeneration: if they can do it, why can't we? *Cell* 113, 559–562.

Tilman D (2001) Functional diversity. Encyclopedia of Biodiversity 3, 109-120.

Todd BD and Winne CT (2006) Ontogenetic and interspecific variation in timing of movement and responses to climatic factors during migrations by pond-breeding amphibians. *Canadian Journal of Zoology* **84**, 715–722.

- Tucker CM, Cadotte MW, Carvalho SB, Jonathan Davies T, Ferrier S, Fritz SA, Grenyer R, Helmus MR, Jin LS, Mooers AO, Pavoine S, Purschke O, Redding DW, Rosauer DF, Winter M and Mazel F (2017) A guide to phylogenetic metrics for conservation, community ecology and macroecology. *Biological Reviews* 92, 698–715.
- Urbina-Cardona JN and Flores-Villela O (2010) Ecological-niche modeling and prioritization of conservation-area networks for Mexican herpetofauna. *Conservation Biology* 24, 1031–1041.
- Vega-Agavo MI, Suazo-Ortuño I, Lopez-Toledo L, Gómez-Tagle A, Sillero N, Pineda-López R and Alvarado-Díaz J (2021) Influence of avocado orchard landscapes on amphibians and reptiles in the trans-Mexican volcanic belt. *Biotropica* 53, 1631–1645.
- Velarde-Mendoza T (2012) Importancia ecológica y cultural de una especie endémica de ajolote (Ambystoma dumerilii) del lago de Pátzcuaro, Michoacán. *Etnobiología* 10, 40–49.
- Verissimo D, MacMillan DC and Smith RJ (2011) Toward a systematic approach for identifying conservation flagships. *Conservation Letters* 4, 1–8.

- Veríssimo D, Pongiluppi T, Santos MCM, Develey PF, Fraser I, Smith RJ and MacMilan DC (2014) Using a systematic approach to select flagship species for bird conservation. *Conservation Biology* 28, 269–277.
- Villéger S, Mason NW and Mouillot D (2008) New multidimensional functional diversity indices for a multifaceted framework in functional ecology. *Ecology* 89, 2290–2301.
- Vitt LJ and Caldwell JP (2013) Herpetology. An Introductory Biology of Amphibians and Reptiles, 4th edn. Amsterdam: Elsevier.
- Welton LJ, Siler CD, Bennett D, Diesmos A, Duya MR, Dugay R, Rico EL, Van Weerd M and Brown RM (2010) A spectacular new Philippine monitor lizard reveals a hidden biogeographic boundary and a novel flagship species for conservation. *Biology Letters* 6, 654–658.
- Winter M, Devictor V and Schweiger O (2013) Phylogenetic diversity and nature conservation: where are we? *Trends in Ecology & Evolution* 28, 199–204.
- Yuan ZY, Zhou WW, Chen X, Poyarkov Jr NA, Chen HM, Jang-Liaw NH, Chou WH, Matzke NJ, Iizuka K, Min MS, Kuzmin SL and Che J (2016) Spatiotemporal diversification of the true frogs (genus *Rana*): a historical framework for a widely studied group of model organisms. *Systematic Biology* **65**, 824–842.