Pulsar Astrophysics the Next Fifty Years Proceedings IAU Symposium No. 337, 2017 P. Weltevrede, B.B.P. Perera, L.L. Preston & S. Sanidas, eds.

Optical pulsars and polarimetry

Andrew Shearer and Eoin O' Connor

Centre for Astronomy, School of Physics, NUI Galway Galway, Ireland email: andy.shearer@nuigalway.ie

Abstract. Despite the early optical detection of the Crab pulsar in 1969, optical pulsars have become the poor cousin of the neutron star family. Only five normal pulsars have been observed to pulse in the optical waveband. A further three magnetars/SGRs have been detected in the optical/near IR. Optical pulsars are intrinsically faint with a first order luminosity, predicted by Pacini, to be proportional to P^{-10} , where P is the pulsar's period. Consequently they require both large telescopes, generally over-subscribed, and long exposure times, generally difficult to get. However optical observations have the benefit that polarisation and spectral observations are possible compared to X-ray and gamma-ray observations where polarisation measurements are limited. Over the next decade the number of optical pulsars should increase as optical detectors approach 100% quantum efficiency and as we move into the era of extremely large telescopes.

Keywords. stars: neutron, (stars:) pulsars: general, (stars:) pulsars: individual (Crab, Vela, Geminga, B0540-69, B0656+14), polarization

1. Introduction

Optical observations of pulsars had a promising start with the first observations of the Crab pulsar (Cocke *et al.* (1969)). The next optical pulsar, Vela, was identified in 1978 (Peterson *et al.* (1978)) and since then only five more optical pulsars have been identified; PSR B0540-69 (Middleditch *et al.* (1987)), PSR B0656+14 (Shearer *et al.* (1997), Kern *et al.* (2003)), Geminga (Shearer *et al.* (1998)) and very recently PSR J1023+0038 (Ambrosino *et al.* (2017)). The latter is the first millisecond pulsar with a pulsed optical counterpart. Table 1 shows the current number of pulsars with known optical counterparts. From Table 1 it is clear that optical pulsars are faint. Indeed Franco Pacini predicted that the luminosity would scale with the pulsar's period, P, as P^{-10} based on an incoherent synchrotron origin for the optical photons (Pacini (1971)). This has been confirmed to first order, although Pacini's initial proposal has to be modified for the effect of duty cycle (Pacini & Salvati (1983)) and, in the future, presumably with a better understanding of each system's geometry.

As the expected emission mechanism for the optical radiation is an incoherent synchrotron process it is expected that the radiation will be polarised. Early observations of the Crab pulsar (Cocke *et al.* (1970)) confirmed this. Table 1 summarises the current number of optical pulsars with their polarisation measurement where appropriate. Note there are over 2,500 radio pulsars, but only 6 have measured pulsed optical emission. From Iqueye observations of the Crab pulsar individual optical pulses do not show marked pulse - pulse variability in contrast to pulsar radio emission (Naletto *et al.* (2009)). Two correlations have been observed between radio emission and optical emission. Firstly, during giant radio pulse (GRP) events the optical emission is enhanced by $\approx 3\%$, Shearer *et al.* (2003), Strader *et al.* (2013), see Fig. 3 This enhancement is also seen to increase when the GRP coincides with the peak of the optical pulse, indicative of a similar emission zone for both radio and optical photons, Shearer *et al.* (2012), Strader *et al.* (2013).

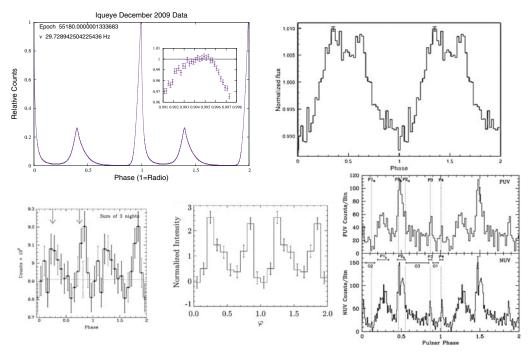


Figure 1. Light curves from the known optical pulsars. Top left Crab (Collins *et al.* (2012)); Top right PSR B0540-69 (Gradari *et al.* (2011)); Bottom left Geminga (Shearer *et al.* (1998)); middle PSR B0656+14 (Kern *et al.* (2003)); right Vela (Romani *et al.* (2005)). The Crab pulsar's optical peak is at phase 0.9947 corresponding to 178 μ sec before the radio pulse. The peak appears flat within the statistical uncertainties for about 40 μ sec.

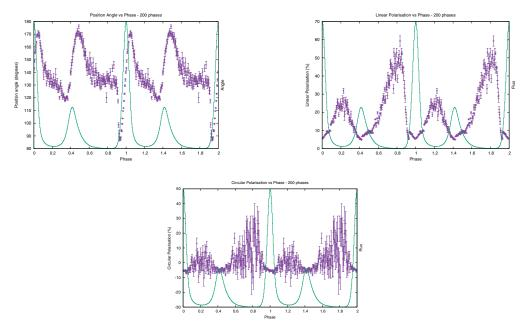


Figure 2. GASP (Collins *et al.* (2013)) polarisation measurements of the Crab pulsar taken on the 4.2m WHT in December 2015: angle (left), degree (middle) and circular (right). Each data point is equivalent to about 50 seconds of observations from 10,000 seconds observations and 200 phase bins. Each error bar represents 1σ statistical fluctuations.

Name	Age	mag	distance (kpc)	A_V	λ	Pulsed	Polarisation		
							(%)	(°)	Reference
Crab	3.10	16.6	1.73	1.6	nUV,O, nIR	Y	$9.7\% \pm 0.1\%$	$139.8^{\circ} \pm 0.2^{\circ}$	[1] [2]
Crab (PA)							$5.2\% \pm 0.3\%$	$105.1^{\circ} \pm 1.6^{\circ}$	[3]
B1509 - 58 (PA)	3.19	25.7^{R}	4.18	5.2	0		$\sim 10.4\%$ (no error)		[4]
B0540-69	3.22	22.0	49.4	0.6	0	Υ	< 15%		[5]
B0540-69 (PA)							$\approx 5\%$ (no error)		[4]
Vela [PA]	4.05	23.6	0.23	0.2	nUV,O, nIR	Υ	$8.1\% \pm 0.7\%$	$146.3^{\circ} \pm 2.4^{\circ}$	[6]
Geminga	5.53	25.5	0.07	0.07	nUV,O, nIR	Υ			
B0656 + 14	5.05	25.0	0.29	0.09	nUV,O,nIR	Υ	100%	$135^{\circ} \pm 20^{\circ}$	[7]
B0656+14 (PA)							$11.9\% \pm 5.5\%$	$126^{\circ} \pm 13^{\circ}$	[8]
J1023 + 0038	9.4	22(?)	1.4		0	Υ			
B1055 - 52	5.73	24.9^{U}	0.72	0.22	nUV,O				
B1929 + 10	6.49	25.6^{U}	0.33	0.15	n U V				
B1133 + 16	6.69	28	0.35	0.12	0				
B0950 + 08	7.24	27.1	0.26	0.03	nUV,O				
J0108 - 1431	8.3	26.4^{U}	0.2	0.03	0				
J0437 - 4715	9.20		0.14	0.11	n U V	Υ			

(PA) - polarisation refers to phase averaged polarisation, other values refer to the peak of the phase resolved polarisation. [1] Słowikowska *et al.* (2009), this work; [2] Smith *et al.* (1988); [3] Moran *et al.* (2013); [4] Wagner & Seifert (2000), [5] Middleditch *et al.* (1987); [6] Moran *et al.* (2014), [7] Kern *et al.* (2003), [8] Mignani *et al.* (2015)

Table 1. Normal pulsars with detected optical emission, based on Mignani (2011).

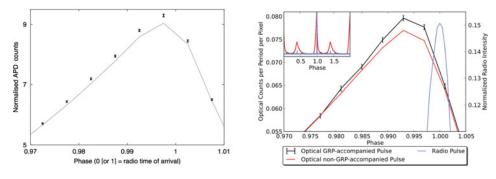


Figure 3. Optical enhancement during GRP events. Left : Shearer *et al.* (2003); Right Strader *et al.* (2013)

Secondly, the peak of the optical linear polarisation coincides with the radio precursor pulsar, Słowikowska *et al.* (2009), this correlation has no definitive explanation.

Optical pulsar studies are restricted by their extreme faintness. It is likely that future detections will have visual magnitudes greater than 27, corresponding to a few nJy. Such faint sources require large (> 30m) optical telescopes which are due to see first light in the next decade. In particular Micado (Davies *et al.* (2016)), on the European Extremely Large Telescope, will have a limiting J band magnitude of about 30 with a 0.04 sec time resolution after an 1 hour integration, making it suitable for magnetar and slower pulsar observations. It is hoped that higher time resolution systems will be available for the second tranche of instruments. Detector possibilities include microwave kinetic induction devices (MKIDs) Strader *et al.* (2013) and e-Avalanche Photodiode (e-APD) arrays (Finger *et al.* (2016)). Polarimetric observations of the known optical pulsars are planned using the Galway Astronomical Stokes Polarimeter (GASP), once these are complete new instruments and larger optical telescopes will be needed for the fainter pulsars.

2. Acknowledgements

EOC wishes to acknowledge the support of the Irish Research Council under project funding GOIPG/2014/1266. We also acknowledge Science Federation of Ireland (SFI) for funding under the SFI Strategic Opportunity Fund for Research Infrastructure, This research was made possible by telescope time made available through the the European Community's Seventh Framework Programme (FP7/2013-2016) Opticon (312430) Transnational Access programme.

References

Ambrosino, F., Papitto, A., Stella, L., et al. 2017, Nature Astronomy, 1, 266 Cocke, W. J., Disney, M. J., & Muncaster, G. W. 1970, Nature, 227, 1327 Cocke, W. J., Disney, M. J., & Taylor, D. J. 1969, Nature, 221, 525 Collins, P., Kyne, G., Lara, D., et al. 2013, Experimental Astronomy, 36, 479 Collins, S., et al. 2012, New Horizons in Time Domain Astronomy, 285, 296 Davies, R., Schubert, J., Hartl, M., et al. 2016, SPIE, 9908, 99081Z Finger, G., Baker, I., Alvarez, D., et al. 2016, SPIE, 9909, 990912 Gradari, S., Barbieri, M., Barbieri, C., et al. 2011, MNRAS, 412, 2689 Kern, B., Martin, C., Mazin, B., & Halpern, J. P. 2003, ApJ, 597, 1049 Middleditch, J., Pennypacker, C. R., & Burns, M. S. 1987, ApJ, 315, 142 Mignani, R. P., Moran, P., Shearer, A., et al. 2015, A&A, 583, A105 Mignani, R. P. 2011, Advances in Space Research, 47, 1281 Moran, P., Shearer, A., Mignani, R. P., et al. 2013, MNRAS, 433, 2564 Moran, P., Mignani, R. P., & Shearer, A. 2014, MNRAS, 445, 835 Naletto, G., Barbieri, C., Occhipinti, T., et al. 2009, A&A, 508, 531 Pacini, F. 1971, ApJ (Letters), 163, L17 Pacini, F. & Salvati, M. 1983, ApJ, 274, 369 Peterson, B. A., Murdin, P., Wallace, P., et al. 1978, Nature, 276, 475 Romani, R. W., Kargaltsev, O., & Pavlov, G. G. 2005, ApJ, 627, 383 Shearer, A., et al., 2012, Electromagnetic Radiation from Pulsars and Magnetars, 466, 11 Shearer, A., 2008, Astrophysics and Space Science Library, 351, 1 Shearer, A., Stappers, B., O'Connor, P., et al., 2003, Science, 301, 493 Shearer, A., Golden, A., Harfst, S., et al. 1998, A&A, 335, L21 Shearer, A., Redfern, R. M., Gorman, G., et al. 1997, ApJ (Letters), 487, L181 Słowikowska, A., Kanbach, G., Kramer, M., & Stefanescu, A. 2009, MNRAS, 397, 103 Smith, F. G., Jones, D. H. P., Dick, J. S. B., & Pike, C. D. 1988, MNRAS, 233, 305 Strader, M. J., Johnson, M. D., Mazin, B. A., et al. 2013, ApJ (Letters), 779, L12

Wagner, S. J. & Seifert, W. 2000, IAU Col. 177: Pulsar Astronomy - 2000 and Beyond, 202, 315