A representation framework of product–service systems

Yong Se Kim[®]

Creative Design Institute, Sungkyunkwan University, Suwon, Korea

Abstract

Product-service systems (PSSs) have drawn significant attention as a driver for business innovation and manufacturing servitization. A PSS is a system of products and services, supporting networks and infrastructure that are designed to satisfy customer needs and to generate values. In this paper, a representation framework for PSSs with eight spaces of product, customer, value, actor, service, business model, interaction context and time space has been proposed to help compare different PSSs and to support the design process. A PSS repository using the representation framework has been developed. To illustrate the representation method and its utility, 15 industry PSS cases are briefly introduced, and comparisons of these cases using the PSS representation framework and similarity assessments are explained. The utilities of the framework in designing PSSs and in analyzing and planning manufacturing servitization are discussed as well.

Key words: product–service systems design, manufacturing servitization, representation framework, classification of product–service systems

1. Introduction

Product–service systems (PSSs) have drawn significant attention as a driver for business innovation and manufacturing servitization. A PSS is a system of products, services, supporting networks and infrastructure that is designed to satisfy customer needs and to generate values (Goedkoop *et al.* 1999; McAloone *et al.* 2011; Kim *et al.* 2012, 2013*a*; Dewit & De Roeck 2014; Haber & Fargnoli 2017). A PSS is designed reflecting the strengths of the product of a manufacturing company to provide added values to the customers of the product. Designing a PSS is the key in manufacturing servitization (Fischer, Gebauer & Fleisch 2012; Baines & Lightfoot 2013) to pursue business innovation of the manufacturing company. Manufacturing companies can accomplish business innovation by devising new service elements and providing PSSs starting from their products.

With analysis of the company's business contexts, diverse strategies could be set for servitization. The servitization process may start with the current state of the company. This may include what their products are and who their customers are. It is important to assess what kinds of values the customers would like to achieve through using the product and how much these are now supported. Then the key challenge in servitization would be devising new services to provide those values that the customers desire but not yet well supported. The servitization should also address what changes would be needed in the business model strategies to provide those values through new PSSs. Also good interactions between customers and service providers need to be offered. Thus, a servitization

Received 15 January 2019 Revised 15 November 2019 Accepted 3 December 2019

Corresponding author
Y. S. Kim
yskim@skku.edu

Published by Cambridge
University Press
© The Author(s) 2020
This is an Open Access article,
distributed under the terms of the
Creative Commons Attribution
licence (http://creativecommons.
org/licenses/by/4.0/), which permits
unrestricted re-use, distribution,
and reproduction in any medium,
provided the original work is
properly cited.

Des. Sci., vol. 6, e3 journals.cambridge.org/dsj DOI: 10.1017/dsj.2019.30





process would take current business context of the company with the product and generate a new integrated PSS with modified business model and customer relations.

In some cases, services could be developed so that their product functions can be supported. Repair and maintenance services would fit this classification of *services supporting products* (Mathieu 2001). On the other hand, new services could be devised to drive active emotional values of their customers in a broadly related manner with their products. Education services to enhance capabilities of the customers, for example, belong to this classification of *service supporting clients* (Mathieu 2001). Many different servitization strategies could be employed (Fischer *et al.* 2012). Thus, it would be desirable to devise a method to represent the servitization cases with the characteristics of the products and customers as well as newly devised services so that many different servitization cases and PSSs can be compared.

1.1. Previous research in literature

In previous research in literature, several efforts have been made for representing PSSs. But most addressed detailed descriptions of product and service elements rather than high-level descriptions of characteristics of PSSs to compare many different PSSs. Previous methods of PSS representations addressed how detailed product and service elements as well as stakeholder relations are represented as they are designed (Morelli 2006; Maussang, Brissaud & Zwolinski 2007; Kim, Lee & Koh 2011). Typically, multiple representations are used in a combined manner to represent PSSs in their design process. Interactions between stakeholders are represented in an Actor Map (Morelli 2006) or a Customer Value Chain (Donaldson, Ishii & Sheppard 2006) in various forms of general attributed directed graphs. Functions of a PSS are represented as black boxes with inputs and outputs in a hierarchical manner, e.g., IDEF0, and specific activities of stakeholders with their interaction nature are represented by service blueprints (Shostack 1982). A functional block diagram (FBD) was proposed (Maussang et al. 2007) to represent the overall set of product and services in relations with stakeholders in a functional analysis approach, where stakeholders and services are connected through both physical and service touchpoints. FBD is to be used together with the agent-based model (Sakao et al. 2006) with value flow and function description. A representation of PSS in a specific manner of associating the activities of service receivers and providers in the service blueprint together with the functions of service elements as well as relevant affordances and affordance features leading to product elements has been devised (Kim et al. 2011). Affordance features are structural elements that provide affordances for a certain activity (Kim 2015) and these can play a critical role in designing relevant product elements for a service element which is composed of activities of stakeholders in designing PSS with an activity centered approach. All these PSS representation efforts addressed detailed PSS description on how it works rather than characterizing and comparing many PSS cases at higher level perspectives.

To compare and classify different PSSs, the kinds of offerings of PSSs have been used as a key factor in classification (Tukker 2004; Ulaga & Reinartz 2011; Gaiardelli *et al.* 2014). Ulaga & Reinartz (2011) classified industrial servitization cases into four classes of *Product Life-Cycle Services*, *Asset Efficiency Services*, *Process Support Services* and *Process Delegation Services* by considering the service

offerings based on two aspects of whether the value propositions are input-based or output-based and whether services support manufacturer's goods or customer's processes. Various PSS cases have been classified in Gaiardelli *et al.* (2014) based on three axes regarding the interaction between customers and PSS providers and the focus of PSS offerings in addition to the ownership and user issues of *product*, *use-* and *result-oriented* aspects (Tukker 2004). The interaction axis shows how much it is transaction-oriented or relationship-oriented. The PSS offering focus tells whether product or process is focused in the offerings.

In addition to those classification methods mentioned above dealing with offerings (Tukker 2004; Ulaga & Reinartz 2011; Gaiardelli et al. 2014), the strategy topic matrix has been developed to enable evaluation of PSS strategies as an overview tool (Neugebauer et al. 2013). It is composed of six categories of stakeholders, physical assets, capabilities, influencers, network and offering. While the stakeholder category has nine topics, the others have one or two topics. The matrix only marks whether these topics are considered as important issues or not without making any further information specified or degrees on how much these topics have been reflected. Thus, this could serve as a very high-level guide. But it cannot allow more specific comparisons or evaluations of different PSS cases. Also the strategy topic matrix addresses PSS strategies only and cannot compare or evaluate other issues necessary in devising PSSs.

1.2. Research goals of the representation framework

While these kinds of classifications mentioned above are useful to compare the results of PSSs, they do not provide enough support in representing various characteristics of PSSs and in guiding and comparing servitization processes. It would be desirable to have a representation framework within which diverse PSSs could be represented so that various characteristics of PSSs can be described in a detailed enough manner. Many different perspectives on PSSs should be included in such a framework. Information on the product and the business context needs to be represented. Characteristics of the customers and their desired values are also important. Identification of stakeholders and their relations as well as the business and interaction context should be understood to compare PSSs and their influences. The properties of newly designed service concepts should also be characterized in representing PSSs. Thus, a richer representation framework is desired for the comparison and the classification of PSSs.

Moreover, it is desirable if servitization processes and PSS design processes can be supported by the representation of PSSs. Previous design results on such perspectives as well as other critical viewpoints should be stored and retrieved to be referred to in designing a new PSS. Servitization process information is critical in supporting and guiding a new servitization so that diverse viewpoints of PSSs could be used. In other words, the tasks to be performed in PSS design could be guided by identifying the necessary viewpoints of PSS design.

The research question of the paper is, therefore, whether a representation of PSSs can be devised so that many different PSS and servitization cases can be compared at a high level with diverse viewpoints and the PSS design process can be supported with such a representation. In this paper, a framework to represent PSSs is described using various issue spaces such as *product* space, *customer* space, *value* space, *actor* space, *service* space, *business model* space, *interaction context* space and *time* space. The detailed explanation and intent of the representation are

provided in this paper for each of these eight spaces, while brief descriptions have been sketched in a few conference papers (Kim, Kim & Roh 2015a; Kim 2016; Kim & Choe 2017). A preliminary sketch on the representation spaces has been briefly presented with some simple PSS cases developed at graduate students course work in Kim *et al.* (2015a). Simple explanations on the representation spaces have been given with one example per each space in Kim (2016). Similarity comparison for 15 industry cases has been provided in Kim & Choe (2017). Classification of PSSs using this representation would help in determining strategies and methods for new servitization efforts.

The framework has been developed into a PSS representation and repository system, which is a software system that represents and stores PSS cases using these eight spaces as a core part of the Manufacturing Servitization Support Framework (MSSF) project sponsored by the Koran Ministry of Trade, Industry and Energy. The objective of the MSSF project is to develop methods and tools to support manufacturing servitization and to apply these to industry cases. In the next section, the representation spaces are presented with explanation on their role and intent in the framework as well as examples. In Section 3, how the representation framework can guide a PSS design process is described. Then 15 PSS cases developed with industry partners at the MSSF project are introduced and their service space descriptions are compared. In Section 5, 15 PSS cases are compared using the PSS representation framework and similarity assessment results for a few spaces are explained to illustrate the representation method and its utility. The algorithms for similarity computation have been described in another paper (Ahn et al. 2018). The utilities of the framework in designing PSSs and in analyzing and guiding manufacturing servitization are discussed, and contributions and advantages of the proposed representation framework over previous research efforts on classification and comparison of PSS cases are detailed in Section 7. The paper is concluded with a summary and discussions on future work.

2. PSS representation framework

For designing PSSs, various combinations of product and service elements should be considered. Previous design results on such combinations as well as other critical viewpoints should be saved and retrieved to design a brand new PSS. Experienced consultants may maintain good repositories of successful cases with effective searching mechanism to draw potential hints and insights from the cases to guide the new tasks. To support classification, comparison and design of PSSs, a rich representation framework of PSSs with eight spaces is proposed. In this section, the spaces of the representation framework are described.

2.1. Product space

In manufacturing servitization, a PSS is to be devised starting from the product of the company. The product space is an essential aspect in characterizing PSSs. We use two sub-spaces. Product classification based on *United Nations Standard Products and Services Code* (UNSPSC) is used (UN Development Program 1988) as a sub-space. UNSPSC classifies a product in a hierarchical structure composed of five levels. The first level is to classify as *Raw Materials, Industrial Equipment, Components and Supplies, End Use Products* and *Services*. The classification refines on the following levels. For example, the product classification of women shoes as





Figure 1. Product space of the *Shoes Purchase* PSS case.

in the case of *Shoes Purchase* of the 15 industry cases is *End Use Product > Apparel and Luggage and Personal Care Products > Footwear > Shoes > Women Shoes* from the first level to the lowest fifth level as shown in Figure 1. The figure was image-captured from the screen of the PSS Representation and Repository software system developed at the MSSF project. UNSPSC has a very detailed hierarchical structure with specifically relevant lower-level classifications.

The other sub-space is the life-cycle step of the product (Matzen 2009). The life cycle of a product is first categorized as *Pre, During* and *Post* phases. The Pre phase is composed of *Design, Production, Sales* and *Delivery* steps. The During phase, e.g., Use phase, is composed of *Installation, Use, Supplement, Maintenance & Repair, Upgrade* and *Storage* steps. The Post phase is composed of *Recycle* and *Disposal* steps. After servitization, this sub-space shows at which life-cycle steps of the product the new PSS concept is addressed. For example, the life-cycle steps of the *Shoes Purchase* case for which the new PSS addresses are *Sales* and *Delivery* steps as shown in Figure 1. Out of 12 life-cycle steps, these 2 steps are highlighted with the remaining 10 steps shown in light. The *Shoes Purchase* case addressed customer experience improvements in their purchase experiences at offline shops as well as online provision of status of ordered shoes. While the selection of relevant life-cycle steps is to be done by PSS designers, it would not be much subjective as detailed service concepts have been already designed when such a selection is made after the servitization process is finished. When servitization




Figure 2. Comparison of product spaces of the Shoes Purchase case and the Car Seat case.

is being done, the life-cycle steps could be used in guiding. For example, PSS designers may question what kinds of service concepts could be devised to address a specific life-cycle step during the servitization process.

PSSs can be compared using the product space. For example, the women shoes of the *Shoes Purchase* case and the car seat of the *Car Seat* case can be compared to identify the two products only at the first level of *End Use Products* as shown in Figure 2 where two PSS cases are compared side by side on the product space. The car seat of the *Car Seat* case and the furniture of the *Furniture DIY* case are very similar as they have the same classification until the third level as shown in Figure 3. The car seat is classified as the *Baby and Toddler Furniture and Accessories* at the fourth level differently from the *Furniture* in the case of *Furniture DIY* as can be seen in the selection of classification pop-up menu in the figure.

2.2. Customer space

Services are made by interacting with customers who receive services. One sub-space of the customer space is the customer segmentation. Whether they are B2B customers or B2C customers could be the highest segmentation issue with many lower segmentation issues. For example, gender, age, job and region could be the next level segmentations. While the customer segmentation sub-space specifies rather general characteristics of the customers, more detailed characteristics of customers should be properly addressed as user model properties for customization of services.

The other sub-space of the customer space deals with the classification of the activities of the customers in which the product and, therefore, the new PSS are involved for the customers. Note that most countries have an activity coding lexicon of major activity categories (USA Bureau of Labor Statistics 2014). Major human activities are classified at the highest level into Necessary, Contracted, Committed and Leisure Activities (Statistics Korea 2010). The Necessary Activities are Personal Caring. Contracted Activities are Work and Education. Committed Activities are Movement, Household Activities and Caring of Household Members.

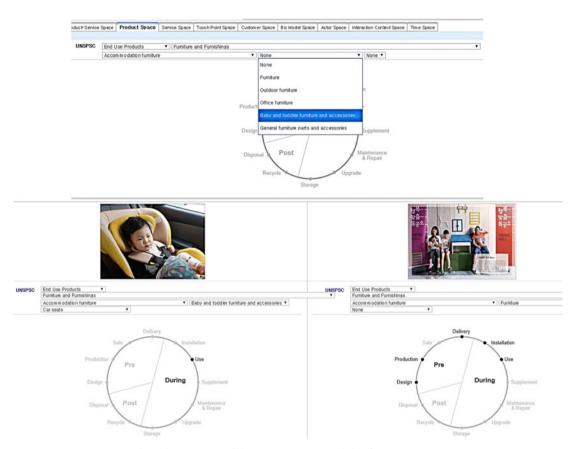


Figure 3. Comparison of product spaces of the *Car Seat* case and the *furniture DIY* case.

Leisure Activities are *Participation and Volunteering*, *Socializing and Leisure* and *Others*. The activity categories are as shown in Figure 4.

In the example of the Shoes Purchase case, the customer segmentation subspace represents the characteristics of B2C customers with Female Gender. The activity sub-space shows the Necessary Activity of Personal Caring with Personal Care, etc. classification and the Leisure Activity of Socializing and Leisure with Purchasing Leisure-Related Items as shown in Figure 5. In the example of the Car Seat case, the customers are Middle Aged people in his or her activities of Committed Activity of Movement and Committed Activity of Care of Household Members with Caring for Pre-School Children also as shown in Figure 5. The Car Seat case deals with a new service concept of enhancing experiences of both driving Mom or Dad and a small child or a baby while the two are traveling in a car without any other adult. By not specifying the third level of activity classification under Movement, all sub-class activities of Movement would become relevant so that any movement and even waiting associated with movement are relevant activities while Caring for Pre-School Children is relevant as specified. In many cases, more than one activities are selected relevant.

The customer space of a PSS tells what kinds of activities of what kinds of customers are supported by the PSS case. Two PSS cases dealing with the same product would have different characteristics depending on what activities the

		Sleaning							
		Sleeping Eating and drinking							
Noncomo Antivito	Damanal Carina	Personal activity							
Necessary Activity	Personal Caring								
		Health-related care							
		Personal care etc.							
		Work, main job							
Contracted Activity		Unpaid work for the family member							
		Agricultural, forestry and fisheries production for the family member							
	Work	Agricultural, forestry and fisheries production for self-consumption							
Contracted Activity		Job search							
Contracted Activity		Purchasing work-related items							
		Work-related activities etc.							
		Taking class							
	Education	Extracurricular school activities							
		Purchasing education-related items							
		Movement associated with personal caring							
		Movement associated with going to work							
		Movement associated with going to school							
		Movement associated with household management							
	Movement	Movement associated with caring of household members							
		Movement associated with participation and volunteering							
		Movement associated with socializing and leisure							
		Movement etc.							
		Waiting associated with movement							
		Food & drink prep., presentation, & clean-up							
Committed Activity		Clothing repair and cleaning							
	Household	House cleaning							
	Activities	House maintenance							
		Storing house-related items							
		Household management							
		Household activities etc.							
		Caring for pre-school children							
	Caring of	Caring for school children							
	Household	Caring for spouse							
	Members	Caring for household adults							
		Caring of household members etc.							
		Household Members							
	Participation	Participation							
	and Volunteering	Volunteering							
		Socializing and communicating							
		Administrative for education							
		Using media device							
Leisure Activity		Religious and spiritual activities							
22.22.2.1.11111	Socializing	Participating in performance & cultural activities							
	and Leisure	Sports and outdoor leisure							
		Hobby							
		-							
		Purchasing leisure-related items							
		Leisure activities etc.							
	Others	Other activity							

Figure 4. Human activity categories in Statistics Korea.



Figure 5. Customer spaces of the *Shoes Purchase* case and the *Car Seat* case.

product is involved with. For example, one PSS case would deal with a chair as used for *Taking Class* activity for *Education* as a *Contracted Activity*, while the other PSS case would involve a chair with *Leisure Activities* of *Socializing* and *Leisure* as a *Leisure Activity*. Desired experience values of a chair for these two cases would have some different characteristics, while some basic functional values of a chair would be common for the two cases. Thus, the activity sub-space of the customer space is very important. Note that the value space would be related with the customer space as a PSS would provide those values in the value space to the customers in their activities in the customer space.

2.3. Value space

PSSs should address diverse values of both service receivers and service providers. The value space can be regarded that it represents the objectives of PSSs. It should encompass value aspects presented by rapidly increasing environmental and social demand, intensified globalization, new technology, and new way of consuming and life style.

2.3.1. E3 values

Addressing recent trends, the E3 Value concept of Economic, Ecological and Experience values has been proposed in 2010 by Kim and his research group (Cho, Kim & Lee 2010). In addition to the E2 value concept (Goedkoop et al. 1999), a new value category of experience values has become the most critical one especially because of human centeredness and personalization trends. Pine & Gilmore (1998) argued that experiences represent a critical step in the evolution of economy, and experiences are believed critical in the competitive advantages of businesses in these days. Customer experiences are subjectively made as customers sense, feel, think, act and relate a company and its products and services (Schmitt 1999). Customer experiences involve cognitive, affective, emotional, social and physical responses and encompass multiple touchpoints and channels (Verhoef et al. 2009). Experiences are evolutionary and dynamic (Lemon & Verhoef 2016). Experience values are those values created by customers and other stakeholders through their experiences. Experience values are divided into functional, social, emotional and epistemic values, taking four from five types of values (Sheth, Newman & Gross 1991) excluding conditional value, and they are critical in both B2C and B2B cases.

Holbrook introduced three dimensions of consumer value: extrinsic versus intrinsic, self-oriented versus other-oriented and active versus reactive (Holbrook 1999). The E3 Value concept took two from Holbrook's dimensions. Extrinsic value is such a value that is appreciated as serving as a means to accomplishing some further a goal, while intrinsic value is such that it is appreciated as an end in itself (Holbrook 1999). While extrinsic values are rather objective and many can share common implications, intrinsic values are more subjective and only the consumer who experiences the value knows its real meaning. Active value is such a value that is construed as a consumer actively manipulates physically or mentally some tangible or intangible object with control, while reactive value is such that it is experienced by a consumer passively due to some object (Holbrook 1999). That is, value is active when it entails manipulation done by the human subject and value is reactive when it results from apprehending, appreciating or, otherwise, responding to some object (Holbrook 1999). In active value, the consumer controls the experience by trying to meet some need. In reactive value, the experience controls the consumer (Wagner 1999).

Some experience values are extrinsic, while others are intrinsic. Functional values are objective and extrinsic. Some social values like connectedness are extrinsic. But some social values like respect are intrinsic. Emotional values and epistemic values are intrinsic. Among emotional values, some values come quickly and go away quickly with primary contribution by the external world. These reactive emotional values are called by Scherer as esthetic values (Scherer 2005). If one says it touches good, looks good, smells good, sounds good and tastes good, she talks about reactive emotions. What is more important are active emotional values like love, happiness, anger, fun and control. Summarizing this taxonomy of E3 values, the value hierarchy, as shown in Figure 6, is used in enlisting specific value themes for a PSS under the corresponding categories. Note that those who see new value themes would be in a position to design new service activities that drive those values first.

2.3.2. Value themes

Values are to be identified through various research and probing methods and the E3 value tree is constructed with value themes obtained from specific attributes as customers sense, feel and think their experiences with various touchpoints of the journey (Kim et al. 2011b). In the value space, specific value themes are represented based on the structure of the E3 values. Some PSSs address a lot of functional experience values and others involve many emotional experience values. Epistemic values such as information and knowledge are key issues in some service concepts. The example of the Shoes Purchase case has the value space representation as shown in Figure 6. Reflecting interaction issues between purchasing customer and sales person, a lot of extrinsic social value themes such as pressure, kindness and communication are identified. Social value of boast is also relevant among purchasing customers and her peers and friends. Also purchase decision-making is a critical touchpoint where functional values like *choice* and many active emotional value themes, such as trust, worry and indecision, are relevant. The customer would like for the sales person to have proper *expertise* to help her purchase decision-making. The Shoes Purchase case deals with reactive emotional value themes such as feminineness, loveliness and style. Explanations for all the value themes of the *Shoes Purchase* case are given in the caption of Figure 6.

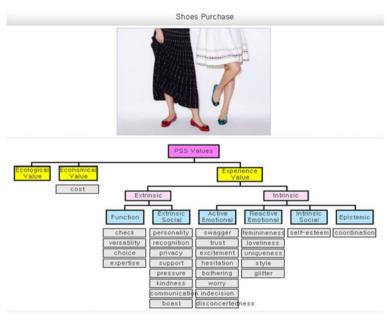


Figure 6. Value space of the Shoes Purchase case.

Explanations of the value themes of the Glasses Purchase case:

Economic value

(i) Cost: an amount that has to be paid or given up in order to get something

Functional Values

- (i) Check: the act of testing or verifying.
- (ii) Versatility: the quality or state of having many uses or applications.
- (iii) Choice: the act of selecting freely and after consideration.
- (iv) Expertise: special skill or knowledge representing mastery of a particular subject.

Extrinsic Social Values

- $(i) \ \ Personality: the \ complex \ of \ characteristics \ that \ distinguishes \ an \ individual.$
- (ii) Recognition: special notice or attention.
- $\label{eq:company} \mbox{(iii)} \ \ \mbox{Privacy: the quality or state of being apart from company or observation.}$
- (iv) Support: assistance provided by a company to users of its products or services.
- (v) Pressure: the burden of physical or mental distress from someone.
- (vi) Kindness: the quality or state of being sympathetic or helpful.
- (vii) Communication: a process by which information is exchanged through a common system of signs or behavior.
- (viii) Boast: a statement expressing excessive pride in oneself.

Active Emotional Values

- (i) Swagger: arrogant or excessive self-assured behavior.
- (ii) Trust: assured reliance on the character, ability, strength or truth of someone or something.
- (iii) Excitement: the act of raising to a higher energy level.
- (iv) Hesitation: the act or instance of holding back in doubt.
- (v) Bothering: the act of causing to be somewhat anxious or concerned.
- (vi) Worry: mental distress or agitation resulting from concern usually for something impending or anticipated.
- (vii) Indecision: a wavering between two or more possible courses of action.
- (viii) Disconcertedness: the quality or state of being thrown into confusion.

Reactive Emotional Values

- (i) Feminineness: the quality of being appropriate or unique to women.
- (ii) Loveliness: the quality of being delightful for beauty, harmony or grace.
- (iii) Uniqueness: the quality of being distinguished from all others of its class or type.
- (iv) Style: fashionable elegance.
- (v) Glitter: sparkling brilliance of something that shines.

Intrinsic social value

(i) Self-esteem: a confidence and satisfaction in oneself.

Epistemic value

(i) Coordination: the harmonious functioning of parts for effective results.

Specifically, the value space representation of the *Shoes Purchase* case has eight value themes in extrinsic social branch, eight in active emotional branch and five in reactive emotional branch. The structure of the E3 value tree representing how many value themes are under each branch represents syntactic characteristics of the value space and reflects which E3 value branches are important in the PSS. From the perspective of the value space, a PSS case with many functional values but not many other values would be regarded different from a PSS case with many active emotional values but little functional values.

Also specific value theme keywords represent semantic characteristics of the values of a PSS. When comparing value spaces of different PSS cases, both the syntactic and the semantic aspects are used. Semantic similarities between specific value themes are determined using the distances of those value theme words using *WordNet* (Pedersen *et al.* 2004). Specific choice of value theme words is based on some attributes from customer experiences in a bottom-up manner, and it could be subjective. However, when these words are compared for semantic comparison of value spaces of different PSS cases, their similarities are computed considering their meaning distances in WordNet. In this way, issues in subjective selection of value theme words can be mitigated.

Through experience evaluations of stakeholders including customers, those value themes that are important, but not yet well supported currently, can be identified. These values become the target values to improve, and activities to enhance these values are to be designed in a new PSS. When service concepts are designed to drive those target values, prototyping of those service concepts is to be conducted with potential customers and other stakeholders where experiences are evaluated for those corresponding specific value themes. These designs and prototyping are to be iterated in the PSS design. Thus, the value space is very important to characterize a PSS.

2.4. Actor space

In the life-cycle step analysis of the product, various stakeholders including the customers are identified (Matzen 2009; Kim 2018). Also, in a narrow sense, actors are key elements of activities as defined in the Context-based Activity Modeling (Kim & Lee 2011). While each stakeholder could be represented in detail in the form of user modeling with static and dynamic information, the actor space represents the actors and their relations as a graph with stakeholder nodes and relation edges at an abstract level. A node can be a receiver, a provider or a virtual stakeholder. Among the receivers, a primary receiver can be designated, and often the customer is designated as a primary receiver. To enhance the representation of the relations, the actor space also uses at a detailed level the Customer Value Chain Analysis (CVCA) method where the edges are attributed with value exchange information and directed with value provision direction (Donaldson *et al.* 2006). Note that the actor space is basically the same as the widely used Actor Map.

Note that graphs have been widely used to represent and model concepts and relations of complex networks in many areas and algorithms to compare graphs have been developed (Bunke 1997; Cao, Ying & Yin 2013). Designation of a primary receiver node of an actor space graph is critical in comparing actor spaces of PSS cases. Primary receiver nodes can be treated as root nodes, and assessing similarities of actor space graphs can reflect relations of stakeholders better.

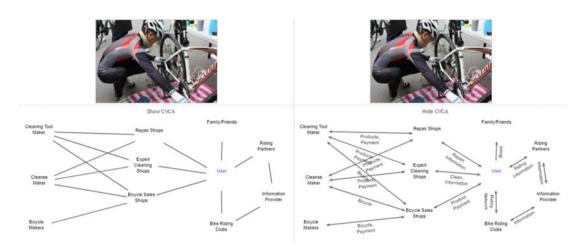
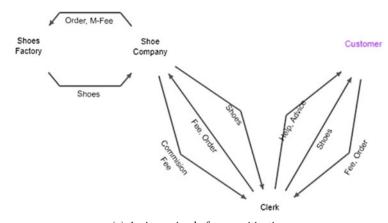


Figure 7. Actor space of the *Bike Cleanser* case (as-is version before servitization).

The actor space of the *Bicycle Cleanser* case is shown in Figure 7. The *Bicycle* Cleanser case is a PSS case for a new cleanser of bicycles addressing behavior changes of bicycle users regarding cleaning and caring of bicycles. The abstract actor space is shown on the left where a user is designated as the primary receiver shown in red color. Note that this actor space in Figure 7 represents the stakeholder relations before a new PSS is designed. The CVCA actor space is shown on the right. A *User*, bicycle rider, is riding with *Riding Partners* and gets information on various riding issues including cleaning and care. A User is talking about his riding and related experiences to his Family/Friends. A User may also join Bike Riding Clubs. A User gets a bicycle and related products from Bicycle Sales Shops, repair from *Repair Shops* and gets his bike cleaned by *Expert Cleaning Shops* as well as various kinds of information from them. Bike Riding Clubs and Riding Partners get information from Information Providers. The Cleanser Maker can provide its cleanser products to users through Expert Cleaning Shops and Repair Shops. Expert Cleaning Shops and Repair Shops purchase cleaning tools from Cleaning Tools Makers and Bicycle Sales Shops get bicycles from Bicycle Makers. A user node is connected to six other nodes and it has the most neighboring nodes among all the nodes. But, at present, it is not connected to the node representing the Cleanser Maker. In the new PSS, direct interactions between the cleanser manufacturing company and users have been created with new service concepts.

For the *Shoes Purchase* case, the CVCA actor space before servitization is shown in Figure 8(a), where the relation edges are broken once or twice so that the attributed values are easily visible. When a *Customer* purchases her shoes in a store, she interacts with a sales person, denoted as the *Clerk* node in the actor space. She gets help and advice from a *Clerk* and buys her shoes from a *Clerk* or makes order to a *Clerk* if her size is not available for example. On the other hand, the *Shoes Company* gives a commission fee to a *Clerk* in return for his sales, and the *Shoes Factory* makes shoes with an order from the *Shoes Company*. As represented in the actor space, the shoes company does not have proper understanding about the customer's experiences in purchasing its products. The actor space of the *Shoes Purchase* case after new services directly relating customers to the shoes company



(a) As-is version before servitization

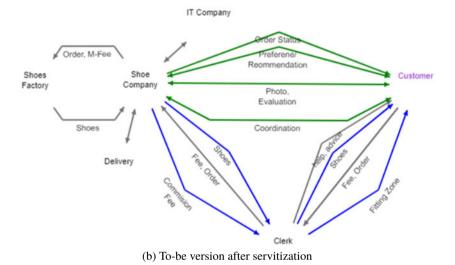


Figure 8. Actor space of the Shoes Purchase case.

have been devised is shown in Figure 8(b). New stakeholders of IT company and Delivery company are added in the actor space as new services are devised.

2.5. Service space

Services supporting products in PSSs are provided to ensure proper functioning and availability of the manufacturing company's product, while services supporting customers or clients are provided to help the customers achieve activities, processes and goals associated with the product (Mathieu 2001; Gaiardelli *et al.* 2014). We developed the service space composed of five grades from service supporting products to service supporting customers.

2.5.1. 5 classes of the service space

If the service supports only product functions, it is regarded as *Service Supporting Product (SSPP)*. If the service addresses customer values not directly related with

	SSPP	SSPc	SSPC	SSCp	SSCC
Dependency on Product	Improvement of Product Function Product Sales Product Protection Product Control	Total Solution of Product Delivery/Support Connection Service Space Simple Rental	Simple Experience Improvement of Product Use Sharing	Low Level Dependency on Product Experience Improvement of Product Related Process	Few or No Dependency on Product Experience Improvement of Process
Enhancement of Customer Ability		Low Enhancement of Customer Ability with Product Use Guide	Enhancement of Customer Ability with Product Recommendation	High Enhancement of Customer Ability through Service Education, Coordination	Change the Customer Behavior Behavior Change Management Service
Customization	Customization through Product Portfolio	Customization through Product- Centric Added Services	Customization of a few Service Interaction Touchpoints	Customization of Services for many Interaction Touchpoints	Context-Specific Customization & Personalization
Customer Service Interaction		Initiation of Transaction based Interaction	Establishment of Transaction based Interaction	Cultivation of Relation based Interaction Interaction-Based Service Provision	Establishment of Relation based Interaction Customer-Initiated Service
Convergence with Various Industries	Convergence for Improvement of Products	Convergence for Product oriented Services	Establishment of Strategic Alliance with Service Providers	Introduction of Convergence for Customer oriented Services	Establishment of Convergence for Customer oriented Services

Figure 9. Service space classifications.

the product but critical to customers of the product, it is classified as *Service Supporting Customer* (*SSCC*). For example, simple parts replacement, product protection and sales services are classified as *SSPP*. Nike Plus Fuel Band service allows its wearers to track their physical activity, steps taken daily and amount of energy burned. This service can be contrasted to *SSPP* services as it does not add functions of Nike's products of sporting wear or shoes, but it changes behavior of their customers leading to more sales of their products. This kind of services is classified as *SSCC*. If there is a little aspect for customer value support while mostly the product is supported, it is *Service Supporting mainly Products and partially customers* (*SSPc*). Here upper case letter *P* and lower case *c* is used. If a service mainly supports customer values with a little product supports, it is *Service Supporting mainly Customers and partially products* (*SSCp*). Here *C* comes first and *p* later. *Service Supporting Products and Customers about half and half* (*SSPC*) (or equivalently *SSCP*) represents the case where the levels of product supporting and customer supporting are about the same.

Most PSS cases are composed of several service concepts. Thus, the service space of a PSS is represented by classifying those service concepts into the five classes of SSPP, SSPc, SSPC, SSCp and SSCC. Evaluations in the service space can be made considering the issues like product dependency, customer ability enhancement, customization levels, customer service interaction levels and involvement of various industry sectors as shown in Figure 9.

Service concepts for ensuring and slight improvement of product functions as well as simple service on access support of *sales* would be classified as *SSPP*.

These are very dependent on the specific product. Services of providing protection and control of the product in hardware dominant manners would also be SSPP. Product supporting services like delivery and reservation involves a little bit more customer supporting aspect and would be classified as SSPc. Providing spaces for product use and simple rental-like access support would also be SSPc. As service focus is shifted toward processes from products, service space classification moves toward more customer-oriented and less product-dependent. Regarding availability or access related services, sales involves lower level of interactions than rental, which again involves less interaction compared with sharing. While a typical sales service is SSPP, most rental services are SSPc and general sharing services would be SSPC. Regarding dependency on product, sales involves a specific instance of a product, while rental is arranged for a specific kind of a product. Sharing would have even less specificity of products as can be seen on the row of product dependency in Figure 9.

In the perspective of customer ability enhancement, a typical product *use guide* or a product *help desk* support would be *SSPc*. Product *use education* service and product *selection recommendation* would be *SSPC*. Process education services that enhance customer abilities related with products but beyond simple product usage would be *SSCp*. For example, *fashion coordination* support for the *Shoes Purchase* case would involve enhancement of customer ability on fashion so that she can apply such abilities in fashion coordination of different shoes as well. This is less dependent on the specific pair of shoes. This kind of service would be classified as *SSCp*. Services that induce customer *behavioral changes* would be *SSCC* as can be found on the row of customer ability. Note that the product dependency aspect and the customer ability perspective are rather on reverse relation.

Customization and relationship issues have been regarded as typical characteristics of service support products and service supporting customers (Mathieu 2001; Gaiardelli *et al.* 2014). Customization services at the level of *personalization* would be classified as *SSCC*, while customizations based on *product variations only* would be *SSPP*. Services based on the interactions that customers initiate and lead would be classified as *SSCC*.

For SSPP services, the organization unit responsible for services would still be relevant product division of the manufacturing company (Fischer *et al.* 2012) and the inter-industry involvement level is very low. As services move toward more customer-oriented direction, more inter-department and interindustry collaborations would be needed. When services supporting customers are enhanced through integration and involvement of multiple industry sectors, they would be SSCp or SSCC. That is, PSS ecosystems would get more complicated and expanded as services become more customer supporting. These kinds of concerns are the relevant issues on the row of convergence with various industries in Figure 9.

2.5.2. Service concept labels

In addition to the classification of the five classes, each service concept in a PSS case is labeled with keyword descriptions of the key service activities of the corresponding service concept design. For the *Shoes Purchase* case, six service concepts 'Shoes Looks', 'Shoes Now', 'Shoes Album', 'Shoes Coordination', 'Shoes Plan' and 'Private Fitting' have been designed, and their service space classifications are shown in Figure 10. Currently, service concept labels are made



Figure 10. Service space of the Shoes Purchase case.

of two-word descriptions with one primary keyword designated in blue color for semantic comparisons. For example, 'Looks' is the primary keyword for 'Shoes Looks' label. A labeled service concept is at the level of a service unit. A service unit is composed of service elements. A service element is again composed of detailed activities of involved stakeholders as described in a service blueprint. Thus, the service concepts represented in the PSS representation framework are associated with detailed activities and context information (Kim & Lee 2011) as described in a software-based service blueprint system.

2.5.3. Classification of the service concepts in the shoes purchase case

Critical touchpoints in the experience journey map of a shoes purchasing customer are when she conducts decision-makings regarding which shoes to buy or whether she should buy any or not and when she searches for the shoes that she would be interested in trying on. To enhance customer experiences in shoes purchasing, the 'Shoes Looks' service concept was devised. She would want to look at her with those shoes on from the front, from the rear and a close-up view in a natural manner while she can look at her entire body. This experience is enhanced with taking photographs of her trying on with three different cameras and showing the three different looks on a screen near the mirror. She can even store her shoes looks and compare multiple trials side by side by retrieving previous looks. For example, it helps when she needs to look at her photos with red shoes and blue shoes simultaneously to choose one color. She can also make her evaluations on different shoes looks to help her decision-making. With photos made with the 'Shoes Looks' service unit, other service units are enabled. The system of these service concepts has been registered as a patent (Kim et al. 2018). This enhances customer's ability of purchase decision-making of the shoes products at this purchase occasion at hand, and, thus, some dependency on products exists. Thus, 'Shoes Looks' service concept is classified as SSPC.

The 'Shoes Coordination' service concept is concerned with the coordination service and means that fashion coordination information is provided for the shoes that the customer is interested in and trying on. This would be the enhancement of customer ability in using the shoes as well as shoes fashion coordination in general beyond the specific shoes. Thus, 'Coordination' is the selected keyword description and is classified as *SSCp* because this service highly enhances her ability and has low level of product dependency.

The 'Shoes Plan' service concept means the service which informs the customer of the marketing plan of new shoes similar to the shoes that the customer purchased or showed interests. This is classified as *SSCp* because it provides a customized service reflecting the preferences of the customer revealed through accumulated interactions like purchase or trial. This service also addresses multiple touchpoints in the customer journey even involving life cycles of more than one pair of shoes with multiple purchases and trials. This indicates that relation-based interactions have been cultivated.

The 'Shoes Album' service is to maintain the record of the customer purchases and trials including the photos the customer selected from the data of 'Shoes Looks' service and to allow retrieval of the records. This service concept is classified as SSCp as it enhances customer ability in shoes purchase and it cultivates relation-based interactions with customers. It also provides some customization aspects at multiple touchpoints including at purchasing, trial and even flexible browsing at her daily life schedules including at leisure time.

The 'Private Fitting' service concept is to provide a private space for shoes trial in a simple manner using low-fenced walls so that female customers who are shy enough to show her bare foots in front of sales persons and other guests who could include male persons. This service is to provide things to be used in the touchpoint of trial service resulting in a customization of the trial. It is classified as *SSPC*.

The 'Shoes Now' is the provision of delivery information telling at which step the shoes ordering is at the time so that the customer can trace whereabouts of the order from the purchase and ordering state to shoes making state and to specific delivery state. The 'Shoes Now' is dependent on the specific pair of shoes and classified as *SSPc*.

2.6. Business model space

New PSS concepts and their business models are designed together (Won et al. 2014). In the business model canvas (Osterwalder & Pigneur 2010), nine aspects of Customer Segments, Customer Relationships, Channels, Revenue Streams, Cost Structures, Key Resources, Key Partners and Key Activities are used in representing a business model. For each aspect, except the value proposition aspect which is the PSS offering itself, business model strategies have been determined by deriving from real business cases (Lee et al. 2011). The business model strategies are as follows (Kim 2018):

Customer Segments: Two-Sided Targeting, Environmental Targeting, Geographical Expansion, Long Tail Targeting, Low-Price Targeting, Niche Targeting, Premium Targeting, Segment Expansion, Public Interest Targeting.

Customer Relationships: Blockbuster Marketing, Community, Customer Participation, Customization, Education, Life-Cycle Care, Membership, Network Effect, Reward, Social Network, Upgrade.

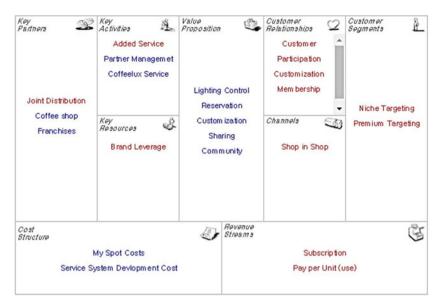


Figure 11. Business model space of the Smart Lighting case.

Channels: Bundling/Channel Sharing, Delivery, Disintermediation, Experience Shop, Franchise, Intermediation, Internet, Road Shop, Sales Person, Shop in Shop, Traditional, Home shopping/Catalog.

Revenue Streams: Ad-based, Commission, Donation, Freemium, Loyalty, Pay as You Want, Pay per Unit, Pay per Use, Razor Blade, Subscription, Subsidiary.

Cost Structure: Cost Effectiveness, Cost Efficiency, No Frill, Structural Innovation.

Key Resources: Adding New Resources, Alliance, Brand Leverage, Crowdsourcing, Merge & Acquisition, Open Innovation, Outsourcing, Adding New Resources, Platform Utilization, Recycle.

Key Partners: Cross Promotion, Cross Servicing, Design Collaboration, Joint Distribution, R&D Contract, Shared Investment, Subcontractor Network/Solution Network, Internal Network.

Key Activities: Added Service, Economics of Scale, Economics of Scope, Lean Manufacturing, No Frill, Peer to Peer (P2P), Responsiveness, Self Service, Service Productization, Standardization, Vertical Integration.

Specific business model space is represented using those strategies in red as well as specific additional comments in blue as shown in Figure 11 where the business model space of the *Smart Lighting* case is represented. In the *Smart Lighting* case, lighting customization is provided for users in coffee shops based on accumulated experience evaluations as they perform certain activities under LED lighting. Similarities in business model can be obtained by comparing those strategies used in different PSSs. The customer segment strategies are *Niche Targeting* for niche customers who would like to have good lighting conditions specific to their tasks and *Premium Targeting* for premium customers who would be willing to give their experience evaluations to co-create the values of customization. The customer relationship strategies are *Customer Participation* and *Customization* as



Figure 12. Business model space of the Shoes Purchase case.

their involvements are key to the customization. Also the *Membership Strategy* is used as the customers become members of the service so that their evaluation data are accumulated and customization is done using those data. The relevant channel strategy is the *Shop in Shop* as the lighting control is given at My Spots located in coffee shops of partnering franchises rather than a new separate coffee shop franchise being started. Thus, the partnership strategy is the *Joint Distribution*. The resources strategy is the Brand Leverage that the resources of the lighting company is utilized primarily. The revenue strategies are *Subscription* and *Pay per Use* as users pay specific fees to use the service in addition to the payment of the coffee shop.

For our running example of the *Shoes Purchase* case, the business model space is shown in Figure 12. As the service addresses not only the purchase life-cycle step but also the delivery as well as the next purchase, the *Life-Cycle Care* strategy is relevant. But since there is no additional revenue from the service other than those from the sales of shoes, the *Pay per Unit* revenue strategy of a typical shoes sales is still maintained. Regarding the resources aspect, the Outsourcing strategy has been taken to have an IT company develop and operate services as well as manufacturing and logistics outsourcing. The *Subcontract Network* strategy has been selected to collaborate with IT companies, delivery companies and shoes factories. The key activities aspect strategy is the *Added Service* strategy in offering those six service units explained in the previous section. Note that similarities of the business model spaces can be found by comparing which aspects of the business model are emphasized and by counting how many strategies are common in the two cases.

2.7. Interaction context space

Services involve interactions among actors. Also some of the service interactions involve physical touchpoints. Interaction context space is representing these interactions. Unlike actor space, specific human-to-human interactions and human-to-physical touchpoint interactions are represented. To represent interaction contexts in a PSS, we attempt to describe three different entities of service providers, service receivers and touchpoints. These are represented as nodes. We use a circle node for a service receiver, a triangle node for a service provider and a square node for a touchpoint. The directed edge shows interaction between service providers, receivers and touchpoints. We describe the interaction among these nodes as a directed edge. Thus, the interaction context is shown as a form of a directed graph. Furthermore, the touchpoints are distinguished into two kinds, a physical touchpoint like a typical product which is represented by a big square and a service system touchpoint which is represented by a small square. Note that a service system touchpoint may include both product elements and service elements. In this way, the interaction context is represented systematically. As in the actor space, a key service receiver can be designated as the primary service receiver node.

In Figure 13, which shows the interaction context space of the new PSS of the Shoes Purchase case, the shoes purchasing Customer is represented as the primary service receiver with a yellow circle node, and six service providers of Clerk, Shoes Company, IT Company, Delivery Company, Factory 1 and Factory 2 are shown with pink triangle nodes. The Customer is interacting with the Clerk service provider and with shoes products and the shop touchpoints. The new service concepts are delivered through the interactions of the Customer with service systems like MyShoes Looks, MyShoes Coordi and Private Fitting Zone as they purchase in the shop. The *Customer* gets the whereabouts information of her shoes order through *MyShoes Now* service touchpoint once the order is made. The customer is also interacting with the service systems of MyShoes Plan and MyShoes Album in a continued manner once she becomes a membership customer. Please note that the Shoes Company and the IT Company are interacting through the customer membership DB touchpoint. The Shoes Company is interacting with Clerk, Delivery Company and Factories. Information in MyShoes Coordi, MyShoes Plan and MyShoes Now are updated and managed by the Shoes Company in a continued manner based on the customer information on the membership DB.

2.8. Time space

Diverse values are realized in PSS by interactions between service providers and receivers. The time space addresses when those value creating encountering interactions happen along the time line. Some services provide values only at transactions in discrete manners. Values are continuously delivered in some services as the other extreme situation (Lovelock 1983). In between these two are the case where values are provided at certain times and the case where values are provided when requested or needed (Tan & McAloone 2006).

Examples of the time spaces of a few PSSs are shown in Figure 14. For the *Shoes Purchase* case, *Shoes Looks* and *Shoes Now* would be available when a purchase transaction is made. *Shoes Coordi*, *Shoes Album* and *Shoes Plan* services can be given when needed. The *Child Care Robot* case provides child care support using

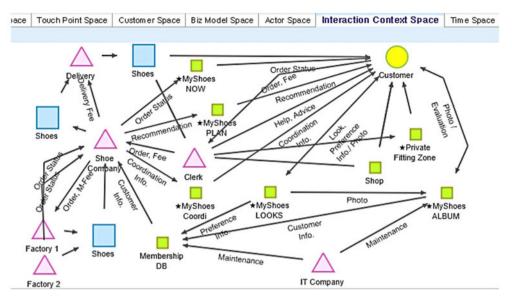


Figure 13. The interaction context space of the *Shoes Purchase* case.

a small robot with a camera so that the robot is following a small child and keep sending photos or video to Mom or Dad when both Mom and Dad are busy at home. This *Showing Child* service could be done in a continuous manner like a surveillance unit depending on how the user sets. In the *Smart Lighting* case, *Customization* service is available when a user goes to a coffee shop with proper lighting service system, that is, when needed. In the case of the *Bicycle Cleanser*, *Cleaning Camp* service is offered so that education on bicycle cleaning can be provided, and *Cleaning Place* service is provided for users who need proper spaces to clean bicycles. These services would be available at certain times with proper intervals though these services are not offered every day. The *Diary* service of helping users build up new cleaning behaviors is available when needed.

3. Servitization process guide using PSS representations

The PSS representation framework with eight spaces as explained in the previous section represents the characteristics of PSSs. Comparison of different PSSs can be done for one specific space or for a combination of the spaces. Moreover, these spaces can guide manufacturing servitization processes as depicted in a generic way in Figure 15.

First, the product space is addressed to understand what kind of a product the servitization is to be conducted for. Then the customers as well as the activities of the customers in dealing with the corresponding product in the customer space are studied. Among the activities in the customer space, some activities and the values associated with these activities are identified so that a new PSS can be devised to provide these values. Key values of the customers regarding the product and associated activities are identified and represented in the value space. Stakeholders and their relations are then determined and represented in the actor space. To drive those values, activities of actors including service receivers and




Figure 14. Time spaces of some PSS cases.

providers are newly designed to propose service concepts to be represented in the service space. Specific business model strategies are determined for the service concepts or service units gradually so that desired values are driven to design the business model as represented in the business model space. Also the interactions among the stakeholders are designed for the service activities and represented in the interaction context space as well as the interactions between stakeholders and touchpoints. Further details on the encountering of the customers with the services are determined regarding how often the services are delivered for each service concept as represented in the time space. In this way, the servitization processes are conducted with new service activities, business models, interactions and relations.

While the servitization process has been started with a product, new service activities would require physical touchpoints to support the activities. These are

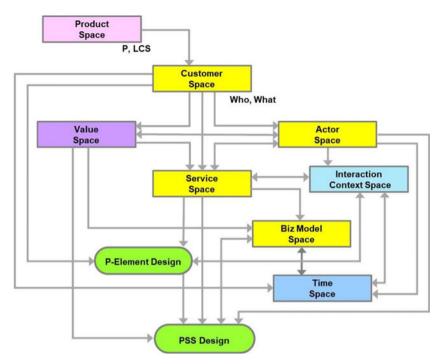


Figure 15. PSS representations and process relations.

referred to as product elements (p-elements). For example, the *Private Fitting* service of the *Shoes Purchase* case would require small fences to form a small private spaces for shoes trial. The fences constitute the product element for the *Private Fitting* service. Once service activities are designed, corresponding product-element design is to be done in a later stage to naturally induce the new service activities using their context-based activity modeling and affordance issues.

Through these processes guided by the representation spaces, a PSS is to be designed (Kim *et al.* 2012; Kim 2016) as generically depicted in Figure 15. The above description of the servitization process is generic as any real PSS design process would require many iterations and back tracking. But the representation spaces play the role of basic guiding so that key characteristics of a PSS are properly addressed along the servitization process.

4. Fifteen industry cases of product–service systems

The framework of PSS representation with eight spaces has been developed at the MSSF project. Using comprehensive and systematic PSS design methods and tools, the consortium performed the servitization processes for 15 companies ranging from a small venture companies to big global companies. Products of these companies vary a lot from chemical cleaning products to fashion shoes to personal posture assistive devices. These companies and their products are briefly introduced in the following. Descriptive images of these companies are shown in Figure 16:



Figure 16. Fifteen industry cases of product–service systems.

- (a) Furniture DIY: a personalized DIY service has been developed for a small furniture manufacturing company (Kim et al. 2015b).
- (b) *Smart Lighting*: a smart lighting customization service for coffee shops has been conducted for a medium-sized LED manufacturing company.
- (c) *Child Care Robot*: a child care service for working couples was developed for a venture service robot company.
- (d) *Posture Assistive Devices*: a PSS was designed for a venture company which manufactures posture assistive devices for children.
- (e) *Air Purifier*: a big living care company's IoT-based air quality sensor case has been servitized with focus on the service interaction between customers and service providers.
- (f) Health Information: a PSS was developed for a health information management system which measures physical capabilities of users for a venture company.
- (g) *Van Customization*: a diverse channel enhancement service was developed for a medium-sized van customization company.
- (h) *Glasses Purchase*: customer purchase experience service design was developed for a glasses sales company with more than 200 franchise stores.
- (i) *Shoes Purchase*: experiences for purchasing shoes were addressed for a female shoes company with about the fifth ranking in the national market.

- (j) Heating Tent: a PSS has been developed for a heating tent company.
- (k) *Kindergarten Album*: a small venture company that produced customized photo albums for kindergartens received enhanced service design support.
- (l) *Animation Bluetooth Service*: an IoT-based interaction service was developed for a bluetooth-based entertainment technology company.
- (m) *Bicycle Cleanser*: a company producing cleaning chemicals wanted to develop a new business opportunity with the bicycle market so that a comprehensive PSS to enter this new business had been devised.
- (n) *Car Seat*: a new business division of a global car manufacturer is developing children car seats, for which a brand new car-life experience service design has been conducted.
- (o) *Shower Devices*: a small company that makes shower equipments wanted to innovate its business with servitization so that a new service platform had been developed.

The service spaces of these 15 cases are shown in Figure 17. A typical PSS case is composed with several service concepts, and each service concept is specifically classified into one of five classes of SSPP, SSPc, SSPC, SSCp and SSCC as explained in Section 2.5. Each service concept is characterized with the perspectives of product dependency, customer ability enhancement, customization, service interaction and convergence aspect. While service concept level comparison can be done based on the classification on the five classes, PSS level comparison of the service space can be done combining the service concepts. The characteristics of a PSS case in the service space is represented syntactically by how many service concepts belong to each of the five classes. When a majority of the service concepts belongs to SSCC, the overall service characteristic of the case is customer-supporting-oriented roughly. Between the Car Seat case and the Kindergarten Album case shown in the upper part of the right column in Figure 17, the Car Seat case can be regarded as more customer supporting than the case of Kindergarten Album. The Glasses Purchase case shown at the bottom of the left column is less customer supporting than the Car Seat case, but it is more customer supporting than the case of Animation Bluetooth Service shown at the top of the left column.

Also a center of mass characteristic can be considered. In the case of *Animation Bluetooth Service*, the center of mass is at *SSPC* with one concept at each of *SSPP*, *SSPC* and *SSPc*. This case can be regarded as the most product supporting among the 15 cases. On the other hand, the center of the *Car Seat* case would be somewhere between *SSCp* and *SSCC*, and the center of the *Kindergarten Album*, at *SSCp*. The PSS cases in Figure 17 are positioned with the order starting from the most product supporting services of the *Animation Bluetooth Service* case shown at the top of the left column to the most customer supporting services of the *Car Seat* case at the top of the right column. Note that the syntactic characteristics of the cases of *Shoes Purchase* and *Glasses Purchase* are the same with three service concepts at *SSCp*, two at *SSPC* and one at *SSPc* as shown in the lower part of the left column. As explained in Section 2.5, the semantic aspect is characterized with service concept labels, that is, key words description of each service concept. In the next section, similarity comparisons of the 15 cases are explained for a few spaces.




Figure 17. Service spaces of 15 industry cases of PSS design.

5. Comparison of product-service system cases

In Sections 2 and 3, the PSS representation spaces have been described as a PSS design can be done addressing the relevant spaces in some order while there have to be iterations in any designing processes. Comparison of PSS cases in their overall aspects could be quite difficult. On the other hand, PSS cases can be compared more specifically using a particular space. PSS designers can conduct more intuitive comparisons. Also more objective comparisons can be made using similarity assessment algorithms. When PSS cases are represented in a specific space of the representation or in a combination of a few spaces, similarities among PSS cases could be compared in more objective ways.

The purpose of comparison is to understand how various PSS cases are similar or different in the respective space so that characteristics of PSS cases can be identified in a comparative manner and similar and/or different cases could be utilized in designing new PSS cases. This is to use case-based reasoning approaches where a designer finds a previous situation similar to the current one and uses that to solve the new problem by adapting old solutions to meet new demands (Kolodner 1992).

Using product space comparison, designers of a new PSS could check whether there are PSS cases dealing with products similar to the current product for which a new PSS is to be designed with case-based reasoning approaches. As the product space includes the sub-space of the life-cycle steps where the company is involved, designers could get some insights by learning about the service concepts designed in other PSS cases addressing specific life-cycle steps. Alternatively, if the company is not dealing with a specific life-cycle step yet, addressing this life-cycle step with new services could open up new potential opportunities.

5.1. Product space comparison

Similarity comparison of PSS cases in the product space can be done through the hierarchical classification of the products using the UNSPSC sub-space of the product space. UNSPSC is composed of five hierarchical levels. Thus, two PSS cases would have the same product space classification if their classifications up to the fifth level are the same. The product space similarities of 15 cases are shown in Figure 18. Note that the similarity score of the *Car Seat* case and the *Furniture DIY* case is the highest (0.83) in this comparison. They are the same up to the third level; they are both accommodation furniture as shown in Figure 19. The similarity assessment method utilizes the hierarchical structure of UNSPSC (Ahn *et al.* 2018) and was addressed as a part of similarity measurement of PSS designing activities (Wu *et al.* 2017).

5.2. Value space comparison

E3 values of a PSS case are represented in a tree structure as shown in Figure 6 and in Figure 20. Specific value themes are listed in the corresponding branch as identified through various research and survey methods from stakeholders including customers. Among experience values, functional values and some social values are extrinsic. Both active and reactive emotional values are typical intrinsic values as well as epistemic and some social values among oneself. In similarity assessment, the syntactical aspects of the value trees like which value classes

Product-Service	Glasses Pui	Kindergarte	Posture As:	Child Care F	Heating Ten	Car Seat	Bicycle Clea	Shower Dev	Animation E	Shoes Purc	Van Custom	Health Infor	Air Purifier	Smart Light	Furniture DN
Glasses Purchas	1.00														
Kindergarten Alb	0.38	1.00													
Posture Assistive	0.66	0.38	1.00												
Child Care Robo	0.00	0.00	0.00	1.00											
Heating Tent	0.38	0.38	0.38	0.00	1.00										
Car Seat	0.38	0.38	0.38	0.00	0.38	1.00									
Bicycle Cleanser	0.00	0.00	0.00	0.00	0.00	0.00	1.00								
Shower Device	0.00	0.00	0.00	0.00	0.00	0.00	0.00	1.00							
Animation Blueto	0.38	0.66	0.38	0.00	0.38	0.38	0.00	0.00	1.00						
Shoes Purchase	0.38	0.38	0.38	0.00	0.38	0.38	0.00	0.00	0.38	1.00					
Van Customizatio	0.00	0.00	0.00	0.38	0.00	0.00	0.00	0.00	0.00	0.00	1.00				
Health Informatio	0.66	0.38	0.66	0.00	0.38	0.38	0.00	0.00	0.38	0.38	0.00	1.00			
Air Purifier	0.38	0.38	0.38	0.00	0.38	0.38	0.00	0.00	0.38	0.38	0.00	0.38	1.00		
Smart Lighting	0.00	0.00	0.00	0.00	0.00	0.00	0.00	0.38	0.00	0.00	0.00	0.00	0.00	1.00	
Furniture DIY	0.38	0.38	0.38	0.00	0.38	0.83	0.00	0.00	0.38	0.38	0.00	0.38	0.38	0.00	1.00

Figure 18. Product space comparison.




Figure 19. Product space similarity (*Furniture DIY* versus *Car Seat*: 0.83).

are more populated than others are considered. In other words, the number of terminal nodes in each branch is compared for the syntactic similarities. Also the semantic aspect of value themes is considered in similarity assessment using the WordNet where distances of two words are computed as described in Section 2.3.

Value space descriptions of the *Shoes Purchase* case and the *Glasses Purchase* case are shown in Figure 20. While the product space similarity of the two cases is very low (0.38), as shown in Figure 18, these two cases have similar value tree structures as shown in Figure 20. The numbers of terminal nodes of ecological, economical, active emotion, reactive emotion and intrinsic social branches are the same between the two cases. Also the branches of functional, extrinsic social, active emotion and reactive emotion have relatively large number of terminal nodes, while the active emotion branch in both cases has the most nodes. In this way, the value tree structures are syntactically similar in these two cases. Moreover, both address *cost* issue in the economical value branch. Value themes *expertise* and *choice* are common in the functional value branch. Value themes *kindness*, *boast*, *pressure* and *communication* are appearing in both cases in the extrinsic social aspect. Also themes *worry*, *indecision* and *disconcertedness* are common in the active emotion aspect. The *style* theme appears in both cases in the reactive emotion part. Also similar though not identical value themes of *loveliness* and

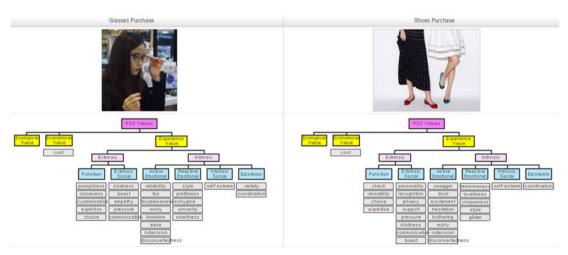


Figure 20. Value spaces of Glasses Purchase and Shoes Purchase cases.

Explanations of the value themes of the Glasses Purchase case:

Economic Value

- (i) Cost: an amount or expense that has to be paid or given up in order to get something.
- **Functional Values**
 - (i) Promptness: the quality or habit of arriving or being ready on time.
 - (ii) Closeness: the state or condition of being near.
 - (iii) Customization: the act of changing (something) in order to fit the needs or requirements of a person or business.
 - (iv) Expertise: special skill or knowledge representing mastery of a particular subject.
 - (v) Choice: the act of selecting freely and after consideration.

Extrinsic Social Values

- (i) Kindness: the quality or state of being sympathetic or helpful.
- (ii) Boast: a statement expressing excessive pride in oneself.
- (iii) Empathy: the action of understanding the feelings and experience of another without explicit communication.
- (iv) Pressure: the burden of physical or mental distress from someone.
- (v) Communication: a process by which information is exchanged through a common system of signs or behavior.

Active Emotional Values

- (i) Reliability: the quality or state of yielding the same results on repeated trials.
- (ii) Fun: a mood for finding or making amusement or enjoyment.
- (iii) Troublesomeness: the state of being agitated mentally or spiritually.
- (iv) Worry: mental distress or agitation resulting from concern usually for something impending or anticipated.
- (v) Boredom: the state of being weary and restless through lack of interest.
- (vi) Ease: freedom from labor or difficulty.
- (vii) Indecision: a wavering between two or more possible courses of action.
- (viii) Disconcertedness: the quality or state of being thrown into confusion.

Reactive Emotional Values

- (i) Style: fashionable elegance.
- (ii) Prettiness: the qualities in a person or thing that as a whole give pleasure to the senses.
- (iii) Hygiene: conditions or practices (as of cleanliness) conducive to health.
- (iv) Sincerity: the quality or state of being honest and free from hypocrisy.
- (v) Smartness: the quality or state of being strikingly neat and trim in style or appearance.

Intrinsic Social Value

(i) Self-esteem: a confidence and satisfaction in oneself.

Epistemic Value

- (i) Variety: the quality or state of being composed of many different elements or types.
- (ii) Coordination: the harmonious functioning of parts for effective result.

prettiness appear in reactive emotion category. Thus, the similarity of these two cases is about 0.75 (75%), which is very high. The comparison of 15 cases in their value space is shown in Figure 21.

Product-Service	Glasses Pui	Kindergarte	Posture As:	Child Care F	Heating Ten	Car Seat	Bicycle Clea	Shower Dev	Animation E	Shoes Purc	Van Custom	Health Infor	Air Purifier	Smart Light	Furniture DN
Glasses Purchas	1.00														
Kindergarten Alb	0.55	1.00													
Posture Assistive	0.67	0.56	1.00												
Child Care Robo	0.68	0.53	0.63	1.00											
Heating Tent	0.54	0.41	0.58	0.53	1.00										
Car Seat	0.63	0.65	0.60	0.61	0.45	1.00									
Bicycle Cleanser	0.62	0.46	0.59	0.58	0.62	0.51	1.00								
Shower Device	0.61	0.50	0.60	0.58	0.62	0.54	0.67	1.00							
Animation Blueto	0.59	0.42	0.56	0.61	0.60	0.51	0.63	0.65	1.00						
Shoes Purchase	0.75	0.54	0.64	0.69	0.51	0.61	0.55	0.62	0.59	1.00					
Van Customizatio	0.50	0.59	0.52	0.51	0.37	0.40	0.43	0.47	0.45	0.53	1.00				
Health Informatio	0.60	0.43	0.62	0.58	0.61	0.54	0.65	0.66	0.65	0.58	0.42	1.00			
Air Purifier	0.63	0.45	0.57	0.64	0.61	0.54	0.63	0.69	0.63	0.68	0.42	0.65	1.00		
Smart Lighting	0.66	0.47	0.56	0.59	0.61	0.56	0.63	0.70	0.64	0.66	0.44	0.64	0.70	1.00	
Furniture DIY	0.62	0.64	0.63	0.61	0.51	0.67	0.57	0.59	0.57	0.61	0.50	0.59	0.53	0.56	1.00

Figure 21. Value space comparison.

Product-Service	Glasses Pui	Kindergarte	Posture Ass	Child Care I	Heating Ten	Car Seat	Bicycle Clea	Shower Dev	Animation E	Shoes Purc	Van Custom	Health Infor	Air Purifier	Smart Light	Furniture DD
Glasses Purchas	1.00														
Kindergarten Alb	0.59	1.00													
Posture Assistive	0.66	0.65	1.00												
Child Care Robo	0.69	0.75	0.54	1.00											
Heating Tent	0.45	0.41	0.56	0.35	1.00										
Car Seat	0.57	0.66	0.47	0.68	0.28	1.00									
Bicycle Cleanser	0.61	0.67	0.65	0.63	0.44	0.62	1.00								
Shower Device	0.63	0.63	0.56	0.65	0.37	0.73	0.74	1.00							
Animation Blueto	0.43	0.39	0.54	0.33	0.64	0.27	0.42	0.35	1.00						
Shoes Purchase	0.88	0.62	0.64	0.69	0.45	0.57	0.61	0.64	0.43	1.00					
Van Customizatio	0.58	0.44	0.66	0.41	0.70	0.32	0.49	0.40	0.56	0.55	1.00				
Health Informatio	0.41	0.65	0.43	0.56	0.36	0.61	0.56	0.54	0.48	0.42	0.26	1.00			
Air Purifier	0.61	0.62	0.75	0.63	0.44	0.61	0.71	0.70	0.42	0.60	0.51	0.51	1.00		
Smart Lighting	0.54	0.54	0.48	0.56	0.60	0.48	0.59	0.57	0.38	0.54	0.49	0.54	0.60	1.00	
Furniture DIY	0.57	0.54	0.45	0.55	0.50	0.58	0.55	0.62	0.31	0.56	0.43	0.52	0.55	0.73	1.00

Figure 22. Service space comparison.

5.3. Service space comparison

Service concepts proposed in a PSS are classified into five categories of the service space as discussed in Section 2.5. PSS cases are compared in the service space concerning which classes of services are of primary foci in the corresponding cases regarding the nature of service concepts in their product supporting or customer supporting roles. Like in the case of the value space, the syntactical aspect in the five classes is considered. Also keyword descriptions of service concepts are compared using WordNet.

In Figure 17, the service space descriptions of the 15 cases are ordered from the most product supporting services to the most customer supporting services. The case of *Car Seat* has three service concepts of *SSCC* and one concept in each of *SSCp* and *SSPC*. The case of *Kindergarten Album* has three service concepts; one each for *SSCC*, *SSCp* and *SSPC*. On the other hand, the case of *Animation Bluetooth Service* has services in *SSPP*, *SSPc* and *SSPC*, and this case is the most product supporting among the 15 cases.

Pairwise similarities of these 15 cases in the service space are shown in Figure 22. Note that the similarity of 0.88 is computed for the *Shoes Purchase* case and the *Glasses Purchase* case. As shown in Figure 23, their syntactic aspects are the same in the service space. Also some semantic aspects are very similar as they both include *Looks* and *Coordi*. Note that the value space similarity of these two cases is very high. The two cases were conducted at about the same time. But if one were



Figure 23. Service space comparison of *Shoes Purchase* and *Glasses Purchase* (0.88).



Figure 24. Service space comparison of Van Customization and Health Information cases (0.26).

done before, service concepts of the previous case could have been used as hints in designing the latter case. That is, the strategy of PSS design that finds similar cases of the new PSS case and makes some kind of analogical reasoning of the service concepts of similar cases could be used. On the other hand, the similarity of *Van Customization* and *Health Information* cases in the service space is very low (0.26) as shown in Figure 22. No service concepts are on the same class in these two cases as shown in Figure 24. The measures of the similarity also include the overall service space score comparing the distances in their weight center locations (Ahn *et al.* 2018), and this is why their similarity is not zero. The similarity between the *Car Seat* case and the *Animation Bluetooth Service* is 0.27 as both have one service concept at *SSPC*, while the similarity between the *Car Seat* case and the *Heating Tent* case, with one service concept each at *SSCp*, is 0.28, a little bit higher, as their centers are just a little bit closer than those of the pair of the *Car Seat* and the *Animation Bluetooth* cases.

6. Discussion

A representation framework of PSSs with eight spaces of product, customer, value, actor, service, business model, interaction context and time spaces has been

proposed in this paper. This representation framework will allow classification and comparison of diverse PSS cases. This will help to understand in what aspects various PSS cases are different.

6.1. Benefits in classification and comparisons

When a manufacturing company seeks servitization strategies, they can analyze and compare previous PSS cases of the company. Especially if the company has diverse product portfolio and many PSS cases, it is strategically critical to determine the next PSS design directions based on its previous PSS design cases and surrounding business contexts and trends. The proposed representation framework would enable comprehensive and systematic comparisons. Such companies could maintain their own repositories of PSS cases using the representation framework for continued servitization strategic planning and PSS designing. Comprehensive and systematic representation and comparison framework could also be critically important for those government agencies which can plan and promote manufacturing servitization policies. Characteristics of various PSS cases can be used in identifying the trends and establishing plans for servitization support strategies.

Manufacturing servitization experts and consulting companies also would like to have their servitization and PSS design cases represented in this framework so that effective comparison can be possible to support their new servitization and PSS design tasks. For example, they can represent the product space, customer space and value space of the new PSS task first. Using product space comparison, designers of a new PSS could check whether there are other PSS cases dealing with similar products. Then they can identify other similar cases in the product space and extract potential insights from those cases. As the product space includes the sub-space of the life-cycle steps where the company is involved, designers could get some insights by learning about the service concepts designed in other PSS cases addressing the corresponding life-cycle steps. Alternatively, if the company is not dealing with a certain life-cycle step yet, addressing this life-cycle step with new services could open up potential new opportunities. Alternatively, they can learn from other cases similar in their value space as service activities to drive similar values can be retrieved from such other cases. Please note that the Shoes Purchase case and the Glasses Purchase case have very similar value space representations and their service spaces are also very similar as discussed in Section 5. While these two cases were conducted at about the same time in the MSSF project and thus their value space similarity had not been exploited, it could have happened that one case could learn from the other case. For all eight spaces, similarities between different cases can be obtained. Similarities can also be computed for a combination of multiple spaces as well. The similarity comparison could be utilized in searching for similar cases from which a new PSS concept can be obtained through analogical reasoning efforts. If other PSS cases with similar interaction context spaces are identified, some hints for the development of service interaction touchpoints for a new PSS could be obtained from the detailed information of service interaction touchpoints of those similar cases.

6.2. Benefits in supporting PSS design

As discussed in Section 3, this representation framework can guide PSS design processes. The task of PSS design can be conducted, addressing the PSS representation spaces with their interrelations. Key service concept design can also be done utilizing similar cases. Associations of these spaces can also guide necessary design tasks. The product space can support expanding the life-cycle steps where service activities can be designed to expand service-based revenues. Based on the information in the customer segment sub-space of the customer space, servitization strategies such as segment expansion and penetration could be pursued as well as customization addressing the characteristics of the specific customer segments. The key activities sub-space of the customer space can help in characterizing the overarching context on which the customers would place emphases dealing with the given product and newly devised services. The value space represents the key servitization targets for which the service activities are to be designed. New service concepts and activities can be designed through analogical reasoning approaches with those service concepts and activities of other PSS cases as sources or hints that drive similar value themes to the value themes of the new PSS case.

Particularly, the service space could guide what kind of service concepts could be conceived to advance servitization qualities considering the current state. For example, if a manufacturing company currently offers services supporting products, then the next service concepts could be aimed at services with a little bit of customer supporting aspects. New services can be targeted to those services which improve customization and interaction aspects as represented in the service space. Then previous service concepts in other PSS cases with those characteristics could be identified from the repository. For example, a company may set its strategy to enhance customer service interaction aspect to *SSCp* level from the current *SSPC* level. Then from the repository, other PSS cases with service concepts at *SSCp* level can be retrieved so that specific service activities of these cases can be referred to in devising new service interaction. For interaction details, the interaction context spaces of these retrieved cases can be studied. The service space represents the key service characteristics of the new PSS and positions the PSS on the service advancement and emphasis scale.

The business model space associates business strategies for a relevant business model aspect. The associations between service concepts and business model strategies would play critical roles in evaluating service concepts in the PSS design so that many iterations in service designing can be conducted in the evolutionary process of servitization. The actor space would suggest how to expand potential collaboration partners in the new PSS ecosystem. Information on how relations among the actors are specifically constructed and maintained through what kinds of touchpoints and encountering to drive certain values can be obtained and represented through the interaction context space and the time space. In this manner, the PSS representation and repository could support PSS designing.

6.3. Advantages over other previous work

Comparisons of services supporting products and services supporting customers/clients (Mathieu 2001) addressed four dimensions of the direct recipient of the service, the intensity of the relationship, the customization of the

service and the critical elements of the service marketing mix. In Mathieu (2001), the distinctions on these dimensions are distinguished with two alternatives; just low or high in the relations and the customization dimensions and just product or person in the recipient dimension. The marketing mix elements are either physical evidences and process or people. The PSS classification model in Gaiardelli et al. (2014) used three major dimensions of product-service offering focus, interaction and ownership issues. As in Mathieu (2001), offering focus addressed the characteristics of relationship intensity and customization level as high versus low. The interaction dimension regarding transaction-based or relationship-based addressed the characteristics of risk takers and pricing strategy. Product-oriented services categorized four product specific services, nine advice/training/consulting for product/process/business issues as well as internal function or business unit management support. Use-oriented services have five classes including lease, short-term rent, long-term rent, sharing and pooling. Result-oriented services are pay per use, outsourcing and pay per result. Combining these, a product-service offering classification model of 30 classes has been developed. While the classification model simply identifies a PSS case into one of these classes or a combination of a few of these and characterizes the cases with the three dimensions, these characteristics are not at all comprehensive as the model deals with offerings only. However, the representation framework proposed in this paper addresses comprehensive perspectives including those aspects of given conditions of the servitization such as product, customer, actor and value spaces and those viewpoints of PSS design results such as service, business model, interaction context and time spaces.

In the strategy topic matrix method (Neugebauer *et al.* 2013) using six categories of stakeholders, physical assets, capabilities, influencers, network and offering, 13 PSS cases have been compared to see whether certain topics have been checked, but no specific semantic information is described. On the other hand, the business model space of the representation framework proposed in this paper specifies business model strategies for each aspect of business model canvas. This aspect may be similar to the strategy topic matrix in that certain topics in each of the six categories are checked as important. However, our business model space further specifies semantic information on the nature of how a certain strategy has been applied using keywords. In this way, both syntactic (whether a certain strategy is relevant or not) and semantic (how a certain strategy is applied) information can be specified so that more specific and contextually meaningful comparisons can be made on different PSS cases.

The proposed representation framework is not just a classification model, but it is a comprehensive description of detailed characteristics of PSS cases on diverse issues. Detailed characteristics in eight representation spaces are represented in a software-based representation framework, and other PSS design support tools like service blueprint system can be associated. The characteristics on each space can be described and reviewed as seen in Figures 1, 6, 7, 8, 10, 11, and 13.

The representation allows both rough comparison and detailed comparison. Two PSS cases can be compared on each of the eight spaces so that a user can intuitively understand respective characteristics represented as in Figures 2, 3 and 5. In the service space, a user can compare different cases based on the classifications of service concepts in each respective cases. Roughly, a user can understand how many service concepts are classified into each of the five classes.

Within a case, relative focus on customer or product supporting can be assessed. The proposed representation not only describes the characteristics, but it could be used to identify the directions for gradual improvements including, for example, customization and relation-based interaction directions.

The proposed representation framework involves various classifications by selecting a specific class among the class options. For example, a user would pick a specific classification of a product using the hierarchical classes of UNSPSC and choose one or more relevant life-cycle steps among the 12 steps given by the system. All these involve subjective decisions by users. The representation is not made by automatic feature extraction. But the virtue of the proposed representation is that most spaces provide hierarchical structures and involve both syntactic and semantic aspects. For example, UNSPSC has a hierarchy with depth 5. While selection is to be done by a user, the issue of wrong or less proper classification is mitigated by the hierarchy. For instance, a user's choice at the fourth level may be different from another user's choice. But their classifications up to the third level would be the same. This is the advantage of the hierarchical structure. Similarity computation algorithms address this even though a detailed discussion of the algorithms is out of the scope of this paper. The value space involves both syntactic and semantic aspects. The E3 value tree structure is syntactic and the value theme description is semantic. The value theme keywords selection is subjective. But when they are compared, the similarity distance notion of the WordNet is used. That is, when two words are not the same, how similar they are is determined by the WordNet distance. It is not whether they are the same or not. It is not a Boolean decision of 0 or 1, but the distance between 0 and 1.

In comparison with other classification methods in the literature, most of them distinguished either product supporting or customer supporting, but the proposed service space uses five classes from SSPP, SSPC, SSPC, SSCp and SSCC. Also the service space classifies each service concept of a PSS case, which typically includes several service concepts. Thus, when the service spaces of two PSS cases are compared, the similarity is not whether they are the same or not, but the similarity between 0 and 1 is determined. Even further, the service concept label reflects semantic aspect using the WordNet distance. In this way, the proposed classification and comparison method of the representation framework overcomes the limitations of qualitative subjective decisions. This is one of the advantages of the proposed representation framework over other methods.

This representation enables quantitative comparisons of PSS cases based on objective similarity comparison algorithms. Thus, similarities and differences of PSS cases are computed so that hundreds of PSS cases could be compared. If needed, more specific quantitative similarity scores can be computed so that a detailed comparison can be enabled. Pairwise similarity comparisons for multiple cases are possible as seen in Figures 18, 21 and 22. Note that if a user selects the similarity score of specific two cases of the pairwise comparison table, the corresponding space information of the two cases are shown as in Figures 19, 20, 23 and 24. More complicated queries can also be processed as the framework represents the PSS cases in eight spaces and similarity algorithms have been devised.

7. Conclusion

Many manufacturing companies develop PSSs based on their product strengths by devising service elements to achieve business innovation. Such servitization processes and resulting PSSs are all different reflecting the corresponding company's business context and customer needs. In this paper, a representation framework for PSSs with eight spaces of product, customer, value, actor, service, business model, interaction context and time space has been proposed to enable comparisons of different PSSs and to support PSS design process. A PSS repository using the representation framework has been developed, and the comparison of 15 industry cases has been illustrated where the similarities of the cases using the product, value and service spaces have been used.

The proposed representation framework provides high-level characteristics as well as specific details associated. The representation is comprehensive to address the products and business contexts of manufacturing companies with information on their customers and other stakeholders as well as key values of them. The representation also describes the characteristics of resulting PSS design including service concepts, business model strategies and interaction information. It allows both rough comparison and detailed comparison of PSS cases. This representation enables quantitative comparisons of PSS cases based on objective similarity comparison algorithms.

It is intended that the utility of the representation framework can be assessed through comparisons of industry cases. It is desired that more PSS cases from possibly various industry cases could be represented and stored in the repository so that more diverse utilities of such representation framework can be validated including designing new PSS cases using analogical reasoning approaches exploiting similar PSS cases. Designing new PSS cases utilizing the representation framework and the repository of other PSS cases is a future task. The proposed representation framework has been implemented as a proof-of-concept software system. After refinement and testing, an improved software system would become available for PSS designers.

Acknowledgments

This research has been supported by the Manufacturing Servitization Support Framework (MSSF) project sponsored by the Korean Ministry of Trade, Industry and Energy. The MSSF consortium has been composed of the Creative Design Institute of Sungkyunkwan University, the Product-Service Engineering Laboratory of Seoul National University, the Graduate School of Culture Technology at KAIST as well as the Korea Consulting Service Association and the Service Design Council. The help by the graduate students, including H. J. Lee, K. Suzuki, E. K. Ahn, Y. J. Choi, S. M. Cho, E. R. Rho, M. J. Lim, C. J. Lee, Y. K. Kim, J. H. Kim, S. E. Kim, H. Oh, S. Y. Jung, S. C. Yoon, J. Moon, J. W. Lee, Y. J. Kim, G. S. Kim, S. G. Kim, J. E. Choi, S. Lee and Y. H. Choe, and by research staff including S. H. Cho, J. Lee, S. H. Park and E. M. Choi, in conducting PSS design cases is greatly appreciated. Also collaborations by other partners of the MSSF project in PSS design and in developing the repository system are also appreciated.

References

- Ahn, S., Lee, J. H., Kim, Y. S., Kim, S. J. & Lee, J. Y. 2018 A development of similarity assessment for multi-dimensional product–service systems. AI in Engineering Design Analysis and Manufacturing (submitted).
- Baines, T. & Lightfoot, H. 2013 Made to Serve: How Manufacturers Can Compete through Servitization and Product Service Systems. Wiley.
- **Bunke**, **H.** 1997 On a relation between graph edit distance and maximum common subgraph. *Pattern Recognition Letters* **18** (8), 689–694.
- Cao, B., Ying, L. & Yin, J. 2013 Measuring similarity between graphs based on the Levenshtein distance. Applied Mathematics 7 (1L), 169–175.
- Cho, C. K., Kim, Y. S. & Lee, W. J. 2010 Economical, ecological and experience values for product–service systems. In *The 7th Design & Emotion Conference, Chicago*, 4–7 October, Design and Emotion Society.
- **Dewit, I.** & **De Roeck, D.** 2014 The front-end of product service system design: a case analysis. In *The 6th International Conference on Service Sciences and Innovation (ICSSI 2014), Taipei, 4–6 June*, pp. 1–6.
- **Donaldson, K., Ishii, K.** & **Sheppard, S.** 2006 Customer value chain analysis. *Research in Engineering Design* **16**, 174–183.
- Fischer, T., Gebauer, H. & Fleisch, E. 2012 Service Business Development: Strategies for Value Creation in Manufacturing Firms. Cambridge University Press.
- Gaiardelli, P., Resta, B., Martinez, V., Pinto, R. & Albores, P. 2014 A classification model for product–service offerings. *Journal of Cleaner Production* 66, 507–519.
- Goedkoop, M. J., van Halen, C. J. G., te Riele, H. R. M. & Rommens, P. J. M. 1999 Product Service Systems, Ecological and Economic Basics, the Dutch Ministries of Environment (VROM) and Economic Affairs (EZ).
- **Haber, N.** & **Fargnoli, M.** 2017 Designing product–service systems: a review towards a unified approach. In *Proceedings of International Conference on Industrial Engineering and Operations Management, Rabat, 11–13 April,* pp. 817–837.
- **Holbrook, M. B.** 1999 Introduction to consumer value. In *Consumer Value. A Framework* for *Analysis and Research* (ed. M. B. Holbrook), pp. 1–28. Routledge.
- Kim, Y. S. 2015 A Methodology of Design for Affordances using Affordance Feature Repositories. AI in Engineering Design, Analysis and Manufacturing 29, 307–323.
- **Kim, Y. S.** 2016 A representation framework of product–service systems for classification and design. In *The 5th Service Design and Innovation Conference (ServDes 2016), Copenhagen, 24–26 May,* vol. 125, pp. 522–529. Linköping University Electronic Press.
- Kim, Y. S. 2018 Business Innovation Service Design. Pakyoungsa (in Korean).
- Kim, Y. S. & Choe, Y. 2017 15 industry cases for product–service systems for manufacturing companies and their comparison framework. In *The 21st International Conference on Engineering Design (ICED17), Vancouver, 21-25, August*, pp. 369–377. Design Society.
- Kim, Y. S., Hong, Y. K., Kim, J. H. & Kim, Y. M. 2011b Context-Specific Experience Sampling for Experience Design Research. In The 18th International Conference on Engineering Design (ICED11), Copenhagen, 15-19 August, Design Society.
- Kim, Y. S., Kim, S. & Roh, E. 2015a Product–service systems representation and repository for a design support tool. In *The 20th International Conference on Engineering Design (ICED15)*, Milano, 27–30 July, vol. 7, pp. 321–330. Design Society.
- Kim, Y. S., Lee, J., Lee, H. & Hong, Y. S. 2015b Product–service business concept design: real-world case of a small furniture manufacturing firm. In *The 7th Industrial*

- Product-Service Systems Conference (IPSS), Saint-Etienne, 18-21 May, Procedia CIRP, vol. 30, pp. 257-262.
- Kim, Y. S. & Lee, S. W. 2011 Service design for product–service systems using context-based activity modeling. In *International Association of Societies of Design* Research (IASDR), Delft.
- Kim, Y. S., Lee, S. W., Jeong, H., Kim, S. R., Kim, J. H., Noh, J. H. & Won, J. H. 2013a A systematic design framework for product–service systems and its implementation. In *The 5th International Conference on Service Science and Innovation (ICSSI)*, *Kaohsiung*, 29–31 May, pp. 59–66.
- Kim, Y. S., Lee, S. W., Kim, S. R., Jeong, H. & Kim, J. H. 2012 A product–service systems design method with integration of product elements and service elements using affordances. In *The 3rd Service Design and Innovation Conference (ServDes 2012)*, *Espoo, 8–10 February*, pp. 111–119. Linköping University Electronic Press.
- Kim, Y. S., Lee, S. W. & Koh, D. C. 2011 Representing product–service systems with product and service elements. In *The 18th International Conference on Engineering Design (ICED11), Copenhagen, 15–19 August*, Design Society.
- Kim, Y. S., Moon, J. & Yoon, S. C. 2018 System for Providing Support for Purchase Decision of Footwear, Registered Patent 10-1927504. Korean Intellectual Property Office.
- Kolodner, J. L. 1992 An introduction to case-based reasoning. In Artificial Intelligence Review, vol. 6.
- Lee, J. H., Shin, D. I., Hong, Y. S. & Kim, Y. S. 2011 Business model design methodology for innovative product–service systems: a strategic and structured approach. In *The* 18th International Conference on Engineering Design (ICED11), Copenhagen, 15–19 August, vol. 4. Design Society.
- **Lemon, K. N. & Verhoef, P. C.** 2016 Understanding customer experience throughout the customer journey. *Journal of Marketing* **80** (6), 69–96.
- **Lovelock, C. H.** 1983 Classifying service to gain strategic marketing insights. *Journal of Marketing* 47 (3), 9–20.
- **Mathieu, V.** 2001 Product services: from a service supporting the product to a service supporting the client. *Journal of Business & Industrial Marketing* **16** (1), 39–58.
- Matzen, D. 2009 A Systematic Approach to Service Oriented Product Development. DTU Management Engineering, Department of Management Engineering, Technical University of Denmark.
- Maussang, N., Brissaud, D. & Zwolinski, P. 2007 Which representation for sets of product and associated services during the design process? In *Advances in Integrated Design and Manufacturing in Mechanical Engineering II* (ed. S. Tichkiewitch, M. Tollenaere & P. Ray). Springer.
- McAloone, T. C., Mougaard, K., Neugebauer, L. M., Nielsen, T. A. & Bey, N. 2011 Orthogonal views on product/service-system design in an entire industry branch. In *The 18th International Conference on Engineering Design (ICED11), Copenhagen, 15–19 August*, vol. 4, pp. 77–87. Design Society.
- **Morelli, N.** 2006 Developing new product service systems (PSS): methodologies and operational tools. *Journal of Cleaner Production* **14** (17), 1495–1501.
- Neugebauer, L., Mougaard, K., Andersen, J. A. B. & McAloone, T. C. 2013 Deciding on PSS: a framework for PSS strategies. In *Product–Service Integration for Sustainable Solutions* (ed. H. Meier). Lecture Notes in Production Engineering. Springer.
- **Osterwalder, A.** & **Pigneur, Y.** 2010 Business Model Generation A Handbook for Visionaries, Game Changers and Challengers. John Wiley & Sons.

- Pedersen, T., Patwardhan, S., Michelizzi, J. & Banerjee, S. 2004 WordNet similarity. In Annual Conference of the North American Chapter of the Association for Computational Linguistics, Boston, Demonstration Papers, pp. 38–41.
- Pine, J. B. II & Gilmore, J. H. 1998 Welcome to the Experience Economy. Harvard Business Review, pp. 97–105.
- Sakao, T., Shimomura, Y., Lindahl, M. & Sundin, E. 2006 Applications of service engineering methods and tool to industries. In *Innovation in Life Cycle Engineering* and Sustainable Development (ed. D. Brissaud, S. Tichkiewitch & P. Zwolinski). Springer.
- Scherer, K. R. 2005 What are emotions? And how can they be measured? Social Science Information 44 (4), 695–729.
- Schmitt, B. 1999 Experiential Marketing. Free Press.
- **Sheth, J. N., Newman, B.** & **Gross, B.** 1991 Why we buy what we buy. A theory of consumption values. *Journal of Business Research* **22**, 159–170.
- **Shostack, G. L.** 1982 How to design a service. *European Journal of Marketing* **16** (1), 49–63.
- Statistics Korea 2009 Time Spent on Activities: Report on Time Use Survey 2009, available at http://kostat.go.kr/survey/lifestyle/index.action, Statistics Korea.
- Tan, A. R. & McAloone, T. C. 2006 Characteristics of strategies in product/service-system development. In *The 9th International Design Conference*, *Dubrovnik*, 15–18 May, pp. 1435–1442. Design Society.
- **Tukker, A.** 2004 Eight types of product–service systems: eight ways to sustainability? Experiences from SusProNet. *Business Strategy and the Environment* **13**, 246–260.
- **Ulaga, W. & Reinartz, W.** 2011 Hybrid offerings: How manufacturing firms combine goods and services successfully. *Journal of Marketing* **75** (November 2011), 5–23.
- **UN Development Programme** 1988 *United Nations Standard Products and Services Code* (UNSPSC), available at https://www.unspsc.org.
- USA Bureau of Labor Statistics 2014 American Time Use Survey Activity Lexicon. Bureau of Labor Statistics.
- Verhoef, P. C., Lemon, K. N., Parasuraman, A., Roggeveen, A., Tsiros, M. & Schlesinger, L. A. 2009 Customer experience creation: determinants, dynamics and management strategies. *Journal of Retailing* 85, 31–41.
- Wagner, J. 1999 Aesthetic value: beauty in art and fashion. In *Consumer Value*.

 A Framework for Analysis and Research (ed. M. B. Holbrook), pp. 126–146. Routledge.
- Won, J. H., Kim, Y. S., Lee, J. H. & Hong, Y. S. 2014 Association of Product-Service Systems Design Concepts with Business Models and their Evaluation Method. In International Conference on Engineering, Technology and Innovation (ICE), Bergamo, 23-25 June, IEEE.
- Wu, Y., Lee, J., Kim, Y. S., Lee, S. W., Kim, S. & Yuan, X. 2017 A similarity measurement framework of product–service system design cases based on context-based activity model. *Computers & Industrial Engineering* **104**, 68–79.