cambridge.org/wsc

Research Article

Cite this article: Davies MG, Hull R, Moss S, Neve P (2019) The First Cases of Evolving Glyphosate Resistance in UK Poverty Brome (*Bromus sterilis*) Populations. Weed Sci 67:41–47. doi: 10.1017/wsc.2018.61

Received: 29 March 2018 Revised: 12 July 2018 Accepted: 23 July 2018

Associate Editor:

William Vencill; University of Georgia

Key words:

Anisantha sterilis; Barren brome; Bromus sterilis; BROST; herbicide resistance

Author for correspondence:

Laura Davies, ADAS Boxworth, Battlegate Road, Boxworth, CB23 4NN, UK. (Email: Laura. Davies@ADAS.co.uk)

© Weed Science Society of America, 2018. This is an Open Access article, distributed under the terms of the Creative Commons Attribution licence (http://creativecommons.org/licenses/by/4.0/), which permits unrestricted re-use, distribution, and reproduction in any medium, provided the original work is properly cited.



The First Cases of Evolving Glyphosate Resistance in UK Poverty Brome (*Bromus sterilis*) Populations

Laura R. Davies¹, Richard Hull², Stephen Moss^{3,4} and Paul Neve³

¹Ph.D Candidate, School of Life Sciences, University of Warwick, Wellesbourne, UK, ²Research Technician, Biointeractions & Crop Protection Department, Rothamsted Research, West Common, Harpenden, UK, ³Research Leader, Biointeractions & Crop Protection Department, Rothamsted Research, West Common, Harpenden, UK and ⁴Independent Researcher, Stephen Moss Consulting, Harpenden, UK

Abstract

Poverty brome (Bromus sterilis L.) [sterile or barren brome, syn. Anisantha sterilis (L.) Nevski] is a problematic UK arable weed. There are currently no confirmed cases of glyphosate resistance in any weed species in the United Kingdom or in B. sterilis worldwide. However, there are reports of poor control by glyphosate in this species. Here, we report experiments to confirm the suspected on-farm resistance of B. sterilis populations to glyphosate. Glyphosate screening and dose–response experiments established that glyphosate sensitivity of three UK B. sterilis populations exhibiting poor field control is outside the normal range of sensitivity of 30 sensitive populations and adjacent unexposed populations. Control of sensitive populations ranged from 49% to 82% and for suspected resistant populations from 21% to 30%. Dose-response ED₅₀ values of sensitive populations ranged between 241 and 313 g ai ha⁻¹; corresponding values of suspected resistant populations ranged between 420 and 810 g ha⁻¹, and resistance indices ranged from 1.55 to 4.5. Suspected resistant populations were incompletely controlled at the recommended field rate of glyphosate (540 g ha⁻¹), while adjacent unexposed populations were completely controlled. We conclude that some UK populations of B. sterilis have reduced glyphosate sensitivity and are in the process of evolving resistance. This is the first reported case of reduced glyphosate sensitivity in any UK weed species and in B. sterilis worldwide. This, coupled with increasing glyphosate use, highlights the need for increased vigilance and monitoring for glyphosate resistance in the United Kingdom.

Introduction

Glyphosate is the world's most widely used herbicide, and as of 2018, glyphosate resistance has been reported in 41 species in 29 countries worldwide (Heap 2018), although no cases have yet been described in the United Kingdom. Most glyphosate-resistant weeds occur in rotations in which genetically modified crops with tolerance to glyphosate are grown and in perennial crops or noncropped areas (e.g., orchards, vineyards, fence lines), where selection pressure for glyphosate-resistance evolution is high (Beckie 2011). Glyphosate use patterns in the United Kingdom mean that the inherent risk of glyphosate-resistance evolution is lower than in countries where glyphosate-tolerant crops are grown, as a relatively small fraction of the total weed population is exposed to glyphosate, thus reducing selection pressure (Neve et al. 2003). Additionally, in the United Kingdom, the use of glyphosate to control weeds before crop sowing is typically followed by cultivation and the application of other herbicide modes of action within the crop, so that initially rare resistant survivors are controlled by other means, reducing the risk of resistance evolution (Cook et al. 2010; Neve 2008).

However, glyphosate resistance has evolved globally in conventional arable cropping systems in which glyphosate use is similar to its use the United Kingdom—in fallow phases of the rotation and before crop sowing (Owen et al. 2014; Powles 2008). The first European case of glyphosate resistance in arable cropping was reported in *Lolium* spp. (ryegrass) in Italy in 2014, where repeated low rates were applied before crop sowing (Collavo and Sattin 2014). Clearly, there is precedence for evolution of glyphosate resistance associated with early-season use in conventional arable systems, raising concerns for the potential for glyphosate resistance evolution in UK weed species.

Glyphosate was first used commercially in the United Kingdom in 1974 (Moss 2017a), but over the past two decades its use has increased drastically, particularly in arable cropping

systems. In 1995, 324,000 ha of arable land were treated with glyphosate, but by 2016 this had increased to 2,665,000 ha (Garthwaite et al. 2018). This increase in glyphosate use is due to several factors, including the loss of paraquat, which was banned in the European Union in 2007 (Chauvel et al. 2012; Clark 2012), increasing herbicide resistance to other modes of action in the United Kingdom (Hicks et al. 2018; Moss 2017b; Moss et al. 2011), and a reduction in the cost of glyphosate since 1993 (Woodburn 2000). Together, these factors have led to greater glyphosate usage and, consequently, have increased the risk of glyphosate resistance in the United Kingdom, particularly in weeds that are becoming more prevalent in arable farming situations.

Poverty brome (Bromus sterilis L.) [sterile or barren brome, syn. Anisantha sterilis (L.) Nevski] has emerged as a problematic UK weed over the past 40 yr (Smart et al. 2005) due to the increased adoption of minimum tillage, an increase in winter cereal production, and a lack of effective herbicides for control of brome species (Bromus spp.) (Clarke 2000; Escorial et al. 2011). Bromus sterilis usually infests field margins, but it also invades fields, with severe infestations causing yield losses in cereal crops of up to 45% (Peters et al. 1993). Due to the short persistence of seeds in the soil (<2 yr), infestations can be effectively controlled through seed burial by plowing; however, high uptake of minimum tillage has reduced the use of this agronomic tool. Consequently, glyphosate is often used to control B. sterilis populations before crop sowing. In this situation, glyphosate selection pressure is higher than for other grass weed species, as individual B. sterilis plants produce seeds with low dormancy and high levels of earlyseason germination, exposing most of the emerging population to glyphosate selection (Green et al. 2001; Lintell Smith et al. 1999; Neve 2008; Steinmann and Klingebiel, 2004).

There are no current reports of herbicide-resistant *B. sterilis* populations in the United Kingdom, but populations resistant to acetolactate synthase inhibitors have been reported in France and to acetyl CoA carboxylase inhibitors in Germany (Heap 2018). In Australia, there are, however, glyphosate-resistant populations of ripgut brome (*Bromus diandrus* Roth) and red brome (*Bromus rubens* L.) that infest wheat (*Triticum aestivum* L.) crops and fallow land, respectively (Heap 2018). Some Australian *B. diandrus* populations have been found to have an increased *EPSPS* gene copy number, which can cause glyphosate-resistant individuals to survive five times the dose used to control wild-type individuals (Malone et al. 2016).

Considering the prevalence of herbicide-resistant weeds to multiple mechanisms of action in the United Kingdom (Hicks et al. 2018; Moss 2017b; Moss et al. 2011) and the increasing glyphosate selection pressure, it has become important to take a proactive approach to monitoring risks of glyphosate resistance in prominent weeds such as B. sterilis. Herbicide resistance is the inherited ability of a plant to survive and reproduce following exposure to a dose of herbicide normally lethal to the wild type (Vencill et al. 2012), but there are no clearly defined means to designate when a population becomes resistant. Given the importance of glyphosate for weed control and the global precedent for evolution of glyphosate resistance, it is increasingly important to identify the early stages of resistance evolution by demonstrating that (1) suspected resistant plants survive significantly higher doses than neighboring unsprayed populations and (2) populations with reduced glyphosate sensitivity lie outside the range of normal variation in sensitivity expressed among a range of populations of the study species.

Here, we report a series of experiments that confirm evolving resistance to glyphosate in *B. sterilis* populations from the United Kingdom. These results highlight the importance of a proactive approach to monitoring risks of glyphosate resistance before reports of full field resistance in UK weed populations.

Materials and Methods

Plant Material

In 2010, a report was received from an arable farm near Oakham, Rutland, in central England, of inadequate control of *B. sterilis* by glyphosate in a postharvest stubble. Mature seeds were collected from surviving plants, and seedlings were exposed to 270 g ai ha⁻¹ glyphosate (50% of the recommended UK use rate). Six surviving individuals were grown to maturity, and seed was collected. The progeny of these six surviving individuals became the SEL-R population. In 2012, *B. sterilis* seeds of an additional population were received from a field near Charlbury, Oxfordshire (OXON-R) after a report of inadequate control with glyphosate. This field was about 100 km from SEL-R.

Populations adjacent to SEL-R and OXON-R that had no historical exposure to glyphosate were identified. The SEL-S population was collected from a roadside within 500 m of the field where the SEL-R population originated. OXON-S was collected from a hedgerow about 100 m from the OXON-R field collection site in 2013.

A glyphosate-exposed but previously confirmed sensitive (SM, unpublished data) *B. sterilis* population (ADAS) collected from Extra Close field at ADAS Boxworth, Cambridgeshire, was used as a reference population for glyphosate sensitivity assays. The remaining 30 *B. sterilis* populations used in this study were provided by ADAS Boxworth from collections made between 2007 and 2011 across 16 UK counties for studies on seed dormancy, with none of the populations having been reported to be poorly controlled by glyphosate.

Glyphosate Sensitivity Screen for Suspected Resistant and Sensitive Field Populations

An initial screen of the glyphosate sensitivity of SEL-R, SEL-S, OXON-R, and the ADAS reference population was performed. Seeds were pre-germinated by sowing into Petri dishes (90 mm) containing two 90-mm filter papers and deionized water (5.5 ml). Petri dishes were placed in a growth cabinet (Sanyo MLR-350) (Wolf Laboratories Limited, Colenso House, 1 Deans Lane, Pocklington, YORK, YO42 2PX) for 6 d with a 14-h light (17 C) and 10-h dark (11 C) photoperiod. After 6 d, seven germinated seeds were sown into 90-mm plastic pots containing sterilized Kettering loam soil and lime-free grit (3 to 6 mm) in a 4:1 ratio, with the addition of Osmocote fertilizer (2 kg m⁻³). Pots were placed in an unheated glasshouse with supplementary lighting. There were five replicate pots for each of the four populations and two herbicide-dose and untreated control combinations. Glyphosate doses were 360 and 540 g ha⁻¹ (540 g ha⁻¹ being the recommended field rate in the United Kingdom for control of annual grass weeds on stubbles). Pots were arranged in five blocks within the glasshouse, with split plots for herbicide dose (four pots for each block by herbicide dose were placed in a single seedling tray). Tray location was randomized within each block. At 5 d after sowing, the number of plants per pot was reduced to five to ensure that all pots contained the same number of plants.

At 23 d after sowing, when plant size was between 5 leaves and 2 tillers (growth stages [GS] 15 to 22), plants were treated with glyphosate (Clinic Ace, NuFarm; aqueous solution of the isopropylammonium salt glyphosate, 360 g $\rm L^{-1}$), using a laboratory track sprayer, with a TeeJet \$\mathbb{0}\$ 110015VK flat-fan ceramic nozzle, at a pressure of 228 kPa and a water volume of 208 L ha \$-1\$. After being sprayed, plants were returned to the glasshouse compartment and not watered for 24 h. At 35 d after glyphosate treatment, all plant material was cut at soil level, and fresh weight measurements were taken.

Glyphosate Sensitivity Screen for 35 Bromus sterilis Populations

Following confirmation of glyphosate sensitivity in the SEL-S and ADAS populations and reduced glyphosate sensitivity in the SEL-R and OXON-R populations, a more comprehensive glyphosate screen, including a further 30 field-collected populations and a population (OXON-S) collected near the location of OXON-R, was carried out. This experiment sought to determine whether the suspected resistant populations demonstrated reduced glyphosate sensitivity in comparison to a broader range of field populations. To improve discrimination between populations in their response to glyphosate in this glasshouse experiment, a dose of 270 g ha⁻¹ (half the recommended field rate of glyphosate for annual grass weeds in the United Kingdom) was used.

Seeds were pre-germinated (as described earlier), and after 5 d, five germinated seeds were sown into 90-mm plastic pots as described earlier. There was one glyphosate treatment (270 g ha⁻¹) plus an untreated control, 35 populations, and four replicate pots per treatment. For each glyphosate dose, individual pots (populations) were randomly arranged in a single seedling tray, giving two trays per replicate. The four replicates were arranged as blocks within the glasshouse, with the position of the two trays randomized within blocks. Glasshouse conditions were identical to those of the previous experiment. Plants were watered as required.

At the 3- to 4-leaf growth stage (GS 13 to 14), plants were thinned to four plants per pot, with individuals smaller or larger than 3 to 4 leaves removed. Five days later, plants were treated with glyphosate at 270 g ha⁻¹ (Clinic Ace, NuFarm) using a laboratory track sprayer, with a TeeJet® 110015VK flat-fan ceramic nozzle, at a pressure of 210 kPa and a water volume of 194 L ha⁻¹. After being sprayed, plants were returned to the glasshouse compartment and not watered for 24 h. At 21 d after glyphosate treatment, plants were cut at soil level. Plant material from each pot (population*dose*replicate combination) was placed in an individual paper bag. Paper bags were placed in a drying oven (70 C) for 72 h before dry weight was measured.

Glyphosate Dose-Response of 11 Bromus sterilis Populations

A dose–response assay of 11 populations was conducted to further quantify the variability in glyphosate sensitivity in *B. sterilis* populations. SEL-S, OXON-S, and ADAS were used as sensitive controls, and based on results from the glyphosate sensitivity screen, 09D118, SEL-R, OXON-R, 10D82, 08D59, 09D34, 09D87, and BBRED07 were included as less sensitive populations. The experimental setup and conditions for the dose–response experiment were as described earlier, except that seven glyphosate doses (81, 121.5, 162, 270, 405, 540, and 810 g ha⁻¹) were used plus an untreated control, with four replicates. For each glyphosate dose, individual pots (populations) were randomly arranged

in a single seedling tray, giving eight trays per replicate. The four replicates were arranged as blocks within the glasshouse, with the position of the eight dose trays randomized within blocks. At 21 d after glyphosate treatment, plant mortality was assessed, and plants were cut at soil level for dry weight assessment, as described earlier.

Statistical Analysis

Initial Glyphosate Sensitivity Testing

Fresh weight was analyzed using two-way ANOVA analysis (R v. 3.2.4). Factors were population and dose; replicate (block) was used an error term. Following ANOVA, Tukey's HSD was calculated to determine whether there were significant pairwise differences in glyphosate sensitivity between SEL-R and SEL-S and OXON-R and ADAS, respectively.

Glyphosate Screen of 35 Bromus sterilis Populations

Glyphosate sensitivity (percent control) was assessed for each population by expressing the dry weight at 270 g ha⁻¹ as a percent of the dry weight of untreated controls. These data were logit transformed, and a one-way ANOVA was performed in GenStat (Release 16.1). Population was a factor and replicate was an error term (block). Pairwise Tukey's HSD tests were performed to compare percent control of the paired populations OXON-R and OXON-S and SEL-R and SEL-S.

To determine whether the percent control of the suspected resistant populations at 270 g ha⁻¹ was significantly different from the mean response among sensitive populations, a normal distribution was fit to the mean percent control of the sensitive populations. Subsequently, *Z*-tests were performed to determine whether the response of suspected resistant populations was significantly different from the mean response of sensitive populations.

Dose-Response Analysis

Dose–response models were fit to the data using the DRC package in R (v. 3.2.4). Survival data for the dose–response experiment were assessed by fitting models with binomial endpoints. Dry weight data were fit to four-parameter models. Lack-of-fit *F*-tests (model fit) were performed to assess model fit.

A two-parameter binomial Weibull-2 model was selected to model survival data for 10 of the 11 populations. For the population 09D118, a three-parameter Weibull-2 model was used, as the data did not fit a two-parameter model due to high survival at the highest dose used. For dry weight data, a log-logistic four-parameter model with a constrained slope was used. As the residuals were not normally distributed, the model and residuals were transformed using a Box-Cox transformation.

Following model selection and simplification, ED_{50} and ED_{90} (estimated dose) values for survival data and GR_{50} (growth rate) values for dry weight data were calculated. The SI function (t-test) in the DRC package was used to determine significant differences between estimated ED values to identify significant differences in parameter estimates between populations and to estimate the resistance indices (Ritz et al. 2015).

Results and Discussion

Several factors suggest that SEL-R, OXON-R, and an additional population (09D118) have evolved reduced sensitivity to glyphosate. First, this study originated as a complaint from a farmer

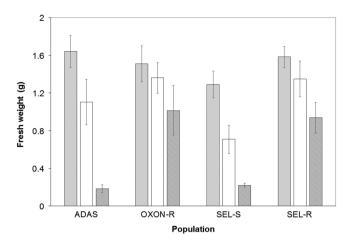


Figure 1. Mean foliage fresh weight per plant (g) for suspected glyphosate-resistant (OXON-R and SEL-R) and glyphosate-sensitive (ADAS and SEL-S) populations of B. sterilis following glyphosate treatment: untreated control (gray), 360 g ha⁻¹ (white), and 540 g ha⁻¹ (dark gray). Error bars are standard error of the mean.

about repeated, inadequate control in the field following treatment with the rate of glyphosate (540 g ha ⁻¹) recommended for control of this weed postharvest in the United Kingdom. Second, evidence for poorer control was found consistently in all experiments. Third, at the SEL-R and OXON-R sites, populations collected from nearby areas that had never been treated with glyphosate showed no evidence of insensitivity. Finally, the populations exhibited insensitivity outside the range of "normal" sensitivity assayed in a large collection of UK populations. However, the degree of difference in glyphosate control between the three highlighted populations and sensitive populations was quite modest.

In initial glyphosate sensitivity screening, fresh weight varied significantly between populations (F-value = 10.38, P < 0.001), with a significant interaction between population and dose (F-value = 2.40, P < 0.05), indicating that populations responded differently to increasing doses of glyphosate (Figure 1). For both SEL-R and OXON-R, there were no significant differences in

fresh weight of glyphosate-treated plants at 360 g ha⁻¹ in comparison with the control treatment. At 540 g ha⁻¹, OXON-R showed no significant difference in fresh weight between treated and untreated plants, but the fresh weight of treated SEL-R plants was significantly lower than that of untreated plants (P < 0.001). The sensitive ADAS and SEL-S populations were both well controlled by the highest glyphosate dose, but only partially controlled by the 360 g ha⁻¹ dose. Pairwise comparisons between the SEL-S and SEL-R populations indicated no significant difference in fresh weight at 360 g ha⁻¹, but at 540 g ha⁻¹ fresh weight was significantly higher for SEL-R (P < 0.05). A similar result was observed when comparing the OXON-R and ADAS populations (P < 0.05) (Figure 1).

To provide further evidence that the SEL-R and OXON-R populations are adapting to glyphosate selection, their response to glyphosate was subsequently compared with a broader range of B. sterilis field-collected populations. Glyphosate screening of suspected resistant populations, adjacent untreated populations, and an additional 30 sensitive populations confirmed that glyphosate sensitivity varies significantly among UK populations of B. sterilis. The mean foliage dry weight per pot treated at 270 g ha⁻¹ glyphosate for each population ranged from 0.88 to 1.69 g in control treatments and from 0.2 to 1.1 g in treated pots. Mean percent control (dry weight of treated plants/dry weight of control plants) varied significantly between populations (F-value = 6.94, P-value < 0.001) (Figure 2). Pairwise comparisons of the suspected resistant (SEL-R and OXON-R) and adjacent sensitive (SEL-S and OXON-S) populations indicated that there were significant differences in glyphosate sensitivity (P < 0.05), confirming results reported in the preliminary sensitivity screen. In addition to OXON-R and SEL-R, another suspected resistant population, 09D118, was found to have low percent control (Figure 2).

To determine whether the three suspected resistant populations responded significantly differently to the remaining *B. sterilis* populations, a normal distribution was fit to the mean percent control values of the remaining 32 populations (mean = 68%, SD = 8.3%). *Z*-tests showed that for all three suspected resistant populations, glyphosate sensitivity was significantly

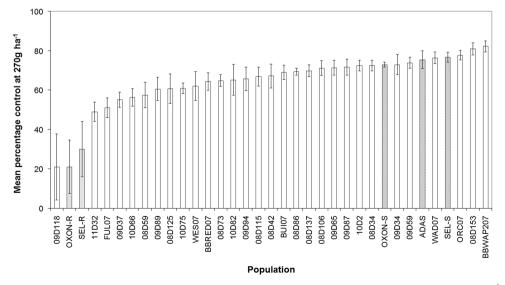


Figure 2. Percentage reduction in foliage dry weight relative to untreated controls for 35 UK B. sterilis populations treated with 270 g glyphosate ha⁻¹. Shaded bars represent sensitive (dark gray) and suspected resistant (gray) populations based upon the initial glyphosate screen. Error bars are standard error of the mean.

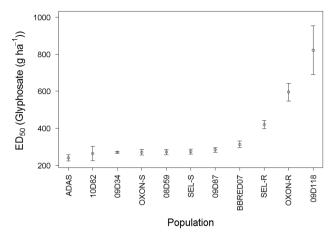


Figure 3. Calculated glyphosate ED_{50} values for 11 field-collected B. sterilis populations from the United Kingdom. Error bars are standard error of ED_{50} parameter estimates.

reduced compared with the 32 sensitive populations (P < 0.01), providing further evidence that populations SEL-R (30% control), OXON-R (21%), and 09D118 (21%) sit outside the normal distribution of glyphosate sensitivity for *B. sterilis* and being indicative that these populations have evolved reduced sensitivity to glyphosate.

A final dose–response experiment was performed to explore in greater detail the response of these three suspected resistant populations in comparison to a subset of the glyphosate-sensitive populations. Dose–response model fitting for survival indicated that both ED_{50} (likelihood ratio [LR] value = 35.85, P < 0.001)

and slope (LR value = 69.79, P < 0.001) varied significantly between the populations, further confirming that there are significant differences in glyphosate sensitivity in UK *B. sterilis* populations. ED_{50} values ranged from 241 to 821 g glyphosate ha^{-1} (Figure 3), and ED_{90} values ranged from 283 to 1,081 g ha^{-1} . There were no significant differences in ED_{50} values between the seven most sensitive populations, with ED_{50} values ranging between 241 and 283 g ha^{-1} (Figure 3), and ED_{90} values ranging between 283 and 370 g ha^{-1} . Although BBRED07 was classified as glyphosate sensitive, its ED_{50} (313 g ha^{-1}) was significantly higher than estimated for the 08D59 (P < 0.05), 09D34 (P < 0.01), and ADAS (P < 0.001) populations. BBRED07 also had a higher ED_{90} value of 466 g ha^{-1} .

ED₅₀ values for SEL-R (420 g ha $^{-1}$), OXON-R (595 g ha $^{-1}$), and 09D118 (810 g ha $^{-1}$) were all significantly higher compared with the remaining eight populations tested, including BBRED07 (P < 0.001). ED₉₀ values for SEL-R (584 g ha $^{-1}$) and OXON-R (1081 g ha $^{-1}$) were also significantly higher (P < 0.001) than those of the sensitive populations. ED₉₀ could not be calculated for 09D118, as survival was 50% at the highest dose of 810 g ha $^{-1}$.

Both OXON-R and SEL-R had significantly higher ED_{50} (P < 0.001) and ED_{90} (P < 0.01) values when compared with OXON-S and SEL-S. Although SEL-R and SEL-S are significantly different, their resistance index is low (1.55) (Figure 4A). The resistance index for OXON-R relative to OXON-S was higher, at 2.2 (Figure 4B). No unexposed, adjacent population was assessed for the population with the highest ED_{50} , 09D118. However, the resistance indices for 09D118 compared with the unexposed OXON-S and SEL-S are 3.05 and 3.02, respectively, and 4.48 compared with the most sensitive population, ADAS (Figure 4C).

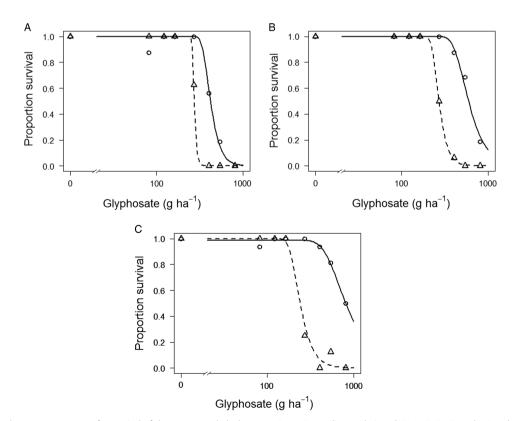


Figure 4. Glyphosate dose–response curves for survival of three suspected glyphosate-resistant B. sterilis populations (SEL-R, OXON-R, and 09D118) and three glyphosate-sensitive populations (SEL-S, OXON-S, and ADAS). Symbols represent mean observed survival data, and lines are fitted regression models. (A) SEL-R (continuous line) and SEL-S (dashed line); (B) OXON-R (continuous line) and OXON-S (dashed line); and (C) 09D118 (continuous line) and ADAS (dashed line).

Therefore, considering the results of these experiments, we conclude that there has been a significant reduction in glyphosate sensitivity of both the OXON-R and SEL-R populations, with OXON-R having an $\rm ED_{50}$ value more than two times higher than the unexposed OXON-S population, and that it is highly likely that 09D118 has also responded to glyphosate selection pressure in UK field situations.

Foliage dry weight GR_{50} varied significantly (*F*-value = 6.78, P < 0.001) between the populations, but slope did not (*F*-value = 0.2217, P = 0.9226) and was therefore constrained to a single value during model selection. GR_{50} values ranged from 143 to 307 g glyphosate ha ⁻¹ (Figure 5). ADAS had a significantly lower GR_{50} (P < 0.05) compared with all other populations, and 09D34 had a significantly lower GR_{50} compared with BBRED07 (P < 0.01), 08D59 (P < 0.01), 09D118 (P < 0.001), SEL-R (P < 0.001), and OXON-R (P < 0.001). OXON-R, SEL-R, and 09D118 all had significantly higher GR_{50} values than the remaining eight populations tested (P < 0.05) (Figure 5), confirming that these three populations sit outside the range of glyphosate sensitivity of other UK *B. sterilis* populations for both survival and foliage dry weight.

SEL-R (P < 0.001) and OXON-R (P < 0.001) had significantly higher GR_{50} values compared with SEL-S and OXON-S, with resistance indices of 1.40 and 1.48, respectively, confirming that there has been a significant decrease in glyphosate sensitivity in both populations. The resistance indices for 09D118 compared with SEL-S (P < 0.01), OXON-S (P < 0.01), and ADAS (P < 0.001) were 1.41, 1.37, and 1.97, respectively.

These dose–response analyses confirm that populations SEL-R, OXON-R, and 09D118 are significantly less sensitive to glyphosate and are responding to glyphosate selection. However, the dry weight resistance indices are much lower than those of the survival resistance indices, indicating that these populations have reduced sensitivity to glyphosate, and strongly suggest that these populations are in the process of evolving glyphosate resistance. This is the first reported case of reduced glyphosate sensitivity in any UK weed species and in *B. sterilis* worldwide (Heap 2018).

The reduced sensitivity of the suspected resistant populations was greater than reported in a number of previous studies that have identified significant variation in glyphosate response in sensitive weed populations. Davies and Neve (2017) reported ED₉₀ values in

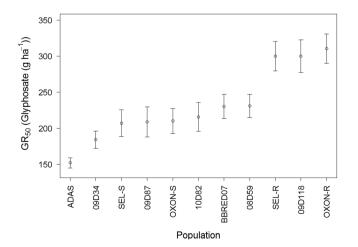


Figure 5. Calculated glyphosate GR_{50} values from log-logistic dose–response model of 11 field-collected B. sterilis populations from the United Kingdom. Error bars are standard error of GR_{50} parameter estimates.

UK blackgrass (*Alopecurus myosuroides* Huds.) ranging from 354 to $610 \,\mathrm{g} \,\mathrm{ha}^{-1}$. Burgos et al. (2011) found percent injury at $400 \,\mathrm{g} \,\mathrm{ha}^{-1}$ varied from 41% to 100% between weedy red rice (*Oryza sativa* L.) populations. Barroso et al. (2010) found I_{50} (the herbicide dose resulting in 50% reduction of biomass or survival) values for baseline sensitivity in *B. diandrus* ranged between 85 and $117 \,\mathrm{g} \,\mathrm{ha}^{-1}$, and Escorial et al. (2011) found reduction in fresh weight at $400 \,\mathrm{g} \,\mathrm{ha}^{-1}$ glyphosate ranged from 2% to 79% in populations of *B. diandrus* exposed to glyphosate.

The responses to glyphosate of SEL-R, OXON-R, and 09D118 are comparable to those of the first reported cases of glyphosate resistance in rigid ryegrass (*Lolium rigidum* Gaudin) in European arable cropping, where the LD₅₀ of marginally resistant populations ranged from 373 to 552 g ha⁻¹, with resistance indices from 2 to 5 (Collavo and Sattin 2014), although a population with much higher resistance was also found (LD₅₀ 3,407 g ha⁻¹). The ED₅₀ values are also similar to those of the first reported case of glyphosate resistance in Australia (LD₅₀ 600 to 1,800 g ha⁻¹), where resistant populations exhibited 7- to 11-fold resistance compared with sensitive populations (Powles et al. 1998), and are much higher than those reported in glyphosate-resistant *B. diandrus* populations in Australia (275 to 288 g ha⁻¹), where evolved glyphosate resistance has been attributed to amplification of the *EPSPS* gene target (Malone et al. 2016).

Although no detailed field histories are available for the populations evolving resistance, glyphosate had been applied regularly to all three fields since the late 1970s. In addition, both the SEL-R and 09D118 populations were from fields with a long history of minimum tillage or direct drilling. Long-term glyphosate use coupled with minimal soil disturbance can greatly increase the risk of glyphosate resistance evolution (Neve et al. 2003) and could be a strong factor in the glyphosate response of these populations. This, combined with an increasing move toward minimum-tillage systems in the United Kingdom, highlights the increasing risk of glyphosate resistance evolution in the United Kingdom and the need for glyphosate monitoring and stewardship (Cook et al. 2010).

This study has confirmed that there is significant interpopulation variation in glyphosate sensitivity among UK B. sterilis populations. Known glyphosate-sensitive populations were controlled at the recommended field rate for glyphosate use in the United Kingdom (540 g ha⁻¹). Three populations, SEL-R, OXON-R, and 09D118, have been identified that are incompletely controlled at recommended glyphosate use rates. In all experiments, these populations exhibited significantly reduced control at agronomically relevant doses of glyphosate. While resistance indices were low and not indicative of a high level of glyphosate resistance, we believe they are noteworthy. The three populations with reduced glyphosate sensitivity exhibited phenotypic responses to glyphosate that were outside the range of glyphosate sensitivity evident in a broad collection of B. sterilis populations, and significantly less sensitive than plants grown from seeds collected from adjacent unexposed plants. Taken together, we believe these results provide robust evidence that UK populations of this species are evolving resistance to glyphosate. We believe these results are a timely reminder of the risks associated with increased glyphosate use, providing an early indication of the need for stewardship of glyphosate use.

Acknowledgments. The research reported in this paper was supported by a Biotechnology and Biological Sciences Research Council industrial CASE studentship awarded to LRD (BB/I016856/1). Financial support was also provided to LRD by Dow Agrosciences as the industrial partner. No conflicts

of interest have been declared. We are grateful to Sarah Cook at ADAS; to many farmers for the provision of seed samples; and to Andrew Mead, Jens Streibig, and Isabel Whitely, who provided advice on statistical analysis.

References

- Barroso J, Loureiro I, Escorial MC, Chueca MC (2010) The response of *Bromus diandrus* and *Lolium rigidum* to dalapon and glyphosate I: baseline sensitivity. Weed Res 50:312–319.
- Beckie HJ (2011) Herbicide-resistant weed management: focus on glyphosate. Pest Manage Sci 67:1037–1048
- Burgos NR, Shivrain VK, Scott RC, Mauromoustakos A, Kuk YI, Sales MA, Bullington J (2011) Differential tolerance of weedy red rice (*Oryza sativa* L.) from Arkansas, USA to glyphosate. Crop Prot 30:986–994
- Chauvel B, Guillemin JP, Gasquez J, Gauvrit C (2012) History of chemical weeding from 1944 to 2011 in France: changes and evolution of herbicide molecules. Crop Prot 42:320–326
- Clark RDA (2012) Perspective on the role of quantitative structure–activity and structure–property relationships in herbicide discovery. Pest Manage Sci 68:513–518.
- Clarke J (2000) The future for grass weed management in the UK. Pestic Outlook 11:59–63
- Collavo A, Sattin M (2014) First glyphosate-resistant Lolium spp. biotypes found in a European annual arable cropping system also affected by ACCase and ALS resistance. Weed Res 54:325–334
- Cook SK, Wynn SC, Clarke JH (2010) How valuable is glyphosate to UK agriculture and the environment? Outlooks on Pest Management 21:280–284
- Davies LR, Neve P (2017) Interpopulation variability and adaptive potential for reduced glyphosate sensitivity in Alopecurus myosuroides. Weed Res 57:323–332
- Escorial C, Loureiro I, Rodriguez-Garcia E, Chueca C (2011) Population variability in the response of ripgut brome (*Bromus diandrus*) to sulfosulfuron and glyphosate herbicides. Weed Sci 59:107–112
- Garthwaite D, Barker I, Ridley L, Mace A, Parrish G, MacArthur R, Lu Y (2018) Pesticide Usage Report 271: Arable Crops in the United Kingdom 2016. York, UK: FERA pp 93
- Green JM, Barker JHA, Marshall EJP, Froud-Williams RJ, Peters NCB, Arnold GM, Dawson K, Karp A (2001) Microsatellite analysis of the inbreeding grass weed barren brome (*Anisantha sterilis*) reveals genetic diversity at the within- and between-farm scales. Mol Ecol 10:1035–1045
- Heap I (2018) The International Survey of Herbicide Resistant Weeds. www. weedscience.com. Accessed: June 28, 2018
- Hicks HL, Comont D, Coutts SR, Crook L, Hull R, Norris K, Neve P, Childs DZ, Freckelton RP (2018) The factors driving evolved herbicide resistance at a national scale. Nat Ecol Evol 2:529–536

- Lintell Smith G, Freckleton RP, Firbank LG, Watkinson AR (1999) The population dynamics of *Anisantha sterilis* in winter wheat: comparative demography and the role of management. J Appl Ecol 36:455–471
- Malone JM, Morran S, Shirley N, Boutsalis P, Preston C (2016) EPSPS gene amplification in glyphosate-resistance *Bromus diandrus*. Pest Manage Sci 72:81–88
- Moss SR (2017a) Black-grass (*Alopecurus myosuroides*): why has this weed become such a problem in Western Europe and what are the solutions? Outlooks on Pest Management 28:207–212
- Moss SR (2017b) Herbicide resistance in weeds. Pages 181–214 in Hatcher PE, Froud-Williams RJ, eds. Weed Research: Expanding Horizons. Chichester, UK: Wiley
- Moss SR, Marshall R, Hull R, Alarcon-Reverte R (2011) Current status of herbicide-resistant weeds in the United Kingdom. Asp Appl Biol 106:1–10
- Neve P (2008) Simulation modelling to understand the evolution and management of glyphosate resistance in weeds. Pest Manage Sci 64:392–401
- Neve P, Diggle AJ, Smith FP, Powles SB (2003) Simulating evolution of glyphosate resistance in *Lolium rigidum* II: past, present and future glyphosate use in Australian cropping. Weed Res 43:418–427
- Owen MJ Martinez NJ, Powles SB (2014) Multiple herbicide-resistant *Lolium rigidum* (annual ryegrass) now dominates across the Western Australian grain belt. Weed Res 54:314–324
- Peters NCB, Froud-Williams RJ, Orson JH (1993) The rise of barren brome Bromus sterilis in UK cereal crops. Pages 773–780 in Brighton Crop Protection Conference—Weeds. Volume 2. Farnham, UK: British Crop Protection Council
- Powles SB (2008) Evolved glyphosate-resistant weeds around the world: lessons to be learnt. Pest Manage Sci 64:360–365
- Powles SB, Lorraine-Colwill DF, Dellow JJ, Preston C (1998) Evolved resistance to glyphosate in rigid ryegrass (*Lolium rigidum*) in Australia. Weed Sci 46:604–607
- Ritz C, Baty F, Streibig JC, Gerhard D (2015) Dose-response analysis using R. PLoS ONE 10(12): e0146021, doi:10.1371/journal.pone.0146021
- Smart SM, Bunce RGH, Marrs R, LeDuc M, Firbank LG, Maskell LC, Scott WA, Thompson K, Walker KJ (2005) Large-scale changes in the abundance of common higher plant species across Britain between 1978, 1990 and 1998 as a consequence of human activity: tests of hypothesised changes in trait representation. Biol Conserv 124:355–371
- Steinmann HH, Klingebiel L (2004) Secondary dispersal, spatial dynamics and effects of herbicides on reproductive capacity of a recently introduced population of *Bromus sterilis* in an arable field. Weed Res 44:388–396
- Vencill WK, Nichols R, Webster TM, Soteres JK, Mallory-Smith C, Burgos NR, Johnson WG, McClelland MR (2012) Herbicide resistance: toward an understanding of resistance developments and the impact of herbicide-resistant crops. Weed Sci 60:2–30
- Woodburn AT (2000) Glyphosate: production, pricing and use worldwide. Pest Manage Sci 56:309–312