cambridge.org/par

Research Article

Cite this article: Aguiar de Souza Penha V *et al* (2023). Host life-history traits predict haemosporidian parasite prevalence in tanagers (Aves: Thraupidae). *Parasitology* **150**, 32–41. https://doi.org/10.1017/ S0031182022001469

Received: 20 May 2022 Revised: 26 September 2022 Accepted: 7 October 2022 First published online: 13 October 2022

Key words:

Diet; habitat type; incubation period; Parahaemoproteus; Plasmodium; temperature

Author for correspondence: Victor Aguiar de Souza Penha, E-mail: victoraspenha@gmail.com

© The Author(s), 2022. Published by Cambridge University Press. This is an Open Access article, distributed under the terms of the Creative Commons Attribution licence (http://creativecommons.org/licenses/by/4.0/), which permits unrestricted re-use, distribution and reproduction, provided the original article is properly cited.



Host life-history traits predict haemosporidian parasite prevalence in tanagers (Aves: Thraupidae)

Victor Aguiar de Souza Penha ¹ , Fabricius Maia Chaves Bicalho Domingos ² ,
Alan Fecchio ³ (), Jeffrey A. Bell ⁴ (), Jason D. Weckstein ⁵ (),
Robert E. Ricklefs ⁶ 💿, Erika Martins Braga ⁷ 💿, Patrícia de Abreu Moreira ⁸ 💿,
Letícia Soares ⁹ 💿, Steven Latta ¹⁰ 💿, Graziela Tolesano-Pascoli ¹¹ 💿,
Renata Duarte Alquezar ¹² 💿, Kleber Del-Claro ¹³ 💿 and Lilian Tonelli Manica ² 💿

¹Graduate Program in Ecology and Conservation, Federal University of Paraná, Curitiba, Paraná, Brazil; ²Zoology Department, Federal University of Paraná, Curitiba, Paraná, Brazil; ³Centro de Investigación Esquel de Montaña y Estepa Patagónica (CIEMEP), CONICET – Universidad Nacional de la Patagonia San Juan Bosco, Esquel, Chubut, Argentina; ⁴Department of Biology, University of North Dakota, Grand Forks, USA; ⁵Academy of Natural Sciences of Drexel University and Department of Biology, University of Missouri–Saint Louis, Saint Louis, MO, USA; ⁷Malaria Laboratory, Federal University of Minas Gerais, Belo Horizonte, Minas Gerais, Brazil; ⁸Federal University of Ouro Preto, Ouro Preto, Minas Gerais, Brazil; ⁹Research Associate, National Aviary, Pittsburgh, PA, USA; ¹⁰Conservation and Field Research, National Aviary, Pittsburgh, PA, USA; ¹¹Zoology Department, Institute of Biological Sciences, University of Brasilia, Brasilia, Distrito Federal, Brazil; ¹²Animal Behaviora Laboratory, Graduate Program in Ecology, University of Brasilia, Brasilia, Distrito Federal, Brazil and ¹³Behavioral Ecology and Interactions Laboratory, Graduate Program in Ecology and Conservation of Natural Resources, Federal University of Uberlândia, Uberlândia, Minas Gerais, Brazil

Abstract

Vector-borne parasites are important ecological drivers influencing life-history evolution in birds by increasing host mortality or susceptibility to new diseases. Therefore, understanding why vulnerability to infection varies within a host clade is a crucial task for conservation biology and for understanding macroecological life-history patterns. Here, we studied the relationship of avian life-history traits and climate on the prevalence of Plasmodium and Parahaemoproteus parasites. We sampled 3569 individual birds belonging to 53 species of the family Thraupidae. Individuals were captured from 2007 to 2018 at 92 locations. We created 2 phylogenetic generalized least-squares models with Plasmodium and Parahaemoproteus prevalence as our response variables, and with the following predictor variables: climate PC1, climate PC2, body size, mixed-species flock participation, incubation period, migration, nest height, foraging height, forest cover, and diet. We found that Parahaemoproteus and Plasmodium prevalence was higher in species inhabiting open habitats. Tanager species with longer incubation periods had higher Parahaemoproteus prevalence as well, and we hypothesize that these longer incubation periods overlap with maximum vector abundances, resulting in a higher probability of infection among adult hosts during their incubation period and among chicks. Lastly, we found that Plasmodium prevalence was higher in species without migratory behaviour, with mixed-species flock participation, and with an omnivorous or animal-derived diet. We discuss the consequences of higher infection prevalence in relation to life-history traits in tanagers.

Introduction

Vector-borne haemosporidian parasites can negatively impact host fitness by mediating lifehistory trade-offs, such as trading investment in immune defence over investment in plumage coloration in response to infection (Hõrak *et al.*, 2001; Delhaye *et al.*, 2018; Penha *et al.*, 2020). Furthermore, haemosporidian infections have been associated with avian mortality (Permin and Juhl, 2002; Atkinson and Samuel, 2010; Jia *et al.*, 2018), and with lower health status in birds (Himmel *et al.*, 2021). Haemosporidian parasites cause malaria and related diseases in wild and domesticated birds; these parasites are ecologically and evolutionarily diverse, with a worldwide distribution (Valkiūnas, 2005; Perkins, 2014). Each haemosporidian genus is transmitted to the avian host by a different group of dipteran vectors: *Plasmodium* by mosquitoes (Culicidae) and *Parahaemoproteus* by biting midges (Ceratopogonidae; Santiago-Alarcon *et al.*, 2012). Because avian haemosporidian parasites are broadly distributed, common in avian populations, and easily detected in small blood samples, they provide an important and accessible model system for studying host-parasite interactions.

Within an avian community, host exposure to parasites may be influenced by the environment (e.g. climate), and life-history traits of the host species (Svensson-Coelho *et al.*, 2014; Canard *et al.*, 2015; Lutz *et al.*, 2015; Clark and Clegg, 2017). Climate (particularly rainfall and temperature) may play an important role in parasite exposure through its influence on vector development and abundance (Loiseau *et al.*, 2011; Gehman *et al.*, 2018). For example, in central and west Africa, *Plasmodium* prevalence in the olive sunbird (*Cyanomitra olivacea*) was higher in locations with high temperatures (Sehgal *et al.*, 2011). In community level studies, involving several avian host species, temperature also seems to be a good predictor of *Plasmodium* prevalence, such as in northeastern Brazil (Rodrigues *et al.*, 2017). However, *Parahaemoproteus* prevalence has shown contrasting results (associated with colder environments) in comparison with *Plasmodium* (Clark, 2018; Clark *et al.*, 2018, 2020), which may be related to the different life histories of the primary vectors of *Plasmodium* and *Parahaemoproteus* parasites.

Host life-history traits may influence haemosporidian parasite prevalence, since these traits are associated with varying host exposure to vectors (Medeiros et al., 2013; Svensson-Coelho et al., 2016). Nesting and foraging height, body size, habitat type, flocking, migratory behaviour (Møller and Erritzøe, 1998; Svensson-Coelho et al., 2016), and diet (González et al., 2014; Turcotte et al., 2018; Tchoumbou et al., 2020) are all factors that may influence host exposure to vectors (Medeiros et al., 2013; González et al., 2014; Lutz et al., 2015). For example, singleor mixed-species flock participants tend to have a higher haemosporidian parasite prevalence because flocking hosts tend to attract more vectors or simply be in contact with more insects (Fecchio et al., 2013; Isaksson et al., 2013; Ellis et al., 2017), whereas birds foraging and nesting in the canopy and inhabiting closed habitats may have increased parasite prevalence due to a higher vector abundance in these forest strata (Garvin and Greiner, 2003; Swanson and Adler, 2010; Laporta et al., 2011; Swanson et al., 2012; Ibañez-Justicia and Cianci, 2015; Lutz et al., 2015). Host diet may also be an important factor in predicting haemosporidian prevalence, with insectivores harbouring higher prevalence, because of their closer contact with insects, which leads to an increased susceptibility to vectors (Braga et al., 2011; González et al., 2014). Analyses of the influence of migration on haemosporidian prevalence have shown contrasting patterns; migratory host species have exhibited higher haemosporidian prevalence due to higher pathogen exposure (Ciloglu et al., 2020; Anjos et al., 2021; de Angeli Dutra et al., 2021), but in other studies resident species have exhibited higher haemosporidian prevalence perhaps due to the increased predictability of hosts to vectors through space and time (Slowinski et al., 2018; Soares et al., 2020). Haemosporidian parasite infection prevalence might also relate to host incubation period (Matthews et al., 2016), which is likely associated with avian life-history trade-offs between immune response and the duration of incubation (Ricklefs, 1992). Therefore, birds with longer incubation periods may have an adaptive advantage by having an increased length of time for B-cell maturation, conferring increased protection against infections (Ricklefs et al., 2018).

Here, we investigated haemosporidian parasite prevalence in tanagers (Passeriformes: Thraupidae), the largest family of songbirds. Tanager species commonly occur from northern Mexico, through Central America, the Caribbean and South America, accounting for 12% of bird species in the Neotropical region (Parker *et al.*, 1996). Tanagers occupy several habitat types, ranging from rainforests to grasslands, with nearly all avian foraging niches being filled by members of the family (Burns *et al.*, 2014). Thraupidae currently includes 377 species placed in 15 subfamilies (Burns *et al.*, 2016; Winkler *et al.*, 2020). Tanager species have a broad range of complex behaviours, habitat preferences, and morphological characteristics (Macedo *et al.*, 2012; Manica and Marini, 2012; Burns *et al.*, 2014; Nogueira *et al.*, 2014; Lima-Rezende and Caparroz, 2016; Beier *et al.*, 2017). Because of this impressive diversity, the accumulated knowledge on tanager ecology (Shultz and Burns, 2017), and the fact that they have been well sampled within the Neotropical region, make them a good model system for studying the effects of host lifehistory variation and environmental variation on haemosporidian prevalence. Despite recent advances in the study of haemosporidian prevalence of Neotropical birds (Fecchio et al., 2011, 2022; Sebaio et al., 2012; de Angeli Dutra et al., 2021; Ellis et al., 2021), there is still a lack of information on the vulnerability of tanager species to haemosporidian parasites. Therefore, in this study we sought to understand the relationships among parasitism by haemosporidians, tanager life-history traits and environmental traits. More specifically, we tested whether haemosporidian parasite prevalence was related to species' nesting and foraging strata, habitat preference in terms of forest cover, participation in mixed-species flocks, diet, migratory behaviour, length of incubation period, environmental temperature regime, and annual precipitation.

Materials and methods

Data collection

We assembled haemosporidian screening data from 3569 individual birds belonging to 53 species in the family Thraupidae. Individuals were captured between 2007 and 2018 at 92 locations in 7 countries in the Neotropics, including Argentina (Soares *et al.*, 2016; Fecchio *et al.*, 2019*a*), Brazil (Lacorte *et al.*, 2013; Ferreira *et al.*, 2017; Fecchio *et al.*, 2019*a*, 2021; Lopes *et al.*, 2020; Penha *et al.*, 2020; Rodrigues *et al.*, 2020), Dominican Republic (Latta and Ricklefs, 2010; Soares *et al.*, 2020), Ecuador (Svensson-Coelho *et al.*, 2014), Honduras (this study), Mexico (Fecchio *et al.*, 2019*b*), and Nicaragua (this study).

Haemosporidian parasite analysis

To compare lineages identified by our nested PCR protocols to those in the MalAvi database (Bensch et al., 2009), we aligned nucleotide sequences using the BIOEDIT v 7.2.0 program (Hall, 1999) and verified sequence identities through a local BLAST against the MalAvi database. MalAvi is a database that groups and standardizes haemosporidian parasite lineages found in various hosts, allowing the study of host-parasite distributions, prevalence, and specializations (Bensch et al., 2009). Lineages identified using the protocol that amplified a longer mtDNA fragment (Ricklefs et al., 2005; Soares et al., 2016, 2020) were successfully matched to known lineages in the MalAvi database only when the 2 fragments had 100% identical nucleotide sequences in their overlapping region (lineage names here are as in the MalAvi database). We calculated the prevalence of each Parahaemoproteus and Plasmodium lineage separately for every host species as the number of infected individuals divided by the total number of screened individuals (proportion of infected individuals). We treated Parahaemoproteus as a distinct genus from Haemoproteus (Haemoproteus) following recent phylogenetic advancements in the haemosporidian parasite phylogeny (Martinsen et al., 2008; Borner et al., 2016; Galen et al., 2018).

Host phylogeny

We used the Thraupidae phylogeny from Burns *et al.* (2014), reconstructed with 6 molecular markers, which was the first comprehensive tanager phylogeny; Burns *et al.*'s (2014) phylogenetic hypothesis included genera not found in Jetz *et al.* (2012). This phylogeny produced a highly comprehensive framework for studying macroevolutionary patterns among tanager taxa. We used *ape* (Paradis *et al.*, 2004) to prune out species not found in our database from the tree.

Life-history traits and climate

We used the Handbook of the Birds of the World (Winkler et al.,, 2020; https://birdsoftheworld.org/bow/home) to compile the following variables from the 53 tanager species: body size (average body length in centimetres); mixed-flock participation (participant [frequently or loosely join mixed-species flocks] and nonparticipant [rarely or does not join mixed-species flocks]); foraging height (ground [forages on or close to ground]; understory [forages in the midstory of the forest, understory, shrubs or small trees] and canopy [forages in tall trees, or in the canopy of forests]); migration status (migrant or permanent resident - complemented with data from Somenzari et al. (2018) for species that occur in Brazil); and incubation period (average number of days laying to hatching). We also collected information on nest height, including low (0-1 m; on or close to the ground), middle (1-5 m; in shrubs, small trees, understory or mid canopy) and high (>5 m or tall trees and upper canopies). We used the data available in Olson and Owens (2005) to categorize foraging ecology including plant-eating (herbivore: fruits, seeds, leaves and other plant parts), animal-eating (carnivore: arthropods, spiders or others) or a generalist diet (omnivore). We used the data available in the Global Habitat Heterogeneity database (Tuanmu and Jetz, 2015) as a proxy for habitat type (denoted by the variable name 'forest cover' hereafter). We used occurrence data from eBird (https:// ebird.org/data/download) and the extract function from the raster package (Hijmans, 2021), and then averaged the GHH) (Global Habitat Heterogeneity) values for each species across its distribution. Higher GHH indicates more forested habitats, whereas a lower GHH indicates open habitats. Lastly, we extracted all 19 climatic variables for the capture sites of all individuals (our 92 different capture sites) from WorldClim 2 (Fick and Hijmans, 2017). For each host species, we averaged climatic values from all sites where a given species was captured. Since we could not determine age and sex of all individuals from every species, we did not include these 2 variables in our models. We then performed a principal components analysis to reduce the dimensionality of the climatic variables (summary statistics can be found in Supplementary Table 2 and Fig. 2). The first and second components together explained 68.6% of the variation and were used as our climatic variables (hereinafter climate PC1 and PC2). PC1 was primarily related to temperature and was positively associated with variables such as mean annual temperature, minimum temperature of coldest month, mean temperature of driest quarter and mean temperature of the coldest quarter, whereas PC2 was negatively associated with precipitation variables, such as annual precipitation, precipitation of the driest month, precipitation of the driest quarter, and positively associated with precipitation seasonality.

Statistical analysis

Using the host phylogeny, we created 2 different phylogenetic generalized least-squares models to test the hypothesis that parasite prevalence is predicted by host-related parameters and climate. For each model we used parasite prevalence (proportion of infected individuals) as the response variable, one for *Parahaemoproteus*, and another for *Plasmodium*. We only considered species with 5 or more captured individuals for analysis with these models (see Supplementary Tables 3–5 and Fig. 3 for a more conservative analysis including species with 10 or more captured individuals). We used the following explanatory variables: climate PC1, climate PC2, body size, mixed-species flock participation, incubation period, migration, nest height, foraging height, forest cover and diet. All numerical variables were standardized using the scale function from R, to remove unwanted variation in the

scale among variables. Before including all variables, we tested for multicollinearity using the variance inflation factor (VIF) calculated by using the VIF function from the regclass package (James et al., 2014; Petrie, 2020). We used a conservative threshold of 2 for the values of $\text{GVIF}^{(1/2df)}$ as a sign of multicollinearity. We found no collinear predictors based on this approach, and therefore all variables were included in the analysis. We tested model convergence with the Ornstein-Uhlenbeck (OU) and Brownian motion (BM) evolutionary models using Akaike information criterion (AIC) values. We then selected the best models using an information-theoretic approach (Burnham and Anderson, 2002) with the *dredge* function in the *MuMIn* package (Barton, 2019). When w_i (weight) of the best model was below 0.80, we used model averaging in the model.avg function in the MuMIn package to calculate the model-averaged estimates, following the protocol described by Burnham et al. (2011). We used root mean square error (RMSE) to validate each model, considering RMSE closest to zero as models with a good fit (Norberg et al., 2019; Tobler et al., 2019; Snell Taylor et al., 2021). We assessed the importance of the explanatory variables by evaluating their estimates, unconditional standard errors and 95% confidence intervals (CIs) in the averaged model. Since foraging, nest height and diet have 3 different levels, we used the relevel function to change the reference level of each categorical variable to rerun the model and check for a specific pattern of statistical significance. Therefore, we only considered foraging, nest height and diet as significant if a level was different from all other levels. We plotted all significant variables using the gsplot2 (Wickham, 2016) package. All values are presented as mean \pm s.D., unless otherwise noted.

Results

Haemosporidian parasites

From a total of 3569 screened individuals, we found 1469 birds infected with haemosporidian parasites (41% overall prevalence). We found 88 different *Plasmodium* lineages and 64 *Parahaemoproteus* lineages, with *Parahaemoproteus* prevalence marginally higher (16%) than *Plasmodium* (13%).

Host life-history traits and climatic variables

We found that most of the tanager species were mixed-species flock participants (79%), non-migratory (88%), middle-forest strata nest builders (60%) and canopy foragers (52%, Fig. 1). Host main diet was well-balanced among the species, with 39% herbivores, 34% omnivores and 27% carnivores (Fig. 1; Supplementary Table 2). Average body size was 14.7 ± 3.2 cm, and incubation period was 13.2 ± 1.0 days. Most of the host species also occurred in more open habitats (Fig. 2).

Prevalence models

The best models for *Parahaemoproteus* prevalence are presented in Table 1 (RMSE = 0.81). We found higher *Parahaemoproteus* prevalence among tanager species inhabiting areas with less forest cover (Table 2; Fig. 3), and with longer incubation periods (Table 2, Fig. 4). We also found a positive relationship between *Parahaemoproteus* prevalence and incubation period in a more conservative analytical approach (Supplementary Tables 4 and 6).

The best models of *Plasmodium* prevalence are shown in Table 1 (RMSE = 0.30). Tanager species without migratory behaviour, with omnivorous or animal-derived diet, mixed-species flocking behaviour (Table 3; Fig. 5) and inhabiting areas with lower forest cover (Table 3; Fig. 6) had higher *Plasmodium*

Parasitology




Fig. 1. Summary data for categorical life-history variables mapped onto the tips of the trimmed tanager phylogeny, showing as follows: migration (0 – resident; 1 – migrant); mixed-species flocking (0 – non-participant; 1 – participant); diet (0 – plant; 1 – animal; 2 – omnivore); nest height (0 – low; 1 – middle; 2 – high) and foraging height (0 – ground; 1 – understory; 2 – canopy). The colour keys for each category of life-history variables can be seen on the right inset.

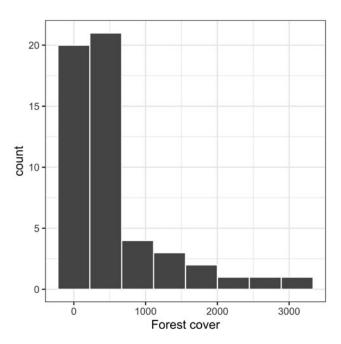


Fig. 2. Forest cover histogram multiplied by 0.0001, showing that most species inhabit more open habitats (forest cover closer to zero indicates less forest cover). Forest cover data retrieved from Global Habitat Heterogeneity – dissimilarity index (https://www.earthenv.org/texture), which contains imagery from Moderate Resolution Imaging Spectroradiometer (MODIS) with pixel values collected from satellite images.

prevalence. We found that mixed-species flock participants had a higher *Plasmodium* prevalence in a more conservative analytical approach (Supplementary Tables 4 and 6).

Discussion

Overall, we found an association between haemosporidian parasite prevalence and tanagers' life-history traits. Specifically, we found that higher *Parahaemoproteus* prevalence was associated with birds occurring in habitats with lower forest cover (more open habitats), and among birds with longer incubation periods. We also found that *Plasmodium* prevalence was more often associated with birds without migratory behaviour, mixed-species flock participation, with an omnivorous or animal-derived diet and inhabiting less-forested habitats.

We found, first, that *Parahaemoproteus* and *Plasmodium* prevalence was higher in tanager species inhabiting locations with lower forest cover (more open habitats). Habitat type may be an important predictor of haemosporidian parasite prevalence because it may affect the probability of individual birds being exposed to vectors. Haemosporidian parasite vectors are common in nature and have shown some level of host specificity (Martínez-De La Puente *et al.*, 2011*a*; Bobeva *et al.*, 2015; Tomás *et al.*, 2021) and these vectors may change their feeding preferences according to the environmental conditions (Santiago-Alarcon *et al.*, 2012). The abundance and prevalence of biting midges can vary with altitude and across and habitat types (open *vs* closed) (Möhlmann *et al.*, 2018), which may explain increased probability of infecting tanagers across our

Models	df	AICc	ΔAIC	Wi
Parahaemoproteus				
Forest cover + incubation	5	-76.7	0.00	0.160
Forest cover + incubation + climate PC1 +climate PC2	7	-74.9	1.77	0.066
Forest cover + migration + incubation	6	-74.9	1.79	0.065
Forest cover + migration + incubation + climate PC1	7	-74.2	2.45	0.047
Forest cover + body size + incubation	6	-74.1	2.59	0.044
Forest cover + mixed-species flock participation + incubation + climate PC1	7	-73.2	3.43	0.029
Forest cover + body size + incubation + climate PC1	7	-72.9	3.76	0.024
Forest cover + migration + body size + incubation	7	-72.9	3.77	0.024
Foraging height + forest cover + body size + incubation	7	-72.8	3.83	0.024
Plasmodium				
Diet + forest cover + migration + climate PC1 + climate PC2	9	-93.7	0.00	0.310
Diet + foraging height + forest cover + mixed-species flock participation + incubation + climate PC1 + climate PC2	12	-91.0	2.71	0.080
Diet + forest cover + migration + incubation + climate PC2	9	-90.9	2.79	0.077
Diet + forest cover + migration + incubation + climate PC1 + climate PC2	10	-90.8	2.94	0.071
Diet + foraging height + mixed-species flock participation + body size + climate PC2	10	-90.5	3.19	0.063
Diet + foraging height + migration + climate PC2	9	-90.0	3.76	0.047
Diet + forest cover + migration + mixed-species flock participation + body size + climate PC2	10	-89.9	3.85	0.045

Table 1. Model selection results of *Parahaemoproteus* and *Plasmodium* prevalence (response variables) and the following explanatory variables: climate PC1, climate PC2, body size, mixed-species flock participation, incubation, migration, nest height, foraging height, forest cover and diet

Variables included in each model are shown together with the models' degrees of freedom (*df*), AICc score, delta AIC and weight (*w_i*). We only show the models with AIC scores lower than 4 for *Parahaemoproteus* and *Plasmodium*. Results for all 53 sampled tanager species in total. Model comparison using OU (*Parahaemoproteus* model AIC = -62.78; *Plasmodium* model AIC = -82.78; *Plasmodium*

sampling locations. Furthermore, vectors of *Plasmodium* have been found to prefer pasture and more open areas in southeastern Brazil (Ferreira *et al.*, 2017). However, previous studies have reported contrasting results relating haemosporidian prevalence to habitat type, either showing higher parasite prevalence in open (Reinoso-Pérez *et al.*, 2016; Ferreira *et al.*, 2017) or in closed habitats (Lutz *et al.*, 2015). Our results suggest that tanager species inhabiting places with less forest cover may be more exposed and therefore have an increased likelihood of encountering vectors carrying *Parahaemoproteus* and *Plasmodium* parasites, but future studies should identify these vectors as well as how their differences may vary across habitat types.

Second, we found that tanager species with a longer incubation period had higher Parahaemoproteus prevalence; this was the opposite of what we expected. These results were reinforced by findings using more conservative models (n > 10 individuals per species) for Parahaemoproteus prevalence. A longer incubation period is believed to allow for enhanced development of the immune system (Ricklefs, 1992), with higher B-cell maturation, thus conferring better defence against infections (Ricklefs et al., 2018). However, based on our findings we hypothesize that tanager species facing higher selective pressure from Parahaemoproteus parasites may trade investing in reproduction over immunity, producing a weaker immune response to fight-off parasites. This is supported by other studies; for example, Palacios and Martin (2006) found that a longer incubation period does not enhance cellular immune response in several passerine bird species. Alternatively, longer incubation periods may increase the chances of attracting vectors of haemosporidian parasites (biting midges for Parahaemoproteus; mosquitoes for Plasmodium) to incubating adults and their nestlings (Skutch, 1945; Santiago-Alarcon et al., 2012) that may lead to more frequent or more efficient parasite infection during this period. Therefore, we also hypothesize that birds with longer incubation

periods suffer increased susceptibility to *Parahaemoproteus* vectors among individuals or may attract mosquitoes (*Plasmodium*) more often.

Third, we found that birds joining mixed-species flocks, either frequently or rarely, had higher *Plasmodium* prevalence. Mixed-species flocks are thought to benefit participants through increased foraging success or increased surveillance against potential predators (Zou *et al.*, 2018). In the Neotropics, birds often associate with mixed-species flocks after the breeding season to gain potential benefits (Kajiki *et al.*, 2018). However, like González *et al.* (2014), we show a positive relationship between flock participation and an increase in the probability of infection by *Plasmodium* parasites. This may be explained by (a) increasing visual or olfactory cues within mixed-species flocks that are in-turn associated with vector attraction (Díez-Fernández *et al.*, 2020), or (b) individual birds covering a larger spatial area within flocks resulting in an increased possibility of mosquito encounters (Van Houtan *et al.*, 2006).

Fourth, contrary to our original expectations, we found that resident tanager species had a higher *Plasmodium* prevalence compared to migratory tanager species. During migration movements, birds might be more exposed to vectors and, hence, present an increased likelihood of haemosporidian parasite infection (de Angeli Dutra *et al.*, 2021). However, non-migrating birds may become more predictably located in space and time, thus increasing their chances of encountering infected vectors yeararound. For example, migratory passerines were seldom infected with haemosporidian parasites compared to resident birds in the Dominican Republic (Soares *et al.*, 2020). Therefore, our results suggest 2 non-mutually exclusive hypotheses: (a) vectors may have a clear preference and be specialized in resident species, or (b) by encountering sedentary species more often, these species are more likely infected than migratory tanagers. However,

Table 2. Model-averaged estimates, standard errors and 95% CIs for variables
in the model using Parahaemoproteus prevalence as the response variable

Variables	Estimate	Standard error	95% CI
Intercept ^a	0.71	0.18	0.34, 1.08*
Forest cover	-0.03	0.00	-0.05, -0.01*
Incubation	0.04	0.01	0.00, 0.07*
Climate PC1	-0.02	0.02	-0.06, 0.01
Climate PC2	-0.00	0.01	-0.03, 0.03
Migration (resident)	0.02	0.03	-0.05, 0.10
Body size	0.00	0.02	-0.05, 0.05
Mixed-species flock participation	0.00	0.03	-0.07, 0.08
Foraging height (ground)	-0.05	0.06	-0.19, 0.07
Foraging height (understory)	0.03	0.05	-0.08, 0.14
Diet (omnivore)	-0.01	0.06	-0.13, 0.11
Diet (plant)	0.01	0.06	-0.11, 0.14
Nest height (low)	-0.04	0.05	-0.14, 0.05
Nest height (middle)	-0.03	0.04	-0.13, 0.05

Significant variables are marked with asterisks. Results for all 53 sampled tanager species in total.

^aReference level for the categorical variables: diet (animal), foraging height (canopy), migration (migrant), nest height (high) and mixed-species flock participation (non-participant).

because only 12% of our sampled species were migratory (mostly partially migratory), our results should be interpreted with caution; more studies are needed with a larger sample of the family Thraupidae. Furthermore, it is important to emphasize that haemosporidian prevalence, in a particular avian host species, could be an oversimplification as infection probability across individuals' hosts could still depend on other spatial and temporal

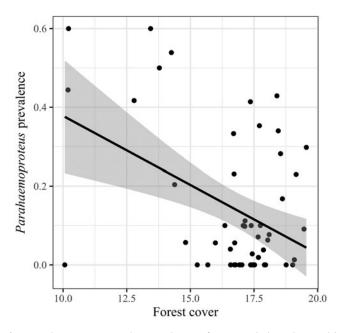


Fig. 3. *Parahaemoproteus* prevalence in relation to forest cover (in logarithmic scale) at host specimen collection locations. Points represent the observed values of *Parahaemoproteus* prevalence, and the black line is the fitted curve to the values with the standard error (shaded area).

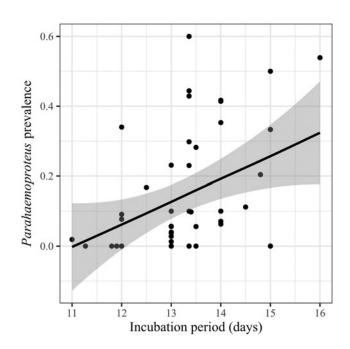


Fig. 4. *Parahaemoproteus* prevalence in relation to the incubation period (average number of days). Points represent the observed values for the model incorporating *Parahaemoproteus* prevalence, and the black line is the fitted curve to the values with the standard error (shaded area).

Variables	Estimate	Standard error	95% CI
Intercept ^a	0.39	0.20	0.00, 0.79*
Diet (omnivore) ^b	0.03	0.04	-0.05, 0.11
Diet (plant) ^b	-0.18	0.02	-0.24, -0.12*
Forest cover	-0.01	0.00	-0.02, -0.00*
Migration (resident)	-0.08	0.03	-0.16, -0.01*
Climate PC1	0.01	0.00	-0.00, 0.03
Climate PC2	-0.02	0.01	-0.04, 0.00
Foraging height (ground) ^c	0.06	0.04	-0.01, 0.15
Foraging height (understory) ^c	0.09	0.03	0.02, 0.16*
Mixed-species flock participation	0.08	0.04	0.00, 0.16*
Incubation	-0.01	0.02	-0.05, 0.03
Body size	-0.00	0.01	-0.03, 0.02
Nest height (low)	-0.03	0.07	-0.19, 0.11
Nest height (middle)	0.00	0.04	-0.09, 0.09

 Table 3. Model-averaged estimates, standard errors and 95% CIs of variables in the model using *Plasmodium* prevalence as the response variable

Significant variables are marked with an asterisk. Results are for all 53 sampled tanager species in total.

^aReference level for the categorical variables: diet (animal), foraging height (canopy), migration (migrant), nest height (high) and mixed-species flock participation (non-participant).

^bChanging the reference level to diet (omnivore): diet (plant): $-0.21 \pm 0.03 (-0.28, -0.15)$ and diet (animal): $-0.03 \pm 0.04 (-0.12, 0.05)$. Changing the reference level to diet (plant): diet (omnivore): $0.21 \pm 0.03 (0.15, 0.28)$ and diet (animal): $0.18 \pm 0.02 (0.13, 0.24)$.

^cChanging the reference level to foraging height (ground): foraging height (understory): 0.01 ± 0.05 (-0.09, 0.11) and foraging height (canopy): -0.08 ± 0.04 (-0.16, 0.00). Changing the reference level to foraging height (understory): foraging height (ground): -0.03 ± 0.05 (-0.14, 0.08) and foraging height (canopy): -0.08 ± 0.04 (-0.18, 0.00).

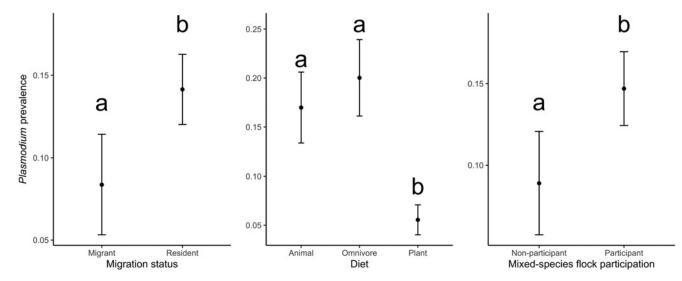


Fig. 5. Observed values of *Plasmodium* prevalence in relation to migration status (left) and diet (middle) and mixed-species flock participation (right). Letters indicate statistical difference in prevalence among hosts with different levels of migration status, diet and mixed-species flock participation, meaning that tanager species that migrate, have a plant-derived diet, and do not join mixed-species flocks have lower *Plasmodium* prevalence in comparison with tanager species that are resident, an omnivorous or animal-derived diet, and participate in mixed-species flocks, respectively.

variables not measured here (e.g. water body availability, bird breeding season), as well as individual development.

Finally, we found that omnivores and tanager species with a more animal-derived diet have a higher *Plasmodium* prevalence compared to those species feeding solely on plant materials. Feeding behaviour is crucial for bird survival, but costs may incur if foraging increases chances of encountering predators (Kelleher *et al.*, 2021), or vectors of haemosporidian parasites (Fecchio *et al.*, 2022). In fact, our results suggest that birds seeking insects (animal-derived diets and omnivores) may face more encounters with infected vectors with haemosporidian parasites (Ribeiro *et al.*, 2005). Furthermore, our results may also indicate that birds with a plant-derived diet have decreased infection chances simply because they have fewer encounters with insects considering that this is not their main feeding resource.

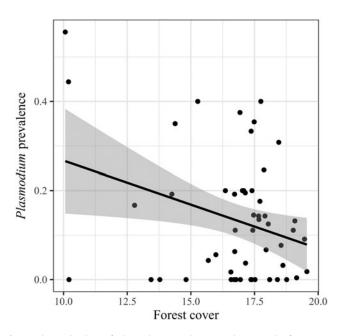


Fig. 6. Observed values of *Plasmodium* prevalence in relation to the forest cover. Points represent the values by the model of *Plasmodium* prevalence in relation to forest cover, and the black line is the fitted curve to the values with the standard error (shaded area).

In summary, we found patterns of infection prevalence suggesting that parasitism by haemosporidians is related to a variety of tanager life-history traits. These findings for the host family Thraupidae highlight the difficulty in determining what factors affect parasite prevalence in birds. We suggest 2 non-mutually exclusive approaches to further clarify these relationships and to reveal whether reduced immune response and/or variability in exposure to vectors influences the infection susceptibility of hosts: (1) determining haemosporidian parasite prevalence within relevant vector species in relation to the habitats of avian hosts, and (2) analysing energy trade-offs between immunity and incubation period.

Supplementary material. The supplementary material for this article can be found at https://doi.org/10.1017/S0031182022001469.

Data availability. The authors comply with data availability criterion. Data used in this paper were provided along with R scripts and all datasets used for our analysis.

Acknowledgements. We thank countless ornithologists and field assistants who helped collect the blood samples used in this study. The curators and collections managers from the following museums loaned new samples used in this study: Academy of Natural Sciences of Drexel University and Yale Peabody Museum of Natural History. Also, we thank Dr Regina Macedo from Universidade de Brasília, Brasília, DF, Brazil, and Dr Diego Gill from the Spanish National Research Council for their support to R. D. A. and G. T.-P. Finally, G. T.-P. thanks Daniela de Angeli Dutra for all the help during lab analysis.

Author contributions. V. A. P. and L. T. M. designed research. V. A. P. performed the research, analysed the data and wrote the manuscript. All authors have provided data, and contributed to data analysis, writing and reviewing the manuscript.

Financial support. We acknowledge the governmental agencies that provided all permits necessary for collection and exportation of tissue samples. This study was funded in part by the U.S. National Science Foundation (DEB-1503804) to J. D. W. V. A. P. acknowledges Coordenação de Aperfeiçoamento de Pessoal de Nível Superior (CAPES) for the scholarship provided during the study. K. D.-C. and E. M. B. are grateful for a fellowship from Conselho Nacional de Ciência e Tecnologia (CNPq). R. E. R. is grateful for generous support from the U.S. National Science Foundation and the National Geographic Society.

Conflict of interest. The authors declare no conflicts of interest.

Ethical standards. All fieldwork was legally permitted in the above countries and was also approved by relevant Institutional Animal Care and Use Committees. Molecular protocols, primers used and PCR protocols, can be found in Bell *et al.* (2015), Lacorte *et al.* (2013), Latta and Ricklefs (2010), Lopes *et al.* (2020), Rodrigues *et al.* (2020), Svensson-Coelho *et al.* (2014), Soares *et al.* (2016, 2020) and Penha *et al.* (2020); Supplementary Tables 1, 2 and Fig. 1.

References

- Anjos CC, Chagas CRF, Fecchio A, Schunck F, Costa-Nascimento MJ, Monteiro EF, Mathias BS, Bell JA, Guimarães LO, Comiche KJM, Valkiūnas G and Kirchgatter K (2021) Avian malaria and related parasites from resident and migratory birds in the Brazilian Atlantic forest, with description of a new *Haemoproteus* species. *Pathogens* 10, 1–21.
- Atkinson CT and Samuel MD (2010) Avian malaria *Plasmodium relictum* in native Hawaiian forest birds: epizootiology and demographic impacts on àapapane *Himatione sanguinea*. *Journal of Avian Biology* **41**, 357–366.
- Barton K (2019) MuMIn: multi-model inference. R package version 1.43.15. In *MuMIn*.
- Beier C, Repenning M, Da Silveira Pereira M, Pereira A and Fontana CS (2017) Cooperative breeding and demography of yellow cardinal *Gubernatrix cristata* in Brazil. *Revista Brasileira de Ornitologia* 25, 12–19.
- Bell JA, Weckstein JD, Fecchio A and Tkach VV (2015) A new real-time PCR protocol for detection of avian haemosporidians. *Parasites & Vectors* 8, 383–391. https://doi.org/10.1186/s13071-015-0993-0
- Bensch S, Hellgren O and Pérez-Tris J (2009) MalAvi: a public database of malaria parasites and related haemosporidians in avian hosts based on mitochondrial cytochrome b lineages. *Molecular Ecology Resources* 9, 1353–1358.
- Bobeva A, Zehtindjiev P, Ilieva M, Dimitrov D, Mathis A and Bensch S (2015) Host preferences of ornithophilic biting midges of the genus *Culicoides* in the eastern Balkans. *Medical and Veterinary Entomology* **29**, 290–296.
- Borner J, Pick C, Thiede J, Kolawole OM, Kingsley MT, Schulze J, Cottontail VM, Wellinghausen N, Schmidt-Chanasit J, Bruchhaus I and Burmester T (2016) Phylogeny of haemosporidian blood parasites revealed by a multi-gene approach. *Molecular Phylogenetics and Evolution* 94, 221–231.
- **Braga ÉM, Silveira P, Belo NO and Valkiūnas G** (2011) Recent advances in the study of avian malaria: an overview with an emphasis on the distribution of *Plasmodium* spp in Brazil. *Memorias do Instituto Oswaldo Cruz* **106**, 3–11.
- Burnham KP and Anderson DR (2002) Model Selection and Inference: A Practical Information-Theoretic Approach, 2nd Edn. New York: Springer. doi: 10.2307/3803117
- Burnham KP, Anderson DR and Huyvaert KP (2011) AIC model selection and multimodel inference in behavioral ecology: some background, observations, and comparisons. *Behavioral Ecology and Sociobiology* 65, 23–35.
- Burns KJ, Shultz AJ, Title PO, Mason NA, Barker FK, Klicka J, Lanyon SM and Lovette IJ (2014) Phylogenetics and diversification of tanagers (Passeriformes: Thraupidae), the largest radiation of Neotropical songbirds. *Molecular Phylogenetics and Evolution* 75, 41–77.
- Burns KJ, Unitt P and Mason NA (2016) A genus-level classification of the family Thraupidae (class Aves: order Passeriformes). Zootaxa 4088, 329–354.
- Canard EF, Mouquet N, Mouillot D, Stanko M, Miklisova D and Gravel D (2015) Empirical evaluation of neutral interactions in host-parasite networks. *The American Naturalist* 183, 468–479.
- Ciloglu A, Ergen AG, Inci A, Dik B, Duzlu O, Onder Z, Yetismis G, Bensch S, Valkiūnas G and Yildirim A (2020) Prevalence and genetic diversity of avian haemosporidian parasites at an intersection point of bird migration routes: Sultan Marshes National Park, Turkey. Acta Tropica 210, 1–11. doi: 10.1016/j.actatropica.2020.105465
- Clark NJ (2018) Phylogenetic uniqueness, not latitude, explains the diversity of avian blood parasite communities worldwide. *Global Ecology and Biogeography* 27, 744–755.
- Clark NJ and Clegg SM (2017) Integrating phylogenetic and ecological distances reveals new insights into parasite host specificity. *Molecular Ecology* 26, 3074–3086.
- Clark NJ, Clegg SM, Sam K, Goulding W, Koane B and Wells K (2018) Climate, host phylogeny and the connectivity of host communities govern regional parasite assembly. *Diversity and Distributions* 24, 13–23.

- Clark NJ, Drovetski SV and Voelker G (2020) Robust geographical determinants of infection prevalence and a contrasting latitudinal diversity gradient for haemosporidian parasites in Western Palearctic birds. *Molecular Ecology* 29, 3131–3143.
- de Angeli Dutra D, Fecchio A, Martins Braga É and Poulin R (2021) Migratory birds have higher prevalence and richness of avian haemosporidian parasites than residents. *International Journal for Parasitology* **51**, 877–882.
- Delhaye J, Glaizot O and Christe P (2018) The effect of dietary antioxidant supplementation in a vertebrate host on the infection dynamics and transmission of avian malaria to the vector. *Parasitology Research* **117**, 2043–2052.
- Díez-Fernández A, Martínez-de la Puente J, Gangoso L, López P, Soriguer R, Martín J and Figuerola J (2020) Mosquitoes are attracted by the odour of *Plasmodium*-infected birds. *International Journal for Parasitology* 50, 569–575.
- Ellis VA, Medeiros MCI, Collins MD, Sari EHR, Coffey ED, Dickerson RC, Lugarini C, Stratford JA, Henry DR, Merrill L, Matthews AE, Hanson AA, Roberts JR, Joyce M, Kunkel MR and Ricklefs RE (2017) Prevalence of avian haemosporidian parasites is positively related to the abundance of host species at multiple sites within a region. *Parasitology Research* 116, 73–80.
- Ellis VA, Fecchio A and Ricklefs RE (2021) Haemosporidian parasites of Neotropical birds: causes and consequences of infection. *Auk* 137, 1–16. doi: 10.1093/auk/ukaa055
- Fecchio A, Lima MR, Silveira P, Braga ÉM and Marini MÂ (2011) High prevalence of blood parasites in social birds from a Neotropical savanna in Brazil. *Emu* 111, 132–138.
- Fecchio A, Lima MR, Svensson-Coelho M, Marini MÂ and Ricklefs RE (2013) Structure and organization of an avian haemosporidian assemblage in a Neotropical savanna in Brazil. *Parasitology* **140**, 181–192.
- Fecchio A, Bell JA, Pinheiro RBP, Cueto VR, Gorosito CA, Lutz HL, Gaiotti MG, Paiva LV, França LF, Toledo-Lima G, Tolentino M, Pinho JB, Tkach VV, Fontana CS, Grande JM, Santillán MA, Caparroz R, Roos AL, Bessa R, Nogueira W, Moura T, Nolasco EC, Comiche KJM, Kirchgartter K, Guimarães LO, Dispoto JH, Marini MA, Weckstein JD, Batata-Filho H and Collins MD (2019*a*) Avian host composition, local speciation and dispersal drive the regional assembly of avian malaria parasites in South American birds. *Molecular Ecology* 28, 2681–2693.
- Fecchio A, Collins MD, Bell JA, García-Trejo EA, Sánchez-González LA, Dispoto JH, Rice NH and Weckstein JD (2019b) Bird tissues from museum collections are reliable for assessing avian haemosporidian diversity. Journal of Parasitology 105, 446–453.
- Fecchio A, Ribeiro RM, Ferreira FC, de Angeli Dutra D, Tolesano-Pascoli G, Alquezar RD, Khan AU, Pichorim M, Moreira PA, Costa-Nascimento MJ, Monteiro EF, Mathias BS, Guimarães LO, Simões RF, Braga ÉM, Kirchgatter K and Dias RI (2021) Higher infection probability of haemosporidian parasites in blue-black grassquits (Volatinia jacarina) inhabiting native vegetation across Brazil. Parasitology International 80, 102204.
- Fecchio A, Dias RI, Ferreira TV, Reyes AO, Dispoto JH, Weckstein JD, Bell JA, Tkach VV and Pinho JB (2022) Host foraging behavior and nest type influence prevalence of avian haemosporidian parasites in the Pantanal. *Parasitology Research* 121, 1407–1417.
- Ferreira FC, Rodrigues RA, Ellis VA, Leite LO, Borges MAZ and Braga EM (2017) Habitat modification and seasonality influence avian haemosporidian parasite distributions in southeastern Brazil. PLoS ONE 12, 1–18.
- Fick SE and Hijmans RJ (2017) WorldClim 2: new 1-km spatial resolution climate surfaces for global land areas. *International Journal of Climatology* 37, 4302–4315.
- Galen SC, Borner J, Martinsen ES, Schaer J, Austin CC, West J, Perkins SL and Galen SC (2018) The polyphyly of *Plasmodium*: comprehensive phylogenetic analyses of the malaria parasites (order Haemosporida) reveal widespread taxonomic conflict. *Royal Society Open Science* 5, 1–16.
- Garvin MC and Greiner EC (2003) Ecology of Culicoides (Diptera: Ceratopogonidae) in southcentral Florida and experimental Culicoides vectors of the avian hematozoan Haemoproteus danilewskyi Kruse. Journal of Wildlife Diseases 39, 170–178.
- Gehman A-LM, Hall RJ and Byers JE (2018) Host and parasite thermal ecology jointly determine the effect of climate warming on epidemic dynamics. *PNAS* 115, 744–749. doi: 10.1073/pnas.1705067115
- González AD, Matta NE, Ellis VA, Miller ET, Ricklefs RE and Gutiérrez HR (2014) Mixed species flock, nest height, and elevation partially explain avian

haemoparasite prevalence in Colombia. PLoS ONE 9, 1-9. doi: 10.1371/journal.pone.0100695

- Hall TA (1999) BioEdit: a user-friendly biological sequence alignment editor and analysis program for Windows 95/98/NT. Nucleic Acids Symposium Series 41, 95–98.
- Hijmans RJ (2021) Raster: Geographic Data Analysis and Modeling. R Package Version 2.4-15. http://CRAN.R-project.org/package=raster
- Himmel T, Harl J, Matt J and Weissenböck H (2021) A citizen science-based survey of avian mortality focusing on haemosporidian infections in wild passerine birds. *Malaria Journal* 20, 1–13.
- Hõrak P, Ots I, Vellau H, Spottiswoode C and Møller AP (2001) Carotenoid-based plumage coloration reflects hemoparasite infection and local survival in breeding great tits. *Oecologia* 126, 166–173.
- **Ibañez-Justicia A and Cianci D** (2015) Modelling the spatial distribution of the nuisance mosquito species *Anopheles plumbeus* (Diptera: Culicidae) in the Netherlands. *Parasites & Vectors* **8**, 1–9.
- **Illera JC, López G, García-Padilla L and Moreno Á** (2017) Factors governing the prevalence and richness of avian haemosporidian communities within and between temperate mountains. *PLoS ONE* **12**, 1–22.
- Isaksson C, Sepil I, Baramidze V and Sheldon BC (2013) Explaining variance of avian malaria infection in the wild: the importance of host density, habitat, individual life-history and oxidative stress. *BMC Ecology* 13, 1–11. doi: 10.1186/1472-6785-13-15
- James G, Witten D, Hastie T and Tibshirani R (2014) An introduction to statistical learning: with applications in R. 426.
- Jetz W, Thomas GH, Joy JB, Hartmann K and Mooers AO (2012) The global diversity of birds in space and time. *Nature* **491**, 444–448.
- Jia T, Huang X, Valkiunas G, Yang M, Zheng C, Pu T, Zhang Y, Dong L, Suo X and Zhang C (2018) Malaria parasites and related haemosporidians cause mortality in cranes: a study on the parasites diversity, prevalence and distribution in Beijing Zoo. *Malaria Journal* 17, 1–11.
- Kajiki LN, Montaño-Centellas F, Mangini G, Colorado GJZ and Fanjul ME (2018) Ecology of mixed-species flocks of birds across gradients in the Neotropics. *Revista Brasileira de Ornitologia* 26, 82–89.
- Kelleher V, Hunnick L and Sheriff MJ (2021) Risk-induced foraging behavior in a free-living small mammal depends on the interactive effects of habitat, refuge availability, and predator type. *Frontiers in Ecology and Evolution* 9, 1–9. doi: 10.3389/fevo.2021.718887
- Lacorte GA, Félix GMF, Pinheiro RRB, Chaves AV, Neto GA, Neves FS, Leite LO, Santos FR and Braga EM (2013) Exploring the diversity and distribution of Neotropical avian malaria parasites – a molecular survey from southeast Brazil. *PLoS ONE* 8, 1–9.
- Laporta GZ, Ramos DG, Ribeiro MC and Sallum MAM (2011) Habitat suitability of Anopheles vector species and association with human malaria in the Atlantic forest in south-eastern Brazil. *Memorias do Instituto Oswaldo Cruz* 106, 239–245.
- Latta SC and Ricklefs RE (2010) Prevalence patterns of avian Haemosporida on Hispaniola. *Journal of Avian Biology* 41, 25–33.
- Lima-Rezende CA and Caparroz R (2016) Sexual dimorphism in a cooperative breeding Thraupid (white-banded tanager, *Neothraupis fasciata*): the relevance of the black mask. *Ornitología Neotropical* 27, 275–287.
- Loiseau C, Harrigan RJ, Robert A, Bowie RCK, Thomassen HA, Smith TB and Sehgal RNM (2011) Host and habitat specialization of avian malaria in Africa. *Molecular Ecology* **21**, 431–441.
- Lopes VL, Costa FV, Rodrigues RA, Braga M, Pichorim M and Moreira PA (2020) High fidelity defines the temporal consistency of host–parasite interactions in a tropical coastal ecosystem. *Scientific Reports* **10**, 1–10.
- Lutz HL, Hochachka WM, Engel JI, Bell JA, Tkach VV, Bates JM, Hackett SJ and Weckstein JD (2015) Parasite prevalence corresponds to host life history in a diverse assemblage of Afrotropical birds and haemosporidian parasites. *PLoS ONE* 10, 1–24.
- Macedo RH, Manica L and Dias RI (2012) Conspicuous sexual signals in a socially monogamous passerine: the case of Neotropical blue-black grassquits. *Journal of Ornithology* 153, 15–22.
- Manica LT and Marini MÂ (2012) Helpers at the nest of white-banded tanager *Neothraupis fasciata* benefit male breeders but do not increase reproductive success. *Journal of Ornithology* 153, 149–159.
- Martinsen ES, Perkins SL and Schall JJ (2008) A three-genome phylogeny of malaria parasites (*Plasmodium* and closely related genera): evolution of lifehistory traits and host switches. *Molecular Phylogenetics and Evolution* 47, 261–273.
- Martínez-De La Puente J, Martínez J, Rivero-De Aguilar J, Herrero J and Merino S (2011a) On the specificity of avian blood parasites: revealing

specific and generalist relationships between haemosporidians and biting midges. *Molecular Ecology* **20**, 3275–3287.

- Matthews AE, Ellis VA, Hanson AA, Roberts JR, Ricklefs RE and Collins MD (2016) Avian haemosporidian prevalence and its relationship to host life histories in eastern Tennessee. *Journal of Ornithology* **157**, 533–548.
- Medeiros MCI, Hamer GL and Ricklefs RE (2013) Host compatibility rather than vector-host-encounter rate determines the host range of avian *Plasmodium* parasites. *Proceedings of the Royal Society B: Biological Sciences* 280, 20122947.
- Möhlmann TWR, Wennergren U, Tälle M, Favia G, Damiani C, Bracchetti L, Takken W and Koenraadt CJM (2018) Community analysis of the abundance and diversity of biting midge species (Diptera: Ceratopogonidae) in three European countries at different latitudes. *Parasites & Vectors* 11, 1–11.
- Moller AP and Erritzøe J (1998) Host immune defence and migration in birds. Evolutionary Ecology 12, 945–953.
- Nogueira DM, Pope LC, Burke T and Alves MAS (2014) Genetic differentiation over a short water barrier in the Brazilian tanager, *Ramphocelus bresilius* (Passeriformes: Thraupidae) an endemic species of the Atlantic forest, Brazil. *Conservation Genetics* **15**, 1151–1162.
- Norberg A, Abrego N, Blanchet FG, Adler FR, Anderson BJ, Anttila J, Araújo MB, Dallas T, Dunson D, Elith J, Foster SD, Fox R, Franklin J, Godsoe W, Guisan A, O'Hara B, Hill NA, Holt RD, Hui FKC, Husby M, Kålås JA, Lehikoinen A, Luoto M, Mod HK, Newell G, Renner I, Roslin T, Soininen J, Thuiller W, Vanhatalo J, Warton D, White M, Zimmermann NE, Gravel D and Ovaskainen O (2019) A comprehensive evaluation of predictive performance of 33 species distribution models at species and community levels. *Ecological Monographs* 89, 1–24. doi: 10.1002/ecm.1370
- **Olson VA and Owens IPF** (2005) Interspecific variation in the use of carotenoid-based coloration in birds: diet, life history and phylogeny. *Journal of Evolutionary Biology* **18**, 1534–1546.
- Palacios MG and Martin TE (2006) Incubation period and immune function: a comparative field study among coexisting birds. Oecologia 146, 505–512.
- Paradis E, Claude J and Strimmer K (2004) APE: analyses of phylogenetics and evolution in R language. *Bioinformatics* 20, 289–290.
- Parker III TA, Stotz DF and Fitzpatrick JW (1996) Ecological and distributional databases. In Stotz DF, Fitzpatrick JW, Parker III TA and Moskovits DK (eds), *Neotropical Birds: Ecology and Conservation*. Chicago: University of Chicago Press, pp. 113–436.
- Penha VAS, Rodrigues R, Quaglia AI, Hoepers PG, Del-Claro K and Soares L (2020) Plumage coloration predicts haemosporidian infection occurrence in birds. *Ardea* 108, 1–10.
- Perkins SL (2014) Malaria's many mates: past, present, and future of the systematics of the order Haemosporida. *Journal of Parasitology* 100, 11–25.
- Permin A and Juhl J (2002) The development of *Plasmodium gallinaceum* infections in chickens following single infections with three different dose levels. *Veterinary Parasitology* 105, 1–10.
- **Petrie A** (2020) regclass: tools for an introductory class in regression and modeling. R package version 1.6.
- Reinoso-Pérez MT, Canales-Delgadillo JC, Chapa-Vargas L and Riego-Ruiz L (2016) Haemosporidian parasite prevalence, parasitemia, and diversity in three resident bird species at a shrubland dominated landscape of the Mexican highland plateau. *Parasites & Vectors* 9, 1–12.
- Ribeiro SF, Sebaio F, Branquinho FCS, Marini MA, Vago AR and Braga EM (2005) Avian malaria in Brazilian passerine birds: parasitism detected by nested PCR using DNA from stained blood smears. *Parasitology* 130, 261–267.
- Ricklefs RE (1992) Embryonic development period and the prevalence of avian blood parasites. Proceedings of the National Academy of Sciences of the United States of America 89, 4722–4725.
- Ricklefs RE, Swanson BL, Fallon SM, Martínez-Abraín A, Scheuerlein A, Gray J and Latta SC (2005) Community relationships of avian malaria parasites in southern Missouri. *Ecological Monographs* 75, 543–559.
- Ricklefs RE, Ellis VA, Medeiros MC and Svensson-Coelho M (2018) Duration of embryo development and the prevalence of haematozoan blood parasites in birds. *Auk* 135, 276–283.
- Rodrigues RA, Massara RL, Bailey LL, Pichorim M, Moreira PA and Braga ÉM (2020) Using a multistate occupancy approach to determine molecular diagnostic accuracy and factors affecting avian haemosporidian infections. *Scientific Reports* 10, 1–10.
- Rodrigues RA, Felix GMF, Pichorim M, Moreira PA and Braga EM (2021)
 Host migration and environmental temperature influence avian haemosporidians prevalence: a molecular survey in a Brazilian Atlantic rainforest. *PeerJ* 9, 1–21. doi: 10.7717/peerj.11555

- Santiago-Alarcon D, Palinauskas V and Schaefer HM (2012) Diptera vectors of avian haemosporidian parasites: untangling parasite life cycles and their taxonomy. *Biological Reviews* 87, 928–964.
- Sebaio F, Braga ÉM, Branquinho F, Fecchio A and Marini MÂ (2012) Blood parasites in passerine birds from the Brazilian Atlantic forest. *Revista Brasileira de Parasitologia Veterinaria* **21**, 7–15.
- Sehgal RNM, Buermann W, Harrigan RJ, Bonneaud C, Loiseau C, Chasar A, Sepil I, Valkiunas G, Iezhova T, Saatchi S and Smith TB (2011) Spatially explicit predictions of blood parasites in a widely distributed African rainforest bird. Proceedings of the Royal Society B: Biological Sciences 278, 1025–1033.
- Shultz AJ and Burns KJ (2017) The role of sexual and natural selection in shaping patterns of sexual dichromatism in the largest family of songbirds (Aves: Thraupidae). *Evolution* **71**, 1061–1074.
- Skutch AF (1945) Incubation and nestling periods of central American birds. *Auk* 62, 8–37.
- Slowinski SP, Fudickar AM, Hughes AM, Mettler RD, Gorbatenko OV, Spellman GM, Ketterson ED and Atwell JW (2018) Sedentary songbirds maintain higher prevalence of haemosporidian parasite infections than migratory conspecifics during seasonal sympatry. PLoS ONE 13, 1–18.
- Snell Taylor S, di Cecco G and Hurlbert AH (2021) Using temporal occupancy to predict avian species distributions. *Diversity and Distributions* 27, 1477–1488.
- Soares L, Escudero G, Penha VAS and Ricklefs RE (2016) Low prevalence of haemosporidian parasites in shorebirds. Ardea 104, 129–141.
- Soares L, Latta SC and Ricklefs RE (2020) Neotropical migratory and resident birds occurring in sympatry during winter have distinct haemosporidian parasite assemblages. *Journal of Biogeography* 47, 748–759.
- Somenzari M, do Amaral PP, Cueto VR, de Guaraldo AC, Jahn AE, Lima DM, Lima PC, Lugarini C, Machado CG, Martinez J, do Nascimento JLX, Pacheco JF, Paludo D, Prestes NP, Serafini PP, Silveira LF, de Sousa AEBA, de Sousa NA, de Souza MA, Telino-Júnior WR and Whitney BM (2018) An overview of migratory birds in Brazil. doi: 10.11606/1807-0205/2018.58.03
- Svensson-Coelho M, Ellis VA, Loiselle BA, Blake JG and Ricklefs RE (2014) Reciprocal specialization in multihost malaria parasite communities of birds: a temperate-tropical comparison. *The American Naturalist* 184, 624–635.
- Svensson-Coelho M, Loiselle BA, Blake JG and Ricklefs RE (2016) Resource predictability and specialization in avian malaria parasites. *Molecular Ecology* 25, 4377–4391.

- Swanson DA and Adler PH (2010) Vertical distribution of haematophagous Diptera in temperate forests of the southeastern U.S.A. *Medical and Veterinary Entomology* 24, 182–188.
- Swanson DA, Adler PH and Malmqvist B (2012) Spatial stratification of host-seeking Diptera in boreal forests of Northern Europe. *Medical and Veterinary Entomology* 26, 56–62.
- Tchoumbou MA, Mayi MPA, Malange ENF, Foncha FD, Kowo C, Fru-cho J, Tchuinkam T, Awah-Ndukum J, Dorazio R, Nota Anong D, Cornel AJ and Sehgal RNM (2020) Effect of deforestation on prevalence of avian haemosporidian parasites and mosquito abundance in a tropical rainforest of Cameroon. *International Journal for Parasitology* 50, 63–73.
- Tobler MW, Kéry M, Hui FKC, Guillera-Arroita G, Knaus P and Sattler T (2019) Joint species distribution models with species correlations and imperfect detection. *Ecology* **100**, 1–14. doi: 10.1002/ecy.2754
- Tomás A, Pereira da Fonseca I, Valkenburg T and Rebelo MT (2021) Louse flies in Azorean and mainland populations of four Passeriformes species: a new perspective to parasite island syndromes. *International Journal for Parasitology: Parasites and Wildlife* 14, 33–40.
- Tuanmu MN and Jetz W (2015) A global, remote sensing-based characterization of terrestrial habitat heterogeneity for biodiversity and ecosystem modelling. *Global Ecology and Biogeography* 24, 1329–1339.
- Turcotte A, Bélisle M, Pelletier F and Garant D (2018) Environmental determinants of haemosporidian parasite prevalence in a declining population of tree swallows. *Parasitology* 145, 961–970.
- Valkiūnas G (2005) Avian Malaria Parasites and Other Haemosporidia. New York: CRC Press.
- Van Houtan KS, Pimm SL, Bierregaard Jr RO, Lovejoy TE and Stouffer PC (2006) Local extinctions in flocking birds in Amazonian forest fragments. *Evolutionary Ecology Research* **8**, 129–148.
- Wickham H (2016) ggplot2: Elegant Graphics for Data Analysis (Use R). New York: Springer-Verlag. https://ggplot2.tidyverse.org.
- Winkler DW, Billerman SM and Lovette IJ (2020) Tanagers and Allies (Thraupidae), version 1.0. In Billerman SM, Keeney BK, Rodewald PG and Schulenberg TS (eds), *Birds of the World*. Ithaca, NY: Cornell Lab of Ornithology. https://doi.org/10.2173/bow.thraup2.01
- Zou F, Jones H, Colorado GJZ, Jiang D, Lee TM, Martínez A, Sieving K, Zhang M, Zhang Q and Goodale E (2018) The conservation implications of mixed-species flocking in terrestrial birds, a globally-distributed species interaction network. *Biological Conservation* 224, 267–276.