618



J. Fluid Mech. (2017), vol. 813, pp. 618–646. © Cambridge University Press 2017

This is an Open Access article, distributed under the terms of the Creative Commons Attribution licence (http://creativecommons.org/licenses/by/4.0/), which permits unrestricted re-use, distribution, and reproduction in any medium, provided the original work is properly cited. doi:10.1017/jfm.2016.837

Exact solutions for hydrodynamic interactions of two squirming spheres

Dario Papavassiliou¹,† and Gareth P. Alexander¹

¹Department of Physics and Centre for Complexity Science, University of Warwick, Gibbet Hill Road, Coventry CV4 7AL, UK

(Received 22 February 2016; revised 7 December 2016; accepted 7 December 2016; first published online 20 January 2017)

We provide exact solutions of the Stokes equations for a squirming sphere close to a no-slip surface, both planar and spherical, and for the interactions between two squirmers, in three dimensions. These allow the hydrodynamic interactions of swimming microscopic organisms with confining boundaries, or with each other, to be determined for arbitrary separation and, in particular, in the close proximity regime where approximate methods based on point-singularity descriptions cease to be valid. We give a detailed description of the circular motion of an arbitrary squirmer moving parallel to a no-slip spherical boundary or flat free surface at close separation, finding that the circling generically has opposite sense at free surfaces and at solid boundaries. While the asymptotic interaction is symmetric under head-tail reversal of the swimmer, in the near field, microscopic structure can result in significant asymmetry. We also find the translational velocity towards the surface for a simple model with only the lowest two squirming modes. By comparing these to asymptotic approximations of the interaction we find that the transition from near- to far-field behaviour occurs at a separation of approximately two swimmer diameters. These solutions are for the rotational velocity about the wall normal, or common diameter of two spheres, and the translational speed along that same direction, and are obtained using the Lorentz reciprocal theorem for Stokes flows in conjunction with known solutions for the conjugate Stokes drag problems, the derivations of which are demonstrated here for completeness. The analogous motions in the perpendicular directions, i.e. parallel to the wall, currently cannot be calculated exactly since the relevant Stokes drag solutions needed for the reciprocal theorem are not available.

Key words: biological fluid dynamics, low-Reynolds-number flows, micro-organism dynamics

1. Introduction

Swimming microorganisms do not live in an infinite, unbounded fluid domain, but instead inhabit complex geometries confined by fluid interfaces and solid boundaries, and populated by other organisms and passive particles. Much, if not most, of the rich variety of behaviour that is seen (Lauga & Powers 2009; Marchetti *et al.* 2013) cannot be explained outside of the context of confinement. The most basic interaction

is of a single swimmer with a boundary or object; even in such cases we see striking behaviour, such as the 'waltzing' of a pair of Volvox colonies (Drescher et al. 2009). Flagellated bacteria such as Escherichia coli and Vibrio alginolyticus are known to trace out circles (Berg 2000; DiLuzio 2005; Magariyama et al. 2005) near solid boundaries and, remarkably, if the boundary is replaced by a free surface the direction of rotation changes (Lauga et al. 2006; Di Leonardo et al. 2011). An important effect is the attraction of swimmers to boundaries, noted by Rothschild (1963) for bull spermatozoa but subsequently also seen in bacteria (Frymier et al. 1995; Berke et al. 2008), which is thought to contribute to the navigation of sperm cells in the female reproductive system (Denissenko et al. 2012) and plays a fundamental role in biofilm formation at surfaces (O'Toole, Kaplan & Kolter 2000). Swimmers adhere to surfaces due to strong lubrication forces, causing catalytic self-propelled rods to orbit colloidal spheres (Takagi et al. 2014) and the microalga Chlamydomonas reinhardtii to orbit cylindrical posts until flagellar beating detaches it (Contino et al. 2015). As the number of interacting components increases so does the complexity of the behaviour, resulting in the phase behaviours seen in dense suspensions of bacteria, including long-range orientational order (Cisneros et al. 2011), and the formation of large-scale turbulent structures (Dombrowski et al. 2004; Dunkel et al. 2013) and stable spiral vortices (Wioland et al. 2013). The latter can only occur in confinement. An understanding of these phenomena is important for the design of microfluidic systems, such as devices to direct swimmers (Denissenko et al. 2012) and harness them for mass transport (Weibel et al. 2005; Koumakis et al. 2013) and to extract mechanical work from their activity (Di Leonardo et al. 2010); and to construct biomimetic artificial swimmers (Dreyfus et al. 2005; Golestanian, Liverpool & Adjari 2005; Paxton, Sen & Mallouk 2005; Howse et al. 2007) which may fulfil a number of nanotechnological and medical roles.

The interaction of swimming microorganisms with each other and their environment is a complex combination of several factors, including biology, such as the taxis which allows them to move in search of food and tolerable living conditions and to aggregate and form patterns through chemical signalling and quorum sensing (Pedley & Kessler 1992; Cates *et al.* 2010); and hydrodynamics and physical contact. It has been shown that the scattering of swimmers from planes (Kantsler *et al.* 2013) and posts (Contino *et al.* 2015) arises from physical contact of the flagella with the surface, so that hydrodynamics is not the dominant contributor to the phenomena in these cases. Nonetheless, the fact that there is physical contact with the surface emphasises that any hydrodynamic effects have to be considered in this contact regime. Other cases are less clear-cut; for instance, the typical density profile of a suspension of swimmers close to a wall has been reproduced both by considering hydrodynamics (Berke *et al.* 2008) and Brownian motion combined with collisions (Li & Tang 2009).

The importance of hydrodynamics to the interactions of swimmers means exact solutions to the Stokes equations are desirable. In the case of a single swimmer in an unbounded domain several such solutions exist, notably for the motion of a single axisymmetric squirmer (Lighthill 1952; Blake 1971b), later generalised to non-axisymmetric slip velocities (Pak & Lauga 2014), and for the motion of a 'treadmilling' spheroidal (Leshansky et al. 2007) or toroidal swimmers (Taylor 1952; Purcell 1977; Leshansky & Kenneth 2008), as well as a two-dimensional analogue for a squirming cylinder (Blake 1971a) or waving sheet (Taylor 1951). The squirmer solutions have been used to find the advection of tracer particles due to a squirmer (Pushkin, Shum & Yeomans 2013). Dropping instead to two dimensions,

a number of additional solutions in confinement become available using conformal mapping techniques, such as the motion of an active cylinder near a planar or concave boundary (Crowdy 2011, 2013; Papavassiliou & Alexander 2015) or under a free surface (Crowdy et al. 2011). However, in three dimensions, hydrodynamic interactions have only been calculated by approximate methods. For instance, Ishikawa, Simmonds & Pedley (2006) find the far-field interactions between two squirmers by considering multipole expansions of stresslets, and the near-contact interactions using lubrication theory. In many cases point-singularity methods are valuable. The image systems calculated by Blake & Chwang (1974) allow the interaction with walls to be found (Zargar, Najafi & Miri 2009; Spagnolie & Lauga 2012), recovering the experimentally observed attraction to walls (Berke et al. 2008) and the swimming in circles close to surfaces (Lauga et al. 2006; Papavassiliou & Alexander 2015). Other phenomena relevant to low Reynolds number swimming that have been successfully treated using point singularities include flagellar beating for feeding (Higdon 1979) and resulting in synchronisation (Brumley et al. 2014). A comparison of real flow fields with point-singularity approximations shows them to be in good agreement even close to the organism in several cases (Drescher et al. 2010, 2011).

We find exact solutions for the axisymmetric translation and rotation of a squirmer in the presence of a spherical or planar boundary. These are valid at any separation, both in the far field where point singularity solutions are accurate and in the contact limit of vanishing separation, where such approximate solutions are not accurate. They also account for any type of squirming motion and not simply the lowest-order modes considered by Ishikawa et al. (2006) and that point-singularity descriptions are restricted to. These solutions are obtained using the Lorentz reciprocal theorem for Stokes flows (Happel & Brenner 1983), first applied to calculate the motion of individual swimmers by Stone & Samuel (1996) and recently extended to a many-body setting (Papavassiliou & Alexander 2015). In this form of the reciprocal theorem, the stress tensor associated with the Stokes drag on an object of the same shape as the swimmer serves as the integration kernel to extract the speed and angular frequency of the swimming from the slip velocity. This can be viewed as a specialisation of the boundary-element method (Pozrikidis 1992), simplified by the requirement that a swimmer be free of net forces and torques. The simplicity of the Stokes drag solution on a sphere means this calculation is straightforward for a single spherical microorganism, although since the full hydrodynamic solution of a squirming sphere exists (Lighthill 1952; Blake 1971b; Pak & Lauga 2014) the only advantage of the reciprocal theorem is computational convenience. Indeed, the swimming speed found for an active sphere self-propelling by means of a metachronal wave on its surface by Stone & Samuel (1996) had been derived by other means not long previously by Ehlers et al. (1996). Nevertheless the simplicity of the calculation means it has become a standard tool in the active matter literature (Squires & Bazant 2004; Golestanian, Liverpool & Adjari 2007). More recently there have been interesting extensions of the reciprocal theorem and other related integral theorems to cases such as propulsion by the Marangoni effect (Masoud & Stone 2014) and self-propulsion through viscoelastic and non-Newtonian fluids (Lauga 2014) where direct solutions are not so readily available.

The reciprocal theorem is immediately applicable to swimmers in confined fluid domains. This has been exploited in two dimensions to find the motion of squirming (Crowdy 2011) and self-diffusiophoretic cylinders close to walls (Crowdy 2013) using as a conjugate solution the Stokes drag on a cylinder in the half-space (Jeffrey & Onishi 1981), and it has been noted that the reciprocal theorem may be used

to find the motion of any number of swimmers (Papavassiliou & Alexander 2015). More generally, the reciprocal theorem may be used to find the full hydrodynamics for a given active problem, provided the existence of an appropriate conjugate solution: if the Green's function for the Stokes equations in a particular confined geometry is known, the reciprocal theorem extracts the flow due to activity on the boundaries. Following such an approach, Michelin & Lauga (2015b) found the fluid flux through an active pipe by relation to the flow solution for a no-slip channel. Furthermore, an approximate integration kernel for a swimmer in a given geometry may be constructed using one of the many existing flows for point forces; relevant examples include the solution for point singularities near walls (Blake & Chwang 1974), outside spheres (Higdon 1979), between two plates (Liron & Mochon 1976) or in a cylindrical pipe (Liron & Shahar 1978).

By following this approach, we are able to find exact solutions for swimmer interactions by using exact solutions for the conjugate Stokes drag problem. Such solutions are available for the Stokes drag on a pair of spheres, or of a single sphere close to a planar wall or fluid interface. The symmetries of the geometry mean there are two independent directions, namely the common diameter of the two spheres and any axis perpendicular to this, and the solution consists of translation and rotation in each of these directions, so that the general motion separates into four components that can be treated individually. The axisymmetric rotation was solved exactly by Jeffery (1915), and has since been supplemented by the closely related solution for rotation of a sphere beneath a planar fluid interface (Brenner 1964; O'Neill & Ranger 1979). The solution for axisymmetric translation was given by Stimson & Jeffery (1926) and found to be in remarkably good agreement with experiment (Happel & Pfeffer 1960). The special case of sedimentation of a sphere towards a solid plane was subsequently given a more detailed analysis both in the limit of large separation (Brenner 1961) and of contact (Cox & Brenner 1967), with the latter giving a comparison to results obtained from lubrication theory. Several attempts to find the non-axisymmetric motions and rotations have been unable to give the solution in a closed form; the problem is reduced to a system of difference equations, of which an analytic solution has not been found. Nevertheless it is possible to compute the flow to any degree of accuracy (Dean & O'Neill 1963; O'Neill 1964; Goldman, Cox & Brenner 1966, 1967a,b; O'Neill & Stewartson 1967; O'Neill & Majumdar 1970*a*).

All of these results rely on the use of bispherical coordinates, in which any configuration of two convex or concave spherical boundaries, as well as the intermediate limit of a plane, is an isosurface. This coordinate system greatly simplifies the imposition of boundary conditions; furthermore, since it is conformally equivalent to spherical coordinates, Laplace's equation is separable (Jeffery 1912), allowing for a general solution to the Stokes equations (Jeffery 1922). Another notable application of Stimson & Jeffery's solution to swimmer problems is to study the hydrodynamics of catalytic dimers. Catalytic dimers are artificial self-propelled particles composed of a pair of chemically active colloidal beads powered by self-diffusiophoresis (Rückner & Kapral 2007); their simplicity facilitates manufacture and allows experiments involving many interacting units (Valadares et al. 2010). Using the reciprocal theorem together with bispherical coordinates, Popescu, Tasinkevych & Dietrich (2011) and Michelin & Lauga (2015a) calculated exact expressions for the propulsion speed of catalytic dimers, and were able to discuss optimisation of their swimming speed through changes to the relative sizes and separation of the two beads. Bispherical coordinates also provide a way to calculate hydrodynamic interactions

of two spherical objects, such as a sphere sedimenting against a plane (Cox & Brenner 1967); here, we investigate their use in calculating interactions driven by force-free swimming, for which the reciprocal theorem is ideally suited (Papavassiliou & Alexander 2015). In this way Mozaffari *et al.* (2016) and Sharifi-Mood, Mozaffari & Córdova-Figueroa (2016) found the interaction of spherical self-diffusiophoretic particles with each other and with planar boundaries, finding that the chemical interaction is dominant over the hydrodynamic and usually results in repulsion, except where coverage of the chemically active site over the swimmers is large. Their consideration of non-axisymmetric components of motion necessitated numerical solution.

We outline the equations of viscous flow and discuss the use of the reciprocal theorem to obtain exact solutions for interactions in § 2. In § 3 we review the Stokes drag solutions of Jeffery (1915) and Stimson & Jeffery (1926) that we use with the reciprocal theorem. This section is included for reference and may be skipped if desired. The main results of this paper are contained in § 4, where we find the motion of a squirmer interacting with a passive spherical boundary. The contribution to the motion from the azimuthal squirming coefficients is found explicitly for all orders and is shown for a model organism driven by a rotating cap, while a simple extension to a case of interaction with a planar free surface is discussed in § 4.4. The meridional and radial squirming coefficients do not, at present, have a general form for the interaction valid at all orders; in § 4.5 we calculate the interaction due to the lowest two orders of these modes. Finally we discuss the results obtained and possible extensions to the work presented here in § 5.

2. Stokes flows and the reciprocal theorem

The motions of a collection of swimmers or active particles can be determined from the Lorentz reciprocal theorem for Stokes flows. Specifically, for a collection of N force and torque-free swimmers generating motion through active surface slip velocities \boldsymbol{u}_i^s on their boundaries ∂D_i , $i=1,\ldots,N$, their translational speeds $\tilde{\boldsymbol{U}}_i$ and rotations $\tilde{\boldsymbol{\Omega}}_i$ are given by (Stone & Samuel 1996; Papavassiliou & Alexander 2015)

$$\sum_{i} \left[\tilde{\boldsymbol{U}}_{i} \cdot \boldsymbol{F}_{i} + \tilde{\boldsymbol{\Omega}}_{i} \cdot \boldsymbol{T}_{i} \right] = -\sum_{i} \int_{\partial D_{i}} \boldsymbol{u}_{i}^{s} \cdot \boldsymbol{\sigma} \cdot \hat{\boldsymbol{n}}. \tag{2.1}$$

Here, \hat{n} is the unit outward normal to the fluid domain and σ is the stress tensor of a conjugate Stokes flow solution for the same set of particles acted upon by forces F_i and torques T_i , and with no-slip boundary conditions. Thus the fundamental object in application of the reciprocal theorem to swimmer problems is the normal stress of the Stokes drag problem,

$$\sigma \cdot \hat{\boldsymbol{n}} = -p \,\hat{\boldsymbol{n}} + \mu \, \left((\hat{\boldsymbol{n}} \cdot \nabla) \boldsymbol{u} + (\nabla \boldsymbol{u}) \cdot \hat{\boldsymbol{n}} \right), \tag{2.2}$$

where p is the pressure and μ the viscosity, whose integral against the slip velocities yields the swimmer motion. For instance, in the case of a single spherical swimmer, the classic flow solution for the Stokes drag on a single sphere may be used to calculate the swimming speed of a squirmer (Stone & Samuel 1996).

Of course, for a spherical squirmer the full flow field, in addition to the swimmer motion, may be calculated directly (Lighthill 1952; Blake 1971b; Pak & Lauga 2014), without significant additional effort, and gives more information. In the case of

hydrodynamic interactions between two objects, even as simple as two squirming spheres, a direct solution for the full flow is not available.

However, full solutions are available for the Stokes drag of two spheres under conditions of axisymmetry, both for rotational and translational motion. These may be used in the reciprocal theorem to deduce the corresponding axisymmetric interactions of an arbitrary pair of squirming spheres, or of a single squirming sphere with a spherical, or planar, boundary. The solution is founded upon having an expression for the stress tensor for a conjugate Stokes drag problem. The work of Jeffery (1915) and Stimson & Jeffery (1926), as well as subsequent extensions and generalisations (Payne & Pell 1960; Brenner 1961; Kanwal 1961; Dean & O'Neill 1963; Brenner 1964; O'Neill 1964; Cox & Brenner 1967; O'Neill & Stewartson 1967; O'Neill & Majumdar 1970a,b; Majumdar & O'Neill 1977), gives the flow for these problems, from which the stress can be computed directly. However, to keep our work self-contained and in a consistent notation, we rederive the Stokes drag solutions ourselves. This requires relatively little work for the rotation, while for the translation we feel that our solution offers some modest improvements on the original calculation of Stimson & Jeffery.

It should be noted that the reciprocal theorem may also be used to calculate approximate expressions for the motion of a squirmer near a wall (Davis & Crowdy 2015; Papavassiliou & Alexander 2015): since the leading-order flow about a sedimenting sphere is a Stokeslet, the well-known solution for a Stokeslet and for a rotlet near a wall (Blake & Chwang 1974) may be used to construct stress tensors which can obtain the translational and rotational motion respectively, to third and fourth order in the swimmer's size; the approximation is improved by also including the stress tensor derived from Blake's solution for the source dipole near a wall. The results given are identical to those found by matched asymptotics (Davis & Crowdy 2015), but by approximating the integration kernel rather than the swimming stroke, the slip velocity may be kept completely general (Papavassiliou & Alexander 2015). This approach is obviously extensible to other geometries: for instance Higdon (1979) has given the solution for a Stokeslet outside a sphere, which would allow the interactions between two swimmers to be determined approximately.

3. Bispherical coordinates and conjugate solutions

We record in this section the solutions to Stokes drag problems involving two spheres that we will use with the reciprocal theorem to obtain exact swimmer hydrodynamics. The reader who is primarily interested in these applications may safely skip to § 4 and only refer back as necessary.

3.1. Bispherical coordinates

Problems involving two spheres, such as we consider here, are naturally treated by employing a bispherical coordinate system. If $z+i\rho$ is a complex coordinate on a Cartesian grid, the bipolar coordinate grid $\xi+i\eta$ is defined by

$$\xi + i\eta = \ln \left[\frac{z + i\rho - R}{z + i\rho + R} \right], \quad z + i\rho = -R \frac{(\sinh \xi - i\sin \eta)}{(\cosh \xi - \cos \eta)}, \quad (3.1a,b)$$

where R is a positive real number. This can be thought of as a stereographic projection of the lines of latitude and longitude on a sphere about a point on the equator, as demonstrated in figure 1(a), with the poles mapping to two symmetric points, $z = \pm R$.

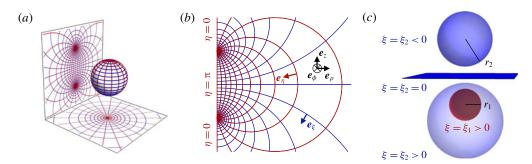


FIGURE 1. (Colour online) (a) Stereographic projection of gridlines on a globe about a pole gives a polar grid (below), while a projection about an equatorial point gives a bipolar grid. (b) Conventions of the bispherical coordinate system (ξ, η, ϕ) used in this work, related to the cylindrical basis (z, ρ, ϕ) . The ϕ coordinate coincides for the two coordinate systems.

Finally, a rotation about the z axis gives an azimuthal coordinate ϕ , which coincides for bispherical and ordinary cylindrical coordinates. Surfaces of constant ξ are non-intersecting spheres centred on $-R \coth \xi$, with radius $r = R | \operatorname{cosech} \xi |$. We consider the fluid to be the region $\xi_2 < \xi < \xi_1$, where ξ_1 is taken to be positive. The choice of ξ_2 then defines the geometry: if it is positive the fluid is the region between two nested spherical boundaries and if it is negative the fluid is external to the two spheres, while the intermediate case $\xi_2 = 0$ represents the half-space, as shown in figure 1(c). In what follows we will use both cylindrical coordinates (z, ρ, ϕ) and bispherical coordinates (ξ, η, ϕ) , and denote by W the conformal factor $R/(\cosh \xi - \cos \eta)$ that appears frequently.

3.2. Coaxial rotation

The general solution for axisymmetric azimuthal flows was given by Jeffery (1915), together with a number of specific examples, including the coaxial rotation of two spheres, and was subsequently expanded upon by Kanwal (1961) to consider objects which do not intersect the axis of symmetry. For an axisymmetric, purely azimuthal Stokes flow, the fluid velocity takes the form $\mathbf{u} = u_{\phi}(z, \rho)\mathbf{e}_{\phi}$. The pressure is constant everywhere and may be taken to be equal to zero without loss of generality, so the flow satisfies the scalar equation $(\nabla^2 - \rho^{-2})u_{\phi} = 0$, of which the general solution in bispherical coordinates is

$$u_{\phi} = W^{-1/2} \sum_{l=0}^{\infty} \left[c_l e^{(l+1/2)(\xi - \xi_2)} + d_l e^{-(l+1/2)(\xi - \xi_1)} \right] P_l^1(\cos \eta).$$
 (3.2)

The constants c_l and d_l are determined from the boundary conditions of solid-body rotation of the sphere $\xi = \xi_{1,2}$ with angular velocity $\omega_{1,2}$ about their common diameter

$$c_{l} = (2R)^{3/2} \sum_{n=0}^{\infty} \left(\omega_{2} e^{-(l+1/2)(2(n+1)(\xi_{1}-\xi_{2})+|\xi_{2}|)} - \omega_{1} e^{-(l+1/2)((2n+1)(\xi_{1}-\xi_{2})+|\xi_{1}|)} \right), \quad (3.3)$$

$$d_{l} = (2R)^{3/2} \sum_{n=0}^{\infty} \left(\omega_{1} e^{-(l+1/2)(2(n+1)(\xi_{1}-\xi_{2})+|\xi_{1}|)} - \omega_{2} e^{-(l+1/2)((2n+1)(\xi_{1}-\xi_{2})+|\xi_{2}|)} \right).$$
(3.4)

The force per area on the spheres' surfaces is purely azimuthal, and integrating it gives the torques

$$T_{1,2} = 8\pi \mu r_{1,2}^{3} \sum_{n=0}^{\infty} \left\{ \omega_{1,2} \frac{\sinh^{3} \xi_{1,2}}{\sinh^{3} \left(n(\xi_{1,2} - \xi_{2,1}) + \xi_{1,2} \right)} - \omega_{2,1} \frac{\sinh^{3} \xi_{1,2}}{\sinh^{3} (n+1)(\xi_{1,2} - \xi_{2,1})} \right\}, \quad \xi_{2} < 0 < \xi_{1},$$

$$(3.5)$$

$$T_{1,2} = 8\pi\mu r_1^3(\omega_{1,2} - \omega_{2,1}) \sum_{n=0}^{\infty} \frac{\sinh^3 \xi_1}{\sinh^3(n(\xi_1 - \xi_2) + \xi_1)}, \quad 0 \leqslant \xi_2 < \xi_1.$$
 (3.6)

These expressions are uniformly convergent since they are bounded independently of $\xi_{1,2}$: taking the first term in (3.5) as an example, using that $\sinh n\xi > n \sinh \xi$ for n > 0 and $\xi > 0$ we have that

$$\frac{\sinh^3 \xi_1}{\sinh^3 (n(\xi_1 - \xi_2) + \xi_1)} < \frac{\sinh^3 \xi_1}{\sinh^3 (n+1)\xi_1} \leqslant \frac{1}{(n+1)^3},\tag{3.7}$$

for $\xi_2 < 0$, $\xi_1 > 0$. The uniform convergence of the remaining terms is demonstrated similarly, although note that (3.6) diverges as $\xi_2 \to \xi_1$.

A limit that is of particular interest for us in considering the near-field hydrodynamics of swimmers is that of vanishing separation where the spheres touch. In this limit ξ_1 and ξ_2 both tend to zero in a way that preserves the ratio r_1/r_2 ,

$$\xi_2 \sim \text{sgn}(\xi_2) \frac{r_1}{r_2} \xi_1.$$
 (3.8)

Then, since (3.5) and (3.6) are uniformly convergent we may interchange the limit taking with the summation, finding that the torques converge to the finite values

$$T_{1,2} \to \frac{8\pi\mu r_1^3 r_2^3}{(r_1 + r_2)^3} \left\{ \omega_{1,2} \zeta \left(3, \left(1 + \frac{r_{1,2}}{r_{2,1}} \right)^{-1} \right) - \omega_{2,1} \zeta(3) \right\}, \quad \xi_2 < 0 < \xi_1, \quad (3.9)$$

$$T_{1,2} \to \frac{8\pi\mu r_1^3 (\omega_{1,2} - \omega_{2,1})}{\left(1 - \frac{r_1}{r_2} \right)^3} \zeta \left(3, \left(1 - \frac{r_1}{r_2} \right)^{-1} \right), \quad 0 \leqslant \xi_2 < \xi_1, \quad (3.10)$$

where $\zeta(s,q) \equiv \sum_{n=0}^{\infty} (n+q)^{-s}$ is the Hurwitz zeta function and $\zeta(s,1) \equiv \zeta(s)$ the Riemann zeta function. When one sphere encloses the other $(\xi_2 > 0)$ the torques on the two spheres are equal and opposite, meaning that only relative motion can be deduced from the reciprocal theorem, the left-hand side of (2.1) reducing to $T_1(\tilde{\Omega}_1 - \tilde{\Omega}_2)$. It is natural to take the concave boundary to set the frame of reference. In the intermediate limit of a plane $(\xi_2 = 0)$ the two solutions (3.9) and (3.10) coincide and as with the enclosed system the torque on the wall is equal and opposite to the torque on the finite-sized sphere.

3.3. Translation along the common axis

The translational motion of two spheres along their common diameter was first studied by Stimson & Jeffery (1926) and subsequently adapted for the special case

of a sphere sedimenting towards a planar surface (Brenner 1961; Cox & Brenner 1967). The approach adopted involves the introduction of a streamfunction to solve the continuity equation by construction and then the Stokes equations reduce to a fourth-order operator acting on the streamfunction. Later studies (Dean & O'Neill 1963; O'Neill 1964; O'Neill & Stewartson 1967; O'Neill & Majumdar 1970a,b; Majumdar & O'Neill 1977), motivated in part by a desire to extend to translations perpendicular to the common axis, follow the opposite approach: the Stokes equation is first solved by constructing a harmonic vector from an appropriate combination of the flow and the pressure $(u - (1/2\mu)px)$, the coefficients of which are then to be determined from boundary conditions and the imposition of incompressibility, resulting in a set of second-order difference equations that unfortunately proves analytically intractable. We quote the solution here in a form that is a minor variation of that given by Stimson & Jeffery (1926). We also generalise to arbitrary translational speeds V_1 and V_2 and to the full range of geometries allowed by the bispherical coordinate system.

The domain has non-trivial cohomology in degree 2, associated with expansions or contractions of each of the two spherical boundary surfaces $\xi = \xi_{1,2}$, such as might occur for two small gas bubbles. Neglecting these motions, the fluid velocity can be written as the curl of a vector ψ that satisfies the biharmonic equation, $\nabla^4 \psi = \theta$. For an axisymmetric flow, ψ may be chosen to be purely azimuthal, $\psi = \psi e_{\phi}$ and then the general solution may be written in the form

$$W^{-1/2}\psi = \sum_{l=1}^{\infty} \left(\mathcal{A}_l e^{(l+3/2)\xi} + \mathcal{D}_l e^{-(l+3/2)\xi} + \mathcal{B}_l e^{(l-1/2)\xi} + \mathcal{C}_l e^{-(l-1/2)\xi} \right) P_l^1(\cos \eta). \quad (3.11)$$

The boundary conditions that determine the real constants \mathcal{A}_l , \mathcal{B}_l , \mathcal{C}_l , \mathcal{D}_l are that the axial flow should equal the constant translation speeds $V_{1,2} e_z$ of the two spheres $\xi = \xi_{1,2}$ and that the radial flow u_ρ should vanish on their surfaces. These conditions may be combined into the statement $\nabla(\rho\psi - (1/2)\rho^2V_j)_{\xi=\xi_j} = 0$ for j=1,2 (Stimson & Jeffery 1926), giving four equations to determine the four unknown coefficients, that reduce to the 2×2 block-diagonal form

$$\begin{split} & \left[\frac{(e^{(l+3/2)\xi_{1}} + e^{(l+3/2)\xi_{2}})}{(2l+3)(e^{(l+3/2)\xi_{1}} - e^{(l+3/2)\xi_{2}})} \frac{(e^{(l-1/2)\xi_{1}} + e^{(l-1/2)\xi_{2}})}{(2l-1)(e^{(l-1/2)\xi_{1}} - e^{(l-1/2)\xi_{2}})} \right] \left[\frac{\mathcal{A}_{l} + \mathcal{D}_{l}e^{-(l+3/2)(\xi_{1}+\xi_{2})}}{\mathcal{B}_{l} + \mathcal{C}_{l}e^{-(l-1/2)(\xi_{1}+\xi_{2})}} \right] \\ & = \frac{R}{\sqrt{2}} \left[\left(\frac{e^{-(l+3/2)|\xi_{1}|}}{(2l+3)} - e^{-(l-1/2)|\xi_{1}|}/(2l-1) \right) V_{1} + \left(\frac{e^{-(l+3/2)|\xi_{2}|}}{(2l+3)} - \frac{e^{-(l-1/2)|\xi_{2}|}}{(2l-1)} \right) V_{2} \right] \\ & 2V_{1}e^{-(l+1/2)|\xi_{1}|} \sinh \xi_{1} - 2V_{2}e^{-(l+1/2)|\xi_{2}|} \sinh \xi_{2} \end{split}$$

$$(3.12)$$

and

$$\begin{bmatrix}
(e^{(l+3/2)\xi_{1}} - e^{(l+3/2)\xi_{2}}) & (e^{(l-1/2)\xi_{1}} - e^{(l-1/2)\xi_{2}}) \\
(2l+3)(e^{(l+3/2)\xi_{1}} + e^{(l+3/2)\xi_{2}}) & (2l-1)(e^{(l-1/2)\xi_{1}} + e^{(l-1/2)\xi_{2}})
\end{bmatrix} \begin{bmatrix}
\mathcal{A}_{l} - \mathcal{D}_{l}e^{-(l+3/2)(\xi_{1}+\xi_{2})} \\
\mathcal{B}_{l} - \mathcal{C}_{l}e^{-(l-1/2)(\xi_{1}+\xi_{2})}
\end{bmatrix} \\
= \frac{R}{\sqrt{2}} \begin{bmatrix}
\left(\frac{e^{-(l+3/2)|\xi_{1}|}}{(2l+3)} - \frac{e^{-(l-1/2)|\xi_{1}|}}{(2l-1)}\right)V_{1} - \left(\frac{e^{-(l+3/2)|\xi_{2}|}}{(2l+3)} - \frac{e^{-(l-1/2)|\xi_{2}|}}{(2l-1)}\right)V_{2} \\
2V_{1}e^{-(l+1/2)|\xi_{1}|} \sinh \xi_{1} + 2V_{2}e^{-(l+1/2)|\xi_{2}|} \sinh \xi_{2}
\end{bmatrix} (3.13)$$

Inversion is straightforward, and the explicit forms of the coefficients A_l , B_l , C_l , D_l are shown in appendix A.

In bispherical coordinates, the flow is given by

$$\mathbf{u} = \nabla \times \mathbf{\psi} = \left[W^{-1/2} \frac{1}{\sin \eta} \partial_{\eta} \left(\sin \eta W^{-1/2} \psi \right) - \frac{3 \sin \eta}{2R} W^{1/2} W^{-1/2} \psi \right] \mathbf{e}_{\xi}$$

$$- \left[W^{-1/2} \partial_{\xi} \left(W^{-1/2} \psi \right) - \frac{3 \sinh \xi}{2R} W^{1/2} W^{-1/2} \psi \right] \mathbf{e}_{\eta},$$
 (3.14)

which allows the pressure at a point x to be calculated as

$$p(\mathbf{x}) = p_{\infty} + \int_{\infty}^{\mathbf{x}} d\mathbf{l} \cdot \nabla p = p_{\infty} + \mu \int_{\infty}^{\mathbf{x}} d\mathbf{l} \cdot \nabla^{2} \mathbf{u}, \qquad (3.15)$$

where p_{∞} is its asymptotic value. There is no dependence on the path of integration as the domain is simply connected.

The solution we have presented is equivalent to those given previously (Stimson & Jeffery 1926; Brenner 1961), although it is not identical because the manner in which we have solved the continuity equation differs slightly. A consequence is the expansion of the vector potential in associated Legendre polynomials P_l^1 , rather than in Gegenbauer polynomials $C_{n+1}^{-1/2}$. Furthermore the final scheme we arrive at for determining the coefficients A_l , B_l , C_l , D_l presents the 4 × 4 problem in block diagonal form, which we have not seen in the previous literature.

Finally, using (3.14) and (3.15) a stress tensor may be constructed and integrated by parts over the spheres to give the hydrodynamic drag force

$$F_{1,2} = \pm 4\pi\mu\sqrt{2R}\sum_{l=1}^{\infty}l(l+1)\begin{cases} -(\mathcal{A}_l + \mathcal{B}_l), & \xi_{1,2} \geqslant 0, \\ (\mathcal{C}_l + \mathcal{D}_l), & \xi_{1,2} < 0. \end{cases}$$
(3.16)

When the fluid has a finite volume or in the limiting case of the half-space ($\xi_2 \ge 0$), the net force on the fluid is zero since the contributions from the two boundaries are equal and opposite. This is also seen for a point force in the half-space (Blake & Chwang 1974), which is obtained from our solution in the limit $\xi_1 \to \infty$, $\xi_2 \to 0$, with R held constant.

Since the coefficients A_l , B_l , C_l , D_l have exponential decay in ξ_1 and ξ_2 the sums converge rapidly for large separation; however, as the separation between the spheres vanishes the forces diverge. This limit has been treated in detail by Cox & Brenner (1967) and we adapt their method here.

4. Swimmer interactions

4.1. Squirming

The results of the previous section for Stokes drag of two spheres allow a variety of axisymmetric swimmer motions to be determined via the reciprocal theorem. Despite the absence of expressions for non-axisymmetric motions this is enough to, for instance, give an exact description of the circular motion of microorganisms such as *E. coli* close to planar boundaries (Berg 2000; Lauga *et al.* 2006), and can also shed light on the hydrodynamics of a daughter colony of *Volvox* inside its parent (Drescher *et al.* 2009), or the contact interaction of swimmers with passive particles (Wu & Libchaber 2000). Many of these have been studied asymptotically using leading-order point-singularity descriptions (Berke *et al.* 2008; Spagnolie & Lauga 2012),

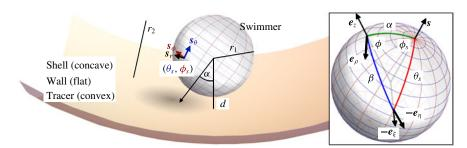


FIGURE 2. (Colour online) A spherical swimmer of radius r_1 , located a perpendicular distance d away from the surface of a shell, wall or tracer of radius r_2 . The swimmer surface is parametrised by the coordinate (θ_s, ϕ_s) and the swimmer approaches the passive sphere at an angle α to the common diameter. The e_z axis points into the wall. Inset: the cylindrical and bispherical bases on the swimmer's surface are related by a rotation of angle β about e_{ϕ} . The head-tail axis defining the swimmer spherical basis is denoted s.

but using the exact solutions for Stokes drag we are able to describe the behaviour for arbitrarily small separation and arbitrary squirming motions. Since the reciprocal theorem and the Stokes equations are linear, it suffices to calculate the interaction of a swimmer and passive sphere (Ishikawa *et al.* 2006), whose motion is given by

$$\tilde{U}_{1}F_{1} + \tilde{U}_{2}F_{2} + \tilde{\Omega}_{1}T_{1} + \tilde{\Omega}_{2}T_{2} = -\int_{0}^{2\pi} d\phi \int_{0}^{\pi} W^{2} \sin\eta \,d\eta \,(\boldsymbol{u}^{s} \cdot \boldsymbol{\sigma} \cdot \hat{\boldsymbol{n}}) \bigg|_{\xi = \xi_{1}}, \quad (4.1)$$

where the stress tensor is the corresponding to the Stokes drag problems given in § 3. We consider a swimmer of radius r_1 centred a perpendicular distance d away from the surface of a passive sphere of radius r_2 , which may be convex, flat or concave and we respectively term the 'tracer', 'wall' or 'shell'. The swimmer approaches the surface at an angle α and its squirming motion is described in terms of a local orthonormal basis $\{s_r, s_\theta, s_\phi\}$ and polar coordinate system (θ_s, ϕ_s) relative to this direction, as shown in figure 2. Its slip velocity may be decomposed into squirming modes (Lighthill 1952) as

$$\mathbf{u}^{s} = \sum_{n \geqslant 1} \left[A_{n} P_{n}(\cos \theta_{s}) \mathbf{s}_{r} + B_{n} V_{n}(\cos \theta_{s}) \mathbf{s}_{\theta} + r_{1} C_{n} V_{n}(\cos \theta_{s}) \mathbf{s}_{\phi} \right], \tag{4.2}$$

where $V_n(x) \equiv -2P_n^1(x)/n(n+1)$ and A_n , B_n and C_n are real coefficients with the units of velocity. The free swimming speed, asymptotically far from the surface, is $U_{free} = (2B_1 - A_1)/3$ (Lighthill 1952; Blake 1971b). The addition of the azimuthal modes C_n (Pak & Lauga 2014) allows for axial rotation of the swimmer, as seen in several real microorganisms, with rotation speed $\Omega_{free} = -C_1$ about the axisymmetry axis.

To perform the integral in (4.1) it is convenient to express the swimmer's slip velocity in bispherical coordinates. Defining the angle β as the rotation angle about e_{ϕ} between the cylindrical (e_z, e_{ρ}) and bispherical (e_{ξ}, e_{η}) basis vectors,

$$\cos \beta \equiv -\boldsymbol{e}_z \cdot \boldsymbol{e}_{\xi} = \frac{1 - \cosh \xi \cos \eta}{\cosh \xi - \cos \eta} = \cosh \xi - \frac{\sinh^2 \xi}{\cosh \xi - \cos \eta}, \tag{4.3}$$

the swimmer polar angle is found using the spherical cosine law to be,

$$\cos \theta_s = \cos \alpha \cos \beta + \sin \alpha \sin \beta \cos \phi, \tag{4.4}$$

as illustrated in figure 2, and the surface unit vectors are given by the transformation

$$\begin{bmatrix} \mathbf{s}_r \\ \mathbf{s}_{\theta} \\ \mathbf{s}_{\phi} \end{bmatrix} = \begin{bmatrix} -1 & 0 & 0 \\ 0 & \frac{\partial_{\beta} \cos \theta_{s}}{\sin \theta_{s}} & \frac{\sin \alpha \sin \phi}{\sin \theta_{s}} \\ 0 & \frac{\sin \alpha \sin \phi}{\sin \theta_{s}} & -\frac{\partial_{\beta} \cos \theta_{s}}{\sin \theta_{s}} \end{bmatrix} \begin{bmatrix} \mathbf{e}_{\xi} \\ \mathbf{e}_{\eta} \\ \mathbf{e}_{\phi} \end{bmatrix}.$$
(4.5)

The slip velocity involves Legendre polynomials in $\cos \theta_s$, which are expanded using the addition theorem for Legendre functions (Sneddon 1956; Maleček & Nádeník 2001),

$$P_n(\cos\alpha\cos\beta + \sin\alpha\sin\beta\cos\phi) = P_n(\cos\alpha)P_n(\cos\beta) + 2\sum_{i=1}^{n} \frac{(n-m)!}{(n+m)!} P_n^m(\cos\alpha) P_n^m(\cos\beta)\cos m\phi.$$
(4.6)

As the stress tensor in (4.1) is axisymmetric the integral over ϕ only affects the slip velocity components. Hence it is convenient to perform the ϕ -integral first and define a vector of the resulting azimuthally averaged slip velocity components,

$$\langle \boldsymbol{u}^{s} \rangle_{\phi} \equiv \langle \boldsymbol{u}^{s} \cdot \boldsymbol{e}_{\xi} \rangle_{\phi} \boldsymbol{e}_{\xi} + \langle \boldsymbol{u}^{s} \cdot \boldsymbol{e}_{\eta} \rangle_{\phi} \boldsymbol{e}_{\eta} + \langle \boldsymbol{u}^{s} \cdot \boldsymbol{e}_{\phi} \rangle_{\phi} \boldsymbol{e}_{\phi}$$

$$= -\sum_{n \geqslant 1} P_{n}(\cos \alpha) \left[A_{n} P_{n}(\cos \beta) \boldsymbol{e}_{\xi} + B_{n} V_{n}(\cos \beta) \boldsymbol{e}_{\eta} - r_{1} C_{n} V_{n}(\cos \beta) \boldsymbol{e}_{\phi} \right], \quad (4.7)$$

which is contracted against the stress tensor and integrated over η to give the motion. The radial and meridional modes A_n and B_n cannot drive axisymmetric rotation, since the normal stress corresponding to axisymmetric rotation is purely azimuthal; similarly, the azimuthal modes C_n cannot drive axisymmetric translation. The dependence of the motion on the swimmer's orientation α is a purely geometric factor for each order of squirming mode, and at large separations where higher-order modes may be neglected the orientation dependence is simply $P_2(\cos \alpha)$, as found using point-singularity models of swimmer interactions with walls (Spagnolie & Lauga 2012; Davis & Crowdy 2015; Papavassiliou & Alexander 2015).

The contributions from the tangential modes, B_n , C_n , are evaluated straightforwardly (albeit tediously) using orthogonality of Legendre polynomials. The radial modes, A_n , pick up a contribution from the pressure, which may be rewritten in terms of the flow by integrating by parts using the identity

$$W^{2}\sin(\eta)P_{n}(\cos\beta) \equiv -\frac{R^{2}}{n(n+1)}\partial_{\eta}\left[\frac{\sin\eta}{\sinh^{2}\xi}\partial_{\eta}P_{n}(\cos\beta)\right]. \tag{4.8}$$

4.2. Rotation

In this section we calculate explicitly the rotational motion of a squirmer close to a surface. Combined with self-propulsion parallel to the surface this rotation results in circling behaviour, which has been observed experimentally for flagellated bacteria such as $E.\ coli$ and $Vibrio\ alginolyticus$ in close proximity to a planar boundary (Berg 2000; Lauga $et\ al.\ 2006$). The effect is highly local, with the gap between the bacterium and the wall typically much smaller than the size of the bacterium itself. While point-singularity methods predict such behaviour just as a result of the C_2 mode and indeed agree that it should be strongly localised close to the surface, with an inverse-fourth dependence on the separation (Lauga $et\ al.\ 2006$; Lopez & Lauga 2014; Davis & Crowdy 2015; Papavassiliou & Alexander 2015), higher-order modes can be expected to play an important role at such small gap widths.

The induced rotation is calculated by performing the integral (4.1) using the slip velocity (4.7) and the stress corresponding to axisymmetric rotation,

$$\tilde{\Omega}_{1}T_{1} + \tilde{\Omega}_{2}T_{2} = -2\pi\mu \sum_{l\geqslant 1} \sum_{i=1}^{\infty} r_{1}C_{l}P_{l}(\cos\alpha) \int_{0}^{\pi} \sin\eta \,d\eta \,P_{i}^{1}(\cos\eta)V_{l}(\cos\beta)
\times \left(W^{1/2}\left(i + \frac{1}{2}\right)\left(c_{i}e^{(i+1/2)(\xi_{1} - \xi_{2})} - d_{i}\right) + W^{3/2}\frac{3\sinh\xi}{2R}\left(c_{i}e^{(i+1/2)(\xi_{1} - \xi_{2})} + d_{i}\right)\right)\Big|_{\xi=\xi_{1}},$$
(4.9)

where c_i , d_i are as given in (3.3) and (3.4). The factor of $V_l(\cos \beta)$ may be written as a polynomial of order l-1 in W,

$$V_{l}(\cos \beta) = \frac{2 \sinh \xi \sin \eta}{l(l+1)} \frac{W}{R} P'_{l} \left(\cosh \xi - \sinh^{2} \xi \frac{W}{R} \right)$$

$$\equiv \frac{2 \sin \eta}{l(l+1)} \frac{W}{r_{1}} \sum_{n=0}^{l-1} w_{n}(\xi) \left(\frac{W}{R} \right)^{n}, \qquad (4.10)$$

where the coefficients $w_n(\xi)$ are determined using any of the various series representations of Legendre polynomials (Whittaker & Watson 1996), so that (4.9) becomes

$$\tilde{\Omega}_{1}T_{1} + \tilde{\Omega}_{2}T_{2} = -2\pi\mu \sum_{l\geqslant 1} \sum_{n=0}^{l-1} \frac{2R^{3/2}}{l(l+1)} w_{n}(\xi) \sum_{i=1}^{\infty} C_{l}P_{l}(\cos\alpha)
\times \left(\left(i + \frac{1}{2} \right) \left(c_{i} e^{(i+1/2)(\xi_{1} - \xi_{2})} - d_{i} \right) \int_{0}^{\pi} \sin\eta \, d\eta \, P_{i}^{1}(\cos\eta) \left(\frac{W}{R} \right)^{n+3/2} \sin\eta \right)
+ \frac{3 \sinh\xi}{2} \left(c_{i} e^{(i+1/2)(\xi_{1} - \xi_{2})} + d_{i} \right) \int_{0}^{\pi} \sin\eta \, d\eta \, P_{i}^{1}(\cos\eta) \left(\frac{W}{R} \right)^{n+5/2} \sin\eta \right) \bigg|_{\xi = \xi_{1}} . \quad (4.11)$$

 $(W/R)^{1/2}$ is the generating function for Legendre polynomials (Whittaker & Watson 1996). Successive differentiations of the generating function give the identity

$$\left(\frac{W}{R}\right)^{n+3/2} \sin \eta = \sqrt{2} \frac{(-2)^{n+1}}{(2n+1)!!} \sum_{m=1}^{\infty} P_m^1(\cos \eta) \left[\frac{1}{\sinh \xi} \partial_{\xi}\right]^n e^{-(m+1/2)|\xi|}, \tag{4.12}$$

which reduces (4.9) to a pair of integrals over orthogonal associated Legendre polynomials. Performing these integrals and resumming the results we find that near a concave shell or wall the motion is

$$(\tilde{\Omega}_1 - \tilde{\Omega}_2)T_1 = -8\pi\mu\omega_1 r_1^3 \sum_{l\geqslant 1} C_l P_l(\cos\alpha) \sum_{n=0}^{\infty} \frac{\sinh^3 \xi_1 \sinh^{l-1} n(\xi_1 - \xi_2)}{\sinh^{l+2} (n(\xi_1 - \xi_2) + \xi_1)}, \quad (4.13)$$

while for interaction with a tracer it is

$$\tilde{\Omega}_{1}T_{1} + \tilde{\Omega}_{2}T_{2} = 8\pi\mu r_{1}^{3} \sum_{l \geq 1} C_{l}P_{l}(\cos\alpha)$$

$$\times \sum_{n=0}^{\infty} \left[\omega_{2} \frac{\sinh^{3} \xi_{1} \sinh^{l-1} (n(\xi_{1} - \xi_{2}) - \xi_{2})}{\sinh^{l+2} (n+1)(\xi_{1} - \xi_{2})} - \omega_{1} \frac{\sinh^{3} \xi_{1} \sinh^{l-1} n(\xi_{1} - \xi_{2})}{\sinh^{l+2} (n(\xi_{1} - \xi_{2}) + \xi_{1})} \right], (4.14)$$

where the torques are given by (3.5) and (3.6). To find $\tilde{\Omega}_1$, ω_2 must be chosen so that $T_2=0$. Conversely, choosing ω_2 such that $T_1=0$ allows the tracer motion $\tilde{\Omega}_2$ to be found. These expressions are exact, for any separation, any axisymmetric slip velocity and any of the geometries covered by bispherical coordinates. We will show in § 4.3 that this reproduces the rotational hydrodynamic interactions that have been determined previously using asymptotic methods, such as minimal reflections of point singularities. First, however, we examine the limit of small separation, where the swimmers approach contact and the hydrodynamic interactions are strongest.

The limit of vanishing separation is treated using dominated convergence as described in § 3.2. For a shell this gives

$$\tilde{\Omega}_{1} - \tilde{\Omega}_{2} \to -\sum_{l\geqslant 1} C_{l} P_{l}(\cos\alpha) \sum_{k=0}^{l-1} (-1)^{k} {l-1 \choose k} \left(1 - \frac{r_{1}}{r_{2}}\right)^{-k} \frac{\zeta\left(3 + k, \left(1 - \frac{r_{1}}{r_{2}}\right)^{-1}\right)}{\zeta\left(3, \left(1 - \frac{r_{1}}{r_{2}}\right)^{-1}\right)}$$
(4.15)

and for a tracer

$$\tilde{\Omega}_{1} \to -\sum_{l\geqslant 1} C_{l} P_{l}(\cos \alpha) \sum_{k=0}^{l-1} (-1)^{k} {l-1 \choose k} \left(1 + \frac{r_{1}}{r_{2}}\right)^{-k} \\
\times \left[\frac{\zeta \left(3, \left(1 + \frac{r_{2}}{r_{1}}\right)^{-1}\right) \zeta \left(3 + k, \left(1 + \frac{r_{1}}{r_{2}}\right)^{-1}\right) - \zeta(3)\zeta(3 + k)}{\zeta \left(3, \left(1 + \frac{r_{2}}{r_{1}}\right)^{-1}\right) \zeta \left(3, \left(1 + \frac{r_{1}}{r_{2}}\right)^{-1}\right) - \zeta(3)^{2}} \right].$$
(4.16)

It can be readily verified that these coincide for $r_1/r_2 \rightarrow 0$ with the value

$$\tilde{\Omega}_1 \to -\sum_{l>1} C_l P_l(\cos \alpha) \sum_{k=0}^{l-1} (-1)^k \binom{l-1}{k} \frac{\zeta(3+k)}{\zeta(3)},$$
 (4.17)

representing the rotation of a squirmer touching a no-slip wall.

To illustrate the near-field behaviour that can be found exactly using the reciprocal theorem, we give a specific example of a swimmer whose slip velocity is an azimuthal circulation within a polar-cap region of opening angle θ_0 . Although crude, this provides a squirmer representation of a rotating flagellar bundle, and counter-rotating cell body. Explicitly, we take the slip velocity to be

$$\boldsymbol{u}^{s} = \begin{cases} \Omega_{c} r_{1} \sin \theta_{s} s_{\phi}, & 0 < \theta_{s} < \theta_{0}, \\ -\Omega_{b} r_{1} \sin \theta_{s} s_{\phi}, & \theta_{0} < \theta_{s} < \pi, \end{cases}$$
(4.18)

as depicted schematically in figure 4(a). The slip velocity within the cap region is Ω_c , which is balanced by a counter-rotation of the body, Ω_b , chosen so that the coefficient $C_1 = 0$ to remove any free rotation and focus on the effects of interactions. The squirming coefficients are given by

$$C_l = -\frac{(2l+1)}{4} \left[\Omega_c \int_0^{\theta_0} d\theta \sin^2 \theta P_l^1(\cos \theta) - \Omega_b \int_{\theta_0}^{\pi} d\theta \sin^2 \theta P_l^1(\cos \theta) \right], \quad (4.19)$$

and the counter-rotation Ω_b required to cancel out the free rotation is

$$\Omega_b = \Omega_c \frac{(2 + \cos \theta_0)}{(2 - \cos \theta_0)} \tan^4 \left(\frac{\theta_0}{2}\right). \tag{4.20}$$

When $\theta_0 = \pi/2$ we have that $\Omega_b = \Omega_c$, as expected on symmetry grounds. *E. coli* has a body counter-rotation measured to be of the order of one-tenth the rotation of its flagellar bundle, with large variation between specimens (Magariyama, Sugiyama & Kudo 2001), and inversion of (4.20) gives an appropriate value of approximately 0.28π for θ_0 , which we idealise as $\pi/4$.

The dependence of the swimmer's rotation on its orientation at large distances is given by the slowest-decaying squirming mode, C_2 , and hence by $P_2(\cos\alpha)$, which is head-tail symmetric. However in the near field there may be significant asymmetry in the orientation dependence which could persist for relatively large separations. Figure 4(c) shows how the orientation dependence changes for distances up to 100 times the swimmer radius, for a model E. coli interacting with a no-slip wall. A comparison between the interaction with a no-slip wall of a spherical-cap swimmer calculated using all modes up to C_{100} , and an equivalent squirming sphere with only the dominant far-field C_2 mode, is shown in figure 4(b) and further illustrates the importance of including higher-order modes in calculating near-field interactions: at separations of the order of the swimmer's size the effect of including the higher-order modes can be dramatic. In the case of $\alpha = \pi/4$ the swimmer's rotation changes sense as it approaches the wall. When $\cos\alpha = 3^{-1/2}$ the contribution of the C_2 mode is identically zero since $P_2(3^{-1/2}) = 0$; however there is still motion driven by higher-order modes of non-negligible magnitude.

4.3. Asymptotics at large separation

The tendency of flagellated bacteria such as *E. coli* and *Vibrio alginolyticus* to follow distinctive circular trajectories near boundaries (DiLuzio *et al.* 2005) has resulted in considerable theoretical work on the rotation of a swimmer normal to a planar surface (Lauga *et al.* 2006; Di Leonardo *et al.* 2011; Lopez & Lauga 2014; Papavassiliou & Alexander 2015). This phenomenon has been explained by noting that

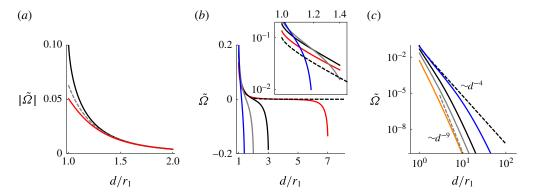


FIGURE 3. (Colour online) The rotational speed, $\tilde{\Omega}$, due to the C_2 squirming mode, in units of $C_2/P_2(\cos\alpha)$, as a function of d. (a) Near a no-slip (black) and free (red) planar boundary, compared to the d^{-4} decay predicted by approximate models (grey dashed). The rotation near a free surface has the opposite sense to that near a solid boundary. (b) Inside a shell of radius 1.2 (blue), 1.5 (grey), 2 (black) and 4 (red), and the wall limit (dashed). Inset: behaviour at small separation. (c) Near a tracer of radius 0.5 (orange), 1 (grey), 2 (black) and 10 (blue), and the wall limit (black dashed).

the rotation of the body and counter-rotation of the tail gives a flow field resembling a rotlet dipole and, when aligned parallel to a wall (as extensile swimmers generically do (Spagnolie & Lauga 2012)), results in rotation by a mechanism analogous to the turning of a tank. The availability of the exact solutions, (4.13) and (4.14), for this component of motion allow extension to further geometries than those appearing in the literature.

The flow field generated by the C_l contribution to the slip velocity has an asymptotic decay of $d^{-(l+2)}$ in an unbounded domain (Pak & Lauga 2014). Focusing on the l=1 contribution we recognise the sum in (4.13) and (4.14) as the torque, (3.6) and (3.5) respectively. Hence the contribution to the rotation from this squirming mode is $-C_1 \cos \alpha$ for any separation and in any configuration. This is precisely the same as the rotation found asymptotically (Pak & Lauga 2014; Davis & Crowdy 2015), and demonstrates that this mode corresponds only to self-rotation and does not result in interaction. Therefore, the slowest-decaying contribution to the normal rotation of a squirmer due to interactions is from C_2 , which represents a rotlet dipole. Here we discuss the interaction of this squirming mode with a passive sphere as a leading-order behaviour which is generic for all swimmers.

Using dimensional analysis, Lopez & Lauga (2014) argued that a squirmer circling parallel to a wall has an asymptotic angular frequency decaying no slower than d^{-4} ; this was confirmed by considering the flow induced by a rotlet dipole near a wall, and indeed has been found to be the leading-order behaviour of a swimmer with arbitrary azimuthal slip velocity near a wall, with $\tilde{\Omega}_1 = C_2(r_1/2d)^4 P_2(\cos\alpha)/5$ (Papavassiliou & Alexander 2015). Figure 3(a) shows that this behaviour agrees with our exact solution (4.13) up to a separation of approximately a squirmer diameter. An explicit form for the rotation near a wall is obtained from equation (4.13) by setting $\xi_2 = 0$, $\tilde{\Omega}_2 = 0$ and $\xi_1 = \log(d/r_1 + \sqrt{d^2/r_1^2 - 1})$, and it is found that the rotation induced by interaction with the wall goes as $d^{-(l+2)}$ for C_l . The behaviour in a shell, shown in figure 3(b), also has this form since the separation is always smaller than the radius of curvature of the shell. Note that the rotation of the swimmer when it is precisely

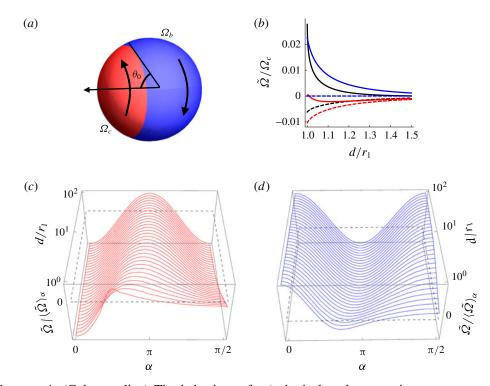


FIGURE 4. (Colour online) The behaviour of a 'spherical-cap' type swimmer near a wall, calculated using squirming modes up to C_{100} . (a) Schematic of the swimmer. (b) Near-field discrepancy between exact solution (solid) and asymptotic C_2 mode behaviour (dashed) for swimmer with $\theta_0 = \pi/4$ and $\alpha = \pi/4$ (black), $\cos \alpha = 3^{-1/2}$ (blue) and $\cos \alpha = 0.783$ (red). (c) Orientation dependence of rotation near a wall as a function of distance for $\theta_0 = \pi/4$. Rotation is normalised by the α -average, $\langle \tilde{\Omega} \rangle_{\alpha} = \sum_l (l+1/2)^{-1} \int_0^{\pi} d\alpha \sin \alpha \, P_l(\cos \alpha) \, \tilde{\Omega}$. (d) Orientation dependence of normalised rotation near a free surface as a function of distance for $\theta_0 = \pi/4$.

in the centre is zero by symmetry and changes sense as the swimmer crosses between hemispheres.

The asymptotic rotation of a swimmer in the presence of a tracer may be calculated using the leading-order forms $\xi_1 \sim \log(r_1/d)$ and $\xi_2 \sim \log(r_2/d)$, giving a decay of

$$\tilde{\Omega}_1 \sim C_2 P_2(\cos \alpha) \frac{r_1^4 r_2^5}{d^9}.$$
 (4.21)

This may be understood in terms of multipole reflections (Kim & Karrila 2013). At large separation the swimmer's motion is driven by the flow reflected in the tracer, which has the leading behaviour of a stresslet since the tracer must remain force free. Dimensional analysis suggests that the reflected flow at the swimmer should have a strength going as d^{-6} , and therefore a vorticity of d^{-7} , but for this case of an axisymmetric, azimuthal flow the leading reflected flow is identically zero, so the rotation is driven by a vorticity of d^{-9} . Figure 3(c) shows a cross-over to this behaviour when the separation exceeds the radius of the tracer. In the near field the passive sphere resembles as a wall and we see a d^{-4} dependence of the swimmer's rotational speed. For the passive sphere (not shown) the cross-over is not seen, and

the asymptotic interaction is d^{-4} , equal to the asymptotic vorticity generated by a rotlet dipole; thus, the dominant effect of the C_2 squirming mode is the motion of the tracer, and by superposition two squirmers with this slip velocity would tend to move each other more than themselves.

4.4. Rotation near a free surface

An interesting application of the exact solution presented above is to find the rotation of a squirmer close to a free surface. It has been hypothesised (Lauga *et al.* 2006) and subsequently observed experimentally (Di Leonardo *et al.* 2011) that the circular trajectories of *E. coli* near a free surface have the opposite sense to those near a noslip wall. Using the known hydrodynamic solution for the rotation of a sphere beneath the interface between two fluid phases we find that both cases of rotation near a wall and a free surface may be described as image systems, using the two-sphere solution presented previously. This allows the swimming close to such boundaries to be found and compared without further calculation, and we find that the change of direction depending on the type of boundary is generic and explained by these image systems.

If a sphere rotates beneath the flat interface between the fluid that contains it, and another fluid of viscosity $\tilde{\mu}$ (O'Neill & Ranger 1979), the flow may be found explicitly by supposing an ansatz of the form (3.2) in each phase and matching flow and stress across the boundary. Then the torque on the sphere is

$$T_1 = 8\pi\mu\omega_1 r_1^3 \sum_{n=0}^{\infty} (-\Lambda)^n \frac{\sinh^3 \xi_1}{\sinh^3 (n+1)\xi_1},$$
(4.22)

where $\Lambda = (\mu - \tilde{\mu})/(\mu + \tilde{\mu})$. When $\Lambda = -1$ the empty phase is infinitely viscous and corresponds a no-slip wall; instead, when $\Lambda = +1$ the boundary is a free surface. Since the torque (3.5) corresponding to the two-sphere solution when $r_1 = r_2 = r$ is

$$T_1 = 8\pi\mu r^3 \sum_{n=0}^{\infty} \left[\omega_1 \frac{\sinh^3 \xi_1}{\sinh^3 (n+1)\xi_1} - (\omega_1 + \omega_2) \frac{\sinh^3 \xi_1}{\sinh^3 (2n+2)\xi_1} \right], \tag{4.23}$$

it can be seen that the result for a free surface is recovered when $\omega_2 = \omega_1$ (Brenner 1964), while the result for a no-slip wall is given by $\omega_2 = -\omega_1$. Hence a rotating sphere near a free surface has as its image system a corotating sphere which decreases the torque compared to the free-space value, while near a wall the image system is an antirotating sphere which increases the torque.

The rotation near a free surface may then be calculated exactly using the reciprocal theorem and compared to our expressions for squirming near a wall, (4.13). Although the activity of the squirmer generates tangential flows on the interface, since the stress in the conjugate problem is zero there is no contribution to the reciprocal theorem from an integral over the free surface and an expression for the rotation is obtained immediately from (4.14) by substituting $\xi_2 = -\xi_1$ and $\omega_2 = \omega_1$, giving

$$\tilde{\Omega}_1 T_1 = -8\pi \mu r_1^3 \omega_1 \sum_{l=2}^{\infty} C_l P_l(\cos \alpha) \sum_{n=0}^{\infty} (-1)^n \frac{\sinh^3 \xi_1 \sinh^{l-1} n \xi_1}{\sinh^{l+2} (n+1) \xi_1}.$$
(4.24)

In both cases of a wall and a free surface the leading far-field contribution from the l-th squirming mode is equal and opposite, with a strength $\tilde{\Omega}_1 \propto d^{-(l+2)}$. Hence the

nature of the boundary determines the sense of rotation generically in the asymptotic limit. In the contact limit, which for a wall is given by (4.17) and for a free surface

$$\tilde{\Omega}_1 \to -\frac{4}{3} \sum_{l=2}^{\infty} C_l P_l(\cos \alpha) \sum_{k=0}^{l-1} (-1)^k \binom{l-1}{k} \left(1 - 2^{-(k+2)}\right) \frac{\zeta(3+k)}{\zeta(3)},\tag{4.25}$$

we find that the contribution to the rotation from each squirming mode is smaller at a free surface than at a wall, and the ratio of these contributions has a faster-than-exponential decay with increasing l, indicating that higher-order effects due to microscopic details of a swimmer are less important at a free surface than at a wall. This can be seen in figure 4(d), which gives the orientation dependence of the same spherical-cap swimmer as considered before near a free surface; compared to the analogous trace for rotation near a wall, figure 4(c), the one for a free surface has the opposite sign and is smoother.

The reciprocal theorem relies on the swimmer problem and the conjugate Stokes drag being defined in the same region. Here we have assumed that the free surface does not deform in either solution, so that this region is the half-space with an embedded sphere in both cases; however, there is no reason not to expect deformation, particularly in the close proximity regime and furthermore, it cannot be assumed that this deformation of the surface will be the same for a swimmer and a dragged sphere. Nevertheless, if the deformation of the surface is sufficiently small it may be treated in a linear fashion by projecting onto the plane and expressing as a slip velocity in both solutions (much as Lighthill's deforming squirmer has its activity projected onto the surface of a sphere for determination of the swimming speed (Lighthill 1952)).

4.5. Translation

Phenomena such as the tendency of swimming microorganisms to aggregate at surfaces (Berke *et al.* 2008) have been neatly explained by modelling a swimmer as a collection of point singularities. The sign of a swimmer's stresslet, which characterises it as extensile or contractile (Ramaswamy 2010), causes it to align parallel or normal to the wall, respectively (Spagnolie & Lauga 2012), while the inclusion of a source dipole ensures self-propulsion (Drescher *et al.* 2010). By adopting the reciprocal theorem the behaviour due to any slip velocity may, in principle, be found (Papavassiliou & Alexander 2015); while here the conjugate solution used restricts us to axisymmetric motions, we have the freedom to generalise to curved surfaces. The actual calculation for the translational motion is analogous to the calculation for rotation shown in § 4.2, but is rather more involved and will not be shown explicitly; explicit expressions are given in appendix B. The general result for an arbitrary squirming mode has not yet been found and each contribution must be calculated separately. Instead, we will attempt to describe the behaviour using a few illustrative examples.

We consider the first few translational squirming modes, A_1 , B_1 , A_2 and B_2 . The first two of these set the self-propulsive speed in free space and asymptotically resemble source dipoles. A_2 and B_2 give the asymptotic stresslet of the swimmer (Ishikawa et al. 2006) and while they generate no motion in an unbounded domain they are of fundamental importance in the interactions of the swimmer with boundaries, since both the swimmer and the boundaries must remain force free and the lowest-order image singularity will be a stresslet. In the far field these point-singularity descriptions are sufficient to fully characterise the generic behaviour (Spagnolie & Lauga 2012).

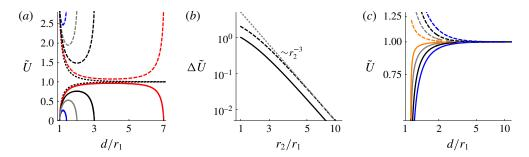


FIGURE 5. (Colour online) The interactions of the A_1 (dashed) and B_1 (solid) modes. (a) The speed \tilde{U} of a squirmer, in units of the free swimming speed U_{free} , as a function of d inside a shell of radius 1.2 (blue), 1.5 (grey), 2 (black), 4 (red). The wall limits are shown as dotted lines. (b) The speed difference $\Delta \tilde{U} = |U_c - U_{free}|$ at the centre of a shell as a function of shell radius r_2 , showing an excluded volume dependence. (c) \tilde{U} as a function of d near a tracer of radius 0.5 (orange), 1 (grey), 2 (black) and 10 (blue).

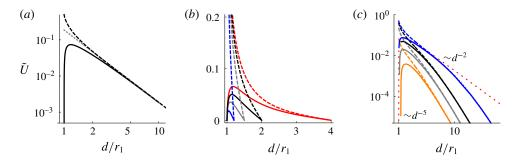


FIGURE 6. (Colour online) The speed \tilde{U} of a squirmer due to modes A_2 and B_2 , normalised so that $A_2P_l(\cos\alpha)=B_2P_l(\cos\alpha)=1$, as a function of d. Dashed line is A_2 , solid line is B_2 . (a) Interaction with a no-slip wall. Dotted grey line is point-singularity approximation. (b) Interaction with a shell of radius 1.2 (blue), 1.5 (grey), 2 (black) and 4 (red). $\tilde{U}=0$ in the centre of the shell and the motion is equal and opposite in the other hemisphere. (c) Interaction with a tracer of radius 0.5 (orange), 1 (grey), 2 (black) and 10 (blue), with the red dotted line demonstrating the wall limit.

For the special case of interaction with a wall an explicit asymptotic estimate (Davis & Crowdy 2015; Papavassiliou & Alexander 2015) of the swimming speed is available as

$$\frac{\mathrm{d}d}{\mathrm{d}t} = \frac{1}{3}(2B_1 - A_1) - \frac{1}{5}(B_2 - A_2) \left(\frac{r_1}{2d}\right)^2 P_2(\cos\alpha); \tag{4.26}$$

thus, asymptotically, A_1 and B_1 contribute behaviour that differs only in a numerical factor, while behaviour due to A_2 and B_2 is distinguishable only by a sign change.

Figures 5 and 6 show, respectively, the normal translation speed of a swimmer induced by the A_1 and B_1 , and the A_2 and B_2 modes respectively, in interaction with a passive concave or convex sphere. It can be seen that the far-field equivalence of A_1 and A_2 and A_2 and A_3 also holds for the concave and convex geometries. These figures indicate that the cross-over to far-field behaviour that is well described by

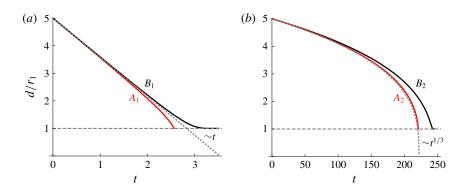


FIGURE 7. (Colour online) Collision trajectories from exact solutions compared to approximate results of Papavassiliou & Alexander (2015). (a) Collision trajectories for slip velocity given by first-order modes A_1 (red) and B_1 (black). (b) Collision trajectories for slip velocity given by second-order modes A_2 (red) and B_2 (black). The trajectory predicted by point-singularity description is shown as a grey dotted line.

point-singularity models (Ishikawa *et al.* 2006; Spagnolie & Lauga 2012; Davis & Crowdy 2015; Papavassiliou & Alexander 2015) occurs at very small separations, of the order of a few swimmer diameters.

The A_2 and B_2 squirming modes generate an asymptotic flow field of d^{-2} , while the propulsive modes A_1 and B_1 give a flow field decaying as d^{-3} . Hence mixing is dominated by the swimmers' dipoles, and the speed of a passive tracer has a dependence of d^{-2} , by Fáxen's law, until the separation becomes small and higher-order effects become important. Since A_2 and B_2 do not drive self-propulsion, the motion of the swimmer resulting from these modes is due to reflected flow in the boundary of the passive sphere. At separations smaller than the tracer's radius of curvature the leading order of the reflected flow is equal to that of the flow itself, and gives rise to a local d^{-2} behaviour. As the separation increases the finite size of the tracer becomes important. Higdon (1979) gives the image system for a force dipole in a fixed, finite-sized sphere as the sum of a Stokeslet with leading-order strength proportional to d^{-2} and a dipole with strength $\sim d^{-3}$. Thus, if the passive sphere were fixed the leading-order reflection would go as d^{-3} , but as it is free to move in such a way as to cancel any force acting on it, we see d^{-5} . This dependence may also be calculated using a second-order multipole expansion, in which case the leading-order motion of the swimmer is driven by the reflected stresslet inside the tracer (Kim & Karrila 2013). The cross-over between the two types of behaviour is shown in figure 6(c).

The availability of exact solutions for the motion due to these squirming modes means it is possible to calculate explicit trajectories in time, albeit only for motion along the common diameter of two spheres. Hence we consider a head-on collision of the swimmer with a wall, which allows comparison to analogous trajectories calculated by integrating the approximate results (4.26). This is shown in figure 7, and it can be seen that the trajectories differ very little between radial and tangential modes (red and black lines respectively), and the corresponding asymptotic approximation (grey dashed line). These trajectories become distinct only at very small separation, again of the order of a swimmer diameter.

In contrast, the near-field behaviour due to radial and tangential slip is rather different. It can be seen from figures 5 and 6 that the tangential modes B_1 and B_2

result in a swimming speed which goes to zero as contact with the surface is approached; this results in collision taking a longer time than predicted by a point-singularity. The radial modes A_1 and A_2 result in acceleration to a finite speed as contact is approached; this results from the incompatibility of the boundary conditions of no-slip and radial flow on two touching surfaces. The consequences of this can be seen in figure 7, where the radial modes A_1 and A_2 result in collisions in finite time while the tangential modes B_1 and B_2 cause deceleration close to contact. Although we have been unable to explicitly integrate the expressions of the swimming speed to determine whether physical contact occurs within finite time or not, we note that the exact solution for a swimming disc with tangential slip collides with a wall in infinite time, as may be verified using the equations of motion calculated by Crowdy (2011).

The hydrodynamic force in the conjugate problem is divergent in the near field. This divergence has a leading part going as $F_i \sim \xi_i^{-2}$, but the representation of the force as an infinite sum contains a harmonically divergent subleading term. By approximating the sum as an integral Cox & Brenner (1967) found that this subleading divergence may be expressed as $\sim \log \xi_i$ as $\xi_i \to 0$. When calculating swimmer motions using the reciprocal theorem the force appears as a denominator, with the numerator given by the integral of the slip velocity against the conjugate stress tensor. This numerator also diverges, although no faster than the force; specifically, the divergence is the same as for the force for the integrals involving A_1 and A_2 , and one power of ξ slower for those with B_1 and B_2 . This is enough to explain the behaviour shown in figures 5–7 and a detailed analysis of the subleading terms in the vein of Cox & Brenner (1967) is unnecessary.

An interesting consequence of the near-field distinction between radial and tangential slip is the behaviour of a swimmer inside a small shell, with a radius smaller than the threshold for cross-over to asymptotic behaviour. When a B_1 swimmer is inside such a shell the swimming speed is attenuated by the presence of the boundaries, and by symmetry attains a maximum value, U_c , in the centre of the shell. Conversely, a swimmer with A_1 activity has an increased speed due to the interactions, as a result of the divergent interaction of the radial modes near boundaries. A comparison is shown for a variety of shell sizes in figure 5(a). The speed at the centre of the shell, U_c , may be calculated analytically and depends on the relative sizes as

$$U_c = U_{free} - \frac{5}{3}(A_1 + B_1) \left(\frac{r_1}{r_2}\right)^3 \left(\frac{1 - \left(\frac{r_1}{r_2}\right)^2}{1 - \left(\frac{r_1}{r_2}\right)^5}\right). \tag{4.27}$$

Thus as the shell becomes large, U_c approaches the free swimming speed in proportion to the volume of fluid displaced by the swimmer, see figure 5(b). The same occurs in two dimensions where an exact result is available for the swimming of an active disc inside a circular boundary (Papavassiliou & Alexander 2015) and where the maximum speed of a self-propulsive swimmer approaches its free-space value in proportion to the excluded area.

5. Discussion

We have found exact expressions for the axisymmetric translation and rotation of a spherical squirmer close to a convex, planar or concave no-slip boundary, as well as the axisymmetric rotation beneath a free surface, by making use of the Lorentz reciprocal theorem and the known Stokes drag solutions in these geometries. This covers the hydrodynamics at all separations, including at contact in the case of rotation, and for arbitrary squirming motion. The near-field regime, where separations are comparable to the swimmer size or smaller, is the regime of greatest relevance to many experimental settings and our exact solution provides rigorous, generic insight. In particular, while the radial and meridional squirming modes show the same asymptotic behaviour, in the near field, at separations smaller than a couple of swimmer diameters, they are markedly different, with the former giving a divergent interaction strength and the latter a hard repulsion. Azimuthal squirming results in the circling behaviour near boundaries seen in flagellated bacteria and our results describe this situation in some detail. The experimentally reported reversal of orbit direction at a free surface is found to be a generic effect. At large separations, the exact solution reproduces results found previously from asymptotic calculations using point-singularity approximations of swimmers and also generalises these to interactions of squirmers with spherical boundaries and tracer particles.

Our solution is founded upon the reciprocal theorem for swimmer problems (Stone & Samuel 1996) and appears to be the first application of this method to deduce exact solutions that are not currently available by any other method. Given the widespread significance of hydrodynamic interactions, with confining surfaces and with other organisms, to swimmer motion, there are obvious merits to developing applications of this technique in other settings. For instance, we have only been able to provide a partial solution to the interaction of two swimmers, as the non-axisymmetric components of the motion have not been determined. This is because the solution is founded upon the reciprocal theorem and requires the corresponding Stokes drag problem to be solved. For the non-axisymmetric Stokes drag of two spheres, there is, at present, no exact closed-form solution, although there is a scheme in terms of a set of difference equations that could be solved numerically to any desired degree of accuracy. Such an approach would allow the full hydrodynamic interaction of an arbitrary pair of squirmers to be computed, although not in closed form. Furthermore the large range of validity of the approximate far-field solutions here compared with our exact results indicates that asymptotic estimates are valuable and there is merit to pursuing an approximate approach to find the non-axisymmetric behaviour. This may be done, for instance, by constructing an approximate stress tensor using the solution for a Stokeslet outside a sphere (Higdon 1979).

Acknowledgements

We are grateful to T. Machon, M. Polin and especially G. Rowlands for fruitful discussions. This work was partially supported by the UK EPSRC through grant no. A.MACX.0002.

Appendix A. The Stimson-Jeffery drag force

The real coefficients A_l , B_l , C_l , D_l appearing in (3.11) are found by inverting the solution schemes (3.12)–(3.13).

It is easiest to consider the concave $(\xi_1 > \xi_2 > 0)$ and convex $(\xi_1 > 0 > \xi_2)$ geometries separately. In the former we find

$$\mathcal{A}_{l} = 2L(V_{1} - V_{2})e^{-(2l+1)(\xi_{1} + \xi_{2})} \left[\frac{(2l+1)}{(2l+3)} (e^{(2l-1)\xi_{1}} - e^{(2l-1)\xi_{2}}) + e^{(2l+1)\xi_{2}} - e^{(2l+1)\xi_{1}} \right]$$

$$\begin{split} \mathcal{B}_{l} &= 2L(V_{1} - V_{2})\mathrm{e}^{-(2l+1)(\xi_{1} + \xi_{2})} \left[\frac{(2l+1)}{(2l-1)} \left(\mathrm{e}^{(2l+3)\xi_{1}} - \mathrm{e}^{(2l+3)\xi_{2}} \right) + \mathrm{e}^{(2l+1)\xi_{2}} - \mathrm{e}^{(2l+1)\xi_{1}} \right] \\ \mathcal{C}_{l} &= L \left[(2l+3)(V_{1} + V_{2}) + (2l+1)(\mathrm{e}^{-2\xi_{2}} - \mathrm{e}^{-2\xi_{1}})(V_{1} - V_{2}) \right. \\ &\quad + \frac{4(\mathrm{e}^{-(2l+1)(\xi_{1} - \xi_{2})}V_{1} + \mathrm{e}^{(2l+1)(\xi_{1} - \xi_{2})}V_{2}) - (2l+1)^{2}(2(\xi_{1} - \xi_{2})V_{1} + \mathrm{e}^{-2(\xi_{1} - \xi_{2})}V_{2})}{(2l-1)} \right] \\ \mathcal{D}_{l} &= -L \left[(2l-1)(V_{1} + V_{2}) + (2l+1)(\mathrm{e}^{2\xi_{2}} - \mathrm{e}^{2\xi_{1}})(V_{1} - V_{2}) \right. \\ &\quad + \frac{4(\mathrm{e}^{-(2l+1)(\xi_{1} - \xi_{2})}V_{1} + \mathrm{e}^{(2l+1)(\xi_{1} - \xi_{2})}V_{2}) - (2l+1)^{2}(-2(\xi_{1} - \xi_{2})V_{1} + \mathrm{e}^{2(\xi_{1} - \xi_{2})}V_{2})}{(2l+3)} \right], \\ &\quad (A 1a-d) \end{split}$$

where

$$L = \frac{\sqrt{R}}{4\sqrt{2}\left(2 - 2\cosh(2l+1)(\xi_1 - \xi_2) + (2l+1)^2\sinh^2(\xi_1 - \xi_2)\right)},$$
 (A 2)

while in the convex geometry we have

$$\mathcal{A}_{l} = L \left[2V_{1}e^{-(2l+1)(\xi_{1}+\xi_{2})} \left(\frac{(2l+1)}{(2l+3)} (e^{(2l-1)\xi_{1}} - e^{(2l-1)\xi_{2}}) - e^{(2l+1)\xi_{1}} + e^{(2l+1)\xi_{2}} \right) \right.$$

$$+ V_{2} \left(\frac{(2l+1)^{2}e^{-2(\xi_{1}-\xi_{2})} - 4e^{-(2l+1)(\xi_{1}-\xi_{2})}}{(2l+3)} - (2l-1) - (2l+1)(e^{-2\xi_{1}} - e^{-2\xi_{2}}) \right) \right]$$

$$\mathcal{B}_{l} = L \left[2V_{1}e^{-(2l+1)(\xi_{1}+\xi_{2})} \left(\frac{(2l+1)}{(2l-1)} (e^{(2l+3)\xi_{1}} - e^{(2l+3)\xi_{2}}) - e^{(2l+1)\xi_{1}} + e^{(2l+1)\xi_{2}} \right) \right.$$

$$+ V_{2} \left(\frac{4e^{-(2l+1)(\xi_{1}-\xi_{2})} - (2l+1)^{2}e^{2(\xi_{1}-\xi_{2})}}{(2l-1)} + (2l+3) + (2l+1)(e^{2\xi_{1}} - e^{2\xi_{2}}) \right) \right]$$

$$\mathcal{C}_{l} = L \left[2V_{2} \left(\frac{(2l+1)}{(2l-1)} e^{-2(\xi_{1}+\xi_{2})} (e^{(2l+3)\xi_{1}} - e^{(2l+3)\xi_{2}}) - e^{(2l+1)\xi_{1}} + e^{(2l+1)\xi_{2}} \right) \right.$$

$$+ V_{1} \left(\frac{4e^{-(2l+1)(\xi_{1}-\xi_{2})} - (2l+1)^{2}e^{2(\xi_{1}-\xi_{2})}}{(2l-1)} + (2l+3) - (2l+1)(e^{-2\xi_{1}} - e^{-2\xi_{2}}) \right) \right]$$

$$\mathcal{D}_{l} = L \left[2V_{2} \left(\frac{(2l+1)}{(2l+3)} e^{2(\xi_{1}+\xi_{2})} (e^{(2l-1)\xi_{1}} - e^{(2l-1)\xi_{2}}) - e^{(2l+1)\xi_{1}} + e^{(2l+1)\xi_{2}} \right) \right.$$

$$+ V_{1} \left(\frac{(2l+1)^{2}e^{-2(\xi_{1}-\xi_{2})} - 4e^{-(2l+1)(\xi_{1}-\xi_{2})}}{(2l+3)} - (2l-1) + (2l+1)(e^{2\xi_{1}} - e^{2\xi_{2}}) \right) \right].$$

$$\left. + V_{1} \left(\frac{(2l+1)^{2}e^{-2(\xi_{1}-\xi_{2})} - 4e^{-(2l+1)(\xi_{1}-\xi_{2})}}{(2l+3)} - (2l-1) + (2l+1)(e^{2\xi_{1}} - e^{2\xi_{2}}) \right) \right].$$

$$\left. + (A 3a-d) \right\}$$

Using these expressions the explicit form of the force on two spheres may be found using (3.16).

Appendix B. Expressions for the translational motion

In what follows we give explicit expressions for the coaxial translation of two spheres, as driven by the squirming modes A_1 , A_2 , B_1 , B_2 on the surface $\xi = \xi_1$

(for squirming on $\xi = \xi_2$, ξ_1 and ξ_2 should be interchanged throughout). The reciprocal theorem, (4.1), results in an expression for $\tilde{U}_1F_1 + \tilde{U}_2F_2$, where the forces F_1 and F_2 are given by (3.16).

To isolate \tilde{U}_1 and \tilde{U}_2 separately appropriate choices of the coefficients should be made such that one of the two forces is zero, or so that the forces are equal and opposite, in which case the relative, rather than absolute, motions are found.

B.1. Radial modes

The reciprocal theorem integral corresponding to A_1 gives the expression

$$\begin{split} \tilde{U}_{1}F_{1} + \tilde{U}_{2}F_{2} &= \frac{4\pi\mu\sqrt{2R}}{5}A_{1}P_{1}(\cos\alpha)\sum_{l=0}^{\infty}l(l+1) \\ &\times \left[-(3\cosh\xi_{1} + (8l+9)\sinh\xi_{1})\mathrm{e}^{\xi_{1}}\mathcal{A}_{l} - (3\cosh\xi_{1} + (8l-1)\sinh\xi_{1})\,\mathrm{e}^{-\xi_{1}}\mathcal{B}_{l} \right. \\ &+ 2(\cosh\xi_{1} - (4l-3)\sinh\xi_{1})\mathrm{e}^{-2l\xi_{1}}\mathcal{C}_{l} + 2(\cosh\xi_{1} - (4l+7)\sinh\xi_{1})\mathrm{e}^{-2(l+1)\xi_{1}}\mathcal{D}_{l} \right], \end{split}$$

while that for A_2 gives

$$\begin{split} \tilde{U}_{1}F_{1} + \tilde{U}_{2}F_{2} &= \frac{2\pi\mu\sqrt{2R}}{35}A_{2}P_{2}(\cos\alpha)\sum_{l=0}^{\infty}l(l+1) \\ &\times \left[2\left(8(2l^{2}+l-3)e^{2\xi_{1}} - (32l^{2}+53l+13) + (l+2)(16l+13)e^{-2\xi_{1}}\right)e^{\xi_{1}}\mathcal{A}_{l} \right. \\ &+ 2\left((l-1)(16l+3)e^{2\xi_{1}} - (32l^{2}+11l-8) + 8(l+2)(2l-1)e^{-2\xi_{1}}\right)e^{-\xi_{1}}\mathcal{B}_{l} \\ &- (2(5l+4)(l-1)e^{2\xi_{1}} - (20l^{2}+13l-5) + 2(l+2)(2l-1)e^{-2\xi_{1}})e^{-2l\xi_{1}}\mathcal{C}_{l} \\ &- (5(2l^{2}+l-3)e^{2\xi_{1}} - (20l^{2}+27l+2) + 2(l+2)(5l+1)e^{-2\xi_{1}})e^{-2(l+1)\xi_{1}}\mathcal{D}_{l}\right]. \end{split}$$
 (B 2)

B.2. Tangential modes

The reciprocal theorem integral corresponding to B_1 gives the expression

$$\tilde{U}_{1}F_{1} + \tilde{U}_{2}F_{2} = \frac{8\pi\mu\sqrt{2R}}{5}B_{1}P_{1}(\cos\alpha)\sum_{l=0}^{\infty}l(l+1)
\times \left[((4l+7)\sinh\xi_{1} - \cosh\xi_{1})\left(e^{\xi_{1}}\mathcal{A}_{l} + e^{-2(l+1)\xi_{1}}\mathcal{D}_{l}\right) + ((4l-3)\sinh\xi_{1} - \cosh\xi_{1})(e^{-\xi_{1}}\mathcal{B}_{l} + e^{-2l\xi_{1}}\mathcal{C}_{l}) \right], \tag{B 3}$$

while that for B_2 gives

$$\tilde{U}_{1}F_{1} + \tilde{U}_{2}F_{2} = \frac{8\pi\mu\sqrt{2R}}{105}B_{2}P_{2}(\cos\alpha)\sum_{l=0}^{\infty}l(l+1)
\times \left[(8(2l^{2}+l-3)e^{2\xi_{1}} - (32l^{2}+67l+27)
+ (l+2)(16l+27)e^{-2\xi_{1}})(e^{\xi_{1}}\mathcal{A}_{l} + e^{-2(l+1)\xi_{1}}\mathcal{D}_{l})
+ ((l-1)(16l-11)e^{2\xi_{1}} - (32l^{2}-3l-8)
+ 8(l+2)(2l-1)e^{-2\xi_{1}})(e^{-\xi_{1}}\mathcal{B}_{l} + e^{-2l\xi_{1}}\mathcal{C}_{l}) \right].$$
(B 4)

REFERENCES

- BERG, H. C. 2000 Motile behavior of bacteria. Phys. Today 53 (1), 24-30.
- BERKE, A. P., TURNER, L., BERG, H. C. & LAUGA, E. 2008 Hydrodynamic attraction of swimming microorganisms by surfaces. *Phys. Rev. Lett.* **101**, 038102.
- BLAKE, J. R. 1971a Self propulsion due to oscillations on the surface of a cylinder at low Reynolds number. *Bull. Austral. Math. Soc.* **5** (02), 255–264.
- BLAKE, J. R. 1971b A spherical envelope approach to ciliary propulsion. J. Fluid Mech. 46 (1), 199–208
- BLAKE, J. R. & CHWANG, A. T. 1974 Fundamental singularities of viscous flow. *J. Engng Maths* 8 (1), 23–29.
- BRENNER, H. 1961 The slow motion of a sphere through a viscous fluid towards a plane surface. *Chem. Engng Sci.* **16** (3), 242–251.
- Brenner, H. 1964 Slow viscous rotation of an axisymmetric body within a circular cylinder of finite length. *Appl. Sci. Res.* **13** (1), 81–120.
- BRUMLEY, D. R., WAN, K. Y., POLIN, M. & GOLDSTEIN, R. E. 2014 Flagellar synchronization through direct hydrodynamic interactions. *eLife* 3, e02750.
- CATES, M. E., MARENDUZZO, D., PAGONABARRAGA, I. & TAILLEUR, J. 2010 Arrested phase separation in reproducing bacteria creates a generic route to pattern formation. *Proc. Natl Acad. Sci. USA* 107 (26), 11715–11720.
- CISNEROS, L. H., KESSLER, J. O., GANGULY, S. & GOLDSTEIN, R. E. 2011 Dynamics of swimming bacteria: transition to directional order at high concentration. *Phys. Rev.* E **83** (6), 061907.
- CONTINO, M., LUSHI, E., TUVAL, I., KANTSLER, V. & POLIN, M. 2015 Microalgae scatter off solid surfaces by hydrodynamic and contact forces. *Phys. Rev. Lett.* **115** (25), 258102.
- Cox, R. G. & Brenner, H. 1967 The slow motion of a sphere through a viscous fluid towards a plane surface II. Small gap widths, including inertial effects. *Chem. Engng Sci.* **22** (12), 1753–1777.
- CROWDY, D. G. 2011 Treadmilling swimmers near a no-slip wall at low Reynolds number. *Intl J. Non-linear Mech.* **46** (4), 577–585.
- CROWDY, D. G. 2013 Wall effects on self-diffusiophoretic Janus particles: a theoretical study. *J. Fluid Mech.* **735**, 473–498.
- CROWDY, D. G., LEE, S., SAMSON, O., LAUGA, E. & HOSOI, A. E. 2011 A two-dimensional model of low-Reynolds number swimming beneath a free surface. *J. Fluid Mech.* 681, 24–47.
- DAVIS, A. M. J. & CROWDY, D. G. 2015 Matched asymptotics for a spherical low-Reynolds-number treadmilling swimmer near a rigid wall. *IMA J. Appl. Maths* **80** (3), 634–650.
- DEAN, W. R. & O'NEILL, M. E. 1963 A slow motion of viscous liquid caused by the rotation of a solid sphere. *Mathematika* **10** (01), 13–24.
- DENISSENKO, P., KANTSLER, V., SMITH, D. J. & KIRKMAN-BROWN, J. 2012 Human spermatozoa migration in microchannels reveals boundary-following navigation. *Proc. Natl Acad. Sci. USA* **109** (21), 8007–8010.
- DI LEONARDO, R., ANGELANI, L., DELL'ARCIPRETE, D., RUOCCO, G., IEBBA, V., SCHIPPA, S., CONTE, M. P., MECARINI, F., DE ANGELIS, F. & DI FABRIZIO, E. 2010 Bacterial ratchet motors. *Proc. Natl Acad. Sci. USA* **107** (21), 9541–9545.
- DI LEONARDO, R., DELL'ARCIPRETE, D., ANGELANI, L. & IEBBA, V. 2011 Swimming with an image. *Phys. Rev. Lett.* **106** (3), 038101.
- DILUZIO, W. R., TURNER, L., MAYER, M., GARSTECKI, P., WEIBEL, D. B., BERG, H. C. & WHITESIDES, G. M. 2005 *Escherichia coli* swim on the right-hand side. *Nature* 435 (7046), 1271–1274.
- DOMBROWSKI, C., CISNEROS, L., CHATKAEW, S., GOLDSTEIN, R. E. & KESSLER, J. O. 2004 Self-concentration and large-scale coherence in bacterial dynamics. *Phys. Rev. Lett.* **93** (9), 098103.
- DRESCHER, K., DUNKEL, J., CISNEROS, L. H., GANGULY, S. & GOLDSTEIN, R. E. 2011 Fluid dynamics and noise in bacterial cell-cell and cell-surface scattering. *Proc. Natl Acad. Sci. USA* **108** (27), 10940–10945.

- DRESCHER, K., GOLDSTEIN, R. E., MICHEL, N., POLIN, M. & TUVAL, I. 2010 Direct measurement of the flow field around swimming microorganisms. *Phys. Rev. Lett.* **105**, 168101.
- DRESCHER, K., LEPTOS, K. C., TUVAL, I., ISHIKAWA, T., PEDLEY, T. J. & GOLDSTEIN, R. E. 2009 Dancing *Volvox*: hydrodynamic bound states of swimming algae. *Phys. Rev. Lett.* **102** (16), 168101.
- Dreyfus, R., Baudry, J., Roper, M. L., Fermigier, M., Stone, H. A. & Bibette, J. 2005 Microscopic artificial swimmers. *Nature* 437 (7060), 862–865.
- DUNKEL, J., HEIDENREICH, S., DRESCHER, K., WENSINK, H. H., BÄR, M. & GOLDSTEIN, R. E. 2013 Fluid dynamics of bacterial turbulence. *Phys. Rev. Lett.* **110** (22), 228102.
- EHLERS, K. M., SAMUEL, A. D., BERG, H. C. & MONTGOMERY, R. 1996 Do cyanobacteria swim using traveling surface waves? *Proc. Natl Acad. Sci. USA* 93 (16), 8340–8343.
- FRYMIER, P. D., FORD, R. M., BERG, H. C. & CUMMINGS, P. T. 1995 Three-dimensional tracking of motile bacteria near a solid planar surface. *Proc. Natl Acad. Sci. USA* 92 (13), 6195–6199.
- GOLDMAN, A. J., COX, R. G. & BRENNER, H. 1966 The slow motion of two identical arbitrarily oriented spheres through a viscous fluid. *Chem. Engng Sci.* 21, 1151–1170.
- GOLDMAN, A. J., COX, R. G. & BRENNER, H. 1967a Slow viscous motion of a sphere parallel to a plane wall I. Motion through a quiescent fluid. *Chem. Engng Sci.* 22 (4), 637–651.
- GOLDMAN, A. J., COX, R. G. & BRENNER, H. 1967b Slow viscous motion of a sphere parallel to a plane wall II. Couette flow. Chem. Engng Sci. 22 (4), 653–660.
- GOLESTANIAN, R., LIVERPOOL, T. B. & ADJARI, A. 2005 Propulsion of a molecular machine by asymmetric distribution of reaction products. *Phys. Rev. Lett.* **94**, 220801.
- GOLESTANIAN, R., LIVERPOOL, T. B. & ADJARI, A. 2007 Designing phoretic micro-and nano-swimmers. New J. Phys. 9, 126.
- HAPPEL, J. & BRENNER, H. 1983 Low Reynolds Number Hydrodynamics. Martinus Nijhoff.
- HAPPEL, J. & PFEFFER, R. 1960 The motion of two spheres following each other in a viscous fluid. AIChE J. 6, 129–133.
- HIGDON, J. J. L. 1979 The generation of feeding currents by flagellar motions. *J. Fluid Mech.* **94** (02), 305–330.
- HOWSE, J. R., JONES, R. A. L., RYAN, A. J., GOUGH, T., VAFABAKHSH, R. & GOLESTANIAN, R. 2007 Self-motile colloidal particles: from directed propulsion to random walk. *Phys. Rev. Lett.* 99 (4), 048102.
- ISHIKAWA, T., SIMMONDS, M. P. & PEDLEY, T. J. 2006 Hydrodynamic interaction of two swimming model micro-organisms. *J. Fluid Mech.* **568**, 119–160.
- JEFFERY, G. B. 1912 On a form of the solution of Laplace's equation suitable for problems relating to two spheres. *Proc. R. Soc. Lond.* A 109–120.
- JEFFERY, G. B. 1915 On the steady rotation of a solid of revolution in a viscous fluid. *Proc. Lond. Math. Soc.* **2** (1), 327–338.
- JEFFERY, G. B. 1922 The rotation of two circular cylinders in a viscous fluid. *Proc. R. Soc. Lond.* A **101** (709), 169–174.
- JEFFREY, D. J. & ONISHI, Y. 1981 The slow motion of a cylinder next to a plane wall. Q. J. Mech. Appl. Maths 34 (2), 129–137.
- KANTSLER, V., DUNKEL, J., POLIN, M. & GOLDSTEIN, R. E. 2013 Ciliary contact interactions dominate surface scattering of swimming eukaryotes. *Proc. Natl Acad. Sci. USA* 110 (4), 1187–1192.
- KANWAL, R. P. 1961 Slow steady rotation of axially symmetric bodies in a viscous fluid. *J. Fluid Mech.* **10** (01), 17–24.
- KIM, S. & KARRILA, S. J. 2013 *Microhydrodynamics: Principles and Selected Applications*. Courier Corporation.
- KOUMAKIS, N., LEPORE, A., MAGGI, C. & DI LEONARDO, R. 2013 Targeted delivery of colloids by swimming bacteria. *Nat. Commun.* 4, 2588.
- LAUGA, E. 2014 Locomotion in complex fluids: integral theorems. Phys. Fluids 26 (8), 081902.
- LAUGA, E., DILUZIO, W. R., WHITESIDES, G. M. & STONE, H. A. 2006 Swimming in circles: motion of bacteria near solid boundaries. *Biophys. J.* **90** (2), 400–412.

- LAUGA, E. & POWERS, T. R. 2009 The hydrodynamics of swimming microorganisms. *Rep. Prog. Phys.* **72** (9), 096601.
- LESHANSKY, A. M. & KENNETH, O. 2008 Surface tank treading: propulsion of Purcell's toroidal swimmer. *Phys. Fluids* **20** (6), 063104.
- LESHANSKY, A. M., KENNETH, O., GAT, O. & AVRON, J. E. 2007 A frictionless microswimmer. New J. Phys. 9 (5), 145.
- LI, G. & TANG, J. X. 2009 Accumulation of microswimmers near a surface mediated by collision and rotational brownian motion. *Phys. Rev. Lett.* **103** (7), 078101.
- LIGHTHILL, M. J. 1952 On the squirming motion of nearly spherical deformable bodies through liquids at very small Reynolds numbers. *Commun. Pure Appl. Maths* **5** (1052), 109–118.
- LIRON, N. & MOCHON, S. 1976 Stokes flow for a Stokeslet between two parallel flat plates. *J. Engng Maths* **10** (4), 287–303.
- LIRON, N. & SHAHAR, R. 1978 Stokes flow due to a Stokeslet in a pipe. J. Fluid Mech. 86 (04), 727–744
- LOPEZ, D. & LAUGA, E. 2014 Dynamics of swimming bacteria at complex interfaces. *Phys. Fluids* **26** (7), 071902.
- MAGARIYAMA, Y., ICHIBA, M., NAKATA, K., BABA, K., OHTANI, T., KUDO, S. & GOTO, T. 2005 Difference in bacterial motion between forward and backward swimming caused by the wall effect. *Biophys. J* 88 (5), 3648–3658.
- MAGARIYAMA, Y., SUGIYAMA, S. & KUDO, S. 2001 Bacterial swimming speed and rotation rate of bundled flagella. *FEMS Microbiol. Lett.* **199** (1), 125–129.
- MAJUMDAR, S. R. & O'NEILL, M. E. 1977 On axisymmetric Stokes flow past a torus. Z. Angew. Math. Phys. 28 (4), 541–550.
- MALEČEK, K. & NÁDENÍK, Z. 2001 On the inductive proof of Legendre addition theorem. *Stud. Geophys. Geod.* 45 (1), 1–11.
- MARCHETTI, M. C., JOANNY, J. F., RAMASWAMY, S., LIVERPOOL, T. B., PROST, J., RAO, M. & SIMHA, R. A. 2013 Hydrodynamics of soft active matter. *Rev. Mod. Phys.* 85 (3), 1143–1189.
- MASOUD, H. & STONE, H. A. 2014 A reciprocal theorem for Marangoni propulsion. *J. Fluid Mech.* **741**, R4.
- MICHELIN, S. & LAUGA, E. 2015a Autophoretic locomotion from geometric asymmetry. *Eur. Phys.* J. E **38** (2), 1–16.
- MICHELIN, S. & LAUGA, E. 2015b A reciprocal theorem for boundary-driven channel flows. *Phys. Fluids* 27 (11), 111701.
- MOZAFFARI, A., SHARIFI-MOOD, N., KOPLIK, J. & MALDARELLI, C. 2016 Self-diffusiophoretic colloidal propulsion near a solid boundary. *Phys. Fluids* **28** (5), 053107.
- O'NEILL, M. E. 1964 A slow motion of viscous liquid caused by a slowly moving solid sphere. *Mathematika* **11** (01), 67–74.
- O'NEILL, M. E. & MAJUMDAR, R. 1970a Asymmetrical slow viscous fluid motions caused by the translation or rotation of two spheres. Part I. The determination of exact solutions for any values of the ratio of radii and separation parameters. Z. Angew. Math. Phys. 21 (2), 164–179.
- O'NEILL, M. E. & MAJUMDAR, S. R. 1970b Asymmetrical slow viscous fluid motions caused by the translation or rotation of two spheres. Part II. Asymptotic forms of the solutions when the minimum clearance between the spheres approaches zero. Z. Angew. Math. Phys. 21 (2), 180–187.
- O'NEILL, M. E. & RANGER, K. B. 1979 On the rotation of a rotlet or sphere in the presence of an interface. *Intl J. Multiphase Flow* 5 (2), 143–148.
- O'NEILL, M. E. & STEWARTSON, K. 1967 On the slow motion of a sphere parallel to a nearby plane wall. *J. Fluid Mech.* 27 (04), 705–724.
- O'TOOLE, G., KAPLAN, H. B. & KOLTER, R. 2000 Biofilm formation as microbial development. Ann. Rev. Microbiol. **54** (1), 49–79.
- PAK, O. S. & LAUGA, E. 2014 Generalized squirming motion of a sphere. *J. Engng Maths* 88 (1), 1–28.

- PAPAVASSILIOU, D. & ALEXANDER, G. P. 2015 The many-body reciprocal theorem and swimmer hydrodynamics. *Europhys. Lett.* **110** (4), 44001.
- PAXTON, W. F., SEN, A. & MALLOUK, T. E. 2005 Motility of catalytic nanoparticles through self-generated forces. *Chem. Eur. J.* 11 (22), 6462–6470.
- PAYNE, L. E. & PELL, W. H. 1960 The Stokes flow problem for a class of axially symmetric bodies. *J. Fluid Mech.* 7 (04), 529–549.
- PEDLEY, T. J. & KESSLER, J. O. 1992 Hydrodynamic phenomena in suspensions of swimming microorganisms. *Annu. Rev. Fluid Mech.* 24, 313–358.
- POPESCU, M. N., TASINKEVYCH, M. & DIETRICH, S. 2011 Pulling and pushing a cargo with a catalytically active carrier. *Europhys. Lett.* **95** (2), 28004.
- POZRIKIDIS, C. 1992 Boundary Integral and Singularity Methods for Linearized Viscous Flow. Cambridge University Press.
- PURCELL, E. M. 1977 Life at low Reynolds number. Am. J. Phys. 45 (1), 3-11.
- Pushkin, D. O., Shum, H. & Yeomans, J. M. 2013 Fluid transport by individual microswimmers. J. Fluid Mech. 726, 5–25.
- RAMASWAMY, S. 2010 The mechanics and statistics of active matter. *Annu. Rev. Condens. Matter Phys.* 1, 323–345.
- ROTHSCHILD, L. 1963 Non-random distribution of bull spermatozoa in a drop of sperm suspension. *Nature* **198** (488), 1221–1222.
- RÜCKNER, G. & KAPRAL, R. 2007 Chemically powered nanodimers. *Phys. Rev. Lett.* **98** (15), 150603. SHARIFI-MOOD, N., MOZAFFARI, A. & CÓRDOVA-FIGUEROA, U. M. 2016 Pair interaction of catalytically active colloids: from assembly to escape. *J. Fluid Mech.* **798**, 910–954.
- SNEDDON, I. N. 1956 Special Functions of Mathematical Physics and Chemistry. Oliver and Boyd. SPAGNOLIE, S. E. & LAUGA, E. 2012 Hydrodynamics of self-propulsion near a boundary: predictions and accuracy of far-field approximations. J. Fluid Mech. 700, 105–147.
- SQUIRES, T. M. & BAZANT, M. Z. 2004 Induced-charge electro-osmosis. J. Fluid Mech. 509, 217–252.
- STIMSON, M. & JEFFERY, G. B. 1926 The motion of two spheres in a viscous fluid. *Proc. R. Soc. Lond.* A **111**, 110–116.
- STONE, H. A. & SAMUEL, A. D. T. 1996 Propulsion of microorganisms by surface distortions. *Phys. Rev. Lett.* 77 (19), 4102–4104.
- TAKAGI, D., PALACCI, J., BRAUNSCHWEIG, A. B., SHELLEY, M. J. & ZHANG, J. 2014 Hydrodynamic capture of microswimmers into sphere-bound orbits. *Soft Matt.* **10**, 1784–1789.
- TAYLOR, G. I. 1951 Analysis of the swimming of microscopic organisms. *Proc. R. Soc. Lond.* A **209** (1099), 447–461.
- TAYLOR, G. I. 1952 The action of waving cylindrical tails in propelling microscopic organisms. *Proc. R. Soc. Lond.* A 225–239.
- VALADARES, L. F., TAO, Y.-G., ZACHARIA, N. S., KITAEV, V., GALEMBECK, F., KAPRAL, R. & OZIN, G. A. 2010 Catalytic nanomotors: self-propelled sphere dimers. *Small* 6 (4), 565–572.
- WEIBEL, D. B., GARSTECKI, P., RYAN, D., DILUZIO, W. R., MAYER, M., SETO, J. E. & WHITESIDES, G. M. 2005 Microoxen: microorganisms to move microscale loads. *Proc. Natl Acad. Sci. USA* **102** (34), 11963–11967.
- WHITTAKER, E. T. & WATSON, G. N. 1996 A Course of Modern Analysis. Cambridge University Press.
- WIOLAND, H., WOODHOUSE, F. G., DUNKEL, J., KESSLER, J. O. & GOLDSTEIN, R. E. 2013 Confinement stabilizes a bacterial suspension into a spiral vortex. *Phys. Rev. Lett.* **110** (26), 268102.
- Wu, X.-L. & Libchaber, A. 2000 Particle diffusion in a quasi-two-dimensional bacterial bath. *Phys. Rev. Lett.* **84** (13), 3017–3020.
- ZARGAR, R., NAJAFI, A. & MIRI, M. 2009 Three-sphere low-Reynolds-number swimmer near a wall. *Phys. Rev.* E **80** (2), 026308.