THE CANADIAN JOURNAL OF NEUROLOGICAL SCIENCES

LE JOURNAL CANADIEN DES SCIENCES NEUROLOGIQUES

Problems in the Diagnosis of Progressive Supranuclear Palsy (Steele-Richardson-Olszewski Syndrome)	
Andrew John Lees, Gerald Malcolm Stern, and Roman Stefan Kocen	167
Multiple Sclerosis Treated with Antithymocyte Globulin — A Five Year Follow Up	175
Timing of the Electroretinogram Response and Dark Adaptation Jean Real Brunette and Gilles Lafond	179
Lipotropin, Melanotropin and Endorphin: In Vivo Catabolism and Entry into Cerebrospinal Fluid	183
The Neural Hypothesis of Muscular Dystrophy — A Review of	103
Recent Experimental Evidence with particular reference to the Duchenne form	189
The Uptake of 3H(G)L Leucine into Single Muscle Fibers in Charcot-Marie-Tooth Disease	199
The Syndrome of Camitine Deficiency: Morphological and Metabolic Correlations in Two Cases	205
The Prolonged Anticonvulsant Action of Taurine on Genetically Determined Seizure-susceptibility	215
Long Term Induction of Kindled Seizures in Rats: Internemispheric Factors	223
Regulation of Brain Pyruvate Dehydrogenase Multienzyme Complex T. T. Ngo and A. Barbeau	231
Dominantly Inherited Hypertrophic Neuropathy	239
Hot Water Epilepsy	247
Hydranencephaly in Association with Roberts Syndrome Chris E. U. Ekong and Bohdan Rozdilsky	253
Paraganglioma of the Filum Terminale	257

MAY 1978

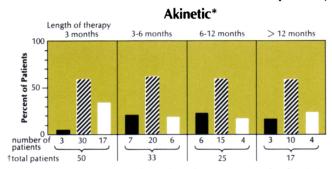


a new oral anticonvulsant from 'Roche' research

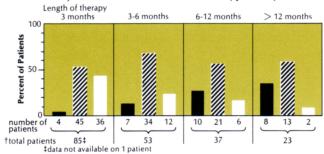
RIVOTRIL, with specific and potent anticonvulsant properties, is a new benzodiazepine in the same family as Librium®, Valium® and Dalmane® Roche®. It is therefore characterized by the same high degree of safety and efficacy.

- used alone or as an adjunct, RIVOTRIL can reduce the frequency and/or severity of akinetic, myoclonic and petit mal variant (Lennox-Gastaut syndrome) seizures.
- it may be of value as principal medication in petit mal where succinimide therapy has failed.
- the most frequently noted side effects, drowsiness and ataxia, generally are dose related and can often be controlled by dosage adjustments.

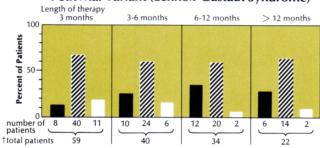
Effect of RIVOTRIL on seizure frequency

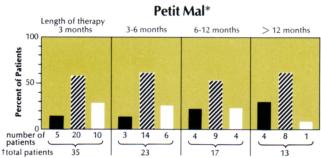


Myoclonic with and without Hypsarrhythmia*



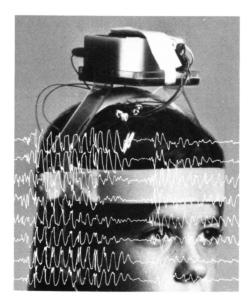
Petit Mal Variant (Lennox-Gastaut Syndrome)*





- Seizures 100% controlled
- Seizures better than 50% reduced in frequency
- ☐ Seizures uncontrolled
- * Data on file, Hoffmann-La Roche Limited
- †Patients dropped from the study for a variety of reasons as well as those treated for less than 12 months account for the decrease in total patient population.

An important aid in the management of minor seizures



Noninvasive EEG telemetry device used to monitor patients in studies evaluating RIVOTRIL.

Rivotril® (clonazepam) **Brief Prescribing Information**

RIVOTRIL is a benzodiazepine and has sedative, hypnotic, and anticonvulsant properties characteristic of this class of drugs. As an anticonvulsant, it decreases the frequency, amplitude, duration, and spread of discharges in minor motor seizures and suppresses the spike-and-wave discharge in absence seizures.

The maximum blood level of clonazepam after a single oral dose is reached within 1 to 2 hours. The half-life of clonazepam is approximately 18 to 50 hours, and the main route of excretion is in the urine.

Indications

RIVOTRIL has been found useful when used alone or as an adjunct in the management of myoclonic and akinetic seizures and petit mal variant (Lennox-Gastaut syndrome).

RIVOTRIL may also be of value in patients with petit mal (absence spells) who have failed to respond satisfactorily to succinimides. If a loss of anticonvulsant effect occurs, dosage adjustment may re-establish efficacy in some cases.

Contraindications

In patients with:

- known hypersensitivity to benzodiazepines
- significant liver disease
- narrow-angle glaucoma

RIVOTRIL should be used by women of child-bearing potential only when the expected benefits to the patient warrant the possible risks to the fetus. Women who become pregnant should consult their physician promptly with regard to continuing antiepileptic medication.

Mothers receiving RIVOTRIL should not breast feed their infants.

Because adverse effects may possibly become apparent only after years of administration, a risk/benefit consideration of long-term use of RIVOTRIL is important in pediatric patients.

The use of multiple anticonvulsants may increase CNS-depressant effects and the dosage of each drug may need adjustment to obtain the

To avoid precipitation of status epilepticus, abrupt withdrawal of RIVOTRIL must be avoided. Substitution of another anticonvulsant may be indicated during RIVOTRIL withdrawal.

In a very few patients, RIVOTRIL may cause a paradoxical increase in seizure activity or new types of seizures. RIVOTRIL may precipitate the onset of grand mal or increase its incidence. The addition of appropriate anticonvulsants or an increase in their dosage may be necessary.

Patients should be cautioned against engaging in hazardous occupations requiring complete mental alertness, and should also be warned against the concomitant use of alcohol or other CNS-depressant drugs

Patients who may be prone to increase drug dosage on their own should be monitored carefully when receiving RIVOTRIL, as benzodiazepines have produced habituation, dependence, and withdrawal symptoms.

RIVOTRIL should be administered with caution to patients with impaired renal function.

Periodic liver function tests and blood counts are recommended during long-term therapy with RIVOTRIL.

Treatment with RIVOTRIL should be instituted with caution in patients with chronic respiratory disease, because of the possibility of hypersecretion in the upper respiratory passages.

Adverse reactions

Drowsiness has occurred in 50% and ataxia in 30% of the patients treated with RIVOTRIL. In some cases these effects have diminished with time. Behaviour problems have been noted in approximately 25% and increased salivation in 7% of the patients.

Please see product monograph for a complete list of other possible adverse reactions.

Dosage and administration

Dosage of RIVOTRIL must be determined for each patient according to clinical response and tolerance. Dosage depends, above all, on the age of the patient.

The daily requirement should be given in 2 or 3 divided doses. If the doses are not equal, the larger dose should be given before retiring. Children up to 10 years or 30 kg: In order to minimize drowsiness, the initial dosage should usually be between 0.01 and 0.03 mg/kg/day and must not exceed 0.05 mg/kg/day.

The dosage should be increased by 0.25 to 0.5 mg/day every third day, unless seizures are controlled or side effects intervene, until a maintenance dosage of 0.1 to 0.2 mg/kg/day has been reached.

Adults: The initial dosage should not exceed 1.5 mg/day.

The dosage should be increased by 0.5 to 1 mg every third day, until seizures are controlled or side effects intervene. The recommended maintenance dosage for adults is 8 to 10 mg/day in 3 divided doses. Dosages in excess of 20 mg/day should be administered with caution.

Whenever RIVOTRIL is added to an anticonvulsant regimen, it should be borne in mind that the use of multiple anticonvulsants may result in increased depressant adverse effects.

Supply


Scored tablets, 0.5 and 2 mg. Bottles of 100.

®Reg. Trade Marks

Full prescribing information on request.



For the management of Vertigo in Meniere's disease





A decade of clinical success in Canada

Chemically Unique Vasoactivé Compound

- Vascular responses similar to those of histamine^{1,2}
- Tends to restore, not depress vestibular response^{3,4}

May Increase Blood Flow To Inner Ear

- Increases cochlear blood flow in experimental animals5,6
- Increases basilar and labyrinthine artery flow in canine studies7,8

Demonstrated Efficacy and Patient Acceptance

- Reduces the number and severity of vertigo attacks 9, 10
- Suitable for long term management^{9, 10}
- Effective when other medications failed 9, 10
- Well tolerated 2, 3, 4, 9, 10

histaminic - not antihistaminic often a more helpful approach

- REFERENCES

 1. Hunt, W.H., and Fosbinder, R. J.: A study of some beta-2, and 4, pyridylalkylamines.

 J. Pharmacol. & Exper. Therap. 75:299 (August) 1942.

 2. Horton, B.T., and von Leden, H.: Chinical use of beta-2-pyridylalkylamines. Part I. Proceedings of the Staff Meetings of The Mayo Climic 37:692 (Dec. 5) 1962.

 3. Bertrand, R. A.: Memiere's disease: Subjective and objective evaluation of medical treatment with betahistine HCl. Acta oto-larying. Supplement 305:48, 1972.

 4. Wilmot, T. J.: An objective study of the effect of betahistine hydrochloride on hearing and vestibular function tests in patients with Memiere's disease. J. Larying & Otol. 85:369 (Aprill) 1971.

 5. Snow, J. B., J., and Suga, F.: Labyrinthine vesodiators. And. Arch. Otolarying. 97:365 (May) 1973.

 6. Martinez, D. M.: The effect of Seric (betahistine hydrochloride) on the circulation of the inner ear in experimental animals. Acta otolarying. Supplement 305:29, 1972.

 7. Anderson, W. D., and Kubicek, W. G.: Effects of betahistine HCl, incotinic acid, and histamine on basilar blood flow in aneisthetized dogs. Stroke 2:409 (July August) 1971.

 8. Kubicek, W. G. and Anderson, W. D.: Blood Flow Changes mito the Dog Labyrinthine Arteries. Presented at the American Academy of Ophthalmology and Otolaryingology, Chicago. October 29-hovember 2, 1967.

 9. Gugy, R. M.: Memere's disease (Freliminary report of a new treatment). Applied Therapeutics 12:25 (August) 1970.

 10. Hommes, O. R.: A study of the efficacy of betahistine in Meniere's syndrome. Acta oto-larying. Supplement 305:70, 1972.

 PRESCRIBING INFORMATION

PRESCRIBING INFORMATION

PRESCRIBING INFORMATION

DESCRIPTION AND CHEMISTRY: SERC is the proprietary name for a histamine-like drug generically designated as betahistine hydrochloride.

INDICATIONS: SERC may be of value in reducing the episodes of vertigo in Meniere's disease.

No claim is made for the effectiveness of SERC in the symptomatic treatment of any form of vertigo other than that associated with Meniere's disease.

No claim is made for the effectiveness of SERC in the symptomatic treatment of any form of vertigo other than that associated with Meniere's disease.

NoSAGE AND ADMINISTRATION: The usual adult dosage has been one to two tablets (4 mg. each) administered orally three times a day.

Recommended starting dose is two tablets three times daily. Therapy is then adjusted as needed to maintain patient response. The dosage has ranged from two tablets per day to eight tablets per day. No more than eight tablets are recommended for use in children. As with all drugs, SERC (betahistine hydrochloride) is not recommended for use in children. As with all drugs, SERC should be kept out of reach of children.

CONTRAINDICATIONS: Several patients with a history of peptic ulcer have experienced an exacerbation of symptoms while using SERC. Although no causal relation has been established SERC is contraindicated in the presence of peptic ulcer and in patients with a history of this condition. SERC is also contraindicated in patients with pheochromocytoma.

PRECAUTIONS: Although clinical intolerance to SERC by patients with bronchial asthma has not been demonstrated, caution should be exercised if the drug is used in these patients.

USE IN PRECINANCY: The safety of SERC in pregnancy has not been established. Therefore, its use in pregnancy or lactation, or in women of childbearing age requires that its potential benefits be weighted against the possible risks.

ADVERSE REACTIONS: Occasional patients have experienced gastric upset, nausea and headache.

HOW SUPPLIED: Scored tablets of 4 mg each in bottles of 100 tablets.





THE CANADIAN JOURNAL OF NEUROLOGICAL SCIENCES LE JOURNAL CANADIEN DES SCIENCES NEUROLOGIQUES

Editorial Advisory Board

C. Miller Fisher Boston

J. C. Richardson Toronto Donald B. Tower Bethesda Frank B. Walsh *Baltimore*

Editorial Board

Murray L. Barr London

Donald W. Baxter Montreal

Claude Bertrand *Montreal*

Guy Courtois Montreal

John G. Humphrey Toronto

Alan J. McComas Hamilton

Douglas A. McGreal *Toronto*

George Monckton Edmonton

D. G. Montemurro *London*

T. P. Morley *Toronto*

Dwight Parkinson Winnipeg

J. W. Phillis Saskatoon

Louis J. Poirier Quebec T. B. Rasmussen Montreal

Neil B. Rewcastle

J. C. Szerb *Halifax*

Margaret W. Thompson *Toronto*

Juhn A. Wada *Vancouver*

Leonhard S. Wolfe *Montreal*

Associate Editor

André Barbeau Montreal

THE EDITORIAL BOARD wishes to publish original work in the basic and clinical neurosciences on the understanding that it has not been and will not be published elsewhere. Review articles on timely subjects will be accepted. Manuscripts must be in duplicate including illustrations. One of the copies must be the original, ribbon copy. Manuscripts should be typed double spaced, on white paper.

Papers will be accepted in French or English. All papers should be accompanied by a short résumé in both languages. The résumé translation will be done by the editorial board if requested.

Papers should be identified only by the full name of the author, or authors, and the name of the place in which the work was done.

ILLUSTRATIONS: Photographs shouldbe unmounted on glossy paper and show magnification scale. They should be marked on the back with figure number, title of paper and name of author

Diagrams should be in India ink and large enough to be informative after reduction.

All illustrations should be referred to as figures, numbered consecutively, not included in the body of the text and

Editor R. T. Ross

Winnipeg

all captions should be typed on a separate piece of paper.

Colored illustrations cannot usually be accepted unless the author is prepared to assist with the cost of reproduction.

REFERENCES to authors outside the context of the sentence should read (Name, Year). i.e. "However, a recent study (Bird and Iverson, 1975) showed a decreased, etc." Authors mentioned within the context of the sentence should read Name (Year). "i.e. . . . twenty years since Ecker and Reimenshender (1951) demonstrated, etc." References should be typed in alphabetical order on a separate sheet and include author's name, initials, year, title, publication, volume, first and last page, i.e. Isacson, P. (1967). Myxoviruses and autoimmunity. Progress in Allergy, 10, 256-292. Abbreviations should be the same as those used in Cumulated Index Medicus.

Textbook references should include name of text, author's name, page number, publisher and city.

REPRINTS: Fifty reprints will be supplied free if ordered when the galley proofs are returned. More may be ordered at a nominal charge. Corrections and changes in the galley proofs, apart from printer's errors may be charged to the author.

Editorial Assistant

Angela B. Ross Winnipeg

This journal is indexed by Index Medicus, Excerpta Medica and Current Contents — Clinical Practice and Life Science.

SUBSCRIPTIONS: This journal is issued four times a year. The annual rate is \$24.00 for Canada and the U.S.A., \$26.00 elsewhere. Internes, Residents, Pre- and Post-Doctoral Students, \$12.00 per annum. Single copies \$10.00 each.

ADVERTISING: Enquiries regarding advertising space and rates should be directed to LEX LTD. VANCO PUBLICATIONS, 190 Main Street, Unionville, Ontario L3R 2G9. Telephone — (416) 297-2030.

All communications, manuscripts, subscriptions, etc., should be sent to the Editor, at 700 William Avenue, Room GF543, Winnipeg, Manitoba R3E 0Z3 Canada.

COPYRIGHT © 1978 by THE CANA-DIAN JOURNAL OF NEUROLOGICAL SCIENCES INC. No part of this journal may be reproduced in any form without the prior permission of The Canadian Journal of Neurological Sciences.

Printed by The Public Press Limited, 1760 Ellice Avenue, WINNIPEG, Manitoba R3H 0B6.

Mailed under second class registration number 3307. Postage paid at Winnipeg, Manitoba.

Problems inthe Diagnosis of Progressive Supranuclear Palsy (Steele-Richardson- Olszewski Syndrome) — George David Perkin, Andrew John Lees, Gerald Malcolm Stern,	
and Roman Stefan Kocen	. 167
Multiple Sclerosis Treated with Antithymocyte Globulin — A Five Year Follow Up	
L. F. Kastrukoff, D. R. McLean, T. A. McPherson	. 175
Timing of the Electroretinogram Response and Dark Adaptation	
Jean Real Brunette and Gilles Lafond	. 179
Lipotropin, Melanotropin and Endorphin: In Vivo Catabolism and Entry into	400
Cerebrospinal Fluid — P. D. Pezalla, M. Lis, N. G. Seidah, and M. Chretien	. 183
The Neural Hypothesis of Muscular Dystrophy — A Review of Recent Experimental	400
Evidence with particular reference to the Duchenne form — R. E. P. Sica and A. J. McComas	. 189
The Uptake of 3H(G)L Leucine into Single Muscle Fibers in	
Charcot-Marie-Tooth Disease — George Monckton and Halyna Marusyk	. 199
The Syndrome of Carnitine Deficiency: Morphological and Metabolic Correlations	
in Two Cases — G. Scarlato, G. Pellegrini, C. Cerri, G. Meola, and A. Veicsteinas	. 205
The Prolonged Anticonvulsant Action of Taurine on Genetically Determined	
Seizure-susceptibility — R. Huxtable and H. Laird	. 215
Long Term Induction of Kindled Seizures in Rats: Interhemispheric Factors	
José N. Nobregra and John Gaito	. 223
Regulation of Brain Pyruvate Dehydrogenase Multienzyme Complex T. T. Ngo and A. Barbeau	221
T. T. Ngo and A. Barbeau	. 231
Dominantly Inherited Hypertrophic Neuropathy	
S. K. Mongia, Q. Ghanem, D. Preston, A. J. Lewis, E. A. Atack	. 239
Hot Water Epilepsy — Wanda Szymonowicz and Keith L. Meloff	. 247
Hydranencephaly in Association with Roberts Syndrome	
Chris E. U. Ekong and Bohdan Rozdilsky	. 253
Paraganglioma of the Filum Terminale — Réal Legacé, Claude Delage	
and François Gagné	. 257



INTRODUCING:

THE DISA LINE OF EQUIPMENT FOR ELECTROENCEPHALOGRAPHIC STUDIES.



FEATURES: (All Standard)

- 8 EEG Channels
- 1 EKG Channel + 1 Marker Channel
- Average Recording
- Amplifiers in Electrode Box
- 24 Routine Lead-off Programs
- Sindex Switch
- Electronic Switches
- Automatic Electrode Resistance Indication
- Automatic Deblocking
- Nos Filter System



COMBINED VIDEOGRAPH & RAPISCAN SYSTEM

In addition to Standard 8 & 16 Channel EEG's, DISA also produces a Large Selection of Electrodes and EEG Auxiliary Equipment.

For Example:

- Photo-Phono Stimulators
- Telemeter System
- Recorder Systems
- Videograph
- Rapiscan Systems

Come and see us at the Epilepsy International Symposium, Vancouver, Sept. 10 - 14/78

For further information please phone or write to:

DISA ELECTRONICS LTD., 140 Shorting Road, Scarborough, Ont. M1S 3S6
Telephone: (416) 298-2091 Telex: 065-25137

In USA: DISA Electronics, 779 Susquehanna Ave., Franklin Lakes, N.J. 07417
DISA Electronics, 4676 Admiralty Way, Suite 507, Marine Del Ray, CA 90291

(201) 891-9460

(213) 827-1485



Brief prescribing information Tegretol® 200 mg Carbamazepine

Indications and clinical use

A. Trigeminal Neuralgia:
Tegretol is indicated for the symptomatic relief of pain of trigeminal neuralgia only during periods of exacerbation of true or primary trigeminal neuralgia (tic douloureux). It should not be used preventively during periods of remission. In some patients, Tegretol has relieved glossopharyngeal neuralgia. For patients who fail to respond to Tegretol, or who are sensitive to the drug, recourse to other accepted measures must be recourse to other accepted measures must be

Tegretol is not a simple analgesic and should not be used to relieve trivial facial pains or headaches.

- B. Tegretol has been found useful in:
- the management of psychomotor (temporal lobe) epilepsy and,
- 2) as an adjunct, in some patients with secondary or partial epilepsy with complex

symptomatology or secondarily generalized

when administered in combination with other antiepileptic medication.

Tegretol is essentially ineffective in controlling petit mal, minor motor, myoclonic and predominantly unilateral seizures, and does not prevent the generalization of epileptic discharge.

Contraindications

Tegretol should not be administered to patients with a history of hepatic disease or serious

Tegretol should not be administered immediately before, in conjunction with, or immediately after a monoamine oxidase inhibitor. When it seems desirable to administer Tegretol to a patient who has been receiving an MAO inhibitor, there should be as long a drug-free interval as the clinical condition allows, but in no case should this be less than 14 days. Then the dosage of Tegretol should be low initially, and increased very gradually. very gradually.

Safe use in pregnancy has not been established. Therefore, Tegretol should not be administered during the first three months of pregnancy.

Tegretol should not be given to women of childbearing potential unless, in the opinion of the physician, the expected benefits to the patient outweigh the possible risk to the foetus (See Reproductive Studies). Because of demonstrated toxicity in nursing animals Tegretol should not be administered to nursing mothers. mothers.

Because of the similarity of chemical structure, Tegretol should not be administered to patients with known hypersensitivity to any of the tricyclic compounds, such as amitriptyline, trimipramine, imipramine, or their analogues or metabolites.

Warnings
Although reported infrequently, serious adverse effects have been observed during the use of Tegretol. Agranulocytosis and aplastic anemia have occurred in a few instances with a fatal outcome. Leucopenia, thrombocytopenia and hepatocellular and cholestatic jaundice have also been reported. It is, therefore, important that Tegretol should be used carefully and close clinical and frequent laboratory. and close clinical and frequent laboratory supervision should be maintained throughout treatment in order to detect as early as possible signs and symptoms of a possible blood dyscrasia.

Precautions

Monitoring of Haematological and Other Adverse Reactions:

Complete blood studies, including platelet counts, and evaluation of hepatic and renal function and urinalysis should be carried out before treatment is instituted. Careful clinical and laboratory supervision should be maintained and laboratory supervision should be maintained throughout treatment, including frequent performance of complete blood counts, in order to detect any early signs or symptoms of blood dyscrasia. Should any signs or symptoms or abnormal laboratory findings suggestive of blood dyscrasia or liver disorder occur, Tegretol should be immediately discontinued until the case is carefully reassessed. carefully reassessed.

Urinary Retention and Increased Intraocular

Because of its anticholinergic action, Tegretol should be given cautiously, if at all, to patients with increased intraocular pressure or urinary retention. Such patients should be followed closely while taking the drug.

Occurrence of Behavioural Disorders: Because it is closely related to the other tricyclic drugs, there is some possibility that Tegretol might activate a latent psychosis, or, in elderly patients, produce agitation or confusion, especially when combined with other drugs. Caution should also be exercised in alcoholics.

Use in Patients with Cardiovascular Disorders: Tegretol should be used cautiously in patients with a history of coronary artery disease, organic heart disease, or congestive failure

Driving and Operating Hazardous Machinery Because dizziness and drowsiness are possible side effects of Tegretol, patients should be warned about the possible hazards of operating machinery or driving automobiles.

Adverse reactions:

The reactions which have been most frequently reported with Tegretol are drowsiness, unsteadiness on the feet, vertigo, dizziness, gastrointestinal disturbances, and nausea. These reactions usually occur only during the initial phase of therapy. They have rarely necessitated discontinuing Tegretol therapy, and can be minimized by initiating treatment at a low dosage.

The more serious adverse reactions observed are the haematologic, hepatic, cardiovascular and dermatologic reactions, which require discontinuation of therapy.

The following adverse reactions have been reported:

Haematological reactions: Transitory leucopenia, eosinophilia, leucocytosis, thrombocytopenic purpura, agranulocytosis, macrocytic anemia and aplastic anemia. In a few instances, deaths have occurred.

Hepatic disturbances:

During the long-term administration of Tegretol, abnormalities in liver function tests and cholestatic or hepatocellular jaundice have been observed.

Dermatological reactions:

The following reactions:
The following reactions occurred during treatment
with Tegretol: skin sensitivitiy reactions and
rashes, erythematous rashes, pruritic eruptions,
urticaria, photosensitivity, pigmentary changes,
neurodermatitis and in rare cases Stevens-Johnson syndrome, exfoliative dermatitis, alopecia, diaphoresis, erythema multiforme, erythema nodosum, and aggravation of disseminated lupus erythematosus.

Neurological reactions:
The reactions reported as occurring during treatment with Tegretol include vertigo, somnolence, disturbances of coordination, confusion, headache, fatigue, blurred vision, transient diplopia and oculomotor disturbances, speech disturbances, abnormal involuntary movements and increase in motor seizures. In movements and increase in motor seizures. In addition, peripheral neuritis and paresthesia, depression with agitation, talkativeness, nystagmus, and tinnitus have been reported but only very rarely. There have been some reports of paralysis and other symptoms of cerebral arterial insufficiency but no conclusive relationship to the administration of Tegretol could be established.

Cardiovascular systems:
Recurrence of thrombophlebitis in patients with a prior history of thrombophlebitis, congestive heart failure, aggravation of hypertension, hypotension, syncope and collapse, edema, aggravation of coronary artery disease. Some of these complications have resulted in fatalities.

Other cardiovascular complications (including myocardial infarction and arrhythmia) have been associated with other tricyclic compounds. Whether all these complications are drug-related is not known at this time.

Genitourinary reactions: Urinary frequency, acute urinary retention, oliguria with elevated blood pressure, and impotence. Elevation of BUN, albuminuria and glycosuria also have been observed.

Digestive tract:

Disturbances associated with Tegretol therapy have included nausea, vomiting, gastric or abdominal discomfort, diarrhoea, anorexia and dryness of the mouth and throat, glossitis and stomatitis.

Eyes: There is no conclusive evidence that Tegretol produces pathological changes in the cornea, lens or retina. However, it should be recognized that many phenothiazines and related drugs have been shown to cause eye changes. By analogy, periodic eye examinations, including slit-lamp fundoscopy and tonometry, are recommended.

Other reactions reported during treatment with Tegretol include fever and chills, lymphadenopathy, aching joints and muscles, leg cramps and conjunctivitis.

Dosage and administration
Use in psychomotor and other secondary or partial seizures:

A low initial daily dosage with a gradual increase in dosage is advised. Dosage should be adjusted to the needs of the individual patient.

Initially: 100 to 200 mg once or twice a day depending 100 to 200 mg once or twice a day depending on the severity of the case and previous therapeutic history. The initial dosage is progressively increased, until the best response is obtained, up to 600 mg daily. The usual optimal dosage is 600 mg daily, but occasionally dosages up to 800 to 1000 mg have been used for short periods. As soon as disappearance of seizures has been obtained and maintained. seizures has ben obtained and maintained, dosage should be reduced very gradually until a minimum effective dose is reached.

Use in trigeminal neuralgia:

Use in trigeminal neuralgia:
The initial daily dosage should be small; 200 mg, taken in two doses of 100 mg each is recommended. The total daily dosage can be increased by 200 mg per day until relief of pain is obtained. This is usually achieved at a dosage between 200 and 800 mg daily, but occasionally up to 1200 mg per day may be necessary. As soon as relief of pain has been obtained and maintained, progressive reduction in dosage should be attempted until a minimum effective dosage is attempted until a minimum effective dosage is reached. Because trigeminal neuralgia is characterized by periods of remission, attempts should be made to reduce or discontinue the use of Tegretol at intervals of not more than 3 months, depending upon the individual

Prophylactic use of the drug in trigeminal neuralgia is not recommended.

Tegretol should be taken in two or three divided doses daily, with meals whenever possible.

Dosage forms

Tegretol is available as a 200 mg white, round, single-scored tablet, engraved with signet.

Availability
Bottles of 50 and 500 tablets. Protect from moisture.

References

- Livingston, S.: "Comprehensive Management of Epilepsy in Infancy, Childhood and Adolescence" Springfield, Charles C. Thomas, 1972
- 2. Braunhofer, J.: Med Klin. 60: 343-348, 1965

Lerman, P., and Kivity-Ephraim, S.: Carbamazepine Sole Anticonvulsant for Focal Epilepsy of Childhood. Epilepsia, 15: 229-234, 1974, New York


Full information is available on request.



5052R

SEE OUTSIDE BACK COVER

THE GRASS TEAM IS ALIVE AND GROWING



Grass Instrument Company grows in response to demands for new and promising ways to look at electrocerebral activity. It is the job of our application engineering team to be responsive to your ideas and advise you on the instrumentation that will best meet your clinic and laboratory needs. Clinical EEG labs now use video tape, computers and monitoring devices. Grass Instruments interface directly with these important diagnostic tools. Should you have questions about how best to

record evoked potentials, the potential applications of 8 channel EEG tape cassette systems, telephone transmission or other processing of EEG data, talk to the experts — the engineers from Grass.

GRASS the fine line of EEG recording instruments.



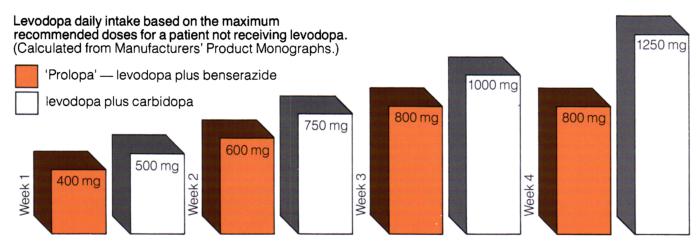
QUINCY, MASS. 02169 • 617/773-0002

Progress for the Parkinsonian Patient

Prolopa



- 1971 Roche was the first to introduce levodopa (Larodopa*), a drug which could substantially improve the life of the Parkinsonian patient.
- 1977 Continuous research and clinical trials enables Roche to introduce 'Prolopa' (levodopa plus the decarboxylase inhibitor benserazide in a 4:1 ratio). 'Prolopa' provides significant advantages for the patient and physician:
 - An equal degree of improvement to that obtained with levodopa alone in the signs and symptoms of Parkinson's disease.¹
 - A marked reduction (approximately fivefold) in the daily dosage of levodopa needed to obtain a satisfactory response from patients.^{2,3}
 - A more rapid clinical response. Maximum benefit achieved in days as opposed to months with levodopa.⁴
 - Less frequent occurrences of the side effects of nausea and vomiting with 'Prolopa' than with levodopa only.⁵
 - A simpler dosage regimen.²
 - Within the range of recommended doses, less levodopa is required to reach optimal dosage for most patients than with the combination of L-dopa plus carbidopa.⁶



'Prolopa': Initially, one capsule b.i.d., increasing by one capsule every three days to a maximum of eight capsules. Combination of levodopa plus carbidopa: Initially ½ tablet b.i.d., increasing by ½ tablet every three days to a maximum of five tablets.

Brief Prescribing Information

Classification

Antiparkinsonism agent

Indications

The treatment of Parkinson's syndrome with the exception of drug-induced parkinsonism

Contraindications

Patients with a known sensitivity to levodopa or benserazide. In patients in whom sympathomimetic amines are contraindicated; in conjunction with monoamine oxidase inhibitors or within two weeks of their withdrawal. Clinical or laboratory evidence of uncompensated cardiovascular, endocrine, renal, hepatic, hematologic or pulmonary disease; in narrow angle glaucoma (may be used in wide-angle glaucoma provided that the intra-ocular pressure remains under control). History of melanoma or with suspicious undiagnosed skin lesions.

Discontinue levodopa therapy at least twelve hours before initiation of 'Prolopa' therapy. To avoid inducing central nervous system side effects (abnormal nervous experiments) dosage of 'Prolopa' 100-25 should be increased gradually. Observe patients for signs of depression with suicidal tendencies or other serious behavioural changes. Exercise caution in patients with a history of psychotic

behavioural changes. Exercise caution in patients with a history of psychotic disorders or who are receiving psychotherapeutic agents such as reserpine, pheno-thiazines or tricycle anti-depressants.

Administer with care to patients with a history of myocardial infarction or who have atrial, nodal or ventricular arrhythmias. The safety of 'Prolopa' in patients under 18 years has not been established. In women of childbearing potential who are or who may become pregnant the anticipated benefits of the drug should be weighed against the possible hazards to mother and fetus. 'Prolopa' about the property of the propert

should not be given to nursing mothers.

Precautions

Patients with a history of convulsive disorders should be treated cautiously with 'Prolopa'. Upper gastrointestinal hemorrhage may occur in patient with a history of peptic ulcer.
Patients who improve on 'Prolopa' therapy should be advised to resume normal

activities gradually as rapid mobilization may increase the risk of injury. 'Prolopa' should be administered with caution to patients on antihypertensive medication.

Adverse Reactions

Abnormal involuntary movements are the most common adverse reactions with Prolopa'. These are usually dose-dependent and may disappear or become tolerable after dose reduction. Periodic oscillations in performance, end-of-

dose akinesia, on-off phenomenon and akinesia paradoxica constitute the most serious problems encountered after prolonged 'Prolopa' therapy. Side effects such as nausea and vomiting, which are frequently observed during the initial stages of levodopa therapy, are much less common in patients treated with 'Prolopa'. Cardiovascular disturbances such as arrhythmias and orthostatic hypotension are less frequent than in patients treated with levodopa along. Perchatric disturbances including mild eating, depressing, agriculture. alone. Psychiatric disturbances including mild elation, depression, anxiety, agitation, aggression, hallucinations and delusions are also encountered.

Recommended initial dose is one capsule of 'Prolopa' 100-25 once or twice a day. This dose may be carefully increased by one capsule every third or fourth day until an optimal therapeutic effect is obtained without dyskinesias. Near the upper limits of dosage, the increments should be made slowly, at 2-4 week

Optimal dosage for most patients is 4-8 capsules of 'Prolopa' 100-25 daily (400-800 mg levodopa), divided into 4-6 doses. Most patients require no more than 6 capsules of 'Prolopa' 100-25 (600 mg levodopa), per day. 'Prolopa' 200-50 capsules are intended only for maintenance therapy once the

optimal dosage has been determined using 'Prolopa' 100-25 capsules. No patient should receive more than 5-6 capsules of 'Prolopa' 200-50 daily (1000-1250 mg levodopa in combined therapy), during the first year of treatment.

Supply
'Prolopa' 100-25 capsules containing 100 mg levodopa and 25 mg benserazide and 'Prolopa' 200-50 capsules containing 200 mg levodopa and 50 mg benserazide, in bottles of 100.

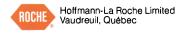
References

- Fazio, C. et al.: Treatment of Parkinson's Disease with L-dopa and Association L-dopa plus a DOPA Decarboxylase Inhibitor. Z. Neuro., 202:347.
- Barbeau, A.: Treatment of Parkinson's Disease with L-dopa and Ro 4-4602: Review and Present Status. *Advance in Neurology*, Ed.: D.B. Clane, Raven Press, New York, 2:173. (1973).
- Rinne, U.K. et al.: Treatment of Parkinson's Disease with L-dopa and Decarboxylase Inhibitor. Neuro., 202:1. (1972). Schneider, E. et al.: Wirkungsvergleich von L-dopa und der Kombination
- L-dopa Decarboxylasehemmer beim Parkinson-Syndrom. Arch. Psychiat. Nervenkr., 217:95. (1973).
 Steinhausl, H.: Erfahrungsbericht über die Behandlung des Parkinson-Syndroms mit dem Kombinationspraparat L-dopa Dekarboxylasehemmer (Ro-8-0576). Wien. med. Wschr., 123:433. (1973).
 Manufacturers' Product Monographs.



a choice after comparisons

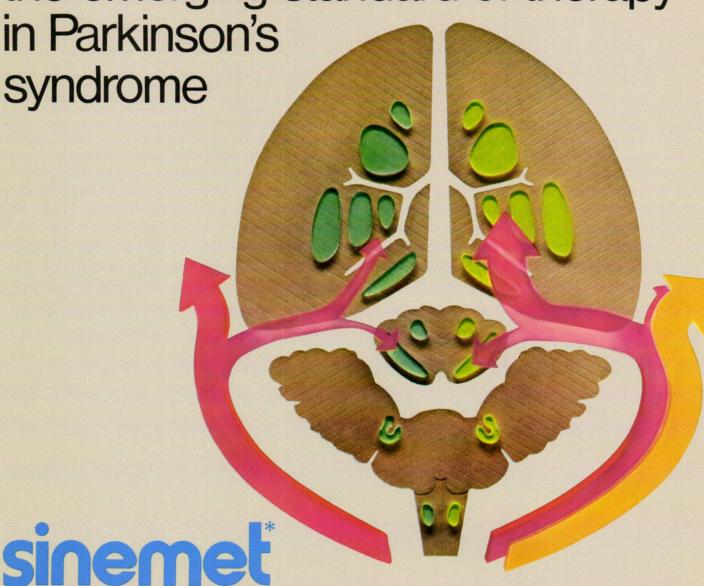
Product monograph available upon request Pregistered Trade Mark for levodopa plus benserazide Registered Trade Mark for levodopa





sinemet*
(levodopa and carbidopa combination)

the emerging standard of therapy



by efficiently increasing the cerebral supply of dopamine

- permits control of the major symptoms particularly rigidity and bradykinesia
- enables patients to lead more normal lives

Common adverse reactions that can occur with SINEMET* are abnormal involuntary movements and, less frequently, mental changes. These usually can be diminished by dosage reduction.

^{*}Trademark



(levodopa and carbidopa combination)

INDICATIONS

Treatment of Parkinson's syndrome with exception of drug induced parkinsonism.

CONTRAINDICATIONS

When a sympathomimetic amine is contraindiwhich should be discontinued two weeks prior to starting SINEMET*; in uncompensated cardiovascular, endocrine, hematologic, hepatic, pulmonary or renal disease; in narrow-angle glaucoma; in patients with suspicious, undiagnosed skin lesions or a history of melanoma.

WARNINGS

When given to patients receiving levodopa alone, discontinue levodopa at least 12 hours before initiating SINEMET* at a dosage that provides approximately 20% of previous

Not recommended in drug-induced extrapyramidal reactions; contraindicated management of intention tremor and Huntington's chorea.

Levodopa related central effects such as involuntary movements may occur at lower dosages and sooner, and the 'on and off' phenomenon may appear earlier with combination therapy.

Monitor carefully all patients for the develop-ment of mental changes, depression with suicidal tendencies, or other serious antisocial

Cardiac function should be monitored contin-uously during period of initial dosage adjustment in patients with arrhythmias.

Upper gastrointestinal hemorrhage is possible in patients with history of peptic ulcer. Safety of SINEMET* in patients under 18 years of age not established. Pregnancy and lactation: In women of child-

bearing potential, weigh benefits against risks. Should not be given to nursing mothers. Effects on human pregnancy and lactation unknown.

PRECAUTIONS

General: Periodic evaluations of hepatic. hematopoietic, cardiovascular and renal function recommended in extended therapy. Treat patients with history of convulsions cautiously. *Physical Activity*: Advise patients improved on SINEMET* to increase physical activities gradually, with caution consistent with other medical considerations. *In Glaucoma*: May be given cautiously to patients with wide angle glaucoma provided intrawith wide angle glaucoma, provided intra-ocular pressure is well controlled and can be carefully monitored during therapy. With Anti-hypertensive Therapy: Assymptomatic postural hypotension has been reported occasionally. give cautiously to patients on antihypertensive drugs, checking carefully for changes in pulse rate and blood pressure. Dosage adjustment of rate and blood pressure. Dosage adjustment of antihypertensive drug may be required. With Psychoactive Drugs: If concomitant administration is necessary, administer psychoactive drugs with great caution and observe patients for unusual adverse reactions. With Anesthetics: Discontinue SINEMET* the night before general anesthesia and reinstitute as soon as patient can take medication orally.

ADVERSE REACTIONS

Most Common: Abnormal Involuntary Move-ments—usually diminished by dosage reduc-tion—choreiform, dystonic and other involuntary movements. Muscle twitching and blepharospasm may be early signs of excessive dosage. Other Serious Reactions: Oscillations in performance: diurnal variations, independent oscillations in akinesia with stereotyped dyskinesias, sudden akinetic crises related to dyskinesias, akinesia paradoxica (hypotonic freezing) and 'on and off' phenomenon. Psychiatric: paranoid ideation, psychotic episodes, depression with or without development of suicidal tendencies and dementia. Levodopa may produce hypomania when given regularly to bipolar depressed patients. Rarely convulsions (causal relationship not established). Cardiac irregularities and/or palpitations, orthostatic hypotensive episodes, anorexia, nausea, vomiting and dizziness.

Other adverse reactions that may occur: Psychiatric: increased libido with serious antisocial behaviour, euphoria, lethargy, sedation, stimulation, fatigue and malaise, confusion, insomnia, nightmares, hallucinations and delusions, agitation and anxiety. Neurologic: ataxia, faintness, impairment of gait, headache, increased hand tremor, akinetic episodes, "akinesia paradoxica", increase in the frequency and duration of the oscillations in performance, torticollis, trismus, tightness of the mouth, lips or tongue, oculogyric crisis, weakness, numbness, bruxism, priapism. Gastrointestinal: constipation, diarrhea, epigastrointestinal: constipation, diarrnea, epi-gastric and abdominal distress and pain, flatulence; eructation, hiccups, sialorrhea; difficulty in swallowing, bitter taste, dry mouth; duodenal ulcer; gastrointestinal bleeding; burning sensation of the tongue. Cardiovascular: arrhythmias, hypotension, non-specific ECG changes, flushing, phlebitis. Hematologic: hemolytic anemia, leukopenia, agranulocytosis. Dermatologic: sweating, edema, hair loss, pallor, rash, bad odor, dark sweat. Musculoskeletal: low back pain, muscle spasm and twitching, musculoskeletal pain. Respiratory: feeling of pressure in the chest, cough, hoarseness, bizarre breathing pattern, postnasal drip, Urogenital: urinary frequency, retention, incontinence, hematuria, dark urine, nocturia, and one report of interstitial nephritis. Special Senses: blurred vision, diplopia, dilated pupils, activation of latent Horner's syndrome. Miscellaneous: hot flashes, weight gain or loss. Abnormalities in laboratory tests reported with levodopa alone, which may occur with SINEMET*: Elevations of blood urea nitrogen, SGOT, SGPT, LDH, bilirubin, alkaline phosphatase or protein bound iodine. Occasional reduction in WBC, hemoglobin and hematocrit. Elevations of uric acid with colorimetric method. Positive Coombs tests reported both with SINEMET* and with levodopa alone, but hemolytic anemia extremely rare.

DOSAGE SUMMARY

In order to reduce the incidence of adverse In order to reduce the incidence of adverse reactions and achieve maximal benefit, therapy with SINEMET* must be individualized and drug administration continuously matched to the needs and tolerance of the patient. Combined therapy with SINEMET* has a narrower therapeutic range than with levodopa alone because of its greater milligram potency. Therefore, titration and adjustment of dosage should be made in small steps and recommended dosage ranges not be exceeded. Appearance of involuntary movements should be regarded as a sign of levodopa toxicity and an indication of overdosage, requiring dose reduction. Treatment should, therefore, aim at maximal benefit without dyskinesias.

Therapy in Patients not receiving Levodopa:

Initially ½ tablet once or twice a day, increase by ½ tablet every three days if desirable. An optimum dose of 3 to 5 tablets a day divided into 4 to 6 doses.

Therapy in Patients receiving Levodopa:
Discontinue levodopa for at least 12 hours,
then give approximately 20% of the previous
levodopa dose in 4 to 6 divided doses.

FOR COMPLETE PRESCRIBING INFORMATION, PARTICULARLY DETAILS OF DOSAGE AND ADMINISTRATION, PLEASE CONSULT PRODUCT MONOGRAPH WHICH IS AVAILABLE ON REQUEST.

HOW SUPPLIED

Ca8804—Tablets SINEMET* 250, dapple-blue, oval, biconvex, scored, compressed tablets coded MSD 654, each containing 25 mg of carbidopa and 250 mg of levodopa. Available in bottles of 100 and 500.

*Trademark

SNM-8-480-JA



MOVING?

PLEASE NOTIFY US OF YOUR **CHANGE OF ADDRESS IN** ADVANCE.

PASTE OLD ADDRESS LABEL **HERE**

NEW	ADD	RESS	:
-----	-----	------	---

NAME:		
(LAST) (FIRST) (MIDDLE INITIAL)		
STREET ADDRESS:		
CITY:		
PROVINCE/STATE:		
COUNTRY:		
POSTAL/ZIP CODE:		


MAIL TO:

C.J.N.S.

700 William Ave., Rm. GF543 Winnipeg, Manitoba, Canada **R3E 0Z3**



1500 DIGITAL EMG SYSTEMS



TO ANYWHERE BETWEEN

By employing a fully modularized approach to EMG, DISA is able to offer its customers, with one equipment package, the widest possible range of electromyographic capabilities. From the basic clinical tool to the most exhaustive research equipment available, DISA employs the System 1500 EMG with the same high quality of workmanship and design through which it earned its excellent reputation. What this means to the DISA customer is that a change in his EMG requirements does not mean an extensive equipment modification or replacement. The DISA System 1500 EMG adjusts to meet the new requirement through the use of the appropriate "Add-On" Module.

DISA has maintained its leading position in the field of EMG development through the recent presentation of the following new capabilities available as 1500 Modules:

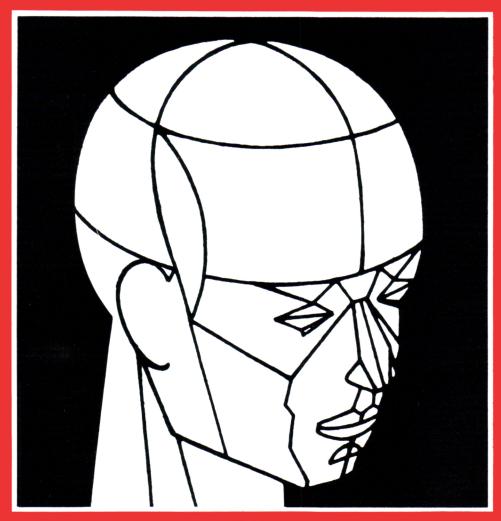
- Ultra Low Noise Sensory Amplifier
- Multistim Stimulator
- Alphanumeric Data Printer
- EMG Analyzer
- Interpack Module for Minicomputer Hook-Up

For further information please phone or write to:

DISA ELECTRONICS LTD., 140 Shorting Road, Scarborough, Ont. M1S 3S6 Telephone: (416) 298-2091 Telex: 065-25137

In USA: DISA Electronics, 779 Susquehanna Ave., Franklin Lakes, N.J. 07417 (201) 891-9460
DISA Electronics, 4676 Admiralty Way, Suite 507, Marine Del Ray, CA 90291 (213) 827-1485

Every leading pharmaceutical house has its own claim to fame.



Ours is headache therapy.

SANDOZ

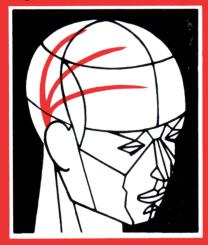
The leader in headache research and treatment.

Vascular headaches

of the migraine type

GYNERGEN® tablets and injections

Symptomatic treatment of classic, common, or cluster migraine.




Tension headaches

(muscle contraction)

- **FIORINAL®** tablets and capsules
- © FIORINAL®-C 1/4 capsules
- **OFIORINAL®-C** ½ capsules

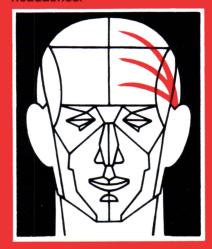
Symptomatic treatment of muscle contraction headache (tension headache).



■CAFERGOT® tablets **■SANDOMIGRAN®** tablets

SANSERT® tablets

Prophylactic treatment of frequent, recurring vascular headaches.



♦CAFERGOT®-PB tablets and suppositories

Symptomatic treatment of classic, common, or cluster migraine (accompanied by nervous tension, nausea and vomiting).



Other nonvascular headaches

©FIORINAL® tablets and capsules

©FIORINAL®-C 1/4 capsules

© FIORINAL®-C 1/2 capsules

Symptomatic treatment of other non-vascular headaches (headaches associated with dysmenorrhea, sinusitis, febrile diseases, cold and grippe, overeating, hangover).



Full product information is available upon request.

Contact your Sandoz representative or write to the Medical Services Department of Sandoz (Canada) Limited for a complimentary supply of our new diagnostic aid - the patient's "HEADACHE HISTORY" or for information about our audio visuals concerning the diagnosis and treatment of headaches.



SANDOZ (CANADA) LIMITED P.O. BOX 385, DORVAL, QUEBEC H9R 4P5



