ARTICLE



Elm zigzag sawfly, *Aproceros leucopoda* (Hymenoptera: Argidae), recorded for the first time in North America through community science

Véronique Martel¹*[®], Olivier Morin², Spencer K. Monckton³, Charles S. Eiseman⁴, Catherine Béliveau¹, Michel Cusson¹, and Stephan M. Blank⁵

¹Natural Resources Canada, Canadian Forest Service, Laurentian Forestry Centre, Quebec City, Quebec, Canada, ²Canadian Food Inspection Agency, Plant Health Science Directorate, Quebec City, Quebec, Canada, ³York University, Department of Biology, Toronto, Ontario, Canada, ⁴(unaffiliated) Northfield, Massachusetts, United States of America, and ⁵Senckenberg Deutsches Entomologisches Institut (German Entomological Institute), Müncheberg, Germany *Corresponding author. Email: veronique.martel@nrcan-rncan.gc.ca

(Received 29 May 2021; accepted 20 July 2021)

Abstract

The elm zigzag sawfly, *Aproceros leucopoda* Takeuchi (Hymenoptera: Argidae), was reported for the first time in North America during the summer of 2020. Characteristic zigzag defoliation was reported in the province of Québec, Canada, on the community science website, iNaturalist. Field trips conducted to the site resulted in the collection of live specimens (a few larvae and a cocoon from which an adult emerged) and onsite observation of diagnostic defoliation and empty cocoons, confirming the presence of this exotic species in Canada. Subsequent inspection of elm trees by naturalists and scientists in the south of the province led to the conclusion that the species is more widely distributed than first expected and that the invasion is not localised to a small area. Preliminary genetic data pointed to a possible European origin of the Canadian population, but conclusive assignment to source will require examination of more specimens and the collection of reference sequences from different European and Asian populations. This is a good example of the importance of community science in the detection of new invasive species.

Résumé

La tenthrède en zigzag de l'orme, *Aproceros leucopoda* Takeuchi (Hymenoptera: Argidae), a été observée pour la première fois en Amérique du Nord durant l'été 2020. La défoliation en zigzag caractéristique de l'espèce a été rapportée dans la province de Québec, sur le site de science communautaire iNaturalist. Des sorties sur le terrain ont mené à la récolte de spécimens vivants (quelques larves et un cocon duquel un adulte a émergé) et à l'observation de défoliation typique et de cocons vides, confirmant la présence de cette espèce exotique au Canada. L'inspection subséquente d'ormes par des naturalistes et des scientifiques dans le sud de la province a mené à la conclusion que cette espèce est présente plus largement et que l'invasion n'est pas localisée à une petite superficie. Des analyses génétiques indiquent une possible origine européenne, mais l'identification formelle de la source nécessitera l'analyse de spécimens additionnels et la création d'une collection élargie de séquences de référence pour les populations européennes et asiatiques. Il s'agit d'un excellent exemple de l'importance de la science communautaire dans la détection de nouvelles espèces envahissantes.

Subject Editor: Therese Poland

[©] The authors and Her Majesty, the Queen, in Right of Canada 2021. Published by Cambridge University Press on behalf of the Entomological Society of Canada. This is an Open Access article, distributed under the terms of the Creative Commons Attribution licence (http://creativecommons.org/licenses/by/4.0/), which permits unrestricted re-use, distribution, and reproduction in any medium, provided the original work is properly cited.

Introduction

Invasive alien species have been a major ecological concern for the last few decades, and most introductions of such species are anthropogenic (Lowry *et al.* 2013). They can have an important impact on local biodiversity and also on ecosystem services and human well-being (McGeoch *et al.* 2010; Shackleton *et al.* 2018). Introduced species are often more disruptive in novel territories than in their native ranges through different mechanisms, including lower plant defense (Desurmont *et al.* 2011) and lower susceptibility to natural enemies (enemy-release hypothesis; reviewed by Colautti *et al.* 2004 and Heger and Jeschke 2014), that remove checks to population growth and damage. The emerald ash borer, *Agrilus planipennis* Fairmaire (Coleoptera: Buprestidae), is a recent example of an invasive insect having a higher impact in its introduced range both in Europe and in North America compared to in its native range in Asia (Poland and McCullough 2006; Orlova-Bienkowskaja 2013). Two other examples of forest exotic pest species having higher impacts in their introduced ranges in North America are the pine shoot beetle, *Tomicus piniperda* (Linnaeus) (Coleoptera: Scolytidae) (reviewed in Poland and Haack 2003), and the brown longhorn spruce beetle, *Tetropium fuscum* (Fabricius) (Coleoptera: Cerambycidae) (Smith and Hurley 2000).

In North America, elm trees are threatened by Dutch elm disease, which was accidentally introduced to Canada in 1945 (reviewed by Hubbes 1999). This disease, caused by the fungus *Ophiostoma ulmi* (Buisman) Nannfeldt (Ophiostomataceae) and carried by two bark beetles, *Hylurgopinus rufipes* (Eichhoff) and *Scolytus multistriatus* (Marsham) (Coleoptera: Curculionidae), affects all three indigenous elm species in Canada – *Ulmus americana* Linnaeus, *U. rubra* Muhlenberg, and *U. thomasii* Sargent (Ulmaceae) – as well as exotic elm species. The disease causes rapid decline of elms and their eventual death. In the city of Toronto, Ontario, Canada, the elm population was reduced by 80% because of the disease (Huntley 1982, cited by Hubbes 1999). However, some municipalities, including Québec City, Québec, Canada (which has American elm (*U. americana*) – also called white elm – as its emblem tree), have management programmes to rapidly eradicate new infestations, thus allowing elm to remain prominent in the urban landscape.

In addition to Dutch elm disease, Canadian elms are affected by several native insect pests and also alien insect species, including the recently introduced elm leafminers *Orchestes steppensis* Korotyaev (Coleoptera: Curculionidae), *Stigmella multispicata* Rocienė & Stonis (Lepidoptera: Nepticulidae), and *Fenusa pusilla* (Serville) (= *F. ulmi* Sundevall) (Hymenoptera: Tenthredinidae) (Sweeney *et al.* 2012; Miller and Ware 2014; van Nieukerken *et al.* 2018). The arrival of another invasive species attacking elms could thus have an important impact in North America. The elm zigzag sawfly, *Aproceros leucopoda* Takeuchi (Hymenoptera: Argidae), is indigenous to east Asia. It was reported for the first time in Central Europe in 2003 (Blank *et al.* 2010), although an earlier, undetected presence seems plausible. The sawfly spread rapidly across a vast geographical area of western Eurasia and now ranges from England (Royal Botanic Garden Edinburgh 2018) in the west to central Russia (Sundukov 2017) and Kazakhstan (Ashikbayev *et al.* 2018) in the east.

The life history of *A. leucopoda* favours successful establishment in new areas, whence it can spread rapidly (Blank *et al.* 2010): it potentially can have four to six generations per year, leading to rapid population growth; it reproduces parthenogenetically without males – that is, it reproduces by thelytoky (all eggs are unfertilised and produce females) and no male has ever been observed; and it actively can disperse 45–90 km per year (Blank *et al.* 2010, 2014). Its relatively low supercooling point, which varies between -12 °C and -24 °C in Europe (Vétek *et al.* 2020), also suggests that it is able to survive Canadian winters.

Blank et al. (2010) examined the bionomics of this species. Elm zigzag sawfly females lay between 7 and 49 eggs individually on the edges of elm leaves. The young larvae hatch after

four to eight days and start feeding from the edge of the leaf in a zigzag pattern between two veins towards the midrib. Later-instar larvae can eventually consume the entire leaf, leaving only the midrib. After 15–18 days, the last (sixth) instar larvae form loose cocoons, easily recognised, underneath the leaves. Adults emerge quickly (two to three days) after cocoon formation. Females can start laying eggs immediately without mating, which contributes to rapid population increase. Summer and winter cocoons are dimorphic: the former are as described above, whereas the latter have more solid walls that better protect larvae during winter on the ground. Such "winter" cocoons have been reported to be produced throughout the summer, which may indicate an adaptation that ensures some individuals will be ready for winter even if cold temperatures arrive unexpectedly. Adults from summer cocoons tend to be paler and have shorter genae than adults from winter cocoons.

Aproceros leucopoda attracted attention as a pest of elms in China and Japan, where the species is native (Wu 2006; Blank *et al.* 2010; Cao *et al.* 2011). In Europe, serious damage has been reported, in particular in arid regions of Russia in the northwest Caucasus Range, where the introduced Siberian elm (*U. pumila* Linnaeus) has been planted in wind shelters along streets and arable areas (*e.g.*, Martynov and Nikulina 2017; Belitskaya and Gribust 2019). The elm zigzag sawfly can completely defoliate a tree (Zandigiacomo *et al.* 2011; Blank *et al.* 2014), and although attacked trees can produce a second batch of leaves and thus survive, their growth can be affected. No mortality has been reported at the time of writing (Zandigiacomo *et al.* 2011). However, the sawfly's presence, like other pests, could exacerbate the impact of Dutch elm disease on trees affected by both (Büchel *et al.* 2015). Its presence in North America could thus have important impacts, especially for municipalities with programmes protecting against Dutch elm disease.

In summer 2020, the first observation of *A. leucopoda* in North America was reported on the community science website, iNaturalist (Hogue 2020). The objectives of the present study were: (1) to confirm species identification following onsite specimen collection; (2) to characterise the site of the first observation; (3) to solicit additional observations through social media and community science; and (4) to make a first assessment via molecular analysis of the likely geographic origin of this introduction.

Material and methods

Initial observation and field mission

The first signs of defoliation were observed on 30 July 2020 and published the next day on the community science website, iNaturalist (Hogue 2020). The photo published alongside the report was originally added to the "Leafminers of North America" project on iNaturalist, where it was recognised as depicting not a leaf mine but potential evidence of *A. leucopoda*. This observation was brought to the attention of entomologists in the province of Québec via email by the observer. The site was visited on 27 August 2020 for thorough investigation and specimen collection. Collected specimens were sent to the Canadian Food Inspection Agency Entomology Lab in Ottawa, Ontario, Canada for identification using the key from Blank *et al.* (2010). Three larvae and a single adult (emerged from a cocoon during transportation back to the lab) were deposited as voucher specimens in the entomological collection of the Canadian Food Inspection Agency Entomology Lab in Ottawa (CFIA#20-00981).

Characterisation of the first reported site

Site characteristics. The following protocol was adapted from Canada's National Forest Inventory (Natural Resources Canada 2008). Six 0.01-ha plots (5.64-m radius) were




Fig. 1. Map showing the six plots inventoried nearby the first observation of *Aproceros leucopoda* in Sainte-Martine, Québec, Canada. Plots were paired on both sides of the road, and a larger 200-m area was used to assess landscape use with satellite images.

established in Sainte-Martine, Québec, where the first observation was reported alongside a road, to characterise the site composition. These plots were set up in three pairs, each pair having one plot on each side of the road (Fig. 1). Within these plots, tree species, diameter at breast height, and crown class (dominant, codominant, intermediate, and suppressed) were noted for each tree that was larger than 9 cm in diameter at breast height. Starting from the centre of each plot, the same measurements were made on trees that were smaller than 9 cm in diameter at breast height within a radius of 2.82 m. Finally, within a 1-m radius from each plot's centre, the understorey plants were identified.

The canopy coverage was measured using satellite images (Environmental Systems Research Institute 2021) in two zones for every plot: a small-scale zone covering exactly each of the six 5.64-m-radius plots and a larger-scale zone with a 200-m radius around each pair of plots that provided an idea of the surrounding landscape. The proportional coverage of three landscape types – forest, agricultural, and anthropogenic (*i.e.*, roads and buildings) – was determined.

Elm zigzag sawfly damage. All elm trees within each 5.64-m-radius plot were examined for *A. leucopoda* damage. The entire canopy was examined, with the upper canopy being observed using binoculars. Damage was categorised depending on the degree of certainty that it was caused by *A. leucopoda*. Damage was characterised as *A. leucopoda* when zigzag defoliation was clearly visible. Indeed, early-instar larvae of some *Sterictiphora* species (Argidae, and also Sterictiphorinae such as *Aproceros*) are known to cause similar damage, but they all are restricted to Rosaceae for larval host plants (Eiseman 2015; Eiseman and Smith 2020). When defoliation was observed between veins but without any zigzag, this was considered consistent with damage by late-instar *A. leucopoda* and was recorded as probably *A. leucopoda*. Any other type of damage was ignored.

A Pearson correlation analysis was performed between the elm diameter at breast height and the total number of signs observed per tree using R software (R Core Team 2017).

Additional community science evidence

The Canadian Food Inspection Agency and the Canadian Forest Service posted requests on social media, asking communities to watch for any signs of this new insect (*e.g.*, @MartelVronique3, 11 September 2020, https://twitter.com/MartelVronique3/status/1304 526609731461120; @InspectionCan, 11 September 2020, https://twitter.com/InspectionCan/ status/1304521361440886787). For any new report or observation, specimens were either collected by the observers and sent to the Canadian Food Inspection Agency, or Canadian Food Inspection Agency or Canadian Forest Service personnel visited the site to collect specimens for formal identification.

After the publication of a second observation on iNaturalist on 4 September 2020 (Drapeau-Picard 2020), a search using iNaturalist's custom URL feature was undertaken to find additional signs of the insect on elms. A custom search for elm observations centred on the midpoint of the two first feeding track records (45.6268, -73.4702), and the distance between them (108.84 km) was multiplied by 1.5 to define the search radius. Because it is possible that the species dispersed from one location to the other, we assumed that it could have done so equally in any direction and over the same distance. The search was restricted to verifiable observations recorded in the months of April–November (the probable active season), from April 2018 to May 2021. A total of 1281 elm observations were reviewed using iNaturalist's identify function, at the following URL: https://inaturalist.ca/observations/identify?quality_grade=needs_id,research& lat=45.6268&lng=-73.4702&radius=163.26&year=2018,2019,2020&month=4,5,6,7,8,9,10,11& taxon_id=53549&place_id=any. Photos showing leaves in these observations were inspected for sign of *A. leucopoda*-feeding tracks.

A second custom search was performed to investigate the possibility of a separate introduction of *A. leucopoda* in Virginia, United States of America. This search was motivated by a June 2019 observation of an adult sawfly in Virginia (Seltzer 2019), the resemblance to *A. leucopoda* of which was noted only after the species was first detected in Quebec in 2020. A custom URL search was used to review 1951 elm observations from within a 180-km radius of the Virginia observation, using the following URL: https://inaturalist.ca/observations/identify?quality_grade=needs_id, research&lat=39.037807&lng=-77.951755&radius=180&year=2018,2019,2020&month=4,5,6,7, 8,9,10,11&taxon_id=53549&place_id=any.

Origin of the introduction

All specimens not sent for formal species identification by the Canadian Food Inspection Agency in Ottawa were stored in 70% ethanol for molecular-analysis comparisons with available European and Asian sequences. A total of 12 larvae were analysed: two larvae that were collected

Mix	ID	Sequence 5' \rightarrow 3'	Temperature (°C)	References
1	For-1	CTGGAACAGGATGAACTGTTTATC	62.4	Malm and Nyman (2015)
	LepR1	TAAACTTCTGGATGTCCAAAAAATCA	62.7	Hebert et al. (2004); Schmidt et al. (2017)
2	LepF1	ATTCAACCAATCATAAAGATATTGG	59	Hebert et al. (2004); Schmidt et al. (2017)
	LepR1mod	TAAACTTCAGGGTGACCAAAAAATCA	64.5	Malm and Nyman (2015)

Table 1. Primer sequences used for polymerase chain reaction amplification in the present study.

on 9 September 2020 in Saint-Pie, Québec (+45 178, -73 776) and 10 larvae that were collected on 11 September 2020 in Parc du Rocher, Saint-Amable, Québec (+45.645, -73.325).

DNA extraction. Samples of DNA were extracted from 12 individual larvae using the Qiagen DNeasy Blood and Tissue kit (cat. 69504; Qiagen, Hilden, Germany) following the "Purification of Total DNA from Animal Tissues" protocol provided with the kit. Larvae were crushed in a mix of 180 μ L ATL buffer and 20 μ L proteinase K, followed by an overnight incubation in a thermomixer (56 °C, 400 rpm 5 minutes/hour). The rest of the extraction followed the Qiagen protocol, including the facultative RNase step. The DNA was then eluted in 100 μ L of water.

Mitochondrial cytochrome oxidase 1 barcode amplification and sequencing. Polymerase chain reaction amplification of each DNA sample was conducted using Platinum SuperFi DNA Polymerase (Invitrogen; Thermo-Fisher Scientific Inc., Waltham, Massachusetts, United States of America), following the manufacturer's instructions for genomic DNA (5–50 ng of DNA/reaction) and a three-step amplification protocol for fragments shorter than 10 kilobases in length. Amplification was done using *CO1* forward and reverse primers, with two different sets of primers to obtain overlapping amplicons (Table 1), and under the following conditions: 30 seconds at 98 °C, plus 35 cycles at 98 °C for 10 seconds, at 58 °C for 10 seconds, and at 72 °C for 15 seconds, and a final extension step of 72 °C for 5 minutes. Amplicons were sequenced from both ends using the same forward and reverse primers used for polymerase chain reaction amplification (SANGER Sequencing platform, Centre hospitalier universitaire de Québec–Université Laval Research Centre, Québec City, Québec, Canada).

Phylogenetic analysis. The unique sequence obtained for the Saint-Pie and Saint-Amable specimens (GenBank accession number: MW887550) was compared to six European and Asian *A. leucopoda CO1* sequences of sufficient length found in GenBank: KC974833 (Austria-1), KF936623 (Austria-2), KC973566 (Romania), KC976874 (China), KC976060 (Russia-1), KC975690 (Russia-2; Malm and Nyman 2015; Schmidt *et al.* 2017) and to that of *Aprosthema austriacum*, HQ563827 (Germany) as an outgroup. *Aprosthema austriacum* belongs to the same Argid subfamily, Sterictiphorinae, as *Aproceros* (Schmidt *et al.* 2017). Analyses were carried out using the maximum-likelihood method and the Tamura-3 model (Tamura 1992) with 1000 bootstrap replicates (MEGA X; Kumar *et al.* 2018), based on a MUSCLE alignment (Edgar 2004a, 2004b) of 658 shared nucleotide positions from the *CO1* barcode region, with no gap.




Fig. 2. A, Typical zigzag defoliation with a close-up on the feeding *Aproceros leucopoda* larva, **B**, an empty summer cocoon on an elm leaf, and **C**, an elm leaf with late-instar larval defoliation and an unemerged cocoon (circled), all taken on the first visited site in Sainte-Martine, Québec, Canada.

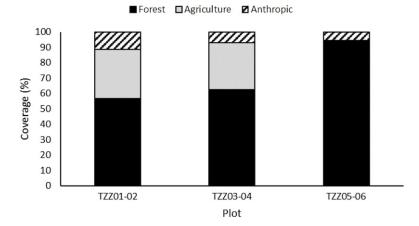


Fig. 3. Landscape usage in the 200-m radius around paired plots in Sainte-Martine, Québec, Canada obtained from the satellite image analysis.

Results

Initial observation and field mission

Four larvae (three small ones and a larger one) and one cocoon were collected in Sainte-Martine, Québec on 27 August 2020. Several signs of typical zigzag defoliation, larvae, empty cocoons, and one unemerged summer cocoon were discovered (Fig. 2). The larvae and the adult that emerged from the cocoon were formally identified as *Aproceros leucopoda* at the Canadian Food Inspection Agency entomology laboratory in Ottawa (CFIA#20-00981).

Characterisation of the first reported site

Site characteristics. Analysis of satellite images showed that the landscape in the six sample plots consisted mainly of forests, although anthropogenic landscapes (roads and houses) and agricultural land were also present near four of the six paired plots (Fig. 3). *Ulmus americana* was the only elm species growing in the plots. A total of 37 elm trees were identified across

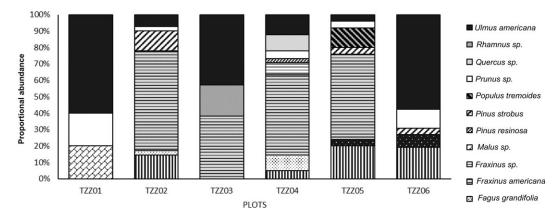


Fig. 4. Tree species composition for each plot in Sainte-Martine, Québec, Canada.

all of the plots, accounting for up to 60% of the sites' composition (Fig. 4), with an average diameter at breast height between 1.0 and 28.0 cm, depending on the plot (Table 2).

Elm zigzag sawfly damage. Damage was observed in every plot, on 27 of the 37 elm trees. For three of the six plots, as typical zigzag traces were not found, the damage was classified as probably from *A. leucopoda* (Fig. 5). A significant correlation occurred between the number of signs observed per tree and the tree's diameter at breast height (r = 0.4656, t = 3.0681, df = 34, P = 0.004; Fig. 6).

Additional community science evidence

As a result of social media efforts to encourage observations, 12 iNaturalist observations showing signs of elm zigzag sawfly were recorded between 4 September and 7 November 2020 from the Montréal area, bringing the total observations to 15 (Table 3). The elm zigzag sawfly was confirmed through formal Canadian Food Inspection Agency identification at seven sites in six Québec municipalities (Fig. 7).

A search through 1281 iNaturalist elm observations yielded two that showed evidence of *A. leucopoda*. One previously overlooked observation was made on 6 July 2020, showing young larvae feeding along their characteristic zigzag tracks (Pharand 2020), and a visit to the site confirmed the presence of *A. leucopoda* through formal specimen identification. A second observation (made on 12 September 2020, but not posted to iNaturalist until May 2021) shows feeding tracks on an elm in Voyageur Provincial Park, Ontario (Clarkin 2021), but the sawfly's presence there had not been confirmed at the time of writing.

A secondary search of 1951 elm observations for the United States of America yielded a single observation from Virginia, made on 29 April 2019, that appears to show a zigzag feeding track with a larva present (McLean 2019), although this could not be verified.

Origin of the introduction

The CO1 barcode that was sequenced was identical for all 12 A. leucopoda larvae tested (GenBank accession number: MW887550). Comparison of this sequence with existing GenBank entries confirmed the insect's identity as A. leucopoda. The CO1-based maximum-likelihood phylogenetic analysis placed the Québec specimens nearest those from Austria and

Table 2. Average diameter at breast height (± standard deviation, in cm) for each tree species depending on the dominance (D, dominant; CD, codominant; I, intermediate; S, suppressed) for each plot in Sainte-Martine, Québec, Canada. No standard deviation is given when only one tree of that species was inventoried.

Tree species	Tree dominance	TZZ01	TZZ02	TZZ03	TZZ04	TZZ05	TZZ06
Acer rubrum	CD	-	-	-	20.0	12.0 ± 2.8	-
	I	-	-	-	-	-	10.0
	S	-	2.2	-	6.0	2.0 ± 0.0	1.5 ± 0.6
Crataegus sp.	S	-	-	-	-	2.0	3.0 ± 1.4
Fagus grandifolia	S	-	2.0	-	2.5 ± 1	-	-
Fraxinus americana	CD	-	-	14.0 ± 1.8	22.0	13.0	-
	D	-	-	-	-	22.0	-
	I	-	-	8.0	11.5 ± 0.7	-	-
	S	-	3.0 ± 3.5	2.7 ± 1.2	3.6 ± 2.3	1.5 ± 1.5	-
Fraxinus sp.	CD	-	-	-	21.0	-	-
	S	-	-	-	1.0 ± 0	-	-
Malus sp.	I	15.0	-	-	-	-	-
Pinus resinosa	CD	-	-	-	18.0	-	-
Pinus strobus	CD	-	37.3 ± 5.0	-	-	-	-
	D	-	-	-	-	30.0	35.0
	I	-	20.0	-	-	-	-
	S	-	12.0	-	-	-	-
Populus tremuloides	CD	-	-	-	-	11.0	-
	D	-	-	-	-	25.5 ± 3.5	-
Prunus sp.	S	4.0	2.0	-	1.0 ± 0	1.0	2.0 ± 0.0
Quercus sp.	CD	-	-	-	15.0	-	-
	I	-	-	-	11.0 ± 1.4	-	-
	S	-	-	-	6.0	-	-
Rhamnus sp.	S	-	-	3.0 ± 1.2	-	-	-
Ulmus americana	CD	22.0		13.7 ± 0.6			14.5
	D				28.0		
	I			10.0	10.0		10.0 ± 0.0
	S	2.0 ± 0.0	6.7 ± 4.6	1.2 ± 0.4	4.0 ± 2.0	1.0	2.2 ± 1.3

Romania, supported by a relative high bootstrap value (84%) and pointing to a possible European origin of the Québec population (Fig. 8).

Discussion

This is the first record of the exotic species *Aproceros leucopoda* in North America and, more specifically, in Canada, and its detection was greatly facilitated by the community science website iNaturalist. The species has been confirmed in six municipalities in southern Québec, with additional observed signs to be confirmed in a seventh municipality in Québec, in eastern

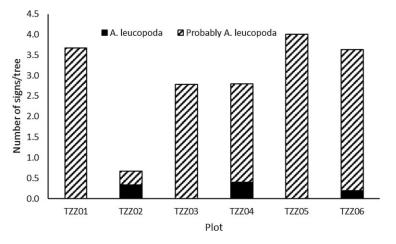


Fig. 5. Total number of signs observed depending on the number of elm trees in each plot, depending on the certainty that it was caused by *Aproceros leucopoda*.

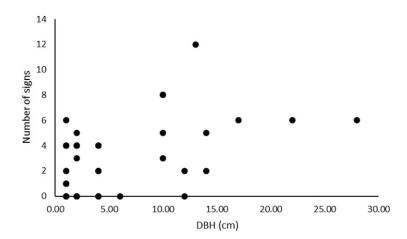


Fig. 6. Correlation between the number of signs observed on elm trees and their diameter at breast height (DBH) for all plots.

Ontario (one putative sign), and in Virginia (also one putative sign), United States of America, suggesting that the species probably arrived before 2020 - possibly in 2018 or 2019, based on estimates of Blank *et al.* (2014) regarding the speed of self-dispersal. In this instance, community science and the use of social media proved to be useful not only in the detection of a new invasive species but also in assessing its distribution in Canada to date.

The forest inventory performed at the site of the first observation shows that the area is mainly forested and has both agricultural and anthropogenic landscape elements. This suggests that *A. leucopoda* could be present in forested as well as in urban habitats. Indeed, the iNaturalist observations are from a wide range of habitats, including from within the city of Montréal, in botanical gardens, and in urban parks. In Europe, *A. leucopoda* has been found in a variety of habitats as well: along motorways, in parking areas, in cities, in botanical gardens and arboreta, in woods, and on mountains – everywhere elms grow – but it has been suggested that solitary elms in urban areas and recently planted trees may be more likely to be attacked (Zandigiacomo *et al.* 2011; Blank *et al.* 2014; Mol and Vonk 2015; Holuša *et al.* 2017;

Туре	Locality	Latitude	Longitude	Date	Observer	Observation URL
Larvae, actively feeding	Saint-Amable, QC	45.645	-73.330	2020-07-06	Étienne Pharand	https://www.inaturalist.org/observations/59122142
Feeding track	Sainte-Martine, QC	45.184	-73.770	2020-07-30	Alain Hogue	https://www.inaturalist.org/observations/54944998
Feeding track	Berthierville, QC	46.076	-73.165	2020-09-04	André-Philippe Drapeau Picard	https://www.inaturalist.org/observations/58949482
Feeding track	Maisonneuve Park, Montréal, QC	45.561	-73.560	2020-09-11	André-Philippe Drapeau Picard	https://www.inaturalist.org/observations/59276486
Feeding track	Maisonneuve Park, Montréal, QC	45.561	-73.558	2020-09-11	André-Philippe Drapeau Picard	https://www.inaturalist.org/observations/59276488
Feeding track	Maisonneuve Park, Montréal, QC	45.561	-73.558	2020-09-11	André-Philippe Drapeau Picard	https://www.inaturalist.org/observations/59276489
Feeding track	Maisonneuve Park, Montréal, QC	45.561	-73.558	2020-09-11	André-Philippe Drapeau Picard	https://www.inaturalist.org/observations/59276491
Larvae, actively feeding	Maisonneuve Park, Montréal, QC	45.564	-73.561	2020-09-12	André-Philippe Drapeau Picard	https://www.inaturalist.org/observations/59373913
Feeding track	Voyageur Prov. Park, East Hawkesbury, ON	45.557	-74.417	2020-09-12	Owen Clarkin	https://www.inaturalist.org/observations/77748210
Feeding track	Coteau-du-Lac, QC	45.262	-74.196	2020-09-15	Morgan D. Jackson	https://www.inaturalist.org/observations/59713859
Feeding track	Maisonneuve Park, Montréal, QC	45.562	-73.566	2020-09-15	André-Philippe Drapeau Picard	https://www.inaturalist.org/observations/60038263
Feeding track	Maisonneuve Park, Montréal, QC	45.561	-73.566	2020-09-18	André-Philippe Drapeau Picard	https://www.inaturalist.org/observations/60038265
Larvae, actively feeding	Coteau-du-Lac, QC	45.273	-74.184	2020-09-20	Morgan D. Jackson	https://www.inaturalist.org/observations/60249548
Larvae, actively feeding	Maisonneuve Park, Montréal, QC	45.5620	-73.5660	2020-09-22	André-Philippe Drapeau Picard	https://www.inaturalist.org/observations/60473799
Feeding track	Blainville, QC	45.6814	-73.8765	2020-11-07	André-Philippe Drapeau Picard	https://www.inaturalist.org/observations/64488107

Table 3. Research-grade iNaturalist observations of larvae or feeding tracks of Aproceros leucopoda, recorded in Canada in 2020. ON, Ontario; QC, Québec.

11

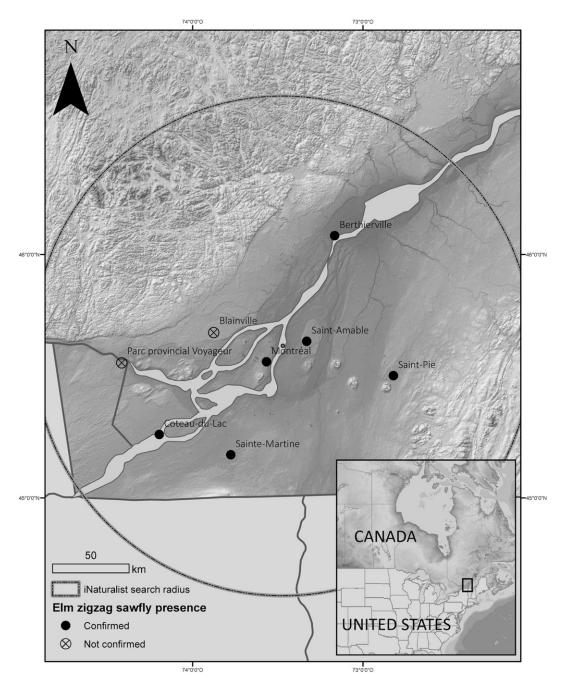


Fig. 7. Map showing the sites where the presence of *Aproceros leucopoda* was confirmed or suspected in Canada in 2020 and the area of the custom search on iNaturalist.

Vétek *et al.* 2017). In the Netherlands, 71% of observations of *A. leucopoda* were within or near urban areas, and 32% were near roads and railways (Mol and Vonk 2015). This makes *A. leucopoda* an even better candidate for detection through community science.

In the present study, damage was observed on 73% of all elm trees in the sample plots and on trees of all sizes, although more signs were observed on larger-diameter trees. The damage was

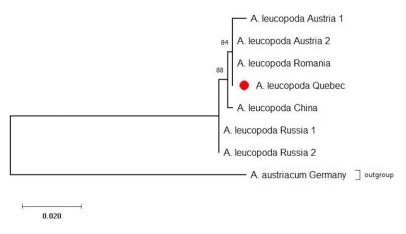


Fig. 8. Maximum-likelihood phylogenetic tree of *CO1* barcode sequences from populations of *Aproceros leucopoda* in Québec, Europe, and Asia, generated using MUSCLE and MEGA X. Branch-length scale represents 0.02 substitution per site. See the Material and methods section for the GenBank accession numbers.

observed on *U. americana*, the only elm species found to be growing in the plots. However, *A. leucopoda* has been found to attack many native and introduced elm species in Europe, including cultivars resistant to Dutch elm disease (Zandigiacomo *et al.* 2011; Blank *et al.* 2014; Vétek *et al.* 2017), and at least some of the damaged elms observed in Québec via iNaturalist appear to be *U. rubra.* It should therefore be assumed that all elm species in North America are potential hosts for this exotic defoliator. Because the formal identification of the species occurred late in the season (early September), further studies covering the entire growing season will be undertaken to assess the species' exact phenology in this new habitat, including the number of generations it can undergo under the local climate, the elm species it attacks or prefers, its potential impacts, and other basic life-history traits. In particular, its impact on elm varieties resistant to Dutch elm disease will need to be investigated to assess its risk to elm populations in Canada.

This study highlights the importance of community science in the detection of exotic species. Although community science is far from new, it has only grown in visibility and popularity, thanks in part to apps and websites like iNaturalist, which recorded its 50-millionth observation in September 2020 - approximately twice as many as had been recorded only a year earlier (iNaturalist 2020). Observations such as those reported on iNaturalist offer great potential for detecting new pest threats. For example, the platform Mosquito Alert allowed for the first detection of an exotic mosquito, Aedes japonicus (Theobald) (Diptera: Culicidae), in Spain (Eritja et al. 2019), and iNaturalist facilitated the detection of the European firebug, Pyrrhocoris apterus Linnaeus (Hemiptera: Pyrrhocoridae), in Ontario (Oviedo Rojas and Jackson 2018). Similarly, the first detection of a North American fish, Cynoscion regalis (Bloch & Schneider) (Pisces: Sciaenidae), in Europe was made by fishermen in Portugal and reported in specialised magazines, personal blogs, and regional media (Morais and Teodósio 2016). Although data collected through community science projects are sometimes criticised - for example, for their lack of true absence data, their quality, or their bias in geographic coverage - reported observations can often be validated, thereby making valuable contributions to science while also decreasing the costs of research and increasing community awareness (Crall et al. 2010; Bois et al. 2011; Johnson et al. 2020; Larson et al. 2020; Encarnação et al. 2021).

Community science apps may furthermore hold potential for monitoring for invasive species using methods similar to those outlined in the present study. This potential was in fact explored in

the course of the present study: besides yielding the earliest observation of *A. leucopoda* in Québec, the iNaturalist custom URL search feature was also used to uncover the first suggested evidence of this species in Ontario and to investigate the possibility of a separate introduction in Virginia, United States of America. In the latter case, the putative observations from Virginia of an adult sawfly (Seltzer 2019) and larva (McLean 2019) – although not verified – have helped prompt on-the-ground monitoring in several other states.

The preliminary data on the genetic comparison of the DNA barcode sequences from Canadian specimens of *A. leucopoda* with the sequences of European and Asian specimens available from GenBank suggest the Canadian specimens derive from a European origin, with the sequences from Austria and Romania grouping with those from Québec. However, these results must be interpreted with caution, as only 12 specimens from Canada were sequenced and the number of European and Asian sequences available for comparison is also limited. Additional molecular investigations involving multiple markers will be conducted in 2021 with additional specimens and sequences from Canada, Europe, and Asia to more precisely identify the geographic origin of this introduction. Molecular analysis could eventually help to determine if one or more introductions occurred. The absence of variability among specimens of our small, geographically restricted sample might indicate that the Canadian population is based on the introduction and successful establishment of a single female of *A. leucopoda*, which reproduced parthenogenetically; this observation requires closer scrutiny.

The exact entrance pathway of this new invasive species to Canada remains unknown, even with the suggestion of a European origin. However, we speculate that it was introduced in the winter cocoon stage. Indeed, any other life stage would likely have died during transportation due to the combination of quick development and a lack of food (imported trees are transported in a dormant stage without foliage). Winter cocoons are formed on the ground and may have been transported within soil. Canadian import requirements prohibit entry of items with soil from off-continent, but fortuitous introductions of soil-borne pests are possible. The area where the Québec population was found may not be the point of introduction of the population; the insect may have dispersed from another locality instead.

Acknowledgements. The authors thank Karen McLachlan Hamilton and Graham Thurston from the Canadian Food Inspection Agency Entomology Lab for insect identification. They are also grateful to the individuals who reported defoliation or collected specimens: Alain Hogue, André-Philippe Drapeau Picard, Étienne Pharand, Morgan D. Jackson, Simon Amyot, Owen Clarkin, Carrie Seltzer, and Mary D. McLean. They appreciate the support of James Pagé from the Canadian Wildlife Federation for encouraging observations on iNaturalist. Finally, for their help in the field, in the lab, with analyses, and for comments on the manuscript, the authors thank Simon Trudeau, Sébastien Bélanger, Jessica Girona, Josée Laroche, Abdelmadjid Djoumad, and Erin Bullas.

This paper is dedicated to the memory of Dr. Gábor Vétek, who passed away too soon in December 2020.

References

Ashikbayev, N.Z., Mukhamadiyev, N.S., Mengdibayeva, G.Z., Temirzhanov, M.B., and Kuanyshbaev, N.K. 2018. Development of forest entomology in Kazakhstan. *In* The International Scientific and Practical Conference "Actual problems of sustainable development in forestry complex" dedicated to the 70th anniversary of higher forest education in Kazakhstan. Volume 2. *Edited by* T.I. Espolov, K.M. Tireuov, E.I. Islamov, S.B. Baizakov, K.T. Abayeva, E.Z. Kentbaev, and B.A. Kentbaeva. Aitumar Publishing, Almaty, Kazakhstan. Pp. 42–47.

- Belitskaya, M.N. and Gribust, I.R. 2019. Dendrofagous in the forest reclamation complexes with the participation of introduced tree species in arid zone conditions. Environment and Human: Ecological Studies, **9**: 343–361. https://doi.org/10.31862/2500-2961-2019-9-3-343-361.
- Blank, S.M., Hara, H., Mikulás, J., Csóka, G., Ciornei, C., Constantineanu, R., et al. 2010. Aproceros leucopoda (Hymenoptera: Argidae): an East Asian pest of elms (Ulmus spp.) invading Europe. European Journal of Entomology, 107: 357–367. https://doi.org/10.14411/eje.2010.045.
- Blank, S.M., Köhler, T., Pfannenstill, T., Neuenfeldt, N., Zimmer, B., Jansen, E., *et al.* 2014. Zig-zagging across central Europe: recent range extension, dispersal speed and larval hosts of *Aproceros leucopoda* (Hymenoptera, Argidae) in Germany. Journal of Hymenoptera Research, **41**: 57–74. https://doi.org/10.3897/JHR.41.8681.
- Bois, S.T., Silander, J.A., and Mehrhoff, L.J. 2011. Invasive plant atlas of New England: the role of citizens in the science of invasive alien species detection. Bioscience, **61**: 763–770. https://doi.org/10.1525/bio.2011.61.10.6.
- Büchel, K., Fenning, T., Gershenzon, J., Hilker, M., and Meiners, T. 2015. Elm defence against herbivores and pathogens: morphological, chemical and molecular regulation aspects. Phytochemistry Reviews, 15: 961–983. https://doi.org/10.1007/s11101-015-9442-0.
- Cao, J.F., Lin, C.S., Wu, F.Y., Zhang, H.X., and Zhao, W.J. 2011. Bionomics and control of *Aproceros leucopoda*. Forest Pest and Disease, **6**: 18-20.
- Clarkin, O. 2021. [Photograph submitted to iNaturalist]. Available from https://inaturalist.ca/ observations/77748210 [accessed 7 May 2021].
- Colautti, R.I., Ricciardi, A., Grigorovich, I.A., and MacIsaac, H.J. 2004. Is invasion success explained by the enemy release hypothesis? Ecology Letters, 7: 721–733. https://doi.org/10. 1111/j.1461-0248.2004.00616.x.
- Crall, A.W., Newmann, G.J., Jarnevich, C.S., Stohlgren, T.J., Waller, D.M., and Graham, J. 2010. Improving and integrating data on invasive species collected by citizen scientists. Biological Invasions, **12**: 3419–3428. https://doi.org/10.1007/s10530-010-9740-9.
- Desurmont, G.A., Donoghue, M.J., Clement, W.L., and Agrawal, A.A. 2011. Evolutionary history predicts plant defense against an invasive pest. Proceedings of the National Academy of Science, **17**: 7070–7074. https://doi.org/10.1073/pnas.1102891108.
- Drapeau-Picard, A.P. 2020. [Photograph submitted to iNaturalist]. Available from https://inaturalist.ca/observations/58949482 [accessed 9 March 2021].
- Edgar, R.C. 2004a. MUSCLE: multiple sequence alignment with high accuracy and high throughput. Nucleic Acids Research, **32**: 1792–1797. https://doi.org/10.1093/nar/gkh340.
- Edgar, R.C. 2004b. MUSCLE: a multiple sequence alignment method with reduced time and space complexity. BMC Bioinformatics, **5**: 113. https://doi.org/10.1186/1471-2105-5-113.
- Eiseman, C.S. 2015. On the distinctive feeding pattern of *Sterictiphora* Billberg (Hymenoptera: Argidae) sawfly larvae. Proceedings of the Entomological Society of Washington, **117**: 65–67. https://doi.org/10.4289/0013-8797.117.1.65.
- Eiseman, C.S. and Smith, D.R. 2020. New sawfly (Hymenoptera: Argidae, Tenthredinidae) host records from northeastern North America. Proceedings of the Entomological Society of Washington, 122: 299–307. https://doi.org/10.4289/0013-8797.122.2.299.
- Encarnação, J., Teodósio, M.A., and Morais, P. 2021. Citizen science and biological invasions: a review. Frontiers in Environmental Sciences, 8: 602980. https://doi.org/10.3389/fenvs.2020. 602980.
- Environmental Systems Research Institute. 2021. ArcGIS Basemap Data 2009–2021. Environmental Systems Research Institute, Inc., Redlands, California, United States of America.
- Eritja, R., Ruiz-Arrondo, I., Delacour-Estrella, S., Schaffner, F., Álvarez-Chachero, Bengoa, M., *et al.* 2019. First detection of *Aedes japonicus* in Spain: an unexpected finding triggered by citizen science. Parasites and Vectors, **12**: 53. https://doi.org/10.1186/s13071-019-3317-y.

- Hebert, P.D.N., Penton, E.H., Burns, J.M., Janzen, D.H., and Hallwachs, W. 2004. Ten species in one: DNA barcoding reveals cryptic species in the neotropical skipper butterfly *Astraptes fulgerator*. Proceedings of the National Academy of Sciences, **101**: 14812–14817. https://doi.org/10.1073/pnas.0406166101.
- Heger, T. and Jeschke, J.M. 2014. The enemy release hypothesis as a hierarchy of hypotheses. Oikos, **123**: 741–750. https://doi.org/10.1111/j.1600-0706.2013.01263.x.
- Hogue, A. 2020. [Photograph submitted to iNaturalist]. Available from https://inaturalist.ca/ observations/54944998 [accessed 9 March 2021].
- Holuša, J., Stodůlková, P., and Macek, J. 2017. Observations on the occurrence and phenology of the invasive elm defoliator *Aproceros leucopoda* (Hymenoptera: Argidae) in the Czech Republic. Urban Forestry and Urban Greening, 21: 29–33. https://doi.org/10.1016/j.ufug.2016.11.005.
- Hubbes, M. 1999. The American elm and Dutch elm disease. The Forestry Chronicle, 75: 265–273. http://dx.doi.org/10.5558/tfc75265-2.
- Huntley, G.D. 1982. The elm: a resurgent resource or a persistent problem? *In* Proceedings of the Dutch elm disease symposium and workshop, Winnipeg, Manitoba, October 5–9, 1981. *Edited by* E.S. Kondo, Y. Hiratsuka, and W.B.G. Denyer. Manitoba Department of Natural Resources, Manitoba, Canada. Pp. 103–111.
- iNaturalist. 2020. 50 million observations on iNaturalist! Available from https://www.inaturalist. org/blog/40699-50-million-observations-on-inaturalist [accessed 5 April 2021].
- Johnson, B.A., Mader, A.D., Dasgupta, R., and Jumar, P. 2020. Citizen science and invasive alien species: an analysis of citizen science initiatives using information and communications technology (ICT) to collect invasive alien species observations. Global Ecology and Conservation, **21**: e00812. https://doi.org/10.1016/j.gecco.2019.e00812.
- Kumar, S., Stecher, G., Li, M., Knyaz, C., and Tamura, K. 2018. MEGA X: molecular evolutionary genetics analysis across computing platforms. Molecular Biology and Evolution, **35**: 1547–1549. https://doi.org/10.1093/molbev/msy096.
- Larson, E.R., Graham, B.M., Achury, R., Coon, J.J., Daniels, M.K., Gambrell, D.K., *et al.* 2020. From eDNA to citizen science: emerging tools for the early detection of invasive species. Frontiers in Ecology and the Environment, **18**: 194–202. https://doi.org/10.1002/fee.2162.
- Lowry, E., Rollinson, E.J., Layboum, A.J., Scott, T.E., Aiello-Lammens, M.E., Gray, S.M., *et al.* 2013. Biological invasions: a field synopsis, systematic review and database of the literature. Ecology and Evolution, **3**: 182–196. https://doi.org/10.1002/ece3.431.
- Malm, T. and Nyman, T. 2015. Phylogeny of the symphytan grade of Hymenoptera: new pieces into the old jigsaw (fly) puzzle. Cladistics, **31**: 1–17. https://doi.org/10.1111/cla.12069.
- Martynov, V.V. and Nikulina, T.V. 2017. Population surge of zigzag elm sawfly (*Aproceros leucopoda* (Takeuchi, 1939): Hymenoptera: Argidae) in northern Sea of Azov region. Russian Journal of Biological Invasions, **1**: 25–34. https://doi.org/10.1134/S2075111717020059.
- McGeoch, M.A., Butchart, S.H., Spear, D., Marais, E., Kleynhans, E.J., Symes, A., *et al.* 2010. Global indicators of biological invasion: species numbers, biodiversity impact and policy responses. Diversity and Distributions, **16**: 95–108. https://doi.org/10.1111/j.1472-4642.2009. 00633.x.
- McLean, M.D. 2019. [Photograph submitted to iNaturalist]. Available from https://www.inaturalist.org/observations/24028356 [accessed 9 March 2021].
- Miller, F. and Ware, G. 2014. Seasonal activity, within-tree distribution, and ovipositional and feeding preference of the elm leafminer, *Fenusa ulmi* (Hymenoptera: Tenthredinidae). Journal of Environmental Horticulture, **32**: 39–48. https://doi.org/10.24266/0738-2898.32.1.39
- Mol, A.W.M. and Vonk, D.H. 2015. De iepenzigzagbladwesp *Aproceros leucopoda* (Hymenoptera, Argidae), een invasieve exoot in Nederland. Entomologische Berichten, 75: 50–63.
- Morais, P. and Teodósio, M.A. 2016. The transatlantic introduction of weakfish *Cynoscion regalis* (Bloch & Schneider, 1801) (Sciaenidae, Pisces) into Europe. BioInvasions Records, **5**: 259–265. https://doi.org/10.3391/bir.2016.5.4.11.

- Natural Resources Canada. 2008. Canada's National Forest Inventory ground sampling guidelines: specifications for ongoing measurement. Canadian Forest Service, Natural Resources Canada, Ottawa, Ontario, Canada.
- Orlova-Bienkowskaja, M.J. 2013. Ashes in Europe are in danger: the invasive range of *Agrilus planipennis* in European Russia is expanding. Biological Invasions, **16**: 1345–1349. https://doi.org/10.1007/s10530-013-0579-8.
- Oviedo Rojas, P.J. and Jackson, M.D. 2018. *Pyrrhocoris apterus* L. (Hemiptera: Pyrrhocoridae), a newly introduced family, genus, and species to Ontario and Canada. Journal of the Entomological Society of Ontario, **149**: 27–32.
- Pharand, É. 2020. [Photograph submitted to iNaturalist]. Available from https://inaturalist.ca/ observations/59122142 [accessed 9 March 2021].
- Poland, T.M. and Haack, R.A. 2003. Exotic forest insect pests and their impact on forest management. *In* Proceedings of the Society of American Foresters 2002 National Convention, Winston-Salem, North Carolina, October 5–9, 2002. Pp. 132–141. Society of American Foresters, Washington, D.C., United States of America.
- Poland, T.M. and McCullough, D.G. 2006. Emerald ash borer: invasion of the urban forest and the threat to North America's ash resource. Journal of Forestry, **104**: 118–124. https://doi.org/10. 1093/jof/104.3.118.
- R Core Team. 2017. R: a language and environment for statistical computing. R Foundation for Statistical Computing, Vienna, Austria. Available from https://www. Rproject.org/.
- Royal Botanic Garden Edinburgh. 2018. Mark of Zorro: new pest coming soon to woodland near you? Available from https://www.rbge.org.uk/media-centre/press-releases/current/mark-of-zorro-new-pest-coming-soon-to-woodland-near-you [accessed 16 April 2021].
- Schmidt, S., Taeger, A., Morinière, J., Liston, A., Blank, S.M., Kramp, K., et al. 2017. Identification of sawflies and horntails (Hymenoptera, 'Symphyta') through DNA barcodes: successes and caveats. Molecular Ecology Resources, 17: 670–685. https://doi.org/10.1111/1755-0998.12614.
- Seltzer, C. 2019. [Photograph submitted to iNaturalist]. Available from https://inaturalist.ca/ observations/27691429 [accessed 9 March 2021].
- Shackleton, R.T., Shackleton, C.M., and Kull, C.A. 2018. The role of invasive alien species in shaping local livelihoods and human well-being: a review. Journal of Environmental Management, **229**: 145–157. https://doi.org/10.1016/j.jenvman.2018.05.007.
- Smith, G. and Hurley, J.E. 2000. First North American record of the Palaearctic species *Tetropium fuscum* (Fabr.) (Coleoptera: Cerambycidae). The Coleopterists Bulletin, **54**: 540.
- Sundukov, Y.N. 2017. Suborder Symphyta: Sawflies and Wood Wasps. *In* Annotated Catalogue of the Hymenoptera of Russia. Volume 1. Symphyta and Apocrita: Aculeata. *Edited by* S.A. Belokobylskij and A.S. Lelej. Proceedings of the Zoological Institute of the Russian Academy of Sciences, Supplement Number 6. Pp. 20–117.
- Sweeney, J., Anderson, R.S., Webster, R.P., and Neville, R. 2012. First records of *Orchestes Fagi* (L.) (Coleoptera: Curculionidae: Curculioninae) in North America, with a checklist of the North American Rhamphini. The Coleopterists Bulletin, **66**: 297–304.
- Tamura, K. 1992. Estimation of the number of nucleotide substitutions when there are strong transition-transversion and G + C-content biases. Molecular Biology and Evolution, **9**: 678–687. https://doi.org/10.1093/oxfordjournals.molbev.a040752.
- van Nieukerken, E.J., Gilrein, D.O., and Eiseman, C.S. 2018. *Stigmella multispicata* Rociene & Stonis, an Asian leafminer on Siberian elm, now widespread in eastern North America (Lepidoptera, Nepticulidae). ZooKeys, **784**: 95–125. https://doi.org/10.3897/zookeys.784.27296.
- Vétek, G., Bartha, D., and Oláh, R. 2017. Occurrence of the alien zigzag elm sawfly, *Aproceros leucopoda* (Hymenoptera: Argidae), in arboretums and botanical gardens of Hungary. Periodicum Biologorum, **119**: 101–106. https://doi.org/10.18054/pb.v119i2.4944.

- Vétek, G., Fekete, V., Ladányi, M., Cargnus, E., Zandigiacomo, P., Oláh, R., et al. 2020. Cold tolerance strategy and cold hardiness of the invasive zigzag elm sawfly, Aproceros leucopoda (Hymenoptera: Argidae). Agricultural and Forest Entomology, 22: 231–237. https://doi.org/10.1111/afe.12376.
- Wu, X. 2006. Studies on the biology and control of *Aproceros leucopoda*. Plant protection (Beijing), **32**: 98-100.
- Zandigiacomo, P., Cargnus, E., and Villani, A. 2011. First record of the invasive sawfly *Aproceros leucopoda* infesting elms in Italy. Bulletin of Insectology, **64**: 145–149.

Cite this article: Martel, V., Morin, O., Monckton, S.K., Eiseman, C.S., Béliveau, C., Cusson, M., and Blank, S.M. 2021. Elm zigzag sawfly, *Aproceros leucopoda* (Hymenoptera: Argidae), recorded for the first time in North America through community science. The Canadian Entomologist. https://doi.org/10.4039/tce.2021.44.