NS Public Health Nutrition

## Systematic Review and Meta-Analysis

# Yogurt consumption and risk of mortality from all causes, CVD and cancer: a comprehensive systematic review and dose-response meta-analysis of cohort studies

Helda Tutunchi<sup>1</sup>, Sina Naghshi<sup>2,3</sup>, Mohammad Naemi<sup>1</sup>, Fatemeh Naeini<sup>2,3</sup> and Ahmad Esmaillzadeh<sup>4,5,6,\*</sup>

<sup>1</sup>Endocrine Research Center, Tabriz University of Medical Sciences, Tabriz, Iran: <sup>2</sup>Students' Scientific Research Center, Tehran University of Medical Sciences, Tehran, Iran: <sup>3</sup>Department of Clinical Nutrition, School of Nutritional Sciences and Dietetics, Tehran University of Medical Sciences, Tehran, Iran: <sup>4</sup>Department of Community Nutrition, School of Nutritional Sciences and Dietetics, Tehran University of Medical Sciences, 14155-6117 Tehran, Iran: <sup>5</sup>Obesity and Eating Habits Research Center, Endocrinology and Metabolism Molecular – Cellular Sciences Institute, Tehran University of Medical Sciences, Tehran, Iran: <sup>6</sup>Department of Community Nutrition, School of Nutrition and Food Science, Isfahan University of Medical Sciences, Isfahan, Iran

Submitted 27 December 2021: Final revision received 17 September 2022: Accepted 16 October 2022: First published online 9 November 2022

## Abstract

*Objectives:* To quantify the dose–response relation between yogurt consumption and risk of mortality from all causes, CVD and cancer.

Design: Systematic review and meta-analysis.

*Setting:* We conducted a comprehensive search of PubMed/Medline, ISI Web of Science and Scopus databases through August 2022 for cohort studies reporting the association of yogurt consumption with mortality from all causes, CVD and cancer. Summary relative risks (RR) and 95% CI were calculated with a random-effects model.

*Participants:* Seventeen cohort studies (eighteen publications) of 896 871 participants with 75 791 deaths (14 623 from CVD and 20 554 from cancer).

*Results*: High intake of yogurt compared with low intake was significantly associated with a lower risk of deaths from all causes (pooled RR 0.93; 95 % CI: 0.89, 0.98,  $I^2 = 47.3$  %, *n* 12 studies) and CVD (0.89; 95 % CI: 0.81, 0.98,  $I^2 = 33.2$  %, *n* 11), but not with cancer (0.96; 95 % CI: 0.89, 1.03,  $I^2 = 26.5$  %, *n* 12). Each additional serving of yogurt consumption per d was significantly associated with a reduced risk of all-cause (0.93; 95 % CI: 0.86, 0.99,  $I^2 = 63.3$  %, *n* 11) and CVD mortality (0.86; 95 % CI: 0.77, 0.99,  $I^2 = 36.6$  %, *n* 10). There was evidence of non-linearity between yogurt consumption and risk of all-cause and CVD mortality, and there was no further reduction in risk above 0.5 serving/d.

*Conclusion:* Summarising earlier cohort studies, we found an inverse association between yogurt consumption and risk of all-cause and CVD mortality; however, there was no significant association between yogurt consumption and risk of cancer mortality.

Annually, more than half of the deaths are due to CVD and cancer worldwide<sup>(1,2)</sup>. Healthy diet plays a prominent and profound role in these conditions. Yogurt, a dairy product, made from the fermentation of lactic acid in milk by *Lactobacillus bulgaricus* and *Streptococcus thermophilusis*, is among the most widely consumed

fermented foods<sup>(3)</sup>. Due to the close contribution of gut microbiota to human health and the effect of yogurt consumption on gut microbiota, its consumption might affect health outcomes. Moreover, yogurt provides energy and beneficial compounds such as proteins, minerals, multivitamins and conjugated linoleic acid that may jointly favour



<sup>\*</sup>Corresponding author: Email a-esmaillzadeh@sina.tums.ac.ir

<sup>©</sup> The Author(s), 2022. Published by Cambridge University Press on behalf of The Nutrition Society. This is an Open Access article, distributed under the terms of the Creative Commons Attribution licence (http://creativecommons.org/licenses/by/4.0/), which permits unrestricted re-use, distribution and reproduction, provided the original article is properly cited.

# Y

#### Yogurt and mortality

long-term health<sup>(4)</sup>. However, it is also a source of saturated fats and added sugar, which is presumed to increase the risk of CVD and mortality<sup>(2,5)</sup>.

Several epidemiological studies have previously examined the association between vogurt consumption and risk of chronic diseases<sup>(6)</sup>. Regular consumption of yogurt has been associated with a lower risk of hypertension<sup>(7)</sup>, type 2 diabetes<sup>(8)</sup> and certain cancers<sup>(9,10)</sup>. However, findings on the contribution of vogurt consumption to longevity are limited and conflicting<sup>(11)</sup>. While some prospective studies have indicated an inverse association between yogurt intake and overall mortality<sup>(12,13)</sup>, some others have failed to reach such findings<sup>(14,15)</sup>. Moreover, different associations were reported between yogurt consumption and mortality outcomes in men and women<sup>(13,16)</sup>. In an earlier meta-analysis of prospective cohort studies, high yogurt intake was not related to a lower risk of all-cause, CVD and cancer mortality<sup>(17)</sup>. However, this review had several limitations. For example, it missed several large and some smaller studies<sup>(14,16,18–22)</sup>. In addition, two ineligible studies were included in the analysis<sup>(23,24)</sup>. The exposure in one of these studies was a combination of dairy products not just yogurt<sup>(23)</sup>, and in the other study, patients with cancer were included<sup>(24)</sup>. Furthermore, several studies have since been published<sup>(13,25-28)</sup>. Given the above-mentioned points, a comprehensive review and meta-analysis is required to quantitatively summarise earlier studies in this regard. The present study was therefore performed to comprehensively examine the association between the contribution of yogurt consumption to the risk of mortality from all causes, CVD and cancer based on earlier publications and to do a dose-response meta-analysis of cohort studies in this regard.

## Methods

The present study was performed based on Preferred Reporting Items for Systematic Reviews and Meta-Analyses (PRISMA) guidelines<sup>(29)</sup>.

## Search strategy

All relevant studies were identified by searching PubMed/ Medline, ISI Web of Science and Scopus databases, without any language restriction, from inception to August 2022. Two independent authors (SN and FN) developed and performed the literature search. The following keywords were used in our search strategy: (('dairy products'(Mesh) OR 'dairy products'(tiab) OR 'dairy'(tiab) OR 'yogurt'(Mesh) OR 'yogurt'(tiab) OR 'yoghurt" (tiab)) AND ('mortality' (tiab) OR 'death'(tiab) OR 'fatal'(tiab) OR 'survival'(tiab) OR 'mortality'(Subheading) OR 'neoplasm'(tiab) OR 'cancer survivor'(tiab) OR 'cardiovascular disease'(tiab) OR 'coronary disease'(tiab) OR 'myocardial ischemia'(tiab) OR 'coronary artery disease'(tiab) OR 'myocardial infarction'(tiab) OR 'stroke'(tiab) OR 'mortality'(Mesh) OR 'death'(Mesh) 'neoplasms'(Mesh) OR OR 'cancer survivors'(Mesh) OR 'cardiovascular diseases'(Mesh) OR 'coronary disease'(Mesh) OR 'myocardial ischemia'(Mesh) OR 'coronary artery disease'(Mesh) OR 'myocardial infarction'(Mesh) OR 'stroke'(Mesh))). In addition, the bibliographies of the retrieved articles and previous systematic and narrative reviews were also scanned manually to identify potential publications.

#### Inclusion criteria

Two independent authors (SN and FN) screened the title and abstract of publications found in the systematic search to identify eligible studies. The publications were considered for inclusion in this meta-analysis if they (1) were cohort studies (2) reported hazard ratios (HR) or relative risks (RR) and their corresponding 95 % CI for the association between yogurt consumption and mortality from all causes, CVD and cancer. If multiple papers were published using the dataset of a single cohort, we included the one with the most comprehensive information.

### **Exclusion** criteria

We excluded ecologic studies, non-original research papers (reviews, letters, editorials or commentaries) and meta-analyses. We also did not include unpublished studies as well as those studies where individuals were included based on the existence of a specific disease at baseline. In addition, if a study reported the risk estimates for yogurt consumption in combination with other dairy foods, it was not included in our analysis.

### Data extraction

Using a standardised form, pairs of authors (HT and SN) independently reviewed the title and abstract of all articles and extracted the required data. In case of any disagreements, consensus was reached. For each study, we recorded the following information: the first author's name, year of publication, study location, mean age or age range, sex, sample size, length of follow-up, type of outcome, number of deaths from all causes, CVD and cancer, dietary assessment method, the amount of yogurt consumption in each category, adjustment for confounding variables in multivariable analysis as well as RR and 95 % CI of mortality for each category of yogurt consumption. We extracted RR with the most adjusted model. For one study that reported multivariable models with and without additional adjustment for dietary Ca intake, we selected the multivariable model without adjustment for dietary Ca intake.

#### Risk of bias assessment

Quality assessments were performed in duplicate by two independent reviewers (SN and FN). The Newcastle–Ottawa scale was used to assess the quality of each study<sup>(30)</sup>. The total score of Newcastle–Ottawa scale ranges between 0 and 9. Studies achieving nine points were considered to provide the highest quality.

#### 1198

#### Data synthesis and analysis

Reported RR and HR and their 95 % CI for comparison of the highest v. the lowest categories of yogurt consumption were applied to estimate log RR and HR  $\pm$  sE. If a study reported risk estimates per standard deviation (SD) or per unit increment in yogurt consumption, the following method was used to translate per SD or per unit increment risk estimate to the top compared with the bottom categories of population baseline distribution of vogurt values. Briefly, we calculated the difference between the means/ medians of the highest and lowest categories of yogurt consumption in other publications included in the analysis. Then, the mean difference between the mean/median of the highest and lowest categories was calculated. Finally, per-sp or per unit increase risk estimate was transformed to per 'calculated mean/median difference' and was included in the analysis. When the exact amount of sD was not presented in the published paper, we assumed a scaling factor of 2.18 times the log risk estimate for a 1-sp increase in vogurt consumption<sup>(31)</sup>. The analyses were conducted using a random-effects meta-analysis. Cochran's Q test and I<sup>2</sup> were used to estimate betweenstudy heterogeneity. A value of  $I^2$  more than 50% was considered as substantial heterogeneity<sup>(32)</sup>. When a study provided results by sex, we first pooled these estimates using a fixed-effects model and included the pooled value in the main analysis, but sex-specific results were presented separately in subgroup analyses. For studies that reported results separately for CHD and stroke mortality or cancer subtypes, we used the method developed by Hamling et al<sup>(33)</sup> to combine the risk estimates, and the obtained pooled risk estimate was included in the main meta-analysis. For studies that did not provide the information required to apply the Hamling method, we used a fixedeffects model to pool the results. Yogurt intake was converted into serving/d based on standard portion sizes developed by the US Department of Agriculture (i.e. one serving =  $244 \text{ g}^{(34)}$ .

In case of between-study heterogeneity, subgroup analysis was done based on study location, sex, followup duration, methods used for assessing dietary intakes and adjustment for confounding factors (BMI and energy intake) to find potential sources of heterogeneity. The possibility of publication bias was examined using the Egger's and Begg's tests as well as visual inspection of funnel plots<sup>(35)</sup>. The sensitivity analysis was conducted to find the effect of any specific study on the pooled effect size.

A method suggested by Greenland and Longnecker<sup>(36)</sup> and Orsini et al<sup>(37)</sup> was used to examine dose–response analysis. We computed study-specific slopes (linear trends) and 95 % CI from the natural logarithm of the RR, or HR, and their corresponding CI across categories of yogurt consumption. In this method, information on the number of deaths, number of participants and the effect sizes with the variance estimates for  $\geq 3$  quantitative categories of exposure was required. We used the median or mean amount of each category. For studies that reported the range of yogurt consumption rather than mean, the midpoint of the upper and lower limits was used to determine the amount of yogurt consumption. If the highest and lowest categories of yogurt consumption were open-ended, the width of the adjacent interval was used to calculate an upper or lower cut-off value.

A two-stage generalised least-squares trend estimation method was applied to assess a linear dose-response association of each additional serving of vogurt consumption with mortality risk. In this method, the study-specific slope lines are estimated and combined with a random-effects model to obtain an overall average slope<sup>(37)</sup>. To assess a non-linear dose-response association, restricted cubic splines with three knots at fixed percentiles of 10, 50 and 90 % of the distribution were applied<sup>(36)</sup>. First, a restricted cubic spline model with a generalised least-squares trend estimation method was calculated after taking into account the correlation within each set of reported RR/HR. Second, all the study-specific estimates were combined with the use of the restricted maximum likelihood method in a multivariate random-effects meta-analysis<sup>(37,38)</sup>. A probability value for non-linearity was evaluated by null hypothesis testing in which the coefficient of the second spline was considered equal to zero. All statistical tests were performed using the Stata software version 14 (Stata Corp. College Station, TX). For all tests, P-values less than 0.05 were considered statistically significant.

## Results

#### Literature search

As presented in Fig. 1, our search initially identified 16 392 publications, of which 14 638 were considered after removal of duplicate articles. Of these, 14 608 articles were again excluded, because they were irrelevant to the study objective. Finally, the full text of thirty papers were assessed, of them twelve publications were excluded: one reported risk estimates for theoretical substitutions between dairy products and mortality outcomes<sup>(39)</sup>, two was performed on colorectal cancer<sup>(24)</sup> and myocardial infarction patients<sup>(40)</sup>, three were conducted on the same population with the same outcome<sup>(5,15,41)</sup>, five studies had reported the risk estimates for combination of dairy products, not yogurt separately<sup>(23,42-45)</sup>, and one study had insufficient data<sup>(46)</sup>. Finally, we considered data from seventeen cohort studies (eighteen publications)(2,12-14,16,18-22,25-28,47-50). One cohort study in Japan had three publications on colorectal<sup>(19)</sup>, stomach<sup>(21)</sup> and ovarian<sup>(22)</sup> cancer mortality. The article of Schmid et al<sup>(13)</sup> was published on two cohort studies including Nurses' Health Study (NHS) and Health Professionals Follow-up Study (HPFS). Out of these, eleven publications had considered all-cause mortality, ten were about CVD mortality and thirteen about cancer mortality.



Public Health Nutrition

Yogurt and mortality

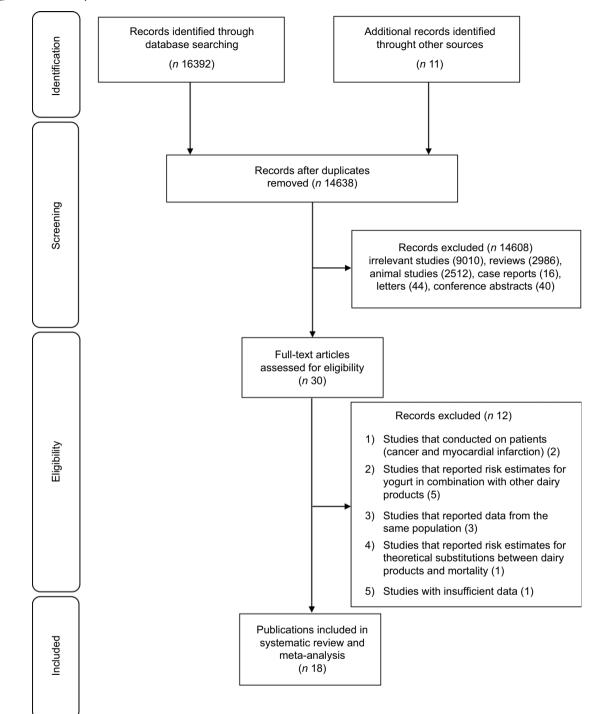


Fig. 1 Flow diagram of study selection

## Characteristics of included studies

Table 1 provided detailed information for each eligible study. Among seventeen cohort studies published between 2004 and 2022 with a follow-up period of 6–32 years, four (three publications) were conducted in the USA<sup>(13,18,27)</sup>, one in the United Kingdom<sup>(50)</sup>, three in the Netherlands<sup>(14,16,49)</sup>, one in Australia<sup>(47)</sup>, five (seven publications and three of them were reports from one study)

in Japan<sup>(19–22,26,28,48)</sup>, one in Italy<sup>(25)</sup>, one in Iran<sup>(12)</sup> and the study of Dehghan et al<sup>(2)</sup> on population from twentyone different countries. The sample size of the included studies varied from 1529 to 293 888 participants with an age range of 18–90 years. Overall, 896 871 individuals with 75 791 cases of all-cause mortality, 20 554 cases of cancer mortality and 14 623 cases of CVD mortality were included. One publication included only men<sup>(18)</sup>, one included only



## Table 1 Characteristics of included studies on the association between yogurt consumption and mortality in adults aged > 18 years

Author	Cohort name	Country	Age	Sample size	Follow- up	Cases	Outcome	Exposure assessment	Comparison	RR	95 %CI	Adjustment
Soedamah- Muthu et al. 2013	Whitehall II	UK	35–55	M/F: 4522	11.7	237	All-cause mortality	FFQ	> 69 <i>v</i> . < 10 g/d	HR: 0.74	0.53, 1.05	Age, ethnicity and employment grade, smoking, alcohol intake, BMI, physical activity and family history of CHD/hypertension, fruit and vegetables, bread, meat, fish, coffee, tea and total energy intake
Bonthuis et al. 2010	NSCS	Australia	25–78	M/F: 1529	14.4	177 61	All-cause mortality CVD mortality	FFQ	> 30 <i>v</i> . < 2 g/d	HR: 1·20 HR: 0·71	0·79, 1·83 0·31, 1·65	Age, sex, total energy intake, BMI, alcohol intake, school leaving age, physical activity level, pack years of smoking, dietary supplement use, b-carotene treat- ment during trial and presence of any medical condi- tion.
Schmid et al. 2020	HPFS	USA	40–75	M: 40 278	26	12 397 3733 4000	All-cause mortality CVD mortality Cancer mortality	FFQ	> 4 serv/ HR: 1.05 0.95, 1.16 Age, 2 week v. HR: 0.95 0.79, 1.13 the	Age, 2-year follow-up cycle, height, current BMI, BMI at the age of 18 years (women) or 21 years (men), eth- nicity, physical activity, smoking status, pack-years of		
	NHS		30–55	F: 82 348	32	20 831 4207 7985	All-cause mortality CVD mortality Cancer mortality		> 4 serv/ week <i>v</i> . never	HR: 0.91 HR: 0.92 HR: 0.87	0-85, 0-98 0-79, 1-08 0-78, 0-98	smoking, history of hypertension, history of hypercho- lesterolemia, history of diabetes, family history of cancer, family history of diabetes, family history of myocardial infarction, current multivitamin use, regular aspirin use, menopausal status and hormone use in women, total caloric intake, alcohol consumption, gly- cemic load, and intakes of unprocessed red meat, processed meat, nuts, total fibre, fruits, vegetables, and total Ca.
Farvid et al.2017	GCS	Iran	36–85	F/M: 42 403	11	3291 1467 859	All-cause mortality CVD mortality Cancer mortality	FFQ	≥ 0.75 <i>v</i> .≤ 0.2 serv/ d	HR: 0·89 HR:0·84 HR:0·86	0·79, 1·00 0·70, 1·00 0·69, 1·08	Sex, age, ethnicity, education, marital status, residency, smoking, opium use, alcohol use, BMI, systolic blood pressure, occupational physical activity, family history of cancer, wealth score, medication use and energy intake.
Dehghan et al. 2018	PURE	21 countries	35–70	F/M: 123 830	9.1	6796	All-cause mortality	FFQ	> 1 serv v. zero	HR: 0-82	0·68, 0·98	Age, sex, education, urban or rural location, smoking sta- tus, physical activity, alcohol intake, history of diabe- tes, family history of CVD, family history of cancer, and quintiles of fruit, vegetable, red meat, starchy foods intake, and energy
Praagman et al. 2015	EPIC-NL	The Netherlands	20–70	F/M: 34 409	15	2436 726 1216	All-cause mortality CVD mortality Cancer mortality	FFQ	> 104 <i>v</i> . < 15 g/d	HR: 0.95 HR:1.08 HR:1.02	0·85, 1·07 0·87, 1·34 0·86, 1·21	Age, sex and total energy intake, smoking habit, BMI, physical activity, education level, hypertension at baseline, intakes of alcohol and energy-adjusted intakes of fruit and vegetables
Pala et al.2019	EPIC-Italy	Italy	50·1	F/M: 45 009	14.9	2468 459 1464	All-cause mortality CVD mortality Cancer mortality	FFQ	> 120 <i>v</i> . 0 g/d	HR:0.95 HR:0.85 HR:1.00	0·82, 1·09 0·59, 1·23 0·83, 1·20	Age, sex, centre, energy, weight, height, and waist-to-hip ratio; alcohol consumption; smoking status; physical activity; relative index of inequality; Italian Mediterranean Index; and intake of sugar.
Praagman et al.2014	RS	The Netherlands	> 55	F/M: 4235	17.3	576 564	Fatal CHD Fatal stroke	FFQ	> 100 <i>v</i> . < 50 g/d	HR: 0·98 HR: 1·01	0·76, 1·26 0·71, 1·44	Age, gender, and total energy intake, BMI, smoking, edu- cation level, intakes of alcohol, vegetables, fruit, meat, bread, fish coffee, and tea



#### Table 1 Continued

uthor	Cohort name	Country	Age	Sample size	Follow- up	Cases	Outcome	Exposure assessment	Comparison	BB	95 %CI	Adjustment
ark et al. 2007	NIH- AARP	USA	50-71	M:293 888	6	178	Prostate cancer mortality		≥ 0.5 <i>v</i> . 0 serv/d	HR: 0-78	0.25, 2.50	Age; race/ethnicity; education; marital status; BMI; vigo- rous physical activity; smoking; alcohol consumption; history of diabetes; family history of prostate cancer; screening for prostate cancer by use of prostate-spe- cific antigen; and intakes of tomatoes, red meat, fish, vitamin E, alpha-linolenic acid, and total energy.
Kojima et al. 2014	JACC	Japan	40–79	M: 45 181	9.9	79 72	Colon cancer mortality Rectal cancer mortality	FFQ	High v. low	HR: 0-80 HR: 0-46	0·42, 1·51 0·21, 1·02	Age, family history of colorectal cancer, BMI, frequency alcohol intake, current smoking status, walking time per d and educational level
			40–79	F: 62 643	9.9	97 26	Colon cancer mortality Rectal cancer mortality		High <i>v</i> . low	HR: 0.97 HR :1.51	0.61, 1.56 0.60, 3.80	
atsumoto et al. 2007	JMS	Japan	19–90	M/F: 11 606	9.15	255	Cancer mortality	FFQ	everyday <i>v</i> . not every- day	HR: 1·48	0.59, 3.72	Sex and age
oldbohm et al.	NLCS	The Netherlands	55–69	M: 12 912	10	10 658 520	All-cause mortality Stroke mortality	FFQ	per 100 ml/ d	RR: 0.96 RR: 0.68	0·92, 1·00 0·51, 0·91	Age, education, cigarette smoking; nonoccupational physical activity, BMI, multivitamin use, alcohol,
2011			55–69	F: 7870	10	5478 322	All-cause mortality Stroke mortality		per 100 ml/ d	RR: 1.00 RR: 0.70	0·95, 1·05 0·54, 0·92	energy, energy-adjusted mono- and polyunsaturated fat intakes, and vegetable and fruit consumption.
ikauchi et al. 2007	JACC	Japan	40–79	F: 64 327	13-3	47	Ovarian cancer mortality	FFQ	> 1–2 times/ week <i>v</i> . seldom	HR: 1-66	0.71, 3.91	Age, menopausal status, number of pregnancies, history of sex hormone use, BMI, physical activity, and educa- tion
an et al. 2004	Hokkaido	Japan	> 40	M: 1524 F: 1634	14.8	155 89	Cancer mortality	FFQ	C2 v. C1	RR: 0·80 RR: 0·70	0·50, 1·30 0·40, 1·30	Age and smoking Age, health status, health education, health screening and smoking
kui et al. 2005	JACC	Japan	40–79	M: 45 181 F: 62 643	11	344 183	Stomach cancer mortal- ity	FFQ	C5 v. C1	RR: 0·82 RR: 0·88	0·50, 1·37 0·47, 1·64	Age
akanishi et al. 2021	Yamagata	Japan	40–74	F/M: 14 264	9 7 7	265 40 90	All-cause mortality CVD mortality Cancer mortality	FFQ	C4 v. C1	HR: 0·62 HR: 1·06 HR: 0·53	0·42, 0·91 0·39, 2·84 0·27, 0·99	Age, gender, hypertension, diabetes mellitus, smoking, alcohol consumption, BMI and education period
et al. 2022	Miyagi	Japan	40–64	M: 16 565 F: 17 596	25	4304 1048 1713 2522	All-cause mortality CVD mortality Cancer mortality All-cause mortality	FFQ	> 3 times/ week v. almost never	HR: 1-04 HR: 0-99 HR: 1-03 HR: 0-92	0.92, 1.17 0.78, 1.26 0.85, 1.24 0.81, 1.03	Age, education level, BMI, smoking status, alcohol drink- ing status, history of hypertension, and history of dia- betes, energy intake, fish intake, vegetable and fruit intake
			·	1.17 330		645 839	CVD mortality Cancer mortality	11	16761	HR: 0.92 HR: 0.87 HR: 1.10	0.69, 1.11 0.89, 1.34	mane
et al. 2022	NHANES	USA	> 18	F/M: 32 625	8.1	3881 651 863	All-cause mortality CVD mortality Cancer mortality	Food recall	Consumer v. non- con-	HR: 0.83 HR: 0.68 HR: 1.00	0.71, 0.98 0.43, 1.08 0.72, 1.38	Age, sex, race, BMI, leucocytes count, Hb, platelet count, total bilirubin, creatinine, blood urea nitrogen, hyper- tension, diabetes, asthma, congestive heart failure, CHD, stroke, chronic bronchitis and cancer.

RR, relative risk; F, female; g/d, gram(s) per d; HR, hazard ratio; serv, serving; NSCS, Nambour Skin Cancer Study; HPFS, Health Professionals Follow-Up Study; NHS, Nurses' Health Study; GCS, Golestan Cohort Study; PURE, Prospective Urban Rural Epidemiology; EPIC-NL, European Prospective Investigation into Cancer and Nutrition - the Netherlands; RS, Rotterdam Study; NIH-AARP, National Institutes of Health-American Association of Retired Persons; JACC, Japan Collaborative Cohort Study; JMS, Jichi Medical School; NLCS, Netherlands Cohort Study; NHANES, National Health and Nutrition Examination Survey.

# Ŷ

## 1202

women<sup>(22)</sup>, and the others included both men and women. However, statistical analyses were separately done for males and females in six papers. In most studies, yogurt consumption was evaluated using FFQ, although one study had applied food recall<sup>(27)</sup>. All studies had adjusted for age. Moreover, most publications had controlled for BMI (*n* 14), physical activity (*n* 11), smoking status (*n* 14), alcohol intake (*n* 13), energy intake (*n* 11) and other dietary variables (*n* 10). Based on the Newcastle–Ottawa scale score<sup>(30)</sup>, thirteen papers which had a total score above the median ( $\geq$  7) were defined to be high quality (online Supplementary Table 1).

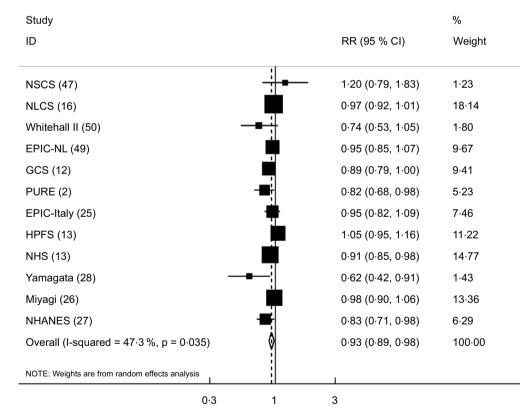
## Findings from the systematic review

Out of twelve cohorts (eleven publications) investigating the association between yogurt consumption and overall mortality, four studies reported an inverse association<sup>(2,12,27,28)</sup> and six showed no significant association<sup>(16,25,26,47,49,50)</sup>. However, in the publication of Schmid et al<sup>(13)</sup>, an inverse association was seen in women (NHS) but not men (HPFS). Moreover, in the study of Goldbohm et al.<sup>(16)</sup>, yogurt consumption was inversely associated with all-cause mortality among men but not women. In terms of CVD mortality, yogurt consumption was not associated with a lower risk of CVD mortality in nine cohorts<sup>(13,14,25–28,47,49)</sup>. However, two studies<sup>(12,16)</sup> revealed that yogurt consumption was inversely related to deaths from CVD. For the association of yogurt consumption and cancer mortality, one publication<sup>(28)</sup> reported an inverse association and nine did not find any significant association<sup>(12,18–22,25,41,48,49)</sup>. However, Schmid et al<sup>(13)</sup> found an inverse association between yogurt intake and risk of cancer mortality among women (NHS) but not men (HPFS).

### Findings from the meta-analysis

The association between yogurt intake and risk of overall mortality was investigated in twelve cohort studies (eleven publications)<sup>(2,12,13,16,25–28,47,49,50)</sup>, which included a total of 476 160 participants with 75 791 cases. Comparing the highest *v*. lowest intakes of yogurt, the pooled RR for all-cause mortality was 0.93 (95 % CI: 0.89, 0.98), indicating a significant inverse association between yogurt consumption and overall mortality. There was evidence of moderate between-study heterogeneity ( $I^2 = 47.3$  %; P = 0.03) (Fig. 2).

Eleven cohort studies (ten publications)<sup>(12–14,16,25–28,41,47,49)</sup> were included in the analysis of yogurt consumption and CVD mortality. These studies involved a total of 331 261 participants, among them 14 623 mortality cases



**Fig. 2** Forest plot for the association between yogurt consumption and risk of all-cause mortality in adults aged  $\geq$  18 years by comparing the highest and lowest categories of yogurt intake. RR, relative risk; NSCS, Nambour Skin Cancer Study; HPFS, Health Professionals Follow-Up Study; NHS, Nurses' Health Study; GCS, Golestan Cohort Study; PURE, Prospective Urban Rural Epidemiology; EPIC-NL, European Prospective Investigation into Cancer and Nutrition-Netherland; NLCS, Netherlands Cohort Study; NHANES, National Health and Nutrition Examination Survey

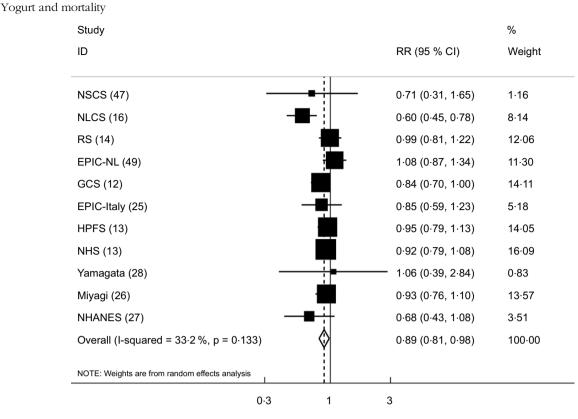


Fig. 3 Forest plot for the association between yogurt consumption and risk of CVD mortality in adults aged  $\geq$  18 years by comparing the highest and lowest categories of yogurt intake. RR, relative risk; NSCS, Nambour Skin Cancer Study; HPFS, Health Professionals Follow-Up Study; NHS, Nurses' Health Study; GCS, Golestan Cohort Study; EPIC-NL, European Prospective Investigation into Cancer and Nutrition-Netherland; RS, Rotterdam Study; NLCS, Netherlands Cohort Study; NHANES, National Health and Nutrition Examination Survey

were found. The pooled RR for CVD mortality was 0.89 (95 % CI: 0.81, 0.98), indicating a significant inverse association, with a low between-study heterogeneity ( $I^2 = 33.2$  %; P = 0.13) (Fig. 3).

The association between yogurt consumption and risk of cancer mortality was assessed in twelve studies (thirteen publications)<sup>(12,13,18–22,25–28,48,49)</sup>. These studies included a total of 741 973 participants with 20 926 deaths. Combining the RR from these publications, we failed to find any significant association between yogurt consumption and risk of cancer mortality (pooled RR: 0.96; 95% CI: 0.89, 1.03). No significant between-study heterogeneity was also observed ( $I^2 = 26.5\%$ ; P = 0.18) (Fig. 4).

#### Findings from the dose-response analysis

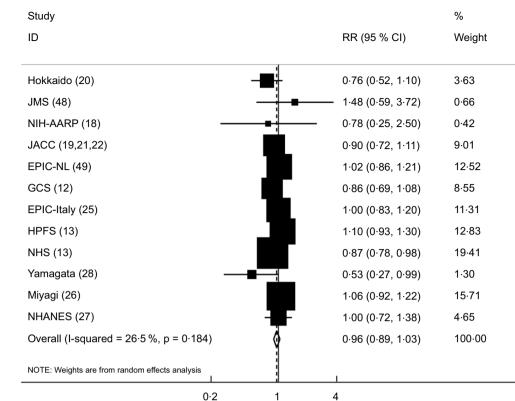
Out of twelve studies investigating the association between yogurt consumption and overall mortality, eleven studies that provided sufficient information<sup>(2,12,13,16,25,26,28,47,49,50)</sup> were included in the dose–response analysis. Each additional serving/d yogurt consumption was inversely associated with risk of all-cause mortality (pooled RR: 0.93; 95 % CI: 0.86, 0.99,  $I^2 = 63.3$  %) (online Supplementary Fig. 1). There was evidence of non-linear association between yogurt consumption and all-cause mortality (*P*-non-linearity < 0.001), and there was no further reduction in risk above 0.5 serving/d (Fig. 5).

Ten studies<sup>(12–14,16,25,26,26,47,49)</sup> were included in the dose–response association of yogurt consumption and CVD mortality. Each additional serving/d yogurt consumption was associated with a 14 % lower risk of CVD mortality (pooled RR: 0.86; 95 % CI: 0.77, 0.97,  $I^2 = 36.6$  %) (online Supplementary Fig. 2). There was evidence of departure from linearity (*P*-non-linearity = 0.009), and there was no further reduction in risk above 0.5 serving/d (Fig. 5).

Out of twelve studies on the association between yogurt consumption and risk of cancer mortality, seven studies<sup>(12,13,25,26,28,49)</sup> were included in the dose–response analysis. Each additional serving/d of yogurt consumption was not associated with cancer mortality (pooled RR: 0.95; 95% CI: 0.85, 1.07,  $I^2 = 53.3\%$ ) (online Supplementary Fig. 3). There was no evidence of non-linear association (*P*-non-linearity = 0.08) (Fig. 5).

# Subgroup and sensitivity analyses, and publication bias

To examine the sources of between-study heterogeneity, we performed subgroup analysis. Table 2 shows findings for the different subgroups. None of the variables could



**Fig. 4** Forest plot for the association between yogurt consumption and risk of cancer mortality in adults aged  $\geq$  18 years by comparing the highest and lowest categories of yogurt intake. RR, relative risk; HPFS, Health Professionals Follow-Up Study; NHS, Nurses' Health Study; GCS, Golestan Cohort Study; EPIC-NL, European Prospective Investigation into Cancer and Nutrition-Netherland; NIH-AARP, National Institutes of Health-American Association of Retired Persons; JACC, Japan Collaborative Cohort Study; JMS, Jichi Medical School; NHANES, National Health and Nutrition Examination Survey

explain the between-study heterogeneity, except for study location, which appeared to be the main factor responsible for this heterogeneity. The observed associations remained almost unchanged after control for important potential confounders, including BMI and energy intake. Based on sensitivity analysis, we found that the overall association did not affect by any individual study. Visual inspection of the funnel plot as well as findings from Begg's and Egger's tests revealed no evidence of publication bias in the analyses.

#### Discussion

The findings from the current systematic review and metaanalysis of seventeen cohort studies demonstrated a significant inverse association between yogurt consumption and mortality from all causes and CVD. However, we failed to find any statistically significant association between yogurt consumption and cancer mortality. Each additional serving of yogurt consumption per d was associated with a lower risk of mortality from all causes and CVD.

Although the association between total dairy consumption and risk of mortality has been widely examined, less attention has been paid to the association between yogurt consumption and mortality. To the best of our knowledge, this is the most comprehensive meta-analysis of cohort studies that investigated the association of yogurt consumption with the risk of mortality. In the present study, we found a significant inverse association between yogurt consumption and risk of all-cause mortality. Our findings are comparable with a meta-analysis on the association between dairy intake and mortality. A meta-analysis of prospective studies, including 636 726 participants, reported a significant inverse association between consumption of fermented dairy products and risk of all-cause mortality<sup>(41)</sup>. In contrast, no association was observed between yogurt intake and overall mortality in a meta-analysis of prospective cohorts<sup>(51)</sup>. Similar results were also found in another meta-analysis on vogurt consumption and risk of all-cause mortality<sup>(17)</sup>. The different findings might be explained by some methodological limitations of that meta-analysis<sup>(17)</sup>. The authors included an ineligible study in which the RR was reported for the combination of yogurt and cottage cheese, not yogurt only<sup>(23)</sup>. They also included a prospective study conducted on cancer patients<sup>(24)</sup>. In addition, we included further studies<sup>(13,25-28)</sup> that appeared after the release of those meta-analyses<sup>(17,51)</sup>.

In the current study, we found that yogurt consumption was significantly and inversely associated with the risk of

1204

Public Health Nutrition



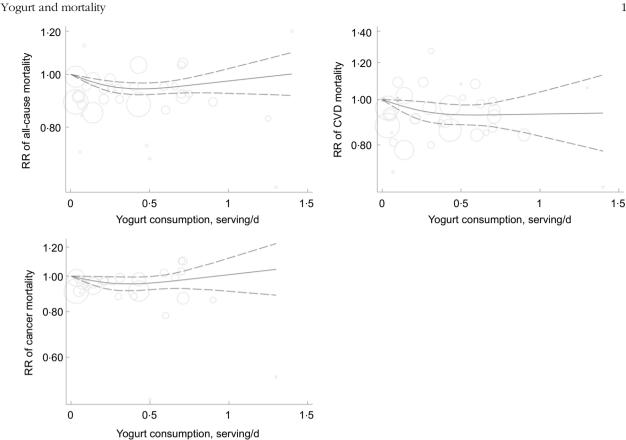


Fig. 5 Non-linear dose-response association of yogurt consumption (based on serving/d) with risk of all-cause, CVD and cancer mortality in adults aged ≥ 18 years. The solid lines indicate the spline model. The dashed lines present the 95 % CI

CVD mortality. Unlike our findings, yogurt intake was not related to CVD mortality in the latest meta-analysis in this regard<sup>(17)</sup>. Lack of such an association was also observed in another meta-analysis of prospective cohort studies<sup>(51)</sup>. It should be noted that several large cohort studies<sup>(13,25-28)</sup> have been published since the release of previous meta-analyses<sup>(17,51)</sup>. This might explain the diverse findings. With regard to cancer mortality, our findings were in agreement with a prior meta-analysis examining the association with yogurt consumption<sup>(17)</sup>. Lu et al<sup>(52)</sup> in a meta-analysis of eleven population-based cohort studies reached no significant association between consumption of dairy products and risk of cancer mortality. It is possible that the association between yogurt consumption and cancer mortality is dependent on the cancer type and characteristics of the study population. Other potential factors including different lifestyle-related factors and dietary intakes might need to be further explored in future studies.

Although the underlying mechanisms behind the inverse association between yogurt consumption and mortality risk are not fully understood, one possible explanation is alteration in the gut microbiome. Yogurt carries the beneficial bacteria into the gut-promoting immune functions through which it can improve human health. Lisko et al.<sup>(53)</sup> demonstrated a fluctuation in the diversity of gut microbiota after a short-term period of yogurt intake in healthy subjects, indicating that regular consumption of yogurt may favourably affect the gut microbiota. However, the positive effects of yogurt intake are not limited to bacterial quantity and diversity. In fact, the beneficial metabolites produced by bacteria such as SCFA may also play an important role in its beneficiary  $effect^{(13,53)}$ .

Regular consumption of fermented yogurt products in experimental studies has been associated with an increased level of HDL-cholesterol<sup>(54)</sup> as well as lower levels of total cholesterol and LDL-cholesterol. Therefore, a reduction in the ratio of LDL-cholesterol:HDL-cholesterol, an index of atherogenicity, might explain its inverse association with mortality<sup>(55)</sup>. Moreover, fermented dairy products serve as an important dietary source of vitamin K2 (menaquinone), which can in turn stimulate  $\beta$ -cell proliferation and improve insulin sensitivity<sup>(56)</sup>. Yogurt intake was longitudinally associated with less weight gain and lower waist circumference, supporting the growing evidence that changes in gut bacteria may affect weight gain<sup>(57)</sup>.

Health-promoting effects of fermented yogurt products may be attributed to the biosynthesis or release of bioactive peptides with antihypertensive, antimicrobial, antioxidative and immune-modulatory properties<sup>(13,15)</sup>. Findings from clinical trials have also indicated that consumption of yogurt may be effective in reducing chronic inflammation<sup>(58,59)</sup>. Ca content of yogurt might also play a role in NS Public Health Nutrition

1206

Table 2 Stratified analyses on associations of yogurt consumption with risk of mortality from all causes, CVD and cancer in adults aged ≥ 18 years

	n*	Pooled RR	95 % CI†	l² (%)‡	P-heterogeneity§
All-cause mortality					
Location					
USA	3	0.93	0.83, 1.05	74.4	0.02
Non-USA	9	0.93	0.88, 0.99	38	0.11
Sex					
Male and female	8	0.88	0.82, 0.95	29.7	0.19
Male	3	1.00	0.92, 1.08	54.5	0.11
Female	3	0.94	0.89, 1.01	37.2	0.20
Follow-up duration					
> 10 years	9	0.96	0.92, 0.99	24.8	0.22
< 10 years	3	0.80	0.72, 0.90	0	0.38
Dietary assessment tools					
FFQ	11	0.94	0.90, 0.99	44.9	0.05
Food record	1	0.83	0.71, 0.98	-	_
Adjustment for energy					
Yes	10	0.95	0.91, 0.99	32.7	0.14
No	2	0.76	0.58, 0.99	46.3	0.17
Adjustment for BMI			*		
Ýes	11	0.94	0.90, 0.99	45.5	0.04
No	1	0.82	0.68, 0.98	-	_
CVD mortality			,		
Location					
USA	3	0.91	0.82, 1.03	0	0.41
Non-USA	8	0.88	0.77, 1.01	46.5	0.07
Sex	-		,		
Male and female	7	0.92	0.83, 1.02	0	0.43
Male	3	0.87	0.67, 1.11	62.6	0.06
Female	3	0.83	0.68, 1.02	52·6	0.12
Follow-up duration	U U	0.00	0 00, 1 02	02 0	• • =
> 10 years	9	0.90	0.82, 0.99	40.3	0.09
< 10 years	2	0.74	0.48, 1.12	0	0.42
Dietary assessment tools	-	071	0 10, 1 12	Ŭ	0 12
FFQ	10	0.90	0.82, 0.99	33.3	0.14
Food record	1	0.68	0.43, 1.08	_	_
Adjustment for energy	·	0.00	0 10, 1 00		
Yes	9	0.90	0.82, 0.99	40.3	0.09
No	2	0.74	0.48, 1.12	0	0.42
Adjustment for BMI	-	071	0 10, 1 12	Ŭ	0 12
Yes	11	0.89	0.81, 0.98	33.2	0.13
No	_	_	-	_	-
Cancer mortality					
Location					
US	4	0.97	0.83, 1.13	44.3	0.14
Non-USA	8	0.96	0.87, 1.05	24.6	0.23
Sex	U U	0.00	007,100	210	0 20
Male and female	6	0.96	0.86, 1.08	12.4	0.33
Male	5	0.97	0.83, 1.14	29.9	0.22
Female	4	0.96	0.81, 1.13	46.6	0·13
Follow-up duration	•	0.00	001,110		0.0
> 10 years	7	0.97	0.89, 1.06	42	0.11
< 10 years	5	0.90	0.76, 1.08	3.2	0.38
Dietary assessment tools	5	0.00	070, 100	0.5	0.00
FFQ	11	0.96	0.88, 1.04	32.9	0.13
Food record	1	1.00	0.72, 1.38	-	-
Adjustment for energy	1	1.00	0.72, 1.00	-	—
Yes	7	0.98	0.90, 1.06	32.2	0.18
No	5	0.88	0.73, 1.05	16.5	0.31
Adjustment for BMI	5	0.00	0.70, 1.00	10.0	0.01
Yes	9	0.97	0.89, 1.06	34.5	0.14
No	9 3	0.97	0.89, 1.06	34·5 0	0.14
	5	0.00	0.75, 1.00	0	0.39

RR, relative risk.

\*Number of relative risks.

†Obtained from the random-effects model.

<sup>§</sup>Obtained from Q test.

#### Yogurt and mortality

its inverse association with mortality. Ca appears to interact with SFA, forming fatty acid-insoluble soaps, consequently reducing SFA absorption, lowering TAG concentrations and improving the HDL-cholesterol:LDL-cholesterol ratio. Diets rich in Ca were associated with beneficial changes in blood pressure and lowering risk of stroke<sup>(60,61)</sup>. Taken together, these findings support the notion that yogurt consumption may be effective in reducing risk of all-cause and CVD mortality.

The present meta-analysis has several strengths. A large sample size (896 871 participants and 75 791 cases) provides an adequate level of statistical power to detect the associations of interest. Moreover, findings were adjusted for numerous potential confounding variables in the included studies. Publication bias that can affect the results of studies is possible in any meta-analysis, but we found no evidence of such bias. Furthermore, a dose-response analysis in the current study adds to the present literature. However, a number of limitations should be considered. First, there was not sufficient information available to investigate the association of yogurt consumption with risk of mortality based on its fat content. Second, the present meta-analysis was based on observational studies; therefore, causality cannot be inferred. Third, given the use of FFO as a method of dietary assessment in most included studies, measurement errors and misclassification of participants in terms of yogurt intake cannot be ignored. Fourth, the units of yogurt consumption were different across studies. Fifth, most included studies had measured yogurt consumption only at study baseline. Sixth, some studies did not provide sufficient information for the dose-dependent meta-analysis. Moreover, nutrient content of vogurt is dependent on various factors such as animals' diet, food fortification, biosynthesis and physicochemical conditions, which might be different across studies.

In conclusion, we found an inverse association between yogurt consumption and risk of all-cause and CVD mortality; however, we failed to find any significant association with cancer mortality. To shed light on this issue, it seems that further studies, particularly pooled analyses, are required.

#### Acknowledgements

Acknowledgements: Not required. Financial support: This meta-analysis was funded by the Endocrine Research Center of Tabriz University of Medical Sciences, Tabriz, Iran (grant No 70988). The funder had no role in the design and conduct of the study; collection, management, analysis, and interpretation of the data; preparation, review, or approval of the manuscript; or the decision to submit the manuscript for publication. *Conflict of interest:* The authors declared no conflicts of interest. *Authorship:* S.N. and F.N. contributed to literature search and data analysis. H.T. and

S.N. contributed to data extraction and manuscript drafting. M.N. and H.T. contributed to study conception and data analysis. AS contributed to study conception, manuscript drafting, data analysis and approving the final manuscript. All authors acknowledge the full responsibility for the analyses and interpretation of the report. *Ethics of buman subject participation:* Not required.

#### Supplementary material

For supplementary material/s referred to in this article, please visit https://doi.org/10.1017/S1368980022002385

#### References

- Organization WH (2018) Latest Global Cancer Data: Cancer Burden Rises to 18.1 Million New Cases and 9.6 Million Cancer Deaths in 2018. International Agency for Research on Cancer. Geneva: World Health Organization.
- Dehghan M, Mente A, Rangarajan S *et al.* (2018) Association of dairy intake with cardiovascular disease and mortality in 21 countries from five continents (PURE): a prospective cohort study. *Lancet* **392**, 2288–2297.
- Kok CR & Hutkins R (2018) Yogurt and other fermented foods as sources of health-promoting bacteria. *Nutr Rev* 76, 4–15.
- Fernandez MA & Marette A (2017) Potential health benefits of combining yogurt and fruits based on their probiotic and prebiotic properties. *Adv Nutr* 8, 1558–1648.
- Ding M, Li J, Qi L *et al.* (2019) Associations of dairy intake with risk of mortality in women and men: three prospective cohort studies. *BMJ (Clin Res Ed)* 367, 16204.
- Astrup A (2014) Yogurt and dairy product consumption to prevent cardiometabolic diseases: epidemiologic and experimental studies. *Am J Clin Nutr* 99, 1235s–1242s.
- Rice BH (2014) Dairy and cardiovascular disease: a review of recent observational research. *Curr Nutr Rep* 3, 130–138.
- 8. Chen M, Sun Q, Giovannucci E *et al.* (2014) Dairy consumption and risk of type 2 diabetes: 3 cohorts of US adults and an updated meta-analysis. *BMC Med* **12**, 215–215.
- Wu J, Zeng R, Huang J *et al.* (2016) Dietary protein sources and incidence of breast cancer: a dose-response metaanalysis of prospective studies. *Nutrients* 8, 730.
- Sapkota A, Hsu CC, Zaridze D *et al.* (2008) Dietary risk factors for squamous cell carcinoma of the upper aerodigestive tract in central and eastern Europe. *Cancer Causes Control: CCC* **19**, 1161–1170.
- 11. Godos J, Tieri M, Ghelfi F *et al.* (2020) Dairy foods and health: an umbrella review of observational studies. *Int J Food Sci Nutr* **71**, 138–151.
- Farvid MS, Malekshah AF, Pourshams A *et al.* (2017) Dairy food intake and all-cause, cardiovascular disease, and cancer mortality: the Golestan cohort study. *Am J Epidemiol* **185**, 697–711.
- 13. Schmid D, Song M, Zhang X *et al.* (2020) Yogurt consumption in relation to mortality from cardiovascular disease, cancer, and all causes: a prospective investigation in 2 cohorts of US women and men. *AmJ Clin Nutr* **111**, 689–697.
- Praagman J, Franco OH, Ikram MA *et al.* (2015) Dairy products and the risk of stroke and coronary heart disease: the Rotterdam study. *Eur J Nutr* 54, 981–990.
- 15. Michels KB, Willett WC, Vaidya R *et al.* (2020) Yogurt consumption and colorectal cancer incidence and mortality in

1208

the Nurses' Health Study and the Health Professionals Follow-Up study. *Am J Clin Nutr* **112**, 1566–1575.

- Goldbohm RA, Chorus AM, Galindo Garre F *et al.* (2011) Dairy consumption and 10-year total and cardiovascular mortality: a prospective cohort study in the Netherlands. *Am J Clin Nutr* **93**, 615–627.
- Gao X, Jia HY, Chen GC *et al.* (2020) Yogurt intake reduces all-cause and cardiovascular disease mortality: a meta-analysis of eight prospective cohort studies. *Chin J Integr Med* 26, 462–468.
- Park Y, Mitrou PN, Kipnis V *et al.* (2007) Calcium, dairy foods, and risk of incident and fatal prostate cancer: the NIH-AARP Diet and Health Study. *Am J Epidemiol* **166**, 1270–1279.
- Kojima M, Wakai K, Tamakoshi K *et al.* (2004) Diet and colorectal cancer mortality: results from the Japan Collaborative Cohort study. *Nutr Cancer* **50**, 23–32.
- Khan MM, Goto R, Kobayashi K *et al.* (2004) Dietary habits and cancer mortality among middle aged and older Japanese living in hokkaido, Japan by cancer site and sex. *Asian Pac J Cancer Prev: APJCP* 5, 58–65.
- Tokui N, Yoshimura T, Fujino Y *et al.* (2005) Dietary habits and stomach cancer risk in the JACC Study. *J Epidemiol* 15, S98–108.
- 22. Sakauchi F, Khan MM, Mori M *et al.* (2007) Dietary habits and risk of ovarian cancer death in a large-scale cohort study (JACC study) in Japan. *Nutr Cancer* **57**, 138–145.
- Bongard V, Arveiler D, Dallongeville J *et al.* (2016) Food groups associated with a reduced risk of 15-year all-cause death. *Eur J Clin Nutr* **70**, 715–722.
- 24. Dik VK, Murphy N, Siersema PD *et al.* (2014) Prediagnostic intake of dairy products and dietary calcium and colorectal cancer survival–results from the EPIC cohort study. *Cancer Epidemiol Biomark Prev* **23**, 1813–1823.
- 25. Pala V, Sieri S, Chiodini P *et al.* (2019) Associations of dairy product consumption with mortality in the European Prospective Investigation into Cancer and Nutrition (EPIC)-Italy cohort. *Am J Clin Nutr* **110**, 1220–1230.
- 26. Lu Y, Sugawara Y, Matsuyama S *et al.* (2022) Association of dairy intake with all-cause, cancer, and cardiovascular disease mortality in Japanese adults: a 25-year population-based cohort. *Eur J Nutr* **61**, 1285–1297.
- 27. Lin P, Gui X, Liang Z *et al.* (2022) Association of yogurt and dietary supplements containing probiotic consumption with all-cause and cause-specific mortality in US Adults: a population-based cohort study. *Front Nutr* **9**, 803076.
- 28. Nakanishi A, Homma E, Osaki T *et al.* (2021) Association between milk and yogurt intake and mortality: a community-based cohort study (Yamagata study). *BMC Nutr* **7**, 33.
- 29. Liberati A, Altman DG, Tetzlaff J *et al.* (2009) The PRISMA statement for reporting systematic reviews and meta-analyses of studies that evaluate healthcare interventions: explanation and elaboration. *BMJ (Clin Res Ed)* **339**, b2700.
- 30. Margulis AV, Pladevall M, Riera-Guardia N *et al.* (2014) Quality assessment of observational studies in a drug-safety systematic review, comparison of two tools: the Newcastle-Ottawa Scale and the RTI item bank. *Clin Epidemiol* **6**, 359–368.
- 31. Danesh J, Collins R, Appleby P *et al.* (1998) Association of fibrinogen, C-reactive protein, albumin, or leukocyte count with coronary heart disease: meta-analyses of prospective studies. *JAMA* **279**, 1477–1482.
- 32. Naghshi S, Sadeghi O, Willett WC *et al.* (2020) Dietary intake of total, animal, and plant proteins and risk of all cause, cardiovascular, and cancer mortality: systematic review and dose-response meta-analysis of prospective cohort studies. *BMJ (Clin Res Ed)* **370**, m2412.
- Hamling J, Lee P, Weitkunat R et al. (2008) Facilitating metaanalyses by deriving relative effect and precision estimates

for alternative comparisons from a set of estimates presented by exposure level or disease category. *Stat Med* **27**, 954–970.

- 34. Agriculture UDo (1992) *The Food Guide Pyramid: US Government Printing Office*. Washington, DC: Agriculture UDo.
- 35. Duval S & Tweedie R (2000) Trim and fill: a simple funnelplot-based method of testing and adjusting for publication bias in meta-analysis. *Biometrics* **56**, 455–463.
- Greenland S & Longnecker MP (1992) Methods for trend estimation from summarized dose-response data, with applications to meta-analysis. *Am J Epidemiol* 135, 1301–1309.
- Orsini N, Bellocco R & Greenland S (2006) Generalized least squares for trend estimation of summarized dose–response data. *Stata J* 6, 40–57.
- Jackson D, White IR & Thompson SG (2010) Extending DerSimonian and Laird's methodology to perform multivariate random effects meta-analyses. *Stat Med* 29, 1282–1297.
- 39. Laursen ASD, Thomsen AL, Beck A *et al.* (2022) Theoretical substitutions between dairy products and all-cause and cause-specific mortality. Results from the Danish diet, cancer and health cohort. *Br J Nutr* **127**, 1557–1566.
- Cruijsen E, Jacobo Cejudo MG, Küpers LK *et al.* (2021) Dairy consumption and mortality after myocardial infarction: a prospective analysis in the Alpha Omega Cohort. *Am J Clin Nutr* **114**, 59–69.
- Mazidi M, Mikhailidis DP, Sattar N *et al.* (2019) Consumption of dairy product and its association with total and cause specific mortality – a population-based cohort study and metaanalysis. *Clin Nutr* **38**, 2833–2845.
- Dalmeijer GW, Struijk EA, van der Schouw YT *et al.* (2013) Dairy intake and coronary heart disease or stroke–a population-based cohort study. *Int J Cardiol* **167**, 925–929.
- 43. Tognon G, Nilsson LM, Shungin D *et al.* (2017) Nonfermented milk and other dairy products: associations with all-cause mortality. *Am J Clin Nutr* **105**, 1502–1511.
- Fortes C, Forastiere F, Farchi S *et al.* (2000) Diet and overall survival in a cohort of very elderly people. *Epidemiology* 11, 440–445.
- 45. Silva FM, Giatti L, Diniz M *et al.* (2022) Dairy product consumption reduces cardiovascular mortality: results after 8 year follow-up of ELSA-Brasil. *Eur J Nutr* **61**, 859–869.
- Louie JC, Flood VM, Burlutsky G et al. (2013) Dairy consumption and the risk of 15-year cardiovascular disease mortality in a cohort of older Australians. *Nutrients* 5, 441–454.
- Bonthuis M, Hughes MC, Ibiebele TI *et al.* (2010) Dairy consumption and patterns of mortality of Australian adults. *EurJ Clin Nutr* 64, 569–577.
- Matsumoto M, Ishikawa S, Nakamura Y *et al.* (2007) Consumption of dairy products and cancer risks. *J Epidemiol* 17, 38–44.
- 49. Praagman J, Dalmeijer GW, van der Schouw YT *et al.* (2015) The relationship between fermented food intake and mortality risk in the European Prospective Investigation into Cancer and Nutrition-Netherlands cohort. *Br J Nutr* **113**, 498–506.
- Soedamah-Muthu SS, Masset G, Verberne L *et al.* (2013) Consumption of dairy products and associations with incident diabetes, CHD and mortality in the Whitehall II study. *Br J Nutr* **109**, 718–726.
- 51. Guo J, Astrup A, Lovegrove JA *et al.* (2017) Milk and dairy consumption and risk of cardiovascular diseases and all-cause mortality: dose-response meta-analysis of prospective cohort studies. *Eur J Epidemiol* **32**, 269–287.
- 52. Lu W, Chen H, Niu Y *et al.* (2016) Dairy products intake and cancer mortality risk: a meta-analysis of 11 population-based cohort studies. *Nutr J* **15**, 91.
- 53. Lisko DJ, Johnston GP & Johnston CG (2017) Effects of dietary yogurt on the healthy human gastrointestinal (GI) microbiome. *Microorganisms* **5**, 6.

## 10

MS Public Health Nutrition

- 54. Kiessling G, Schneider J & Jahreis G (2002) Long-term consumption of fermented dairy products over 6 months increases HDL cholesterol. *Eur J Clin Nutr* **56**, 843–849.
- 55. Agerholm-Larsen L, Bell ML, Grunwald GK *et al.* (2000) The effect of a probiotic milk product on plasma cholesterol: a meta-analysis of short-term intervention studies. *Eur J Clin Nutr* **54**, 856–860.
- Walther B, Karl JP, Booth SL *et al.* (2013) Menaquinones, bacteria, and the food supply: the relevance of dairy and fermented food products to vitamin K requirements. *Adv Nutr* 4, 463–473.
- Sayon-Orea C, Martínez-González MA, Ruiz-Canela M et al. (2017) Associations between yogurt consumption and weight gain and risk of obesity and metabolic syndrome: a systematic review. Adv Nutr 8, 1468–1548.
- Pei R, DiMarco DM, Putt KK *et al.* (2017) Low-fat yogurt consumption reduces biomarkers of chronic inflammation and inhibits markers of endotoxin exposure in healthy premenopausal women: a randomised controlled trial. *BrJ Nutr* **118**, 1043–1051.
- Labonté M, Couture P, Richard C *et al.* (2013) Impact of dairy products on biomarkers of inflammation: a systematic review of randomized controlled nutritional intervention studies in overweight and obese adults. *Am J Clin Nutr* **97**, 706–717.
- 60. Fernandez MA, Panahi S, Daniel N *et al.* (2017) Yogurt and cardiometabolic diseases: a critical review of potential mechanisms. *Adv Nutr* **8**, 812–829.
- 61. Bucher HC, Cook RJ, Guyatt GH *et al.* (1996) Effects of dietary calcium supplementation on blood pressure. a meta-analysis of randomized controlled trials. *JAMA* **275**, 1016–1022.