cambridge.org/cty

# **Original Article**

**Cite this article:** Bano M, Hussain T, Samels MR, Butts RJ, Kirk R, and Levine BD (2024) Cardiovascular remodelling in response to exercise training in patients after the Fontan procedure: a pilot study. *Cardiology in the Young* **34**: 604–613. doi: 10.1017/ S1047951123003153

Received: 6 June 2022 Revised: 29 May 2023 Accepted: 28 July 2023 First published online: 4 September 2023

Keywords: Cardiac remodelling; Fontan; exercise training

Corresponding author: Maria Bano; Email: maria.bano@utsouthwestern.edu

© The Author(s), 2023. Published by Cambridge University Press. This is an Open Access article, distributed under the terms of the Creative Commons Attribution licence (http:// creativecommons.org/licenses/by/4.0/), which permits unrestricted re-use, distribution and reproduction, provided the original article is properly cited.



# Cardiovascular remodelling in response to exercise training in patients after the Fontan procedure: a pilot study

Maria Bano<sup>1</sup>, Tarique Hussain<sup>1</sup>, Mitchel R. Samels<sup>2</sup>, Ryan J. Butts<sup>1</sup>, Richard Kirk<sup>4</sup> and Benjamin D. Levine<sup>2,3</sup>

<sup>1</sup>Department of Pediatrics, Division of Cardiology, UT Southwestern, Dallas, TX, USA; <sup>2</sup>Institute of Exercise and Environmental Medicine, Dallas, TX, USA; <sup>3</sup>Department of Internal Medicine, Division of Cardiology, UT Southwestern, Dallas, TX, USA and <sup>4</sup>Department of Pediatric Cardiology and Cardiac Surgery, Ospedale Pediatrico Bambino Gesu, Rome, Itlay

# Abstract

Background: The cardiovascular adaptations associated with structured exercise training in Fontan patients remain unknown. We hypothesised that short-term training causes cardiac remodelling and parallel improvement in maximal exercise capacity (VO2 max) in these patients. Methods and Results: Five patients, median age 19.5 (17.6-21.3) years, with a history of Fontan operation meeting inclusion/exclusion criteria, participated in a 3-month training programme designed to improve endurance. Magnetic resonance images for assessment of cardiac function, fibrosis, cardiac output, and liver elastography to assess stiffness were obtained at baseline and after training. Maximal exercise capacity (VO2 max) and cardiac output Qc (effective pulmonary blood flow) at rest and during exercise were measured (C2H2 rebreathing) at the same interval. VO2 max increased from median (IQR) 27.2 (26-28.7) to 29.6 (28.5-32.2) ml/min/kg (p = 0.04). There was an improvement in cardiac output (Qc) during maximal exercise testing from median (IQR) 10.3 (10.1-12.3) to 12.3 (10.9-14.9) l/min, but this change was variable (p = 0.14). Improvement in VO2 max correlated with an increase in ventricular mass (r = 0.95, p = 0.01), and improvement in Quality-of-life inventory (PedsQL) Cardiac scale scores for patient-reported symptoms (r = 0.90, p = 0.03) and cognitive problems (r = 0.89, p = 0.04). The correlation between VO2 max and Qc showed a positive trend but was not significant (r = 0.8, p = 0.08). No adverse cardiac or liver adaptations were noted. Conclusion: Short-term training improved exercise capacity in this Fontan pilot without any adverse cardiac or liver adaptations. These results warrant further study in a larger population and over a longer duration of time. Trial Registration Number: NCT03263312, Unique Protocol ID: STU 122016-037; Registration Date: 18 January, 2017.

# Introduction

CHD affects 1% of live births in the United States every year.<sup>1</sup> About 2–4% of these patients are born with complex single-ventricle heart disease and require the Fontan operation for palliation.<sup>1</sup> With improvement in surgical techniques and post-operative care, 90% of these patients are now alive a decade after palliation, for a previously lethal condition.<sup>2</sup> They require extensive resource utilisation<sup>3,4</sup> and over time develop Fontan failure, lower quality of life, decreased exercise capacity, higher need for heart transplantation, and decreased survival.<sup>5–7</sup> Atz AM et al. reported a significant decrease in exercise performance over a decade of follow-up in a well-characterised multicentre Fontan cohort with parallel maladaptive cardiac remodelling over time.<sup>8</sup>

Exercise training is an established, safe, and effective strategy to improve functional health status and quality of life in patients after the Fontan operation.<sup>9</sup> Prolonged and intensive endurance training leads to cardiac remodelling in previously sedentary healthy young adults like those observed in elite athletes.<sup>10</sup> The left ventricle responds with early concentric remodelling and after 6–9 month of training dilates to restore the baseline mass to volume ratio, whereas the right ventricle responds to endurance training with eccentric remodelling at all levels of training.<sup>10</sup> Although the benefits of structured exercise training in patients after the Fontan operation are well established, the high-resolution cardiac morphologic adaptations and mechanism of improved oxygen uptake associated with structured training induces cardiac remodelling and parallels improvement in exercise capacity in Fontan patients. To test this hypothesis, we prescribed a progressive endurance-based training programme to patients with a history of Fontan operation and assessed their cardiac and liver morphologic adaptation after 3 months of training using state-of-the-art cardiac MRI techniques.

#### Table 1. Inclusion and exclusion criteria

# Inclusion criteria: Presence of a CHD that leads to Fontan palliation. Age at the time of enrolment 15 years to 40 years.

#### Exclusion criteria:

Severe ventricular dysfunction (based on qualitative assessment) Severe valve regurgitation (based on qualitative assessment) History of exercise intolerance (peak exercise capacity <12 ml/kg/min on previous maximal testing).

Unstable arrhythmia at the time of screening.

Listed or being evaluated for heart transplantation.

Pregnancy or breastfeeding.

Patients with pacemaker, heart block other than first-degree block, sick sinus syndrome, or other arrhythmia that may influence ability to perform exercise test or MRI.

Less than 6 months since palliation.

Patients who are contraindicated for MRI including but not limited to pacemakers, metallic implants, and other implanted devices.

Patients who have poor renal function (estimated glomerular filtration rate  $\leq$ 30 mL/min/1.73 m<sup>2</sup>) and cannot receive gadolinium contrast. Severe mental or physical impairment that interferes with ability to

participate in the training programme.

# **Materials and methods**

All patients completed exercise testing, cardiac MRI, liver MR elastography, and quality-of-life questionnaires before and after the training programme. The training stimulus was similar to previous training studies completed in our lab for sedentary adults with CHD.<sup>11</sup>

Patients were referred by their primary cardiologists and screened further by the principal investigator, with a thorough chart review and patient interview, prior to obtaining informed consent from the patient/parent/legal guardian for participation in the study. The inclusion criteria and exclusion criteria are summarised in Table 1. The study was approved by the Institutional review board of University of Texas Southwestern Medical Center at Dallas and Presbyterian Hospital of Dallas, and the procedures used in this study adhere to the tenets of the Declaration of Helsinki.

The details of testing and training are summarised below:

#### **Exercise testing**

Testing was completed on a treadmill with all measurements made with the patients standing quietly, at 2 submaximal steady state (SS) work rates (5 minutes each) at  $\approx$ 50% (SS1) and 65% (SS2) of peak work rate, and during an incremental test to maximum effort. During initial familiarisation sessions, two speeds were chosen for each patient: a brisk walking pace (usually 3.0-4.0 mph) and a comfortable jogging speed (generally 5-8 mph). These constant speeds were used for each subsequent test. After a brief rest, the incremental portion of the test was performed at the second submaximal speed, with the grade increased by 2% every 2 minutes until subjective exhaustion, despite vigorous encouragement (Fig. 1). Measures of ventilatory gas exchange were made with the use of the Douglas bag technique. Gas fractions were analysed by mass spectrometry (Marquette MGA1100), and ventilatory volume was measured by a Tissot spirometer. VO2 max was defined as the highest VO2 measured from at least a 40-s Douglas bag. In nearly all cases, a plateau in VO2 was observed with increasing work rate, confirming the identification of VO2 max. In

addition, heart rate was monitored continuously via ECG (Polar), and fingertip capillary blood was obtained during the second minute of each stage for measurement of lactate concentration. Acetylene rebreathing technique was used to measure effective pulmonary blood flow (Qp) with acetylene as the soluble gas and helium as the insoluble gas.<sup>12,13</sup> In this method, Qp is calculated from the disappearance rate of acetylene in expired air, measured with a mass spectrometer (Marquette Medical Systems), after adequate mixing in the lung has been confirmed by a stable helium concentration. This method has been validated to be a close estimate of Qc in our laboratory in normal patients against standard invasive techniques over a range of values of Qc from 2.75 to 27.00 l/min.<sup>13</sup> Qp was assumed to be equal to cardiac output (Qc) for the purpose of the current analysis with no adjustments made to account for fenestration or collateral related right to left shunts in this pilot.

#### Cardiac MRI measurements

Cardiac MRI was performed on a 1.5 T Philips NT MRI Scanner. The cardiac MRI protocol included standard clinical imaging sequences to measure ventricular mechanics (i.e., size and function), T1 mapping both pre- and post-contrast administration and presence of late gadolinium enhancement to assess myocardial fibrosis. Extracellular volume was calculated using the pre- and post-contrast T1 measurements in the blood and myocardium, as well as the haematocrit.<sup>14</sup> The presence of late gadolinium enhancement was interpreted qualitatively in the myocardium according to the 17-segment left ventricular model and a 9segment right ventricular model. Additionally, the extent of the wall thickness that is involved and the pattern of enhancement were also noted. MR flow imaging was performed using standard techniques to quantify cardiac output, collateral blood flow, and differential blood flow through the pulmonary arteries.<sup>15</sup> Paired flow imaging data was available for 4/5 patients.

#### Magnetic resonance elastography liver measurements

Magnetic resonance elastography was performed to measure liver stiffness, which is an indicator of liver fibrosis and congestion<sup>16</sup>. The propagating shear waves passed through the liver using specialised equipment were imaged using a standard gradient echo-based phase contrast acquisition technique. The phase contrast images were automatically processed on the scanner to generate the stiffness maps (i.e., elastogram) using an inversion algorithm.<sup>17</sup> Liver stiffness from magnetic resonance elastography was measured by placing regions of interest of at least 100 mm<sup>2</sup> on the elastogram, with specific care taken to avoid the liver edge, artefacts, and large vessels greater than 3 mm in size. Regions of interests selected on all slices were averaged, and a mean stiffness measurement in kilopascals was obtained, such that a large volume of liver is assessed.

#### Quality-of-life questionnaires

Age-appropriate measures of quality of life were used to assess functional health status and quality of life. For patients <18 years of age, data were collected from both the patient and the parent. The Pediatric Quality of Life Inventory (PedsQL) cardiac disease specific module 3.0 was used for this assessment.<sup>18</sup> This module is a disease specific module and has 27 items in 6 domains, namely heart problems (7 items), treatment (5 items), perceived physical appearance (3 items), treatment anxiety (4), cognitive problems

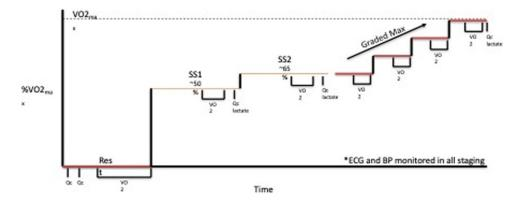


Figure 1. Treadmill exercise test progression SS = steady state, Qc = cardiac output, VO2 = exercise capacity.

(5 items), and communication (3 items), and assesses issues of quality of life specific to patients with cardiac disease. This system provides instruments for children (age 2–12 years), for teens (age 13–18), and for young adults (age 19–25 and older). Each of the instruments includes 23 items. These measures rely upon patient/ parent self-reporting. The patients completed this assessment at the beginning and end of study to assess the effects of exercise training on disease-specific quality of life.

#### Exercise training

All patients participated in a 3-month-long endurance-based progressive training programme designed to improve fitness (Fig. 2). Target training heart rates were based on the initial exercise testing<sup>19</sup> and monitored throughout the training programme with heart rate monitors (Polar: Lake Success, NY, USA). Three types of exercise training workouts were completed during the study: (1) base pace - exercise at approximately 70-80% of patient's maximal heart rate; (2) maximal steady state - 80-85% of the maximal heart rate (aiming just above the ventilator threshold); and (3) high-intensity interval training - intervals of exercise at  $\geq$ 95% of patients' maximal heart with intervals for recovery. There was a progressive increase in the number of sessions, exercise duration (minutes per exercise session), and intensity during the 3-month training period. Strength training sessions were also included at regular intervals in the training programme. Most training sessions were supervised by the physiologists in person and occurred at a gym close to the patient's home with gym membership covered by the study budget to improve compliance with the programme. To confirm compliance with all sessions, the heart rate monitor data were uploaded to the research database and monitored by the exercise physiologists. "Training impulse" (TRIMP) scores were calculated using the Banister and Wenger method to determine training volumes (Fig. 3).

## Statistical analysis

Descriptive statistics and confidence intervals are reported. Continuous variables are summarised with median and interquartile ranges. Individual responses were also examined graphically. Categorical variables, including any adverse events, were summarised in detail with descriptive statistics. The primary analysis comparing peak VO2 between baseline and the 3-month visit was conducted with Wilcoxon signed-rank test. Confidence intervals (95%) were constructed to estimate responses for each study visit and the difference between visits (post-exercise-preexercise). Post-exercise minus baseline (pre-exercise) changes were computed for all outcomes, including cardiorespiratory variables (e.g., VO2 max and Qc) and MRI indices of ventricular fibrosis, volumes, and mass. The correlations between variables at the baseline evaluation and ultimately between the post-exercise minus pre-changes (deltas) were evaluated with Pearson's or Spearman's correlation analysis. Hypothesis tests were two-sided at the 0.05 significance level. IBM SPSS Statistics for Windows, Version 26.0. Armonk, NY: IBM was used for statistical analysis.

#### Results

Five patients (four male and one female), with single-ventricle heart disease (two morphologic right ventricle, two morphologic left ventricle, and one with a dominant left/rudimentary right ventricle morphology), all with extracardiac conduit-type Fenestrated Fontan operation, 4/5 with a history of fenestration closure prior to study enrolment, Median (IQR) age 19.5 (17.6-21.3) years, weight 67.3 (64.6-67.6) kg, height 177 (169-178.7) cm, and time from Fontan operation 17.4 (13.8-18.6) years, participated in a 3-month-long, progressive, supervised training programme designed to improve endurance. All five patients had normal stroke volume function with only mild valve regurgitation and were on blood thinners (4/5 on aspirin and 1/5 on clopidogrel) and 2/5 on additional medications (ACE inhibitor and Digoxin) at the time of enrolment. There was no evidence of cyanosis at rest in any of the study participants, median (IQR) resting saturation 97 (95-98) with no significant change after training (p = 0.37). The patient with an open fenestration by history did not have any significant shunt through the fenestration noted on 3D imaging and had resting oxygen saturation of 95% with no change after 3 months of training. Additional anatomic and demographic details are summarised in Table 2. There was no significant change in body weight, resting oxygen saturations, and other haemodynamic parameters after 3 months of training (Table 3). No adverse events were reported during the training period.

## Training compliance

Median training compliance for the five patients was 80.5 (76.7–84) %. The median TRIMP scores increased from 624 (582–663) at baseline to 875 (746–893) at the end of the study reflecting progressive nature of the training programme (Fig 3). All except one patient, with a history of mild cognitive impairment, was able to record adherence in a satisfactory manner. This non-compliant patient was a teenager who had a history of mild cognitive impairment but did not have a formal neuropsychiatric

Sunday         Monday         Tuesday         Wedneday         Turuday         Fiday         Salase pACE           6         3         1         2         BASE PACE         3         4         BASE PACE         3         4         BASE PACE         3         5           5         3         1         1         2         BASE PACE         3         5         5           5         3         1         1         1         BASE PACE         3         1         3         3         BASE PACE         2         2         2         2         2         2         2         2         2         3 </th <th>Sunday</th> <th>Monday</th> <th>Tuesday</th> <th>Wednesday</th> <th colspan="3">Friday Saturday</th>	Sunday	Monday	Tuesday	Wednesday	Friday Saturday			
EASE PACE 30 mm Endur. Tran         BASE PACE 30 mm Endur. Tran         BASE PACE 30 mm Endur. Tran         BASE PACE 30 mm Endur. Tran         II BASE PACE 30 mm Endur. Tran         II BASE PACE 30 mm Endur. Tran         II II STRENGTH 30 mm Endur. Tran         II STRENGTH 30 mm Endur. Tran	Soliday	Monday						
SASE PACE 30 mm Endur. Train     7     8     9 8 8 30 mm Endur. Train     10     11 8 30 mm Endur. Train     12       13 35 35 mm Endur. Train     14 15 35 mm Endur. Train     15     15 8 35 mm Endur. Train     17 7 STEENGTH TRAINING     18 9 ASE PACE 30 mm Endur. Train     19 9 ASE PACE 30 mm Endur. Train     19 9 ASE PACE 30 mm Endur. Train     19 9 ASE PACE 30 mm Endur. Train     20 9 ASE PACE 30 mm Endur. Train     20 9 ASE PACE 30 mm Endur. Train     21 9 ASE PACE 30 mm Endur. Train     22 9 ASE PACE 30 mm Endur. Train     23 9 ASE PACE 30 mm Endur. Train     23 9 ASE PACE 30 mm Endur. Train     24 9 ASE PACE 30 mm Endur. Train     26 9 ASE PACE 30 mm Endur. Train 50 mm Endur. Tr			BASE PACE			and the second se	°	
BASE PACE 30 mm Endur. Train       14       15       16       17       STRENGTH TRAINING       15       16       17       STRENGTH TRAINING       18       19         20       21       22       23       BASE PACE 30 mm Endur. Train       19       30 mm Endur. Train       19         20       21       22       23       BASE PACE 30 mm Endur. Train       24       STRENGTH TRAINING       26       30 mm Endur. Train       26         27       28       STRENGTH TRAINING       29       30       31       STRENGTH TRAINING       29       30       31       STRENGTH TRAINING       29       30       31       STRENGTH TRAINING       29       30       31       STRENGTH TRAINING       31       STRENGTH TRAINING       30 mm Endur. Train       1       30 mm Endur. Train       2       30 mm Endur. Train       2       30 mm Endur. Train       1       30 mm Endur. Train       2       30 mm Endur. Train       30 mm Endur. Train       30 mm Endur. Train       30 mm Endur. Train       1       30 mm Endur. Train       30 mm Endur.				30 min Endur. Train		30 min Endur. Train		
BASE PACE 30 mm Endur. Train       14       15       16       17       STRENGTH TRAINING       15       16       17       STRENGTH TRAINING       18       19         20       21       22       23       BASE PACE 30 mm Endur. Train       19       30 mm Endur. Train       19         20       21       22       23       BASE PACE 30 mm Endur. Train       24       STRENGTH TRAINING       26       30 mm Endur. Train       26         27       28       STRENGTH TRAINING       29       30       31       STRENGTH TRAINING       29       30       31       STRENGTH TRAINING       29       30       31       STRENGTH TRAINING       29       30       31       STRENGTH TRAINING       31       STRENGTH TRAINING       30 mm Endur. Train       1       30 mm Endur. Train       2       30 mm Endur. Train       2       30 mm Endur. Train       1       30 mm Endur. Train       2       30 mm Endur. Train       30 mm Endur. Train       30 mm Endur. Train       30 mm Endur. Train       1       30 mm Endur. Train       30 mm Endur.								
BASE PACE 30 mm Endur. Train       14       15       16       17       STRENGTH TRAINING       15       16       17       STRENGTH TRAINING       18       19         20       21       22       23       BASE PACE 30 mm Endur. Train       19       30 mm Endur. Train       19         20       21       22       23       BASE PACE 30 mm Endur. Train       24       STRENGTH TRAINING       26       30 mm Endur. Train       26         27       28       STRENGTH TRAINING       29       30       31       STRENGTH TRAINING       29       30       31       STRENGTH TRAINING       29       30       31       STRENGTH TRAINING       29       30       31       STRENGTH TRAINING       31       STRENGTH TRAINING       30 mm Endur. Train       1       30 mm Endur. Train       2       30 mm Endur. Train       2       30 mm Endur. Train       1       30 mm Endur. Train       2       30 mm Endur. Train       30 mm Endur. Train       30 mm Endur. Train       30 mm Endur. Train       1       30 mm Endur. Train       30 mm Endur.								
30 mm Endur, Train     11       13 BASE PACE 50 mm Endur, Train     15     16     BASE PACE 50 mm Endur, Train     17     18     19       20     21     22     23     30 mm Endur, Train     26     26       27     28     STREINGTH TRAINING     29     30     30 mm Endur, Train     26       27     28     STREINGTH TRAINING     29     30     30 mm Endur, Train     26       28     STREINGTH TRAINING     29     30     31     31     35     35       38     STREINGTH TRAINING     29     30 mm Endur, Train     30 mm Endur, Train     10     35     36	-	7	8	-	10		12	
13     14     15     16     17     18     3ASE PACE     3								
BASE PACE 30 mm Endur. Train     STRENGTH TRAINING     BASE PACE 30 mm Endur. Train     STRENGTH TRAINING     BASE PACE 30 mm Endur. Train     STRENGTH TRAINING       20     21     22     23     BASE PACE 30 mm Endur. Train     24     25     BASE PACE 30 mm Endur. Train     26       27     28     STRENGTH TRAINING     29     30     30     STRENGTH TRAINING     29     30       28     STRENGTH TRAINING     29     30     30     STRENGTH TRAINING     21     22       3     BASE PACE 30 mm Endur. Train     29     30     30     STRENGTH TRAINING     21       3     BASE PACE 30 mm Endur. Train     5     BASE PACE 30 mm Endur. Train     31     STRENGTH TRAINING     2       3     BASE PACE 30 mm Endur. Train     5     BASE PACE 30 mm Endur. Train     30     88     9       3     BASE PACE 30 mm Endur. Train     12     BASE PACE 30 mm Endur. Train     13     BASE PACE 30 mm Endur. Train     14       10     BASE PACE 30 mm Endur. Train     14     BASE PACE 30 mm Endur. Train     16     35       17     BASE PACE 30 mm Endur. Train     20     21     21       18     BASE PACE 30 mm Endur. Train     21     21       18     BASE PACE 30 mm Endur. Train     30 mm Endur. Train 30 mm Endur. Train	oo min chudi, main			So han Englis, Han		Contract Characteria		
BASE PACE 30 mm Endur. Train     STRENGTH TRAINING     BASE PACE 30 mm Endur. Train     STRENGTH TRAINING     BASE PACE 30 mm Endur. Train     STRENGTH TRAINING       20     21     22     23     BASE PACE 30 mm Endur. Train     24     25     BASE PACE 30 mm Endur. Train     26       27     28     STRENGTH TRAINING     29     30     30     STRENGTH TRAINING     29     30       28     STRENGTH TRAINING     29     30     30     STRENGTH TRAINING     21     22       3     BASE PACE 30 mm Endur. Train     29     30     30     STRENGTH TRAINING     21       3     BASE PACE 30 mm Endur. Train     5     BASE PACE 30 mm Endur. Train     31     STRENGTH TRAINING     2       3     BASE PACE 30 mm Endur. Train     5     BASE PACE 30 mm Endur. Train     30     88     9       3     BASE PACE 30 mm Endur. Train     12     BASE PACE 30 mm Endur. Train     13     BASE PACE 30 mm Endur. Train     14       10     BASE PACE 30 mm Endur. Train     14     BASE PACE 30 mm Endur. Train     16     35       17     BASE PACE 30 mm Endur. Train     20     21     21       18     BASE PACE 30 mm Endur. Train     21     21       18     BASE PACE 30 mm Endur. Train     30 mm Endur. Train 30 mm Endur. Train								
Some Endur. Train         TRAINING         Some Endur. Train         TRAINING         Some Endur. Train         Some Endur.	13	14	15	16	17	18	19	
20         21         22         23         24         24         25         30mm Endur. Train         26           27         28         STRENGTH TRAINING         29         30         31         STRENGTH TRAINING         31         STRENGTH         28         Strenchar. Train         31         Strench								
BASE PACE Sime Ender, Train STRENGTH TRAINING         STRENGTH TRAINING         BASE PACE Sime Ender, Train         STRENGTH TRAINING         BASE PACE Sime Ender, Train         Some Ender, Train         Some Ender, Train         Some Ender, Train         Some Ender, Train           10 BASE PACE Sime Ender, Train         11 STRENGTH TRAINING         5 Sime Ender, Train         5 Sime Ender, Train         12 Sime Ender, Train         13 Sime Ender, Train         14 Sime Ender, Train         15 Sime Ender, Train         16 Sime Ender, Train         16 Sime Ender, Train         16 Sime Ender, Train         22 Sime Ender, Train         23 Sime Ender, Train         23 Si	30 min Endur. Train	TRAINING		30 min Endur. Train	TRAINING	30 min Endur. Train		
BASE PACE Sime Ender, Train STRENGTH TRAINING         STRENGTH TRAINING         BASE PACE Sime Ender, Train         STRENGTH TRAINING         BASE PACE Sime Ender, Train         Some Ender, Train         Some Ender, Train         Some Ender, Train         Some Ender, Train           10 BASE PACE Sime Ender, Train         11 STRENGTH TRAINING         5 Sime Ender, Train         5 Sime Ender, Train         12 Sime Ender, Train         13 Sime Ender, Train         14 Sime Ender, Train         15 Sime Ender, Train         16 Sime Ender, Train         16 Sime Ender, Train         16 Sime Ender, Train         22 Sime Ender, Train         23 Sime Ender, Train         23 Si								
BASE PACE Sime Ender, Train STRENGTH TRAINING         STRENGTH TRAINING         BASE PACE Sime Ender, Train         STRENGTH TRAINING         BASE PACE Sime Ender, Train         Some Ender, Train         Some Ender, Train         Some Ender, Train         Some Ender, Train           10 BASE PACE Sime Ender, Train         11 STRENGTH TRAINING         5 Sime Ender, Train         5 Sime Ender, Train         12 Sime Ender, Train         13 Sime Ender, Train         14 Sime Ender, Train         15 Sime Ender, Train         16 Sime Ender, Train         16 Sime Ender, Train         16 Sime Ender, Train         22 Sime Ender, Train         23 Sime Ender, Train         23 Si	20	24	22	22	24	25	26	
45 mm Endur, Train     STRENGTH TRAINING     30 mm Endur, Train     30 mm Endur, Train     30 mm Endur, Train       27 BASE PACE 45 mm Endur, Train     28 STRENGTH TRAINING     29 30 mm Endur, Train     31 STRENGTH TRAINING     31 STRENGTH TRAINING     30 mm Endur, Train     30 mm Endur, Train       3 BASE PACE 45 mm Endur, Train     4 STRENGTH TRAINING     5 STRENGTH TRAINING     5 STRENGTH TRAINING     6 STRENGTH TRAINING     7 BASE PACE 30 mm Endur, Train     8 STRENGTH TRAINING     9 STRENGTH TRAINING     9 STRENGTH TRAINING     9 STRENGTH TRAINING     10 BASE PACE 30 mm Endur, Train     8 STRENGTH TRAINING     9 STRENGTH TRAINING     12 STRENGTH TRAINING     13 STRENGTH TRAINING     13 STRENGTH TRAINING     14 STRENGTH TRAINING     14 STRENGTH TRAINING     14 STRENGTH TRAINING     14 STRENGTH TRAINING     20 STRENGTH TRAINING     20 STRENGTH TRAINING     20 STRENGTH TRAINING     20 STRENGTH TRAINING     20 STRENGTH TRAINING     21 STRENGTH TRAINING     22 STRENGTH TRAINING     23 STRENGTH TRAINING     23 STRENGTH TRAINING     23 STRENGTH TRAINING     23 STRENGTH TRAINING     23 STRENGTH TRAINING     24 STRENGTH TRAINING     26 STRENGTH TRAINING     24 STRENGTH TRAINING     24 STRENGTH TRAINING     24 STRENGTH TRAINING     30 mm Endur, Train STRENGTH TRAINING     30 mm Endur, Train STRENGTH TRAINING     30 mm Endur, Train STRENGTH TRAINING     24 STRENGTH TRAINING     30 mm Endur, Train STRENGTH STRENGTH STRENGTH STRENGTH TRAINING     30 mm Endur, Train STRENGTH TRAINING     30 s		21	22				20	
27 BASE PACE 45 mm Endur. Train     28 STRENGTH TRAINING     29 29 STRENGTH TRAINING     30 STRENGTH TRAINING     31 STRENGTH TRAINING     StrengTH TRAINING     5 Solution       3 BASE PACE 45 mm Endur. Train     4 STRENGTH TRAINING     5 SASE PACE 30 mm Endur. Train     5 SASE PACE 30 mm Endur. Train     6 SASE PACE 30 mm Endur. Train     7 BASE PACE 30 mm Endur. Train     8 SASE PACE 30 mm Endur. Train     9 Solution       10 BASE PACE 45 mm Endur. Train     11 STRENGTH TRAINING     12 SASE PACE 30 mm Endur. Train     13 STRENGTH TRAINING     13 STRENGTH TRAINING     13 STRENGTH TRAINING     13 STRENGTH TRAINING     13 STRENGTH TRAINING     13 STRENGTH TRAINING     13 STRENGTH TRAINING     13 STRENGTH TRAINING     13 STRENGTH TRAINING     14 SASE PACE 30 mm Endur. Train     15 STRENGTH TRAINING     14 STRENGTH TRAINING     15 STRENGTH TRAINING     13 STRENGTH TRAINING     14 STRENGTH TRAINING     14 STRENGTH TRAINING     14 STRENGTH TRAINING     14 STRENGTH TRAINING     16 STRENGTH TRAINING     14 STRENGTH TRAINING     14 STRENGTH TRAINING     16 STRENGTH TRAINING     12 STRENGTH TRAINING     14 STRENGTH TRAINING     14 STRENGTH		STRENGTH						
BASE PACE 45 mn Endur. Train       STRENGTH TRAINING       Staturday       Staturday       Friday       Salurday         Sunday       Monday       Tuesday       Wednesday       Thursday       Friday       Salurday         Sunday       Monday       Tuesday       Wednesday       Thursday       Friday       Salurday         BASE PACE 45 mn Endur. Train       4       STRENGTH TRAINING       5       BASE PACE 30 min Endur. Train       8       9         10       BASE PACE 50 min Endur. Train       STRENGTH TRAINING       13       14       BASE PACE 30 min Endur. Train       15       BASE PACE 30 min Endur. Train       16       BASE PACE 30 min Endur. Train       16       16         17       BASE PACE 60 min Endur. Train       STRENGTH TRAINING       12       20       21       BASE PACE 30 min Endur. Train       22       23         24       BASE PACE 60 min Endur. Train       STRENGTH TRAINING       18       19       22       23       23       24         24       BASE PACE 60 min Endur. Train       STRENGTH TRAINING       26       27       MSS 30 min Endur. Train       30 min Endur. Train STRENGTH TRAINING       26       SS       23       23         3       STRENGTH TRAINING       Tuesday       Wednesday       Tursday<		TRAINING						
BASE PACE 45 mn Endur. Train       STRENGTH TRAINING       Staturday       Staturday       Friday       Salurday         Sunday       Monday       Tuesday       Wednesday       Thursday       Friday       Salurday         Sunday       Monday       Tuesday       Wednesday       Thursday       Friday       Salurday         BASE PACE 45 mn Endur. Train       4       STRENGTH TRAINING       5       BASE PACE 30 min Endur. Train       8       9         10       BASE PACE 50 min Endur. Train       STRENGTH TRAINING       13       14       BASE PACE 30 min Endur. Train       15       BASE PACE 30 min Endur. Train       16       BASE PACE 30 min Endur. Train       16       16         17       BASE PACE 60 min Endur. Train       STRENGTH TRAINING       12       20       21       BASE PACE 30 min Endur. Train       22       23         24       BASE PACE 60 min Endur. Train       STRENGTH TRAINING       18       19       22       23       23       24         24       BASE PACE 60 min Endur. Train       STRENGTH TRAINING       26       27       MSS 30 min Endur. Train       30 min Endur. Train STRENGTH TRAINING       26       SS       23       23         3       STRENGTH TRAINING       Tuesday       Wednesday       Tursday<								
45 mn Endur. Train     TRAINING     30 mn Endur. Train     TRAINING     30 mn Endur. Train     TRAINING       Sundoy     Mondoy     Tuesdoy     Wednesdoy     Thursdoy     Pridoy     Solutrdoy       3     BASE PACE     STRENGTH     5     Solum Endur. Train     BASE PACE     MSS     9       10     BASE PACE     STRENGTH     TRAINING     12     BASE PACE     MSS     9       10     BASE PACE     STRENGTH     TRAINING     13     14     BASE PACE     MSS     9       11     STRENGTH     TRAINING     12     BASE PACE     30 mn Endur. Train     STRENGTH     BASE PACE     30 mn Endur. Train     STRENGTH       17     BASE PACE     STRENGTH     TRAINING     19     BASE PACE     30 mn Endur. Train     STRENGTH       17     BASE PACE     STRENGTH     TRAINING     19     MTERVALS     20     MSS     30 me Endur. Train       24     BASE PACE     STRENGTH     TRAINING     19     SASE PACE     30 mn Endur. Train     STRENGTH     21     22     MSS     30 me Endur. Train     30 me E			29					
Sunday         Monday         Tuesday         Wednesday         Thursday         Friday         Saturday           3         A         5         5         6         7         BASE PACE         30 mm Endur. Tran         9           10         BASE PACE         50 mm Endur. Tran         50 mm Endur. Tran         50 mm Endur. Tran         9           10         BASE PACE         50 mm Endur. Tran         12         BASE PACE         30 mm Endur. Tran         57 RENGTH           10         BASE PACE         50 mm Endur. Tran         13         14         BASE PACE         30 mm Endur. Tran         57 RENGTH         15         BASE PACE         30 mm Endur. Tran         57 RENGTH         16         30 mm Endur. Tran         16           17         BASE PACE         50 mm Endur. Tran         50 mm Endur. Tran         57 RENGTH         17 REAINING         22 MSS         30 mm Endur. Tran         30 mm Endur. Tran         30 mm Endur. Tran         30 mm Endur. Tran         57 RENGTH         28 RECOVERY         30 mm Endur. Tran         21 RECOVERY         30 mm Endur. Tran         30 mm Endur. Tran         30 mm Endur. Tran         57 RENGTH         58 RECOVERY         30 mm Endur. Tran         57 RENGTH         58 RECOVERY         30 mm Endur. Tran         57 RENGTH         58 MSS         30 mm								
3     A     5     6     7     BASE PACE 30 mm Endur. Tran     9       45 mm Endur. Tran     STRENGTH TRAINING     5     6     7     BASE PACE 30 mm Endur. Tran     9       10     11     12     BASE PACE 30 mm Endur. Tran     13     14     15     BASE PACE 30 mm Endur. Tran     16       17     18     STRENGTH TRAINING     19     20     21     22     MSS 30 mm Endur. Tran     23       24     25     STRENGTH TRAINING     26     27     RECOVERY 30 mm Endur. Tran     28     27     MTERVALS 30 mm Endur. Tran     28       3     Sundoy     Moddy     Tuesday     Wednesday     Thursday     13     BASE PACE 30 mm Endur. Tran     21     23       24     25     STRENGTH TRAINING     26     27     RECOVERY 30 mm Endur. Tran     30 mm Endur. Tran     23       3     BASE PACE 50 mm Endur. Tran     30 mm Endur. Tran     58     50 mm Endur. Tran     2       3     BASE PACE 50 mm Endur. Tran     58     6     7     8     9       30 mm Endur. Tran     58     59     6     7     8     9       30 mm Endur. Tran     50 mm Endur. Tran     50 mm Endur. Tran     16     50 mm Endur. Tran       30 mm Endur. Tran     12	45 min Endur. Train	INAMINING		30 min Eridur. Train	INAMINING			
3     A     5     6     7     BASE PACE 30 mm Endur. Tran     9       45 mm Endur. Tran     STRENGTH TRAINING     5     6     7     BASE PACE 30 mm Endur. Tran     9       10     11     12     BASE PACE 30 mm Endur. Tran     13     14     15     BASE PACE 30 mm Endur. Tran     16       17     18     STRENGTH TRAINING     19     20     21     22     MSS 30 mm Endur. Tran     23       24     25     STRENGTH TRAINING     26     27     RECOVERY 30 mm Endur. Tran     28     27     MTERVALS 30 mm Endur. Tran     28       3     Sundoy     Moddy     Tuesday     Wednesday     Thursday     13     BASE PACE 30 mm Endur. Tran     21     23       24     25     STRENGTH TRAINING     26     27     RECOVERY 30 mm Endur. Tran     30 mm Endur. Tran     23       3     BASE PACE 50 mm Endur. Tran     30 mm Endur. Tran     58     50 mm Endur. Tran     2       3     BASE PACE 50 mm Endur. Tran     58     6     7     8     9       30 mm Endur. Tran     58     59     6     7     8     9       30 mm Endur. Tran     50 mm Endur. Tran     50 mm Endur. Tran     16     50 mm Endur. Tran       30 mm Endur. Tran     12								
3     4     5     6     7     BASE PACE 30 min Endur. Train     9       45 min Endur. Train 45 min Endur. Train     5     BASE PACE 30 min Endur. Train     6     7     8     9       10     11     STRENGTH TRAINING     12     BASE PACE 30 min Endur. Train     13     14     BASE PACE 30 min Endur. Train     16       17     BASE PACE 60 min Endur. Train     13     BASE PACE 30 min Endur. Train     16     BASE PACE 30 min Endur. Train     16       17     BASE PACE 60 min Endur. Train     STRENGTH TRAINING     18     BASE PACE 30 min Endur. Train     17     BASE PACE 30 min Endur. Train     18     BASE PACE 30 min Endur. Train     16       24     25     STRENGTH TRAINING     BASE PACE 30 min Endur. Train     28     Strendur. Train STRENGTH TRAINING     20     ScoverPay 30 min Endur. Train     28       3     Sundoy     Monday     Tuesday     Wednasday     Thursday     Friday     Sclurday 30 min Endur. Train       3     BASE PACE 60 min Endur. Train     5     BASE PACE 30 min Endur. Train     8     9     30 min Endur. Train 30 min Endur. Train     2       3     BASE PACE 60 min Endur. Train     5     BASE PACE 30 min Endur. Train     7     8     9       3     BASE PACE 60 min Endur. Train     5     BASE PACE 30 min Endur. Tr	Sunday	Monday	Tuesday	Wednesday	Thursday	Friday	Saturday	
3     4     5     6     7     8     9       3     BASE PACE 30 mn Endur. Train     TRAINING     5     6     7     BASE PACE 30 mn Endur. Train     MSS 30 mn Endur. Train     9       10     11     TRAINING     12     13     14     BASE PACE 30 mn Endur. Train     BASE PACE 30 mn Endur. Train     16       10     BASE PACE 60 mn Endur. Train     TRAINING     12     13     14     BASE PACE 30 mn Endur. Train     16       17     18     STRENGTH TRAINING     19     20     21     MSS 30 mn Endur. Train     21       18     STRENGTH TRAINING     20     INTERVALS 30 mn Endur. Train     21     MSS 30 mn Endur. Train     30 mn Endur. Train 30 mn Endur. Train     21       24     25     STRENGTH TRAINING     26     27     NTERVALS 30 mn Endur. Train     28     RECOVERY 00 mn Endur. Train     30 mn Endur. Train STRENGTH TRAINING     28       3     BASE PACE 30 mn Endur. Train     5     BASE PACE 30 mn Endur. Train     7     MSS 30 mn Endur. Train     21       10     BASE PACE 60 mn Endur. Train     5     BASE PACE 30 mn Endur. Train     7     8     MSS 30 mn Endur. Train     30 mn Endur. Train 30 mn Endur. Train     16       10     BASE PACE 60 mn Endur. Train     11     12     13     14<	Jonady	monday	Toesday	Incanesday	monsudy	1		
3     4     5     6     7     8     9       3ASE PACE 45 mn Endur. Train     STRENGTH TRAINING     5     6     7     BASE PACE 30 mn Endur. Train     9       10     11     STRENGTH TRAINING     12     13     3     STRENGTH TRAINING     16       10     BASE PACE 60 mn Endur. Train     STRENGTH TRAINING     12     13     14     BASE PACE 30 mn Endur. Train     16       17     BASE PACE 60 mn Endur. Train     STRENGTH TRAINING     19     20     21     BASE PACE 30 mn Endur. Train     20     MSS 30 mn Endur. Train     21     MSS 30 mn Endur. Train     21     MSS 30 mn Endur. Train     24     25     STRENGTH TRAINING     26     27     INTERVALS 6x(2 mn, 3 mn rest)     30 mn Endur. Train STRENGTH TRAINING     28     MSS 30 mn Endur. Train     28     MSS 30 mn Endur. Train     28     Strenget fragget fragg								
BASE PACE 45 mm Endur. Train       STRENGTH TRAINING       BASE PACE 30 mm Endur. Train       MSS 30 mm Endur. Train       MSS 30 mm Endur. Train         10       11       STRENGTH TRAINING       12       13       14       15       BASE PACE 30 mm Endur. Train       15         10       BASE PACE 50 mm Endur. Train       STRENGTH TRAINING       18       20       21       22       23       23       23       24       25       25       26       27       17       28       26       27       28       26       27       28       28       20       20       10       20       20       21       23       24       25       30 min Endur. Train       37       30 min Endur. Train       37       30 min Endur. Train       30 min Endur. Train       30 min End						30 min Endur. Train		
BASE PACE 45 mm Endur. Train       STRENGTH TRAINING       BASE PACE 30 mm Endur. Train       MSS 30 mm Endur. Train       MSS 30 mm Endur. Train         10       11       STRENGTH TRAINING       12       13       14       15       BASE PACE 30 mm Endur. Train       15         10       BASE PACE 50 mm Endur. Train       STRENGTH TRAINING       18       20       21       22       23       23       23       24       25       25       26       27       17       28       26       27       28       26       27       28       28       20       20       10       20       20       21       23       24       25       30 min Endur. Train       37       30 min Endur. Train       37       30 min Endur. Train       30 min Endur. Train       30 min End								
BASE PACE 45 mm Endur. Train       STRENGTH TRAINING       BASE PACE 30 mm Endur. Train       MSS 30 mm Endur. Train       MSS 30 mm Endur. Train         10       11       STRENGTH TRAINING       12       13       14       15       BASE PACE 30 mm Endur. Train       15         10       BASE PACE 50 mm Endur. Train       STRENGTH TRAINING       18       20       21       22       23       23       23       24       25       25       26       27       17       28       26       27       28       26       27       28       28       20       20       10       20       20       21       23       24       25       30 min Endur. Train       37       30 min Endur. Train       37       30 min Endur. Train       30 min Endur. Train       30 min End	3	4	5	6	7	8	9	
45 mn Endur. Train       TRAINING       30 mn Endur. Train       30 mn Endur. Train       30 mn Endur. Train       30 mn Endur. Train         10       BASE PACE       STRENGTH       TRAINING       12       BASE PACE       50 mn Endur. Train       STRENGTH         17       BASE PACE       18       STRENGTH       TRAINING       19       20       21       23 om Endur. Train       STRENGTH         17       BASE PACE       18       STRENGTH       TRAINING       20       21       MSS       30 min Endur. Train       STRENGTH       TRAINING       23 om Endur. Train       STRENGTH       TRAINING       30 min Endur. Train       STRENGTH       TRAINING       20       11       22       MSS       30 min Endur. Train       STRENGTH       TRAINING       30 min Endur. Train       S				0			9	
10       11       12       BASE PACE       STRENGTH       12       13       14       15       BASE PACE         60 min Endur. Train       TRAINING       18       BASE PACE       30 min Endur. Train       12       BASE PACE       30 min Endur. Train       14       15       BASE PACE       30 min Endur. Train       16         17       BASE PACE       STRENGTH       18       19       20       21       22       30 min Endur. Train		TRAINING						
10       11       STRENGTH       12       13       14       BASE PACE       BASE PACE       BASE PACE       BASE PACE       BASE PACE       So min Endur. Train       STRENGTH       BASE PACE       So min Endur. Train       STRENGTH       TRAINING       22       23         17       BASE PACE       STRENGTH       TRAINING       BASE PACE       So min Endur. Train       STRENGTH       20       21       RECOVERY       So on Endur. Train       STRENGTH       23       Min Endur. Train       STRENGTH       TRAINING       Coptonal       24       25       STRENGTH       BASE PACE       So min Endur. Train       Strend the full strend the					STRENGTH			
BASE PACE 00 mm Endur. Train     STRENGTH TRAINING     BASE PACE 30 mm Endur. Train     BASE PACE 30 mm Endur. Train     BASE PACE 30 mm Endur. Train       17 BASE PACE 60 min Endur. Train     18 STRENGTH TRAINING     19 BASE PACE 30 min Endur. Train     20 STRENGTH TRAINING     20 STRENGTH TRAINING     20 STRENGTH TRAINING     22 MSS 30 min Endur. Train     22 MSS 30 min Endur. Train     23 Strength Strength Strength TRAINING     23 Strength TRAINING     23 Strength TRAINING     23 Strength TRAINING     23 Strength TRAINING     23 Strength TRAINING     23 Strength TRAINING     23 Strength TRAINING     23 Strength TRAINING     23 Strength Train     23 Strength Train     23 Strength Training     23 Strength Training <td< td=""><td>10</td><td></td><td>10</td><td>10</td><td>TRAINING</td><td>15</td><td>10</td></td<>	10		10	10	TRAINING	15	10	
60 min Endur, Train       TRAINING       30 min Endur, Train       30 min Endur, Train       30 min Endur, Train       30 min Endur, Train         17       BASE FACE       STRENGTH       TRAINING       19       20       21       22       MSS         60 min Endur, Train       STRENGTH       TRAINING       26       27       RECOVERY       30 min Endur, Train       STRENGTH       TRAINING       28       30 min Endur, Train       STRENGTH       Strength       Strength       28       28       30 min Endur, Train       Strength       Strength <t< td=""><td></td><td></td><td></td><td>13</td><td></td><td></td><td>16</td></t<>				13			16	
17 BASE PACE 60 min Endur. Train18 STRENGTH TRAINING19 BASE PACE 30 min Endur. Train20 BASE PACE 50(2 min, 3 min rest)21 RECOVERY 30 min Endur. Train STRENGTH TRAINING22 MSS 30 min Endur. Train23 STRENGTH TRAINING23 STRENGTH TRAINING23 STRENGTH TRAINING23 STRENGTH TRAINING23 STRENGTH TRAINING23 STRENGTH TRAINING23 STRENGTH TRAINING23 STRENGTH TRAINING23 STRENGTH TRAINING24 STRENGTH TRAINING23 STRENGTH TRAINING24 STRENGTH TRAINING23 STRENGTH TRAINING23 STRENGTH TRAINING23 STRENGTH TRAINING24 STRENGTH TRAINING23 STRENGTH TRAINING24 STRENGTH TRAINING23 STRENGTH TRAINING24 STRENGTH TRAINING23 STRENGTH TRAINING24 STRENGTH TRAINING24 STRENGTH TRAINING26 STRENGTH TRAINING20 STRENGTH TRAINING21 STRENGTH TRAINING23 STRENGTH TRAINING24 STRENGTH TRAINING24 STRENGTH TRAINING26 STRENGTH TRAINING20 STRENGTH TRAINING21 STRENGTH TRAINING21 STRENGTH TRAINING21 STRENGTH TRAINING21 STRENGTH TRAINING21 STRENGTH TRAINING21 STRENGTH TRAINING21 STRENGTH TRAINING21 STRENGTH TRAINING21 STRENGTH TRAINING21 STRENGTH TRAINING21 STRENGTH TRAINING22 STRENGTH STRENGTH TRAINING23 STRENGTH TRAINING23 STRENGTH TRAINING23 STRENGTH STRENGTH TRAINING <th< td=""><td></td><td></td><td></td><td></td><td></td><td></td><td></td></th<>								
17 17 18 60 min Endur. Train18 STRENGTH TRAINING19 BASE PACE 30 min Endur. Train20 BASE PACE 50 min Endur. TrainTRAINING SUME Context Some Endur. Train22 STRENGTH Some Endur. Train22 STRENGTH STRENGTH TRAINING23 Some Endur. Train22 STRENGTH STRENGTH TRAINING23 Some Endur. Train23 STRENGTH STRENGTH TRAINING23 Some Endur. Train23 STRENGTH STRENGTH TRAINING23 Some Endur. Train23 STRENGTH Some Endur. Train STRENGTH TRAINING24 Some Endur. Train STRENGTH Some Endur. Train36 STRENGTH Some Endur. Train STRENGTH TRAINING21 Some Endur. Train STRENGTH TRAINING30 Some Endur. Train STRENGTH Some Endur. Train STRENGTH Some Endur. Train STRENGTH TRAINING30 Some Endur. Train STRENGTH Some Endur. Train STRENGTH TRAINING30 Some Endur. Train STRENGTH TRAINING30 Some Endur. Train STRENGTH Some Endur. Train STRENGTH TRAINING30 Some Endur. Train STRENGTH TRAINING30 Some Endur. Train STRENGTH SO min Endur. Train STRENGTH TRAINING30 Some Endur. Train STRENGTH SO min Endur. Train STRENGTH TRAINING30 Some Endur. Train STRENGTH SO min Endur. Train STRENGTH SO MIN Endur. Train STRENGTH SO MIN Endur. Train STRENG								
BASE PACE 60 min Endur. Train       STRENGTH TRAINING       BASE PACE 30 min Endur. Train       INTERVALS Stremstremstremstremstremstremstremstrems								
60 min Endur. Train       TRAINING       30 min Endur. Train       30 min Endur. Train       30 min Endur. Train       30 min Endur. Train         24       25       STRENGTH       26       27       INTERVALS       RECOVERY         60 min Endur. Train       STRENGTH       TRAINING       28       RECOVERY       30 min Endur. Train         50 min Endur. Train       STRENGTH       TRAINING       26       STRENGTH       28         Sunday       Monday       Tuesday       Wednesday       Thursday       Friday       Saturday         50 min Endur. Train       STRENGTH       Training       Sature Strength       1       BASE PACE       30 min Endur. Train       1       Saturday       1       Saturday       Saturday       1       Saturday       Saturday       1       Saturday       Saturday       1       Saturday <td>17</td> <td></td> <td>19</td> <td>20</td> <td></td> <td>22</td> <td>23</td>	17		19	20		22	23	
24     25     26     27     28       BASE PACE 60 min Endur. Train     25     STRENGTH TRAINING     BASE PACE 30 min Endur. Train     27     28       Sunday     Monday     Itesday     Streenorman     Streenorman     Streenorman       Sunday     Monday     Tuesday     Wednesday     Thursday     Friday     Saturday       Sunday     Monday     Tuesday     Wednesday     Thursday     Friday     Saturday       Sunday     Monday     Tuesday     Wednesday     Thursday     Friday     Saturday       Sunday     Monday     Tuesday     Wednesday     Thursday     Saturday     Saturday       Sunday     Monday     Tuesday     Wednesday     Thursday     Saturday     Saturday       Sunday     Monday     Saturday     Base Pace 30 min Endur. Train     Saturday     Saturday     Saturday       10     Base Pace 60 min Endur. Train     12     Base Pace 30 min Endur. Train     Saturday     Saturday     Saturday       17     Base Pace 60 min Endur. Train     19     Base Pace 30 min Endur. Train     Saturday     Saturday     Saturday       24     25     StrengTH TRAINING     Base Pace 30 min Endur. Train     Saturday     Saturday     Saturday       24     <								
24 BASE PACE 60 min Endur. Train     25 STRENGTH TRAINING     26 BASE PACE 30 min Endur. Train     27 INTERVALS 6x(2 min, 3 min rest)     28 RECOVERY 30 min Endur. Train STRENGTH TRAINING (optional)     Priday     Saturday       Sunday     Monday     Tuesday     Wednesday     Thursday     Friday     Saturday       Sunday     Monday     Saturday     Wednesday     Thursday     Friday     Saturday       BASE PACE 60 min Endur. Train     S     Saturday     Saturday     Mess     30 min Endur. Train     P       10     BASE PACE 60 min Endur. Train     12 STRENGTH TRAINING (optional)     13 INTERVALS 4x(4 min, 3 min rest)     14 RECOVERY 30 min Endur. Train     Sature Acce 30 min Endur. Train     16       17     BASE PACE 60 min Endur. Train     19 STRENGTH TRAINING (optional)     22 Miss 30 min Endur. Train     23 Site NGTH Site NGTH TRAINING     23 Site NGTH     23 Site NGTH       24     25 STRENGTH     26 STRENGTH     26 Site Strength     26 Site Strength     28 Site Strength     28 Site Strength     23 Site S	60 min Endur. Train	TRAINING	30 min Endur. Train	6x(2 min, 3 min rest)		30 min Endur. Train		
24 BASE PACE 60 min Endur. Train     25 STRENGTH TRAINING     26 BASE PACE 30 min Endur. Train     27 BASE PACE 50 min Endur. Train     28 RECOVERY Sime Endur. Train     28 RECOVERY Sime Endur. Train       Sunday     Monday     Tuesday     Wednesday     Thursday     Friday     Saturday       Sunday     Monday     Tuesday     Wednesday     Thursday     Friday     Saturday       BASE PACE 60 min Endur. Train     5 STRENGTH TRAINING     5 BASE PACE 30 min Endur. Train     6 INTERVALS 4x(4 min, 3 min rest)     7 RECOVERY 30 min Endur. Train     8 MSS 30 min Endur. Train     9       10 BASE PACE 60 min Endur. Train     11 STRENGTH TRAINING 30 min Endur. Train     12 BASE PACE 30 min Endur. Train     13 INTERVALS 4x(4 min, 3 min rest)     14 RECOVERY 30 min Endur. Train STRENGTH TRAINING (optional)     16 So min Endur. Train STRENGTH TRAINING     16 So min Endur. Train STRENGTH     22 MSS 30 min Endur. Train STRENGTH TRAINING     22 MSS 30 min Endur. Train STRENGTH TRAINING     22 MSS 30 min Endur. Train STRENGTH TRAINING     22 MSS 30 min Endur. Train     23 STRENGTH TRAINING     23 STRENGTH TRAINING     23 STRENGTH TRAINING     23 STRENGTH TRAINING     24 BASE PACE 50 min Endur. Train     26 STRENGTH TRAINING     26 STRENGTH STRENGTH TRAINING     28 STRENGTH TRAINING     28 STRENGTH TRAINING     23 STRENGTH TRAINING     23 STRENGTH								
BASE PACE 60 min Endur. TrainSTRENGTH TRAININGBASE PACE 30 min Endur. TrainINTERVALS st(2 min, 3 min rest)RECOVERY 30 min Endur. TrainSundayMondayTuesdayWednesdayThursdayFridaySaturdaySundayMondayTuesdayWednesdayThursdayFridaySaturdaySundayMondayTuesdayWednesdayThursdayFridaySaturdaySundayMondayTuesdayWednesdayThursdayFridaySaturdaySundayAnno and an anomalianSaturdayMase9SundayStrength TRAININGSate PACE 30 min Endur. Train6 strength strength7 RECOVERY 30 min Endur. Train8 So min Endur. Train910 BASE PACE 60 min Endur. Train11 STRENGTH TRAINING12 BASE PACE 30 min Endur. Train13 therewide strength strength14 BASE PACE 30 min Endur. Train1610 BASE PACE 60 min Endur. Train19 Strength TRAINING (optional)20 ann Endur. Train21 Strength TRAINING (optional)22 and and and and and and and and and and	24	25	26	27				
SundayMondayTuesdayWednesdayThursdayFridaySaturdaySundayMondayTuesdayWednesdayThursdayFridaySaturday3 BASE PACE 60 min Endur. Train45 STRENGTH TRAINING5 BASE PACE 30 min Endur. Train6 BASE PACE 30 min Endur. Train7 RECOVERY 30 min Endur. Train STRENGTH TRAINING8 MSS 30 min Endur. Train910 BASE PACE 60 min Endur. Train12 STRENGTH TRAINING 30 min Endur. Train13 BASE PACE 30 min Endur. Train13 HTERVALS 4x(4 min, 3 min rest)14 RECOVERY 30 min Endur. Train STRENGTH TRAINING (optional)1617 BASE PACE 60 min Endur. Train19 BASE PACE 30 min Endur. Train20 INTERVALS 4x(4 min, 3 min rest)21 RECOVERY 30 min Endur. Train STRENGTH TRAINING (optional)22 MSS 30 min Endur. Train17 BASE PACE 60 min Endur. Train19 BASE PACE 30 min Endur. Train20 INTERVALS 4x(4 min, 3 min rest)21 RECOVERY 30 min Endur. Train STRENGTH TRAINING (optional)22 MSS 30 min Endur. Train24 BASE PACE 60 min Endur. Train26 STRENGTH BASE PACE 30 min Endur. Train27 RECOVERY 30 min Endur. Train24 BASE PACE 60 min Endur. Train26 STRENGTH 30 min Endur. Train28 RECOVERY 30 min Endur. Train24 BASE PACE 60 min Endur. Train26 STRENGTH 30 min Endur. Train28 RECOVERY 30 min Endur. Train24 BASE PACE 60 min Endur. Train26 STRENGTH 30 min Endur. Train		STRENGTH						
SundayMondayTuesdayWednesdayTRAINING (optional)PridaySaturday3 BASE PACE 60 min Endur. Train4 STRENGTH TRAINING5 BASE PACE 30 min Endur. Train6 BASE PACE 30 min Endur. Train7 BASE PACE 30 min Endur. Train8 MSS 30 min Endur. Train910 BASE PACE 60 min Endur. Train11 STRENGTH TRAINING12 BASE PACE 30 min Endur. Train13 INTERVALS At(4 min, 3 min rest)14 RECOVERY 30 min Endur. Train15 BASE PACE 30 min Endur. Train1610 BASE PACE 60 min Endur. Train12 STRENGTH TRAINING13 INTERVALS 4x(4 min, 3 min rest)14 RECOVERY 30 min Endur. Train1617 BASE PACE 60 min Endur. Train19 STRENGTH TRAINING20 INTERVALS 4x(4 min, 3 min rest)21 RECOVERY 30 min Endur. Train23 S0 min Endur. Train24 BASE PACE 60 min Endur. Train26 STRENGTH TRAINING27 BASE PACE 30 min Endur. Train28 RECOVERY 30 min Endur. Train23 S0 min Endur. Train24 BASE PACE 60 min Endur. Train26 STRENGTH TRAINING27 BASE PACE 30 min Endur. Train28 RECOVERY 30 min Endur. Train23 S0 min Endur. Train24 BASE PACE 60 min Endur. Train26 STRENGTH TRAINING27 S0 min Endur. Train28 RECOVERY S0 min Endur. Train24 BASE PACE 60 min Endur. Train26 STRENGTH S0 min Endur. Train27 S0 min Endur. Train28 S0 S0 min Endur. Train	60 min Endur. Train	TRAINING	30 min Endur. Train	6x(2 min, 3 min rest)	30 min Endur. Train			
Sunday         Monday         Tuesday         Wednesday         Thursday         Friday         Salurday           3         A         STRENGTH         5         6         1         BASE PACE         30 min Endur. Train         2           3         BASE PACE         STRENGTH         Train         5         BASE PACE         30 min Endur. Train         2           3         BASE PACE         STRENGTH         TRAINING         5         BASE PACE         30 min Endur. Train         30 min Endur. Train         9           10         BASE PACE         STRENGTH         TRAINING         13         STRENGTH         TRAINING         30 min Endur. Train         30 min Endur. Train         15         BASE PACE         30 min Endur. Train         STRENGTH         TRAINING         30 min Endur. Train         STRENGTH         TRAINING         30 min Endur. Train         16           17         BASE PACE         30 min Endur. Train         STRENGTH         TRAINING         20         Interval.s         30 min Endur. Train         Streener         30 min Endur. Train         23           17         BASE PACE         30 min Endur. Train         BASE PACE         30 min Endur. Train         Streener         30 min Endur. Train         30 min Endur. Train         30 min Endur. Tr					TRAINING			
3     4     5     6     1     BASE PACE 30 min Endur. Train     2       3     4     5     6     INTERVALS 4x(4 min, 3 min rest)     7     8     9       3     BASE PACE 60 min Endur. Train     5     BASE PACE 30 min Endur. Train     6     7     8     9       10     BASE PACE 60 min Endur. Train     11     12     BASE PACE 30 min Endur. Train     13     14     15     BASE PACE 30 min Endur. Train     14     BASE PACE 30 min Endur. Train     16       17     18     19     20     INTERVALS 4x(4 min, 3 min rest)     30 min Endur. Train STRENGTH TRAINING (optional)     21     22     MSS 30 min Endur. Train       17     18     19     20     INTERVALS 30 min Endur. Train     21     22     MSS 30 min Endur. Train       24     25     STRENGTH Go min Endur. Train     26     27     28     RECOVERY 30 min Endur. Train STRENGTH     30 min Endur. Train       24     25     26     27     28     RECOVERY 30 min Endur. Train     30 min Endur. Train	Constant and	Manday		Wednesday				
3 BASE PACE 50 min Endur. Train4 S STRENGTH TRAINING5 BASE PACE 30 min Endur. Train6 INTERVALS 4x(4 min, 3 min rest)7 RECOVERY 30 min Endur. Train STRENGTH TRAINING (optional)8 MSS 30 min Endur. Train910 BASE PACE 50 min Endur. Train12 STRENGTH TRAINING 30 min Endur. Train13 HTERVALS 4x(4 min, 3 min rest)14 RECOVERY 30 min Endur. Train STRENGTH TRAINING (optional)1610 BASE PACE 60 min Endur. Train12 STRENGTH TRAINING 30 min Endur. Train13 HTERVALS 4x(4 min, 3 min rest)14 RECOVERY 30 min Endur. Train STRENGTH TRAINING 30 min Endur. Train1617 BASE PACE 60 min Endur. Train19 BASE PACE 30 min Endur. Train20 INTERVALS 4x(4 min, 3 min rest)21 RECOVERY 30 min Endur. Train STRENGTH TRAINING (optional)22 MSS 30 min Endur. Train24 BASE PACE 60 min Endur. Train26 STRENGTH BASE PACE 30 min Endur. Train27 RECOVERY 30 min Endur. Train28 RECOVERY 30 min Endur. Train24 BASE PACE 60 min Endur. Train26 STRENGTH 30 min Endur. Train27 STRENGTH 30 min Endur. Train28 RECOVERY 30 min Endur. Train24 BASE PACE 60 min Endur. Train26 STRENGTH 30 min Endur. Train28 RECOVERY 30 min Endur. Train24 BASE PACE 60 min Endur. Train26 STRENGTH 30 min Endur. Train30 min Endur. Train	Sunday	Monday	Tuesday	weanesaay	Inursaay			
3 BASE PACE 60 min Endur. Train     4 STRENGTH TRAINING     5 BASE PACE 30 min Endur. Train     6 INTERVALS 4x(4 min, 3 min rest)     7 RECOVERY 30 min Endur. Train     8 MSS 30 min Endur. Train       10 BASE PACE 60 min Endur. Train     11 STRENGTH TRAINING     12 BASE PACE 30 min Endur. Train     13 INTERVALS 4x(4 min, 3 min rest)     14 RECOVERY 30 min Endur. Train     15 BASE PACE 30 min Endur. Train       17 BASE PACE 60 min Endur. Train     18 STRENGTH TRAINING     19 BASE PACE 30 min Endur. Train     20 INTERVALS 4x(4 min, 3 min rest)     21 RECOVERY 30 min Endur. Train STRENGTH TRAINING     22 MSS 30 min Endur. Train       24 BASE PACE 60 min Endur. Train     26 STRENGTH TRAINING     27 BASE PACE 30 min Endur. Train     28 RECOVERY 30 min Endur. Train STRENGTH       24 BASE PACE 60 min Endur. Train     26 STRENGTH TRAINING     27 BASE PACE 30 min Endur. Train     28 RECOVERY 30 min Endur. Train STRENGTH								
BASE PACE 60 min Endur. Train     STRENGTH TRAINING     BASE PACE 30 min Endur. Train     INTERVALS st(4 min, 3 min rest)     RECOVERY 30 min Endur. Train     MSS 30 min Endur. Train       10     11     12     13     14     15     BASE PACE (optional)     15     BASE PACE 30 min Endur. Train     16       80 min Endur. Train     STRENGTH TRAINING     12     13     14     RECOVERY 30 min Endur. Train     15     BASE PACE 30 min Endur. Train     16       17     18     19     20     INTERVALS 4x(4 min, 3 min rest)     21     22     23       18     19     BASE PACE 30 min Endur. Train     30 min Endur. Train STRENGTH TRAINING     21     22     23       24     25     26     27     28     30 min Endur. Train STRENGTH TRAINING     30 min Endur. Train STRENGTH       24     25     STRENGTH TRAINING     BASE PACE 30 min Endur. Train     27     28       24     25     STRENGTH TRAINING     BASE PACE 30 min Endur. Train     30 min Endur. Train						30 min Endur. Train		
BASE PACE 60 min Endur. Train     STRENGTH TRAINING     BASE PACE 30 min Endur. Train     INTERVALS st(4 min, 3 min rest)     RECOVERY 30 min Endur. Train     MSS 30 min Endur. Train       10     11     12     13     14     15     BASE PACE (optional)     15     BASE PACE 30 min Endur. Train     16       80 min Endur. Train     STRENGTH TRAINING     18     19     20     17     BASE PACE 30 min Endur. Train     30 min Endur. Train     16     BASE PACE 30 min Endur. Train     30 min Endur. Train     16       17     18     19     20     INTERVALS 4x(4 min, 3 min rest)     21     22     23       18     19     BASE PACE 30 min Endur. Train     30 min Endur. Train     30 min Endur. Train     30 min Endur. Train       24     25     26     27     28     30 min Endur. Train STRENGTH     30 min Endur. Train       24     25     STRENGTH Go min Endur. Train     26     27     28     RECOVERY At(4 min, 3 min rest)     30 min Endur. Train       24     25     STRENGTH Go min Endur. Train     BASE PACE 30 min Endur. Train     30 min Endur. Train     RECOVERY 30 min Endur. Train     30 min Endur. Train								
BASE PACE 60 min Endur. Train     STRENGTH TRAINING     BASE PACE 30 min Endur. Train     INTERVALS st(4 min, 3 min rest)     RECOVERY 30 min Endur. Train     MSS 30 min Endur. Train       10     11     12     13     14     15     BASE PACE (optional)     15     BASE PACE 30 min Endur. Train     16       80 min Endur. Train     STRENGTH TRAINING     18     19     20     17     BASE PACE 30 min Endur. Train     30 min Endur. Train     16     BASE PACE 30 min Endur. Train     30 min Endur. Train     16       17     18     19     20     INTERVALS 4x(4 min, 3 min rest)     21     22     23       18     19     BASE PACE 30 min Endur. Train     30 min Endur. Train     30 min Endur. Train     30 min Endur. Train       24     25     26     27     28     30 min Endur. Train STRENGTH     30 min Endur. Train       24     25     STRENGTH Go min Endur. Train     26     27     28     RECOVERY At(4 min, 3 min rest)     30 min Endur. Train       24     25     STRENGTH Go min Endur. Train     BASE PACE 30 min Endur. Train     30 min Endur. Train     RECOVERY 30 min Endur. Train     30 min Endur. Train	3	4	5	6	7	8	9	
10     11     12     13     14     15     BASE PACE       50 min Endur. Train     11     12     13     14     15     BASE PACE       50 min Endur. Train     13     14     15     BASE PACE     30 min Endur. Train     30 min Endur. Train     30 min Endur. Train     16       17     18     19     20     11     12     17     18       17     18     19     20     11     21     22     23       17     BASE PACE     30 min Endur. Train     STRENGTH     TRAINING     20     10     10       17     BASE PACE     5     30 min Endur. Train     19     20     10     10     10       18     19     BASE PACE     30 min Endur. Train     30 min Endur. Tr	BASE PACE	STRENGTH	BASE PACE	INTERVALS	RECOVERY	MSS		
10         TRAINING (optional)           10         BASE PACE 60 min Endur. Train         11         12         13         14         15         BASE PACE 30 min Endur. Train         13         INTERVALS 30 min Endur. Train         14         BASE PACE 30 min Endur. Train         16         BASE PACE 30 min Endur. Train         16           17         18         19         20         INTERVALS 4x(4 min, 3 min rest)         21         BASE PACE 30 min Endur. Train         22         MSS 30 min Endur. Train           17         18         19         20         INTERVALS 4x(4 min, 3 min rest)         21         BASE PACE 30 min Endur. Train STRENGTH TRAINING (optional)         30 min Endur. Train STRENGTH         30 min Endur. Train 30 min Endur. Train         30 min Endur. Train 30 min Endur. Train         30 min Endur. Train	60 min Endur. Train	TRAINING	30 min Endur. Train	4x(4 min, 3 min rest)		30 min Endur. Train		
10     11     12     13     14     15     BASE PACE       60 min Endur. Train     STRENGTH TRAINING     BASE PACE     30 min Endur. Train     30 min Endur. Train     STRENGTH TRAINING     16       17     18     19     20     INTERVALS     21     22     23       BASE PACE     30 min Endur. Train     STRENGTH TRAINING     19     20     INTERVALS     30 min Endur. Train       24     25     STRENGTH STRENGTH     26     27     28     RECOVERY SO min Endur. Train     30 min Endur. Train       24     25     STRENGTH TRAINING     BASE PACE     30 min Endur. Train     STRENGTH     28       BASE PACE     03 min Endur. Train     BASE PACE     30 min Endur. Train     30 min Endur. Train					TRAINING			
BASE PACE 60 min Endur. Train     STRENGTH TRAINING     BASE PACE 30 min Endur. Train     INTERVALS 4x(4 min, 3 min rest)     RECOVERY 30 min Endur. Train STRENGTH TRAINING     BASE PACE 30 min Endur. Train     BASE PACE 30 min Endur. Train       17 BASE PACE 60 min Endur. Train     18 STRENGTH TRAINING     19 BASE PACE 30 min Endur. Train     20 STRENGTH TRAINING     22 MSS 30 min Endur. Train STRENGTH     22 MSS 30 min Endur. Train STRENGTH     23 STRENGTH       24 BASE PACE 60 min Endur. Train Comin Endur. Train TRAINING     26 STRENGTH     27 BASE PACE 30 min Endur. Train STRENGTH     28 RECOVERY 30 min Endur. Train STRENGTH     28 RECOVERY 30 min Endur. Train 30 min Endur. Train	10	11	12	13		15	16	
60 min Endur. Train     TRAINING     30 min Endur. Train     30 min Endur. Train     30 min Endur. Train     30 min Endur. Train       17     18     19     20     ITTRAINING     (piptonai)       60 min Endur. Train     STRENGTH     BASE PACE     10     RECOVERY     30 min Endur. Train       60 min Endur. Train     STRENGTH     TRAINING     20     INTERVALS     21       80 min Endur. Train     STRENGTH     TRAINING     30 min Endur. Train     30 min Endur. Train       24     25     26     27     28       BASE PACE     STRENGTH     BASE PACE     30 min Endur. Train       30 min Endur. Train     STRENGTH     BASE PACE     30 min Endur. Train	1993 (March 1997)		BASE PACE	INTERVALS	RECOVERY			
17 BASE PACE 60 min Endur. Train     18 STRENGTH TRAINING     19 BASE PACE 30 min Endur. Train     20 INTERVALS 4x(4 min, 3 min rest)     21 RECOVERY 30 min Endur. Train STRENGTH TRAINING (optional)     22 MSS 30 min Endur. Train STRENGTH       24 BASE PACE 60 min Endur. Train BASE PACE 30 min Endur. Train TRAINING     26 STRENGTH BASE PACE 30 min Endur. Train STRENGTH     27 INTERVALS STRENGTH     28 STRENGTH     28 STREN	60 min Endur. Train	TRAINING	30 min Endur. Train					
17     18     19     20     21     22     23       BASE PACE 60 min Endur. Train     STRENGTH TRAINING     BASE PACE 30 min Endur. Train     MSS     30 min Endur. Train     STRENGTH TRAINING (optional)     30 min Endur. Train     STRENGTH TRAINING       24     25     26     27     28       BASE PACE 60 min Endur. Train     STRENGTH TRAINING     BASE PACE 30 min Endur. Train     28       24     25     STRENGTH TRAINING     BASE PACE 30 min Endur. Train     28					TRAINING			
BASE PACE 60 min Endur. Train         STRENGTH TRAINING         BASE PACE 30 min Endur. Train         INTERVALS 4x(4 min, 3 min rest)         RECOVERY 30 min Endur. Train STRENGTH         MSS 30 min Endur. Train           24         25 BASE PACE 60 min Endur. Train         26 STRENGTH BASE PACE 30 min Endur. Train         27 INTERVALS 8 RECOVERY 30 min Endur. Train         28 RECOVERY 30 min Endur. Train         28 RECOVERY 30 min Endur. Train	17	18	19	20		22	23	
24         25         26         27         28           BASE PACE 60 min Endur. Train         STRENGTH TRAINING         INTERVALS         RECOVERY 30 min Endur. Train         28	BASE PACE	STRENGTH	BASE PACE	INTERVALS	RECOVERY	MSS		
24         25         26         27         28           BASE PACE         STRENGTH         BASE PACE         INTERVALS         RECOVERY           60 min Endur. Train         30 min Endur. Train         4x(4 min, 3 min rest) 30 min Endur. Train	60 min Endur. Train	TRAINING	30 min Endur. Train	4x(4 min, 3 min rest)		30 min Endur. Train		
24         25         26         27         28           BASE PACE         STRENGTH         BASE PACE         INTERVALS         RECOVERY           60 min Endur. Train         30 min Endur. Train         30 min Endur. Train         30 min Endur. Train					TRAINING			
BASE PACE STRENGTH BASE PACE INTERVALS RECOVERY 60 min Endur. Train TRAINING 30 min Endur. Train 4x(4 min, 3 min rest) 30 min Endur. Train	24	25	26	27				
60 min Endur. Train TRAINING 30 min Endur. Train 4x(4 min, 3 min rest) 30 min Endur. Train STRENGTH	BASE PACE	STRENGTH	BASE PACE	INTERVALS	RECOVERY			
	60 min Endur. Train	TRAINING	30 min Endur. Train	4x(4 min, 3 min rest)	30 min Endur. Train STRENGTH			
TRAINING					TRAINING			
			Optional)     Mode: walking, running, biking, elliptical, etc.			Heart Rate Zones:		
The days chosen each week for training are flexible INTERVALS: (≥95% of Peak <sub>HR</sub> )		<ul> <li>The days chosen each week for training are flexible</li> </ul>				INTERVALS: (≥95% of Peak <sub>HR</sub> )		
provided the frequency, type, intensity and duration are adhered to as prescribed. BASE PACE: (1-20bpm < MSS.						MSS: (VT <sub>HR. ±</sub> 5bpm)		
Yellow shading indicates changes to the prior month's RECOVERY: < BASE PACE								
prescription.	-		prescription.					

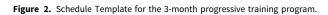


 Table 2. Anatomic diagnosis and demographics for study participants

	Diagnosis	Fenestration (Y/N)	Age (years)	Weight (kg)	Gender (M/F)	Saturations rest (%)	Time since Fontan (years)
1	TGA, straddling tricuspid valve, multiple VSD, and sub-pulmonary stenosis	Ν	26.9	58.2	F	98	18.7
2	Tricuspid atresia and hypoplastic RV	N	19.6	67.3	М	97	17.4
3	Hypoplastic left heart syndrome	N	21.4	98.4	М	98	18.8
4	Aortic atresia	Y	17.7	67.6	М	95	13.6
5	Double-inlet left ventricle, VSD, and D-TGA	Ν	17.2	64.6	М	93	13.8

D-TGA = dextro-transposition of the great arteries; TGA = transposition of the great arteries; VSD = ventricular septal defect.

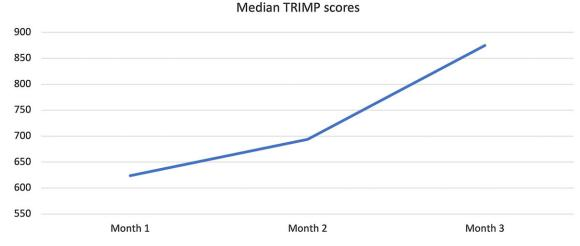


Figure 3. Change in Median Training Impulse (TRIMP) Score during 3-months of training.

diagnosis at the time of enrolment. He struggled with following specific instructions about training methods and recording progress. His impressive response to training suggested he likely still completed the sessions but struggled to document compliance in the prescribed format. Another patient struggled with interval training sessions due to history of anxiety and perceived chest pain during the higher intensity training sessions. We completed several supervised sessions with cardiopulmonary monitoring for this patient to provide reassurance, avoid major accommodations, and maintain the quality of the training programme. These interruptions in the training programme did not significantly affect training volume and this patient was able to complete the programme.

# Maximal exercise

There was a significant improvement in maximal exercise capacity (VO2 max) from median (IQR) of 27.2 (26–28.7) to 29.6 (28.5–32.2) ml/min/kg (p = 0.04) (Fig. 4). This reflects an 8.8 % increase in peak VO2 with training compared to a 13% improvement observed after a similar programme by our same research team in healthy young individuals and better than the improvement noted in patients with transposition of the great arteries and a systemic right ventricle (6%).<sup>10,11</sup> There was an improvement in cardiac output (Qc) during maximal exercise testing (C2H2 rebreathing method) noted after 3 months of training from a median (IQR) of 10.3 (10.1–12.3) to 12.3 (10.9–14.9) l/min, and this change was variable (p = 0.14). Median changes from baseline in other exercise

parameters after 3 months of training are summarised in Table 3. The changes from baseline in some of the exercise-based variables after 3 months of training for each patient are shown in Fig. 5.

# Cardiac remodelling

There was no statistically significant change in cardiac MRIderived measures of single-ventricle function, volume, contractility, cardiac output (volumetric and flow-based assessments), and fibrosis. Improvement in VO2 max positively correlated with increase in ventricular mass (r = 0.95, p = 0.01) after 3 months of training (Fig. 6). The changes from baseline in some of the MRIbased variables after 3 months of training for each patient are shown in Fig. 7

# Liver adaptation

There was no significant increase in liver stiffness as noted on magnetic resonance elastography after 3 months of training median (IQR) change: 1.23 (0.8-1.43) kPA (p = 0.22).

# Quality of life

There was a trend towards improvement in most domains of disease-specific quality of life using Peds QL Cardiac scale scores after training, but this change was variable (Table 4). Improvement in VO2 max correlated with improvement in patient-reported cardiac symptoms (r = 0.90, p = 0.03) and cognitive problems (r = 0.89, p = 0.04) after training (Fig. 8).

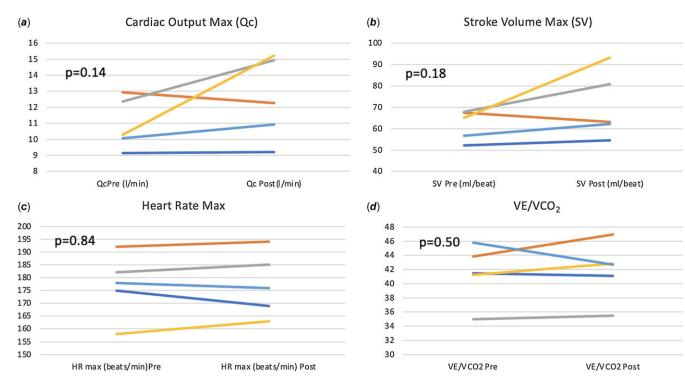
Table 3. Change in haemodynamic, exercise, and MRI variables after 3-month training

	Baseline median (IQR)	3 months median (IQR)	p-Value
Body weight (kg)	67.3 (64.6–67.6)	69.3 (65–70.6)	0.13
Heart rate rest (bpm)	90 (85–100)	92 (82–99)	0.92
Saturation at rest (%)	97(95–98)	97(95–98)	0.37
Qc rest (l/min)	5.3 (4.9–5.6)	5.5 (4.4–6)	0.98
VO2 max (l/min)	1.8 (1.7–1.9)	2 (1.9–2.5)	0.02
VO2 max (ml/kg/min)	27.2 (26–28.7)	29.6 (28.5–32.2)	0.04
Qc max (l/min)	10.3(10.1–12.3)	12.3 (10.9–14.9)	0.14
SV max (mL)	65.1 (56.6–67.3)	63.2 (62.1–80.8)	0.18
Heart rate max (beats/min)	178 (175–182)	176 (169–185)	0.84
VE/VCO2	41.5 (41.2–43.8)	42.7 (41.1–42.8)	0.50
Global native T1 (msec)	1006 (996–1024)	1026 (925–1033)	0.50
Global ECV (%)	32 (30–32)	32 (31–33)	1.00
Ventricular mass (g)	93 (76–111)	124 (69–134)	0.27
EDV_MRI (ml)	168 (152–210)	157.8 (152–208)	0.51
Ventricular mass/EDV_MRI	0.5 (0.3–0.57)	0.54 (0.28–0.96)	0.23
ESV_MRI (ml)	80 (71-86)	79 (58–90)	0.95
SV_MRI (ml)	97 (95–121)	94 (86–105)	0.17
Qp (l/min/m²)	3.6 (1.8-4.4)	3.4 (1.7-4.5)	0.57
Qs (l/min/m²)	3.4 (2.4–4)	3.2 (2.6-4.3)	0.88
MRI cardiac output (l/min)	7.6 (6.6–8)	6.9 (6–7.2)	0.54
MRI cardiac index (l/min/m <sup>2</sup> )	4.2 (3.4-4.4)	3.7 (3.1-4)	0.50
Ejection fraction (%)	58 (53–59)	58 (57–62)	0.89
Liver elastography (kPa)	4.3 (4.1-4.3)	5.1 (4.9–5.5)	0.23

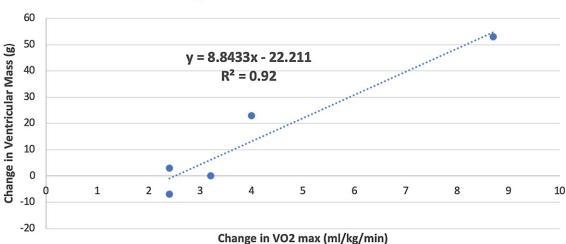
ECV = extracellular volume fraction; EDV\_MRI = end-diastolic volume by MRI; ESV\_MRI = end-systolic volume by MRI; Qc = cardiac output measured by C2H2 rebreathing method; Qp = pulmonary blood flow (MRI flow imaging); Qs = systemic blood flow (MRI flow imaging); SV = stroke volume measured by C2H2 rebreathing method; SV\_MRI = stroke volume by MRI (volumetrics); VE/VC02 = ventilation/C02 fraction in expired air; V02 = exercise capacity.



Figure 4. Improvement in maximal exercise capacity (VO2 Max) after 3 months of training Median 27.2 to 29.6 ml/min/kg (p = 0.04).







## Change in VO2 max vs Ventricular Mass

Figure 6. Correlation between improvement in VO2 max and increase in ventricular mass after 3 months of training.

## Discussion

This pilot exercise training study is the first to investigate the cardiac MRI-integrated multiorgan adaptations including cardiac and liver adaptation to progressive short-term endurance training in patients after the Fontan operation. We showed an improvement in exercise capacity after 3 months of training without any adverse cardiac or liver adaptations in this five-patient pilot.

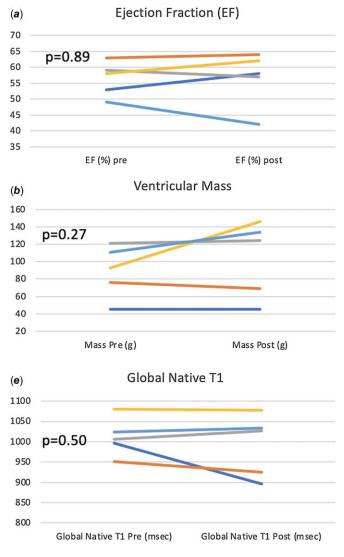
All patients completed this intense and progressive training programme as reflected by the >80% compliance and increase in TRIMP scores throughout the training programme with no reported adverse events. This further supports the fact that Fontan patients are capable of safely and effectively participating in an

exercise training programme without deterioration in cardiac morphology or haemodynamic response to exercise. The training accommodations that were required, for 2/5 patients in this cohort, highlight the anticipated challenges training this patient population with a sedentary lifestyle and a lifetime of exercise restrictions related to perceived cardiac fragility. The neurocognitive and mental health challenges in this patient population have been extensively reported, and training programmes designed for this population need to be flexible in accommodating these unique challenges. The positive trends of Quality-of-life inventory (Peds QL) Cardiac scale scores for patient-reported symptoms and cognitive problems correlating with improved exercise capacity

#### Cardiology in the Young

Table 4. Change in Peds QL Cardiac scale scores after 3 months of training

	Baseline median (IQR)	3 months median (IQR)	p-Value
Patient-reported cardiac symptoms	64.28 (57.14–78.57)	71.43 (60.71–92.86)	0.21
Treatment barriers	95 (90–100)	90 (90–100)	0.37
Perceived physical appearance	75 (66.67–100)	83.3 (66.67–100)	0.75
Treatment anxiety	100 (31.25–100)	100 (37.5–100)	0.24
Cognitive problems	116.67 (75–166.67)	133.33 (125–166.67)	0.5
Communication	68.75 (37.5–125)	56.25 (37.5–75)	0.13



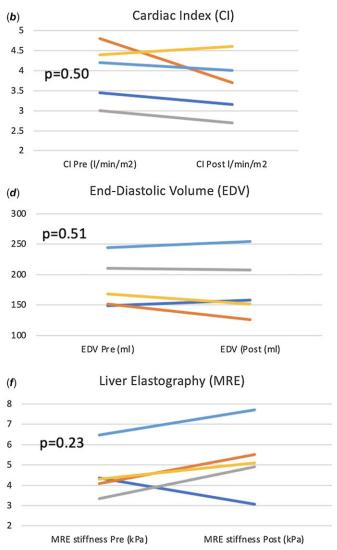


Figure 7. Change from baseline in MRI-based variables after 3 months of training.

after training suggest that an effective training programme may offer mental health benefits and improvement in quality of life beyond just the increased functional capacity. What remains unresolved is the outcome of maintaining a progressive training stimulus over a longer period in this medically complex population. It also remains to be seen if there would be additional adherence-related challenges that would become manifest during longer-term follow-up. Exercise capacity is known to decline sharply over time in patients with a history of Fontan operation.<sup>8</sup> This decline is associated with parallel maladaptive cardiac remodelling with ventricular dilation and dysfunction ultimately leading to failure of the physiology. There was nearly 9% improvement in VO2 max after 3 months of training similar to improvements noted in other training studies in this population.<sup>9</sup> There was no adverse cardiac or liver remodelling with this intense, progressive training

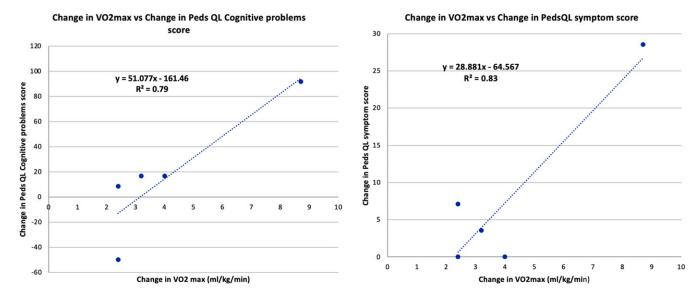


Figure 8. Correlation between Improvement in VO2 max and Peds QL Cardiac scale scores: Patient reported cardiac symptoms, cognitive problems after 3 months of training.

programme providing reassurance about the safety of structured training in this population. It remains unknown if continued training, with or without an augmented dose, would be protective or accelerate their ultimate deterioration. Our team supervised most sessions but encouraged independent training with some accountability through heart rate monitors. It remains unknown if participation in a training programme improves lifetime exercise adherence in patients with Fontan anatomy.

This study utilises C2H2 rebreathing method, a previously used non-invasive measure of quantifying effective pulmonary blood flow (eQp) to estimate cardiac output in Fontan patients.<sup>20,21</sup> The C2H2 rebreathing method has been validated to be a close estimate of Qc in our laboratory in normal patients.<sup>13</sup> There was a notable improvement in Qc, measured by this method, after training in this Fontan pilot, but this change was variable. This improvement is notable, since inability to augment pulmonary blood flow with exercise is proposed as the likely mechanism of truncated exercise capacity in these patients.<sup>21</sup> We fully recognise that eQp is not expected to be equal to Qc in Fontan patients, and the variability is heavily influenced by anatomical factors such as presence or absence of collaterals and presence and size of a fenestration in the Fontan circuit as well as variable exercise and haemodynamic conditions. None of the pilot participants had any significant shunt through the fenestration, and hence the results of this pilot may not be generalisable to all Fontan patients. The mechanism for increased effective pulmonary blood flow during exercise after training needs to be explored in larger cohorts.

There was no significant change in any of the MRI-based measures of cardiac structure or function with short-term training in this cohort. There was, however, a correlation between improvement in exercise capacity and increase in ventricular mass after training. Concentric remodelling of the left ventricle (sub-aortic ventricle) is well described with effective short-term endurance-based training in healthy sedentary adults.<sup>10</sup> This pilot study was not powered to detect differences in cardiac adaptation to exercise, based on ventricle morphology in Fontan patients, an area of potential future investigation.

Previous studies using magnetic resonance elastography have shown variable degrees of increased liver stiffness related to Fontan-associated liver disease (fibrosis, venous congestion, and altered compliance).<sup>16</sup> It is reassuring to note that Fontan patients in this pilot study did not develop any adverse remodelling related to the haemodynamic stress of training.

There are significant limitations of our study related to the pilot design. The five young adults included in this study were well-functioning Fontan patients with no significant anatomic or functional limitations. The findings, therefore, need to be validated in a larger, more diverse cohort of patients with Fontan palliation.

#### Conclusion

Structured short-term exercise training improved exercise capacity in this pilot exercise training study in patients with a history of Fontan operation without any significant change in ventricular size, function, and liver stiffness. These results warrant further study in a larger population with sustained high rates of physical activity/exercise training over a much longer period.

#### Acknowledgements. None.

Financial support. Children's Health Foundation Funds, Dallas, TX.

#### Competing interests. None.

**Ethical standard.** The authors assert that all procedures contributing to this work comply with the ethical standards of Research regulation by US Department of Health and Human Services (DHHS) 45 CFR 46.103 for the protection of human subjects through office of Human Research Protection (OHRP) and with the Helsinki Declaration of 1975, as revised in 2008, and have been approved by the Institutional review board of University of Texas Southwestern Medical Center at Dallas and Presbyterian Hospital of Dallas.

#### References

- Hoffman JI, Kaplan S. The incidence of congenital heart disease. J Am Coll Cardiol 2002; 39: 1890–1900.
- d'Udekem Y, Iyengar AJ, Galati JC, et al. Redefining expectations of longterm survival after the fontan procedure: twenty-five years of follow-up from the entire population of Australia and New Zealand. Circulation 2014; 130: S32–38. DOI: 10.1161/circulationaha.113.007764.
- Dean PN, Hillman DG, McHugh KE, Gutgesell HP. Inpatient costs and charges for surgical treatment of hypoplastic left heart syndrome. Pediatrics 2011; 128: e1181–1186. DOI: 10.1542/peds.2010-3742.

- Gajarski RJ, Towbin JA, Garson A Jr. Fontan palliation versus heart transplantation: a comparison of charges. Am Heart J 1996; 131: 1169–1174.
- Manlhiot C, Knezevich S, Radojewski E, Cullen-Dean G, Williams WG, McCrindle BW. Functional health status of adolescents after the Fontan procedure – comparison with their siblings. Can J Cardiol 2009; 25: e294–300.
- Anderson PA, Sleeper LA, Mahony L, et al. Contemporary outcomes after the Fontan procedure: a Pediatric Heart Network multicenter study. J Am Coll Cardiol 2008; 52: 85–98. DOI: 10.1016/j.jacc.2008.01.074.
- Khairy P, Ionescu-Ittu R, Mackie AS, Abrahamowicz M, Pilote L, Marelli AJ. Changing mortality in congenital heart disease. J Am Coll Cardiol 2010; 56: 1149–1157. DOI: 10.1016/j.jacc.2010.03.085.
- Atz AM, Zak V, Mahony L, et al. Longitudinal outcomes of patients with single ventricle after the Fontan procedure. J Am Coll Cardiol 2017; 69: 2735–2744. DOI: 10.1016/j.jacc.2017.03.582.
- Sutherland N, Jones B, d'Udekem Y. Should we recommend exercise after the fontan procedure? Heart Lung Circ 2015; 24: 753–768. DOI: 10.1016/j. hlc.2015.03.005.
- Arbab-Zadeh A, Perhonen M, Howden E, et al. Cardiac remodeling in response to 1 year of intensive endurance training. Circulation 2014; 130: 2152–2161. DOI: 10.1161/circulationaha.114.010775.
- Shafer KM, Janssen L, Carrick-Ranson G, et al. Cardiovascular response to exercise training in the systemic right ventricle of adults with transposition of the great arteries. J Physiol 2015; 593: 2447–2458. DOI: 10.1113/ jp270280.
- Agostoni P, Cattadori G, Apostolo A, et al. Noninvasive measurement of cardiac output during exercise by inert gas rebreathing technique: a new tool for heart failure evaluation. J Am Coll Cardiol 2005; 46: 1779–1781. DOI: 10.1016/j.jacc.2005.08.005.
- Hardin EA, Stoller D, Lawley J, et al. Noninvasive assessment of cardiac output: accuracy and precision of the closed-circuit acetylene rebreathing

technique for cardiac output measurement. J Am Heart Assoc 2020; 9: e015794. DOI: 10.1161/jaha.120.015794.

- Riesenkampff E, Messroghli DR, Redington AN, Grosse-Wortmann L. Myocardial T1 mapping in pediatric and congenital heart disease. Circ Cardiovasc Imaging 2015; 8: e002504. DOI: 10.1161/circimaging.114. 002504.
- Fratz S, Chung T, Greil GF, et al. Guidelines and protocols for cardiovascular magnetic resonance in children and adults with congenital heart disease: SCMR expert consensus group on congenital heart disease. J Cardiovasc Magn Resonan 2013; 15: 51. DOI: 10.1186/1532-429X-15-51.
- Rathgeber SL, Guttman OR, Lee AF, et al. Fontan associated liver disease: spectrum of disease in children and adolescents. J Am Heart Assoc 2020; 9: e012529. DOI: 10.1161/JAHA.119.012529.
- Muthupillai R, Lomas DJ, Rossman PJ, Greenleaf JF, Manduca A, Ehman RL. Magnetic resonance elastography by direct visualization of propagating acoustic strain waves. Science 1995; 269: 1854–1857.
- Varni JW, Seid M, Kurtin PS. PedsQL 4.0: reliability and validity of the Pediatric Quality of Life Inventory version 4.0 generic core scales in healthy and patient populations. Med Care 2001; 39: 800–812.
- Anderson GS, Rhodes EC. A review of blood lactate and ventilatory methods of detecting transition thresholds. Sports Med 1989; 8: 43–55. DOI: 10.2165/00007256-198908010-00005.
- Garcia JA, McMinn SB, Zuckerman JH, Fixler DE, Levine BD. The role of the right ventricle during hypobaric hypoxic exercise: insights from patients after the Fontan operation. Med Sci Sports Exerc 1999; 31: 269–276. DOI: 10.1097/00005768-199902000-00011.
- Shafer KM, Garcia JA, Babb TG, Fixler DE, Ayers CR, Levine BD. The importance of the muscle and ventilatory blood pumps during exercise in patients without a subpulmonary ventricle (Fontan operation). J Am Coll Cardiol 2012; 60: 2115–2121. DOI: 10.1016/j.jacc.2012.08.970.