





Experimental pub crawl from Rayleigh-Bénard to magnetostrophic convection

Alexander M. Grannan^{1,2}, Jonathan S. Cheng^{1,3}, Ashna Aggarwal¹, Emily K. Hawkins^{1,4}, Yufan Xu¹, Susanne Horn⁵, Jose Sánchez-Álvarez⁶ and Jonathan M. Aurnou^{1,†}

(Received 17 December 2021; revised 17 February 2022; accepted 2 March 2022)

The interplay between convective, rotational and magnetic forces defines the dynamics within the electrically conducting regions of planets and stars. Yet their triadic effects are separated from one another in most studies, arguably due to the richness of each subset. In a single laboratory experiment, we apply a fixed heat flux, two different magnetic field strengths and one rotation rate, allowing us to chart a continuous path through Rayleigh–Bénard convection (RBC), two regimes of magnetoconvection, rotating convection and two regimes of rotating magnetoconvection, before finishing back at RBC. Dynamically rapid transitions are determined to exist between jump rope vortex states, thermoelectrically driven magnetoprecessional modes, mixed wall- and oscillatory-mode rotating convection and a novel magnetostrophic wall mode. Thus, our laboratory 'pub crawl' provides a coherent intercomparison of the broadly varying responses arising as a function of the magnetorotational forces imposed on a liquid-metal convection system.

Key words: Bénard convection, rotating flows, magneto convection

† Email address for correspondence: aurnou@ucla.edu

¹Earth, Planetary and Space Sciences, University of California, Los Angeles, CA 90095, USA

²Nuclear Engineering and Sciences, Argonne National Laboratory, Lemont, IL 60439, USA

³Mechanical Engineering, University of Rochester, Rochester, NY 14627, USA

⁴Physics Department, Loyola Marymount University, Playa Vista, CA 90094, USA

⁵Centre for Fluid and Complex Systems, Coventry University, Coventry CV1 5FB, UK

⁶ETSI Aeronáuticos, Universidad Politécnica de Madrid, 28040 Madrid, Spain

1. Introduction

Galaxies, stars, planets, moons and even asteroids are all capable of generating self-sustained magnetic fields. This so-called dynamo process converts the kinetic energy of electrically conducting fluid motions into magnetic energy (Jones 2011). The canonical source of dynamo-generating fluid motions in planets and stars is buoyancy-driven convection (e.g. Cheng *et al.* 2015; Vasil, Julien & Featherstone 2021). Thus, in order to elucidate geophysical and astrophysical dynamo generation mechanisms, it is necessary to illuminate their underlying convective flows, and how they are affected by rotational and magnetic forces.

The convective turbulence research community has focused on understanding Rayleigh–Bénard convection (RBC) in the limit of strong buoyancy forcing, originally without considering the effects of rotation or magnetism (e.g. Ahlers, Grossmann & Lohse 2009; cf. Julien & Knobloch 2007). Planetary and stellar dynamo researchers have long argued that geo- and astrophysical dynamos naturally evolve towards the regime where rotating magnetoconvection (RMC) is optimally efficient (e.g. King & Aurnou 2015; cf. Orvedahl, Featherstone & Calkins 2021). The magnetostrophic regime, in which the Coriolis and Lorentz forces are commensurate, is claimed to be this optimal regime based on linear stability analysis in which stationary RMC is the most easily excited mode (Eltayeb & Roberts 1970). In between RBC and RMC lies non-rotating magnetoconvection (MC), relevant to the outer regions of the Sun (Schumacher & Sreenivasan 2020), and non-magnetic rotating convection (RC), relevant to motions in dynamo-generating regions (Calkins 2018) and subsurface oceans of icy moons (Soderlund 2019).

These four convection systems share deep connections to one another, yet ties between them are rarely made. In this study, our goal is to present a coherent comparison between them by carrying out a single laboratory experiment in which magnetic and rotational constraints are imposed both separately and together. This allows us to step through RBC, MC, RC and RMC, before ending back at RBC.

This extended experiment, with its numerous subcases and behavioural transitions, can be thought of as an experimental pub crawl, with the reader stopping in to visit one fine convective establishment after another, gaining experience and wisdom with each successive stop along the way. Further, we postulate that readers may best appreciate this unique pub crawl construct with a beverage in hand.

2. Experimental method

Experiments are made using the cylindrical 'RoMag' device at the University of California, Los Angeles (UCLA) (figure 1). The working fluid is liquid gallium, with Prandtl number $Pr = \nu/\kappa \simeq 0.026$, where $\nu = 3.3 \times 10^{-7}$ m s⁻² and $\kappa = 1.27 \times 10^{-5}$ m s⁻² are the kinematic viscosity and thermal diffusivity, respectively. The thermal diffusion time across the fluid layer is $\tau_{\kappa} = H^2/\kappa = 12.7$ min and the viscous diffusion time is $\tau_{\nu} = H^2/\nu = 8.1$ h. The fluid layer diameter and height are D = 2R = 19.67 cm and H = 9.84 cm, respectively. This aspect ratio $\Gamma = D/H = 2$ geometry has also been used in recent gallium-based RoMag studies of RBC, MC and RC (Aurnou *et al.* 2018; Vogt *et al.* 2018; Vogt, Horn & Aurnou 2021; Xu, Horn & Aurnou 2022).

The top and bottom bounding blocks are made of copper and the sidewall is 0.32 cm thick stainless steel. The upper surface of the top block is held at a fixed temperature of 35 $^{\circ}$ C, whilst the base of the bottom block receives a fixed heating power of $\mathcal{P}=206$ W, supplied via a non-inductively wound electrical heat pad. This fixed

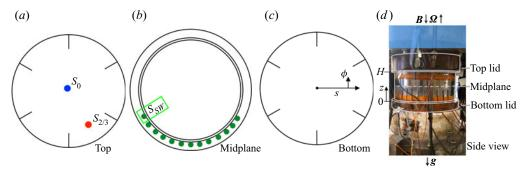


Figure 1. (a) Six thermistors are embedded horizontally in the top copper block, 2 mm above the fluid and at s = 6.99 cm = 0.71R, where R = D/2 is the fluid layer radius. Two thermistors are inserted vertically through the top block into the fluid bulk, sensor S_0 at s/R = 0.01, z/H = 0.49 (blue box) and $S_{2/3}$ at s/R = 0.71, $\phi = 300^{\circ}$, z/H = 0.42 (red box). (b) Thirteen thermocouples (filled green circles) are affixed to the midplane of the stainless-steel sidewall exterior, including sensor S_{SW} located s/R = 1.03, $\phi = 210^{\circ}$, z/H = 0.50 (light green box). (c) Six thermistors are embedded in the bottom copper block, parallel to those in the top block. (d) Image of the $\Gamma = 2$ experimental device. Cylindrical coordinates (s, ϕ, z) are shown in panels (c) and (d).

heating rate sets the flux Rayleigh number $Ra_F = 4\alpha g \mathcal{P}H^4/(\pi \rho_o c_P v \kappa^2 D^2) = 5.6 \times 10^6$, where α is the thermal expansivity, g is gravitational acceleration, ρ_o is the mean fluid density and c_P is the specific heat. Since $Ra_F = Ra Nu$, fixing Ra_F requires a trade-off to exist between Ra and Nu in each individual experiment, where the Rayleigh number $Ra = \alpha g \Delta T H^3/(v\kappa)$ estimates the buoyancy forcing, the Nusselt number $Nu = 4\mathcal{P}H/(\pi \rho_o c_P \kappa \Delta T D^2)$ estimates the convective heat transfer efficiency and ΔT is the temperature difference across the fluid layer. The fluid property values are parametrized following Aurnou *et al.* (2018).

The values of Ra and Nu are both moderately small in our experiments (table 1). The magnetic Reynolds number, $Rm \lesssim \sqrt{(Ra\,Pm^2)/Pr}$, is always far below unity for our range of Ra. Magnetic induction is therefore weak and the quasi-static approximation holds (Knaepen, Kassinos & Carati 2004), as describes a small-scale fluid parcel within a planetary or stellar dynamo region (e.g. Calkins $et\ al.\ 2015$). The moderate Nu range means that the Biot number, which estimates the effective thermal conductance of the fluid relative to the bounding blocks, is less than unity (Xu $et\ al.\ 2022$). This, in turn, implies that the fluid encounters what are effectively isothermal boundaries, even though the temperature is fixed experimentally only above the top block.

The fluid container is centred along the axis of a rotary table, and is simultaneously situated along the through-bore of a solenoidal electromagnet that provides a uniform vertical field (± 0.5 %). (For device details, see King, Stellmach & Aurnou (2012).) The imposed rotation rate is 20.4 r.p.m. (revolutions per minute) in RC and RMC subcases. This corresponds to an Ekman number $E = v/(2\Omega H^2) = 8.2 \times 10^{-6}$, which estimates the ratio of viscous and Coriolis forces and where Ω is the angular velocity. The imposed magnetic fields are oriented upwards and have non-zero values of B = 20.0 mT and 81.7 mT, corresponding to Chandrasekhar numbers of $Q = \sigma B^2 H^2/(\rho_o v) = 7.3 \times 10^3$ and 1.2×10^5 , which estimate the ratio of Lorentz and viscous forces given gallium's electrical conductivity $\sigma = 3.85 \times 10^6$ S m⁻¹. The Elsasser number $\Lambda = QE$ estimates the ratio of Lorentz and Coriolis forces and attains a value of unity in the RMC2 subcase, allowing us to investigate magnetostrophic convective flow.

The convection is diagnosed via temperature measurements on a 27-sensor array (figure 1). Temperature time series and spectra are made using one thermistor located at the centre of the fluid volume (sensor S_0 ; filled blue circle in figure 1a), another near two-thirds of the tank radius (R=D/2) and slightly below the midplane ($S_{2/3}$; filled red circle in figure 1a), and a thermocouple on the tank's midplane, affixed to the exterior of the sidewall (S_{SW} ; light green box in figure 1b). Thermal Hovmöller diagrams are made using 13 thermocouples placed on the midplane sidewall exterior from $\phi=210^\circ$ and 330° (figure 1b). The mean fluid temperature, \overline{T} , is measured via an average of the 12 thermistors embedded in the top and bottom (figure 1c) bounding blocks and is used to calculate the material properties for each subcase. The temperature difference across the fluid layer, ΔT , is calculated by differencing the time-mean temperature in the bottom and top block thermistors.

3. Results

Figure 2 shows time series from the pub crawl experiment (PCE). The full experiment ran for $\simeq 39\tau_{\kappa}$ (8.3 h), corresponding to approximately 11 000 free-fall times, $\tau_{ff} = \tau_{\kappa}/\sqrt{Ra\,Pr}$. The system started in 'standby mode', with the top temperature set at 35 °C and the bottom heat flux at 15 W in order to keep the gallium molten (29.7 °C melting point). At $t/\tau_{\kappa} \simeq 2.5$, the heating power was fixed at 206 W to initiate the RBC1 subcase, with the MC1, MC2, RC, RMC1, RMC2 and RBC2 subcases following in succession, with each subcase running for approximately $5\tau_{\kappa}$. The device was then returned to standby mode.

Figure 2(a) shows thermal data from the S_0 (blue line), $S_{2/3}$ (red) and S_{SW} (green) sensors. Each subcase's Λ , Q and E values are listed atop panel (a). Figure 2(b) shows Ra time series and critical Rayleigh-number estimates for stationary bulk convection (Ra_S , black lines), oscillatory bulk convection (Ra_O , blue lines) and wall-attached convection (Ra_W , green lines). Critical values were estimated for RBC via Chandrasekhar (1961), MC via Busse (2008), RC via Zhang & Liao (2009) and RMC via Sánchez-Álvarez, Crespo Del Arco & Busse (2008). Figure 2(c) presents the Nu time series, which is inversely related to the Ra data in panel (b) via $Nu = Ra_F/Ra$.

Rapid dynamical transitions occur between the subcases, with re-equilibration typically occurring within $1\tau_{\kappa}$. The magnetically dominated transitions are swift, since the magnetic diffusion time scale is short, $\tau_B = \mu_o \sigma H^2 = 48 \text{ ms} = 6 \times 10^{-5} \tau_{\kappa}$, where μ_o is the vacuum permeability. The transition from MC2 to RC takes longer than $1\tau_{\kappa}$, likely because it requires the fluid to fully spin-up from rest (e.g. Duck & Foster 2001). The RBC1 and RBC2 cases bookend the PCE, and have nearly identical data, confirming that the system's transitions are both non-hysteretic and robust.

Table 1 gives time-averaged quantities calculated based on longer individual experiments that were needed to accurately resolve the longest time scales in our experiments. Carried out just after the PCE with identical input parameters, these data were used to generate figures 3–5.

3.1. Rayleigh–Bénard convection (RBC)

Figure 3(a) shows time series of non-dimensional temperature, $(T-\overline{T})/\Delta T$, taken from the post-PCE, individual RBC subcase. This $2\tau_{\kappa}$ time window corresponds to $\approx 350\tau_{ff}$. Figure 3(b) shows temperature spectra, made using data acquired over the full $22\tau_{\kappa}$ dataset, plotted as a function of normalized frequency $\hat{f}=f/f_{\kappa}=f\tau_{\kappa}$. The large-amplitude

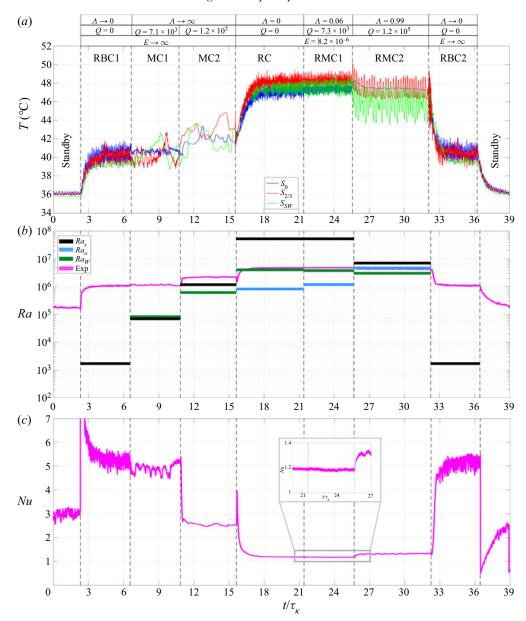


Figure 2. PCE time series made at fixed flux Rayleigh number $Ra_F \simeq 5.6 \times 10^6$ and Prandtl number $Pr \simeq 0.026$. Dashed vertical lines separate different PCE subcases, with their Elsasser (Λ), Chandrasekhar (Q) and Ekman (E) number values given atop the image. (a) Temperatures measured on the S_0 (blue), $S_{2/3}$ (red) and S_{SW} (green) sensors. (b) Rayleigh numbers (pink) with critical Rayleigh numbers for stationary (black), oscillatory (light blue) and wall-attached (dark green) convection modes. (c) Nusselt number values (pink), with the peak of the transient cut off at the start of RBC1 and the inset showing the RC through RMC2 transitions.

oscillations in the S_0 and $S_{2/3}$ time series are due to the jump rope vortex (JRV) large-scale circulation (LSC) mode found in $\Gamma \gtrsim 1$ RBC flows (Vogt *et al.* 2018; Akashi *et al.* 2021; Horn, Schmid & Aurnou 2021). The spectral peaks in figure 3(b) agree within 0.7% of the JRV overturn frequency prediction of Vogt *et al.* (2018) (grey vertical line). Prior to

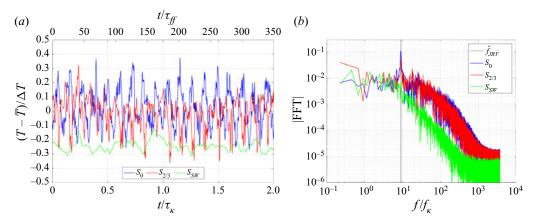


Figure 3. RBC subcase results for $Ra = 1.07 \times 10^6$ and supercriticality $\varepsilon_S = 625$. (a) Non-dimensional temperature and (b) Fourier spectra (fast Fourier transform, FFT) on the S_0 , $S_{2/3}$ and S_{SW} sensors. The time series are shown over $2\tau_{\kappa}$, whereas the spectra are calculated using the full $22\tau_{\kappa}$ dataset. The vertical line in panel (b) marks the JRV frequency prediction of Vogt et al. (2018).

the PCE, we measured RBC heat transfer (not shown) over $\mathcal{P} = 20$ to 2000 W, yielding $\Delta T = 0.056 \mathcal{P}^{0.8002}$, similar to King & Aurnou (2013). We interpret the agreement in spectral peaks and heat transfer as a benchmarking of the PCE set-up.

3.2. *Magnetoconvection (MC1 and MC2)*

Figure 4 presents magnetoconvection temperature time series (a,b) and exterior sidewall midplane Hovmöller diagrams (c,d); panels (a,c) and (b,d) show results for MC1 and MC2, respectively. The MC1 subcase has supercriticality $\varepsilon_S \simeq 16$ for stationary bulk convection and $\varepsilon_W \simeq 13$ for magneto-wall modes (table 1). The $15\tau_\kappa$ time series in figure 4(a,c) show that convection is active on all three sensors. This subcase features a large-amplitude precessing temperature signal in the prograde direction $(+\hat{\phi})$ on the S_W and $S_{2/3}$ data and the sidewall Hovmöller plot. Magneto-wall modes are stationary and do not precess (Busse 2008; Liu, Krasnov & Schumacher 2018), in contrast to the innate precession of RC wall modes (e.g. Ecke et al. 1992; Horn & Schmid 2017). The precession in MC1 is, instead, driven by thermoelectric (TE) torques acting on the large-scale overturning JRV flow (Xu et al. 2022). The JRV LSC remains intact up till the interaction parameter, $N = \text{Lorentz/inertia} = \sqrt{Pr Q^2/Ra}$, becomes of order unity. MC1 lies at the upper border of this inertial regime with N = 1.06. The LSC produces container-scale temperature gradients that are imparted to the copper lids, leading to coherent TE current loops at the top and bottom boundaries. The TE currents interact with the imposed field and create Lorentz forces near the boundaries that torque on the spinning LSC. The torques cause the LSC to slowly precess around the vertical axis, such that the spectral peak (not shown) on S_{SW} is $\hat{f}_{p,SW} = 0.34$, in good agreement with Xu et al.'s (2022) $Ra = 1.92 \times 10^6$, $N = 0.85, \hat{f}_{p,SW} = 0.31$ case.

The interaction parameter is N=12.8 in the MC2 subcase. At this higher value, large-scale inertial flows are magnetically damped out (e.g. Zürner *et al.* 2020). Thus, the MC2 subcase is dominated by stationary magneto-wall modes and multi-cellular stationary bulk modes. Without coherent, tank-scale flows or temperature gradients, Xu *et al.* (2022) argue that large-scale TE-driven magnetoprecession will not occur.

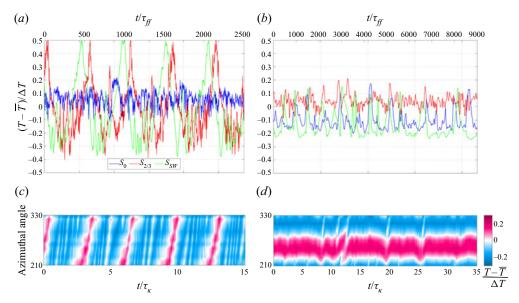


Figure 4. (a,b) Non-dimensional temperature time series and (c,d) midplane sidewall Hovmöller plots for the MC1 (a,c) and MC2 (b,d) subcases.

Sub-	Ω	B	ΔT	\overline{T}	$10^{-6} Ra$	ε_S	ε_O	ε_W	Nu	$\hat{f}_{p,0}$	$\hat{f}_{p,SW}$	$\hat{\mathcal{T}}$
case	(r.p.m.)	(mT)	(K)	(°C)	_	_	_	_	_	_	_	_
RBC	0	0	4.16	40.35	1.07	625.2	_	_	5.19	9.13	_	22.0
MC1	0	20.0	4.51	40.93	1.16	15.57	_	12.73	4.77	_	0.34	44.9
MC2	0	81.7	8.71	43.02	2.27	0.94	_	3.06	2.45	_	_	35.2
RC	20.4	0	18.01	47.18	4.78	-0.91	4.84	0.20	1.17	89.41	10.04	10.9
RMC1	20.4	20.0	18.03	47.18	4.78	-0.91	3.05	0.20	1.17	65.69	8.67	11.5
RMC2	20.4	81.7	15.99	46.17	4.22	-0.40	-0.09	0.40	1.33	_	5.48	10.6

Table 1. Individual subcase data. Here Ω is rotation rate in revolutions per minute; B is magnetic field strength; ΔT is bottom minus top temperature difference; \overline{T} is mean fluid temperature; and Ra is Rayleigh number. Following Ecke, Zhong & Knobloch (1992), the bifurcation parameter $\varepsilon_S = (Ra - Ra_S)/Ra_S$ denotes the supercriticality of stationary bulk modes; ε_O and ε_W are similarly defined for oscillatory bulk and wall-attached modes, respectively. Negative ε implies subcriticality. Next, Nu is the Nusselt number; $\hat{f}_p = f_p/f_K = f_p\tau_K$ denotes the normalized peak spectral frequency on sensor S_O or S_{SW} ; a long dash implies no clear spectral peak. Finally, \hat{T} is the analysis time window in τ_K (= 12.7 min) units, corresponding to \simeq 39 000 free-fall times in total.

This prediction is supported by the MC2 data, which show no clearly drifting features (cf. Akhmedagaev *et al.* 2020). This lack of tank-scale inertial flows also explains why TE-driven precessional signals are not found in the rotationally constrained RC, RMC1 or RMC2 subcases. Interestingly, there are upward spikes in the MC2 S_0 , $S_{2/3}$ and S_{SW} data in the time series in figure 4(b,d) that correlate with sharp thermal 'dislocations' in the Hovmöller plots in figure 4(b,d). We hypothesize that these dislocations are related to interactions or reorganizations between the $\varepsilon_S = 0.94$ stationary bulk modes and the $\varepsilon_W = 3.06$ stationary magneto-wall modes.

A.M. Grannan and others

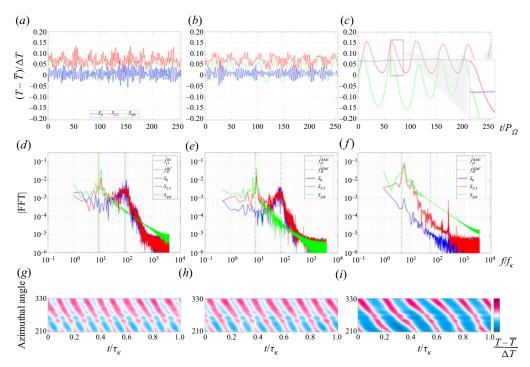


Figure 5. Non-dimensional temperature time series (a-c), temperature spectra (d-f) and midplane sidewall Hovmöller diagrams (g-i) for the (a,d,g) RC $\Lambda=0$, (b,e,h) RMC1 $\Lambda=0.06$ and (c,f,i) RMC2 $\Lambda=0.99$ subcases. Rows (a-c) and (g-i) both show data covering one thermal diffusion time, $\tau_{\kappa}=12.7$ min, but with the time axis in (a-c) normalized by rotation period $P_{\Omega}=2.94$ s. The dashed vertical lines in the spectral plots demarcate normalized frequency predictions for bulk oscillatory (O) and wall (W) modes based on Sánchez-Álvarez *et al.* (2008).

3.3. Rotating convection (RC)

One of the most extreme behavioural transitions in the PCE occurs between the MC2 and RC subcases. Magnetically damped, low-frequency, irregular vacillations in MC2 are replaced by higher-frequency, quasi-periodic oscillations on all three sensors at $t/\tau_{\kappa} \simeq 16$ in figure 2(a). Further, the mean temperature increases from \simeq 42 °C to 47 °C, corresponding to a doubling of the conductive heat transfer across the layer. This occurs because convectively efficient stationary bulk and wall modes are both active in MC2, whereas stationary bulk convection is subcritical in the RC subcase, similar to Horn & Schmid (2017) and Aurnou *et al.* (2018). Thus, the fixed heat flux is transported by convectively inefficient oscillatory bulk modes and by weakly supercritical wall modes. This generates little convective heat transfer such that Nu = 1.17.

Figure 5(a,d,g) show detailed data from the RC subcase. The S_{SW} time series and the Hovmöller plot show that a wall mode exists along the sidewall and precesses in the retrograde direction $(-\hat{\phi})$. The RC wall mode frequency is $\hat{f}_{p,SW} = 10$, in good agreement with theory (dashed green vertical line (Zhang & Liao 2009)). The central sensor spectrum peaks at $\hat{f}_{p,0} \simeq 90$, near the predicted frequency for oscillatory inertial convection (dashed blue vertical line (Zhang & Liao 2009)) and in good agreement with the thermovelocimetric RC measurements of Vogt *et al.* (2021). The $S_{2/3}$ sensor contains

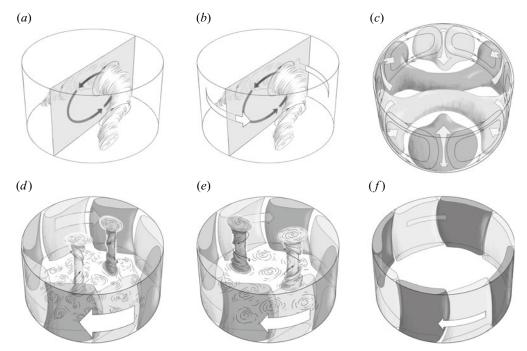


Figure 6. Schematized flow states from the PCE. (a) JRV in the RBC subcase. (b) Thermoelectric precession of the JRV in the low-interaction-parameter ($N \simeq 1$) magnetoconvection subcase MC1. The precession direction is set by the (downward) magnetic field orientation. (c) Quasi-stationary flow in the N=O(10) subcase MC2, drawn following Horn & Aurnou (2019). (d) The rotating convection (RC) subcase, drawn following Horn & Schmid (2017) and Favier & Knobloch (2020), features oscillating columnar bulk modes and retrograde drifting wall modes (where the rotation vector is upwards). (e) The weakly magnetic $\Lambda=0.06$ rotating magnetoconvective subcase RMC1 has the same fundamental features as in the RC subcase. (f) The $\Lambda=0.99$ subcase RMC2 features a stably stratified fluid bulk and magnetostrophic wall modes that drift at $\simeq 1/2$ the rate found in RC, but still at 15 times the JRV's magnetoprecession rate found in MC1.

both longer-period thermal oscillations due to the wall modes and shorter-period content due to the inertial bulk oscillations, revealing the multi-modal nature of low-*Pr* RC flows.

3.4. Rotating magnetoconvection (RMC)

Planar RMC remains nearly identical to rotating convection for $\Lambda < 4.5E^{1/3}$ (Roberts & King 2013). For the RMC1 subcase, $E = 8.2 \times 10^{-6}$ and the magnetic field strength is identical to that of MC1 ($Q = 7.1 \times 10^3$) such that $\Lambda = QE = 0.058 < 4.5E^{1/3} = 0.09$. Thus, magnetic effects should remain small. In agreement with these predictions, the RMC1 ε values in table 1 do not differ greatly from those for the RC subcase, nor do the predicted and measured peak frequencies (figure 5b,e,h). Further, the measured RMC1 Ra and Nu values are identical to those in the RC subcase.

An Elsasser number of $\Lambda=0.99$ is attained in the RMC2 subcase, close to where bulk stationary convection has its minimum critical Rayleigh-number value $Ra_S(\Lambda)$ (Eltayeb & Roberts 1970). RMC2 exists then in the heart of the magnetostrophic regime. Even though Ra_S is lower in RMC2 than in RMC1 (figure 2b), the fluid bulk should remain quiescent in RMC2 based on the predictions of Sánchez-Álvarez et al. (2008), which yield $\varepsilon_S=-0.40$ and $\varepsilon_O=-0.09$. In contrast to the stable bulk, the magneto-wall modes have

a supercriticality of $\varepsilon_W = 0.4$ in RMC2. Thus, the RMC2 wall modes should be the only active mode and they should be stronger than those in RMC1 where $\varepsilon_W = 0.2$.

Figures 2 and 5(c,f,i) show that the RMC2 subcase results agree well with theory. The fluid appears quiescent on the central S_0 sensor, as predicted. Further, a low-frequency, large-amplitude wall mode exists. This magnetostrophic wall mode precesses in the retrograde direction at nearly half the drift speed of the RC and RMC1 subcases, in good agreement with the predicted frequency of Sánchez-Álvarez *et al.* (2008), which is denoted by the dot-dashed green line in the FFTs in figure 5(c,f,i). The non-dimensional amplitude of the RMC2 wall-mode temperature signal is of order 0.1, which is more than double that of the RMC1 subcase. The smaller-amplitude temperature oscillation on $S_{2/3}$ is likely to be due to thermal diffusion of the wall mode's temperature signal into the quiescent bulk fluid.

We measure Nu = 1.33 in the magnetostrophic RMC2 subcase, an increase of 14% over RMC1. The classical magnetostrophic argument would state that this Nu increase occurs because ε_S increases in the $\Lambda \sim 1$ regime (cf. King & Aurnou 2015). But this argument cannot apply in RMC2 since ε_S and ε_O are both negative: the fluid bulk should be stable, as the nearly stationary S_0 temperature time series qualitatively supports. Starting from the 35.0 °C thermostatted top bath, a conductive temperature profile yields T = 47.5 °C in the fluid midplane. The midplane temperature measured on S_0 is 47.48 °C, in good quantitative agreement with the conduction estimate. Thus, the fluid bulk is probably stably stratified in RMC2. The increase in Nu in RMC2 must then be due solely to the magnetostrophic wall mode.

The mean sidewall temperature on S_{SW} is 45.7 °C, nearly 2 °C below the conductive midplane estimate. This lowered S_{SW} mean temperature is also a byproduct of the RMC2 magneto-wall mode, which advects heat through the relatively thin sidewall boundary layer (e.g. Lu *et al.* 2021). Since the areal extent of the sidewall boundary layer is significantly less than that of the conductive bulk (Hollerbach 2000; Sánchez-Álvarez *et al.* 2008), the heat flux through the sidewall boundary layer must be close to that carried in the bulk ($\sim 4\mathcal{P}/(\pi D^2)$). The sidewall's axial convective flux necessitates a local decrease in the conductive heat flux. Since the temperature is fixed above the top cooling block and the heat flux is fixed below the bottom cooling block, a decrease in the conductive heat flux requires the axial temperature profile to approach the fixed top block temperature (e.g. RB3 in table 1.1 of Goluskin (2016)), in agreement with the lowered temperature measured on S_{SW} .

This leads then to an interesting conundrum. We measure ΔT using the six top and six bottom block thermistors, all fixed at s=0.71R. But these $s\simeq 2R/3$ measurements cannot accurately estimate the mean temperatures of the fluid–solid interfaces when convection is not space-filling, but is instead highly spatially localized (here to the sidewall boundary regions). More accurate measurements would require a radial chain of thermistors in the top and bottom blocks. Our current ΔT measurements are likely to be dominated by the bulk fluid temperature field and thus provide an overestimate of the areal mean T on each interface. A systematic overestimate of ΔT will lead to an overestimate of Ra and an underestimate of Ra and an underestimate of Ra makes clear the difficulty in interpreting sparsely measured quantities in spatially inhomogeneous systems.

The RMC2 $S_{2/3}$ and S_0 spectra also feature an interesting set of high-frequency peaks. The central peak exists at 1.001Ω (corresponding to $\hat{f} = Pr/(4\pi E) \simeq 252$), with satellite peaks at one-half and twice this value. A weaker triplet exists at these same frequencies in the RMC1 spectra, but in none of the other subcases. These frequencies cannot be

well fitted by inertial, Alfvén or fast MC waves (Finlay *et al.* 2010). We hypothesize that these oscillations (figure 5(c) inset) arise because the rotating tank may be slightly off-centre within the bore of the non-rotating electromagnet. This would produce a periodic non-axisymmetric Lorentz force on the fluid (cf. Vogt *et al.* 2013), which weakly perturbs it at the rotation period $P_{\Omega} = 2\pi/\Omega$.

4. Conclusion

Our liquid-metal pub crawl experiment (PCE) has generated a unique set of laboratory tie points between RBC, MC, RC and RMC, while simultaneously demonstrating that robust, rapid dynamical transitions can occur in liquid-metal flows. As shown schematically in figure 6, the PCE reveals the broad variety of convective modes that arise in convecting liquid metals, including jump rope vortices (RBC and MC1), thermoelectric magnetoprecessional modes (MC1), and cohabiting bulk and wall modes (MC2, RC and RMC1). In addition, the results show the importance of sidewall and boundary transport processes in contained convective systems (cf. Net, Garcia & Sanchez 2008; Lu et al. 2021). In particular, a novel, large-amplitude magnetostrophic wall mode has been found in the RMC2 subcase. Although the bulk analogue to the RMC2 magnetostrophic wall mode purportedly dominates local-scale convection in planetary and stellar dynamo systems (King & Aurnou 2015; Yadav et al. 2016), the elusive $\Lambda \sim 1$ bulk mode has yet to be unambiguously detected in the laboratory. This necessitates future $\varepsilon_S \simeq 0$ and $\varepsilon_S \gg 0$ experimental pub crawls to determine whether bulk convection is ever strongly enhanced in the magnetostrophic regime or if other flows more efficiently drive dynamo action in planets and stars. Cheers!

Acknowledgements. We thank three anonymous referees and K.R. Tometsko for constructive feedback that improved this document. The PCE was first performed as a live demonstration at the IPAM Mathematics of Turbulence long programme (NSF DMS 1925919), after which C.P. Caulfield suggested it might be worked into a formal publication.

Funding. This research was supported by the National Science Foundation (J.A., EAR 1620649; EAR 1853196); and the Engineering and Physical Sciences Research Council (S.H., EP/V047388/1).

Declaration of interests. The authors report no conflict of interest.

Data availability statement. The data that support the findings of this study are included within the article.

Author ORCIDs.

- Alexander M. Grannan https://orcid.org/0000-0001-8471-3777;
- Donathan S. Cheng https://orcid.org/0000-0002-2326-9614;
- Ashna Aggarwal https://orcid.org/0000-0002-6145-1927;
- Emily K. Hawkins https://orcid.org/0000-0001-5961-454X;
- Yufan Xu https://orcid.org/0000-0001-9123-124X;
- Susanne Horn https://orcid.org/0000-0002-7945-3250;
- Jose Sánchez-Álvarez https://orcid.org/0000-0002-7737-3265;
- Donathan M. Aurnou https://orcid.org/0000-0002-8642-2962.

REFERENCES

AHLERS, G., GROSSMANN, S. & LOHSE, D. 2009 Heat transfer and large scale dynamics in turbulent Rayleigh–Bénard convection. *Rev. Mod. Phys.* 81 (2), 503.

AKASHI, M., YANAGISAWA, T., SAKURABA, A., SCHINDLER, F., HORN, S., VOGT, T. & ECKERT, S. 2021 Jump rope vortex flow in liquid metal Rayleigh–Bénard convection in a cuboid container of aspect ratio five. *J. Fluid Mech.* **932**, A27. (in press).

A.M. Grannan and others

- AKHMEDAGAEV, R., ZIKANOV, O., KRASNOV, D. & SCHUMACHER, J. 2020 Turbulent Rayleigh–Bénard convection in a strong vertical magnetic field. *J. Fluid Mech.* 895, R4.
- AURNOU, J.M., BERTIN, V., GRANNAN, A.M., HORN, S. & VOGT, T. 2018 Rotating thermal convection in liquid gallium: multi-modal flow, absent steady columns. *J. Fluid Mech.* **846**, 846–876.
- BUSSE, F.H. 2008 Asymptotic theory of wall-attached convection in a horizontal fluid layer with a vertical magnetic field. *Phys. Fluids* **20** (2), 024102.
- CALKINS, M.A. 2018 Quasi-geostrophic dynamo theory. Phys. Earth Planet. Inter. 276, 182–189.
- CALKINS, M.A., JULIEN, K., TOBIAS, S.M. & AURNOU, J.M. 2015 A multiscale dynamo model driven by quasi-geostrophic convection. *J. Fluid Mech.* **780**, 143–166.
- CHANDRASEKHAR, S. 1961 Hydrodynamic and Hydromagnetic Stability. Dover Publications.
- CHENG, J.S., STELLMACH, S., RIBEIRO, A., GRANNAN, A., KING, E.M. & AURNOU, J.M. 2015 Laboratory-numerical models of rapidly rotating convection in planetary cores. *Geophys. J. Intl* 201, 1–17.
- DUCK, P.W. & FOSTER, M.R. 2001 Spin-up of homogeneous and stratified fluids. *Annu. Rev. Fluid Mech.* 33 (1), 231–263.
- ECKE, R.E., ZHONG, F. & KNOBLOCH, E. 1992 Hopf bifurcation with broken reflection symmetry in rotating Rayleigh–Bénard convection. *Europhys. Lett.* 19 (3), 177.
- ELTAYEB, I.A. & ROBERTS, P.H. 1970 On the hydromagnetics of rotating fluids. Astrophys. J. 162, 699.
- FAVIER, B. & KNOBLOCH, E. 2020 Robust wall states in rapidly rotating Rayleigh–Bénard convection. J. Fluid Mech. 895, R1.
- FINLAY, C.C., DUMBERRY, M., CHULLIAT, A. & PAIS, M.A. 2010 Short timescale core dynamics: theory and observations. *Space Sci. Rev.* **155** (1), 177–218.
- GOLUSKIN, D. 2016 Internally Heated Convection and Rayleigh-Bénard Convection. Springer.
- HOLLERBACH, R. 2000 Magnetohydrodynamic flows in spherical shells. In *Physics of Rotating Fluids* (ed. C. Egbers & G. Pfister), pp. 295–316. Springer.
- HORN, S. & AURNOU, J.M. 2019 The Elbert Subrange of Magnetostrophic Rotating Magnetoconvection. In *APS Division of Fluid Dynamics Meeting Abstracts*, abstract no. B13-002.
- HORN, S. & SCHMID, P.J. 2017 Prograde, retrograde, and oscillatory modes in rotating Rayleigh–Bénard convection. *J. Fluid Mech.* **831**, 182–211.
- HORN, S., SCHMID, P.J. & AURNOU, J.M. 2021 Unravelling the large-scale circulation modes in turbulent Rayleigh–Bénard convection. *Europhys. Lett.* 136 (1), 14003.
- JONES, C.A. 2011 Planetary magnetic fields and fluid dynamos. Annu. Rev. Fluid Mech. 43 (1), 583-614.
- JULIEN, K. & KNOBLOCH, E. 2007 Reduced models for fluid flows with strong constraints. *J. Math. Phys.* 48 (6), 065405.
- KING, E.M. & AURNOU, J.M. 2013 Turbulent convection in liquid metal with and without rotation. *Proc. Natl Acad. Sci. USA* 110 (17), 6688–6693.
- KING, E.M. & AURNOU, J.M. 2015 Magnetostrophic balance as the optimal state for turbulent magnetoconvection. *Proc. Natl Acad. Sci. USA* 112 (4), 990–994.
- KING, E.M., STELLMACH, S. & AURNOU, J.M. 2012 Heat transfer by rapidly rotating Rayleigh–Bénard convection. *J. Fluid Mech.* **691**, 568–582.
- KNAEPEN, B., KASSINOS, S. & CARATI, D. 2004 Magnetohydrodynamic turbulence at moderate magnetic Reynolds number. *J. Fluid Mech.* **513**, 199–220.
- LIU, W., KRASNOV, D. & SCHUMACHER, J. 2018 Wall modes in magnetoconvection at high Hartmann numbers. *J. Fluid Mech.* **849**, R2.
- LU, H.Y., et al. 2021 Heat-transport scaling and transition in geostrophic rotating convection with varying aspect ratio. Phys. Rev. Fluids 6 (7), L071501.
- NET, M., GARCIA, F. & SANCHEZ, J. 2008 On the onset of low-Prandtl-number convection in rotating spherical shells: non-slip boundary conditions. *J. Fluid Mech.* **601**, 317–337.
- ORVEDAHL, R.J., FEATHERSTONE, N.A. & CALKINS, M.A. 2021 Large-scale magnetic field saturation and the Elsasser number in rotating spherical dynamo models. *Mon. Not. R. Astron. Soc.* **507** (1), L67–L71.
- ROBERTS, P.H. & KING, E.M. 2013 On the genesis of the Earth's magnetism. Rep. Prog. Phys. 76 (9), 096801.
- SÁNCHEZ-ÁLVAREZ, J.J., CRESPO DEL ARCO, E. & BUSSE, F.H. 2008 Onset of wall-attached convection in a rotating fluid layer in the presence of a vertical magnetic field. *J. Fluid Mech.* **600**, 427–443.
- SCHUMACHER, J. & SREENIVASAN, K.R. 2020 Colloquium: unusual dynamics of convection in the sun. *Rev. Mod. Phys.* **92** (4), 041001.
- SODERLUND, K.M. 2019 Ocean dynamics of outer solar system satellites. *Geophys. Res. Lett.* **46** (15), 8700–8710.
- VASIL, G.M., JULIEN, K. & FEATHERSTONE, N.A. 2021 Rotation suppresses giant-scale solar convection. *Proc. Natl Acad. Sci. USA* 118 (31), e2022518118.

- VOGT, T., GRANTS, I., ECKERT, S. & GERBETH, G. 2013 Spin-up of a magnetically driven tornado-like vortex. *J. Fluid Mech.* 736, 641–662.
- VOGT, T., HORN, S. & AURNOU, J.M. 2021 Oscillatory thermal–inertial flows in liquid metal rotating convection. *J. Fluid Mech.* 911, A5.
- Vogt, T., Horn, S., Grannan, A.M. & Aurnou, J.M. 2018 Jump rope vortex in liquid metal convection. *Proc. Natl Acad. Sci. USA* 115 (50), 12674–12679.
- XU, Y., HORN, S. & AURNOU, J.M. 2022 Thermoelectric precession in turbulent magneto-convection. *J. Fluid Mech.* 930, A8.
- YADAV, R.K., GASTINE, T., CHRISTENSEN, U.R., DUARTE, L.D.V. & REINERS, A. 2016 Effect of shear and magnetic field on the heat-transfer efficiency of convection in rotating spherical shells. *Geophys. J. Intl* **204** (2), 1120–1133.
- ZHANG, K. & LIAO, X. 2009 The onset of convection in rotating circular cylinders with experimental boundary conditions. *J. Fluid Mech.* **622**, 63–73.
- ZÜRNER, T., SCHINDLER, F., VOGT, T., ECKERT, S. & SCHUMACHER, J. 2020 Flow regimes of Rayleigh–Bénard convection in a vertical magnetic field. *J. Fluid Mech.* **894**, A21.