#### ARTICLE

# We're very grateful: moral emotions, role models, and trust predict vaccine uptake intent in India

Anirudh Tagat<sup>1,2\*</sup> (D) and Hansika Kapoor<sup>3,4</sup> (D)

<sup>1</sup>Department of Economics, Monk Prayogshala, Mumbai, India, <sup>2</sup>School of Mathematics, Monash University, Melbourne, VIC, Australia, <sup>3</sup>Department of Psychology, Monk Prayogshala, Mumbai, India and <sup>4</sup>Neag School of Education, University of Connecticut, Storrs, CT, USA \*Corresponding author: Anirudh Tagat, email: at@monkprayogshala.in

(Received 22 April 2022; revised 2 February 2023; accepted 8 February 2023; first published online 10 March 2023)

#### Abstract

This study investigated determinants of the willingness to get vaccinated in India and examined the relationship between engagement in preventive behaviours and vaccine uptake intent. A large-scale online survey covering aspects of COVID-19 preventive behaviours, vaccination status, moral emotions, trust in others, role models, and socio-demographics was used. A total of 953 Indians participated in the survey between May and June 2021, of which 770 contained valid data on vaccination status. Past preventive health behaviours (PHBs) such as avoiding social gatherings, higher interpersonal trust, and moral emotions were robustly associated with the willingness to take a COVID-19 vaccine. Results also showed that unvaccinated individuals were less likely to follow other PHBs, like wearing a mask; past COVID-19 infection status was associated with similar lower adherence to PHBs. Given the strong associations between positive moral emotions, like gratitude, and vaccine uptake intent (especially in the unvaccinated subsample), targeted communication interventions can boost uptake intent, and subsequently vaccine uptake, in jurisdictions with low vaccination rates.

Keywords: COVID-19; moral emotions; preventive health behaviours; social norms; vaccine hesitancy

# We're very grateful: moral emotions, role models, and trust predict vaccine uptake intent in India

India has been at centrestage of the global fight against the COVID-19 pandemic, with more than 44 million cases and more than half a million deaths (as of Feb 2023). There is also growing concern over the emergence of newer mutations and variants of the virus. The pandemic in India triggered a humanitarian crisis among its vulnerable groups such as the poor, migrant workers, and marginalized sections. Having suffered through a third wave of outbreak owing to the Omicron variant in January 2022, the Government of India and state governments have stepped up vaccination efforts since the second wave, which was in March–June 2021. By February

© The Author(s), 2023. Published by Cambridge University Press. This is an Open Access article, distributed under the terms of the Creative Commons Attribution licence (http://creativecommons.org/licenses/by/4.0/), which permits unrestricted re-use, distribution and reproduction, provided the original article is properly cited.

2023, more than 2.2 billion vaccine doses were administered in India, with recent government data indicating that more than 70% of the eligible population had received at least one dose. However, the fraction of fully vaccinated people (67% as of February 2023) is far behind that of other countries that face a similar burden of COVID-19 cases (Ritchie *et al.*, 2020).

In order to prevent catastrophic effects of subsequent waves related to variants of concern, health experts have argued for the need to extensively scale up vaccination coverage, particularly among densely packed urban populations (Mandal *et al.*, 2020; Pandey *et al.*, 2021). Prior to May 2021, vaccine availability was a significant challenge for achieving this ambitious goal, but since then several new vaccines have received approval in India and have been made available to the adult population. However, attitudes and perceptions related to vaccines, as well as their acceptability, have remained uncertain since India's first phase of vaccinations began with frontline workers and doctors in January 2021.

#### COVID-19 vaccine hesitancy in India

As international scientific efforts progress in developing and delivering effective vaccines to provide immunity against COVID-19, it becomes important to examine the various factors associated with willingness and/or intention to take a COVID-19 vaccine when available. In countries like India, where cultural heterogeneity is along various dimensions, it becomes important to understand underlying attitudes related to the COVID-19 vaccine in order to better frame messaging and communication interventions to encourage vaccine uptake (see also Tagat et al., 2022; Ticku et al., 2021). However, there has been relatively little work done on exploring behavioural factors associated with vaccine hesitancy among adults and the COVID-19 vaccine in India.<sup>1</sup> Large-scale national surveys (e.g. Bansal et al., 2021; Umakanthan et al., 2021) have found that wealthier individuals (higher income, residents of urban housing communities, those able to maintain social distancing, among others) were in general more favourable towards taking the COVID-19 vaccine in India. Common concerns around the vaccine were similar to the findings from Danabal et al. (2021), mostly related to adverse side effects. In a specialized sample of medical students in India, vaccine hesitancy was much lower at 10.6% (February-March 2021); however, concerns related to vaccine efficacy, mistrust in government agencies, and lack of awareness regarding eligibility for the vaccine contributed to hesitancy (Jain et al., 2021). Tagat et al. (2022) also noted how beliefs in vaccine effectiveness impact vaccine uptake behaviours.

Against this background of existing scholarship on COVID-19 vaccine hesitancy and attitudes, knowledge, and perceptions towards vaccines, we examine the role of three previously unexplored behavioural factors in predicting vaccine uptake intent

<sup>&</sup>lt;sup>1</sup>Vaccination rates among the population are not solely a function of demand-side factors but are also associated with the existing infrastructure to produce and deliver vaccine doses in a timely and efficient manner (Pandey *et al.*, 2021). Although there were already a very high number of vaccination sites administering the COVID-19 vaccine to eligible populations, work by Chowdhury *et al.* (2021) showed major gaps in vaccine uptake across Indian states. This further makes the case for examining factors other than infrastructure and availability related to vaccine uptake intent and behaviour in the Indian context.

in India. Note that we are unable to examine vaccine uptake and recognize that there could be an intent-action gap in such self-report measures of willingness to take the vaccine that our analysis may not fully account for. Specifically, we wish to address research questions related to the impact of each of the below factors on vaccine uptake intent in India: preventive health behaviours (PHBs) (RQ1a); interpersonal trust and role models (RQ1b) and positive and negative moral emotions (RQ1c). Furthermore, we also explore the association between COVID-19 infection/vaccination status and past PHBs (RQ2). We use data from an extensive online survey conducted between May and June 2021 in India with 953 participants. Notably, the data we rely on are self-reported and therefore subject to various caveats in interpretation (Boruchowicz et al., 2021). However, given that randomized experiments were increasingly challenging to implement during the pandemic, using self-report data can provide useful inputs to develop targeted communication and health campaigns for the unvaccinated or partially vaccinated in India that are specific to behavioural factors such as moral emotions, role models, and trust. Below, we outline the motivation and rationale for investigating the role of these three behavioural factors, identifying both, a research gap as well as a potential gap in health communication policy.

#### Moral emotions

COVID-19 behavioural research with Indian samples has also investigated the role played by moral emotions (Ticku *et al.*, 2021) – emotions that are associated with broader societal concerns and whether/how individuals will uphold such moral standards (Haidt, 2003; Tangney *et al.*, 2007). For instance, negative moral emotions (such as contempt towards others or shame towards oneself) for not adhering to PHBs like wearing a mask were associated with measures like social distancing. Sociomoral emotions such as these serve multiple functions, particularly in the context of large coordination problems such as curbing the spread of COVID-19. For instance, López-Pérez *et al.* (2022) identified how individuals preferred to induce shame in COVID-19 rule violators to teach them a lesson; in other words, *corona-shaming* was inflicted on transgressors of lockdown rules.

## Trust

In general, lack of trust in government and public agencies, in the overall medical community and health system, and in information received about the vaccine can contribute to COVID-19 vaccine hesitancy (Danabal *et al.*, 2021; Jain *et al.*, 2021; Kanabar & Bhatt, 2021; Kanozia & Arya, 2021). Therefore, trust-building activities are crucial from a public health point of view. When it comes to childhood vaccination, such as MMR, review studies (e.g. Brown *et al.*, 2010) indicated that parents who decline vaccines trust media and other sources of information more than information from hospitals, medical professionals, and the government, and also have lower perceived disease threat. There has also been ongoing work on vaccine hesitancy in more concentrated settings. Danabal *et al.* (2021) used community surveys in urban and rural Tamil Nadu and found that vaccine hesitancy was at 40.7%. Importantly, they found that older, more educated individuals were more likely to

trust COVID-19 vaccines, whereas younger people, women, and those residing in rural areas were more likely to favour natural immunity and/or mistrust the vaccine.

#### Role models

One method adopted to build trust in COVID-19 vaccines by government officials in India was to publicly receive immunization and advertise the same widely (Kanabar & Bhatt, 2021). Such a role model effect can impact preventive behaviours such as increasing vaccination rates. Similarly, research has shown how vaccine uptake among healthcare workers can facilitate appropriate health behaviours among the general public (Biswas *et al.*, 2021; Parente *et al.*, 2021). Additionally, Bansal *et al.* (2021) found that having friends or family who were also vaccinated was strongly associated with vaccine preference. This indicates that role models need not be only public personalities, but also those in one's immediate social circle. To the best of the authors' knowledge, an empirical investigation of such a role model effect in the context of COVID-19 vaccine uptake is yet to be undertaken.

#### PHBs and vaccine attitudes

Prior work suggests that PHBs, such as willingness to take the vaccine, not only vary by socio-cultural context (Al-Sanafi & Sallam, 2021) but also by several behavioural (Tagat *et al.*, 2022), informational, religious (Kanozia & Arya, 2021) and emotional factors (Kapoor & Tagat, 2022). Earlier work on vaccine attitudes in India has focused largely on child vaccination, and a review of adult vaccinations (Dash *et al.*, 2020) finds that low coverage is a concern when it comes to vaccine-preventable diseases. This is particularly the case among medical and paramedical students (i.e. doctors or healthcare workers in training). For example, work by Madhivanan *et al.* (2009) used focus group discussions to show high acceptability of the human papillomavirus (HPV) vaccine among female medical students in the southern city of Mysore. Another study using students as participants found that having a background in biological sciences was associated positively with willingness to take a vaccine (Rashid *et al.*, 2016).

With specific reference to COVID-19, conspiratorial beliefs and political ideology are associated with COVID-19 risk perception among Indians (Puthillam & Kapoor, 2021), which can thereby impact adherence to preventive behaviours, such as vaccination.

In addition, there have been various international studies that look at attitudes and perceptions towards COVID-19, focusing on disease threat, PHBs, and at-risk populations (van Bavel *et al.*, 2022; e.g. Roy *et al.*, 2020; Vacondio *et al.*, 2021). Such studies focus on outcomes such as perceived disease threat and how it might affect future behaviours (particularly preventive behaviours; see, for example, Shook *et al.*, 2020).

There is, however, extensive work on applications of various health behaviour models to understanding attitudes and perceptions towards vaccines in general. In a systematic review, Herzog *et al.* (2013) found that higher awareness among health-care workers was associated with greater willingness to get vaccinated, whereas more concerns around side effects were associated with a lower willingness to take a vaccine.

#### Method

## Participants

Data<sup>2</sup> were collected via multiple site-entry methods (Reips, 2002) using an online survey (see Supplementary Appendix A for questionnaire). Participants could choose to take the survey in either Hindi or English; they were then given information about the nature of the survey, what they would be expected to do, risks, benefits and the confidential and voluntary nature of participation. After providing informed consent, they could begin the survey. A total of N = 1004 participated in the study between 28 May and 22 September 2021. A majority of the participants (N = 953) participated in the months of May and June 2021 and we restrict our sample to data collected during this period as there were large time gaps between participants and vaccination policy changes following June 2021. This includes the Union Government taking over COVID-19 vaccination drives across India, which was previously managed by individual State governments (Rao, 2021). Vaccination was also made free of cost starting June 2021 (Menon, 2021), which could have also influenced vaccination intentions. Of these, data for 770 participants were available on current vaccination status (the chief outcome variable), which forms the sample used for analysis. The study was approved by the Institutional Review Board at Monk Prayogshala (#058-021).

#### Measures

## COVID-19-related information

Participants responded to a series of questions related to COVID-19-related preventive behaviours and outcomes. This included whether participants were ever infected by COVID-19, whether they were ever tested, and if they had received at least one dose of *any* COVID-19 vaccine. On an 11-point scale ( $0 = Does \ not \ apply \ at \ all$  to  $10 = Applies \ very \ much$ ), participants provided information on engagement in PHBs in the past month, including staying at home, avoiding social gatherings, maintaining physical distance with those outside of family, mask-wearing when outdoors, washing hands regularly, and wearing masks around strangers (Fetzer *et al.*, 2020). Participants also responded to a similar scale ( $0 = not \ at \ all$  to 10 = completely) on preventive behaviours but in the context of having been vaccinated (for example, if you get vaccinated, how likely are you to ... stay at home).

## COVID-19 vaccine

Participants were also asked to rate on an 11-point scale how likely they were to take *any* COVID-19 vaccine (0 = not *at all* to 10 = extremely). This is our key (self-reported) measure of vaccine uptake intent, as we are unable to verify actual vaccination status among survey participants. Then, they provided information on how concerned they were about the serious side effects of vaccines as well as the ingredients in the vaccine, on an 11-point scale (0 = not *at all concerned* to 10 = extremely *concerned*).

<sup>&</sup>lt;sup>2</sup>The data that support the findings of this study are available here: https://osf.io/eq9kz/?view\_only = aa549a389ef742c396cddfbb67eba930 The research design was not pre-registered.

# Moral emotions

These questions are based on the Moral Foundations Theory (Graham *et al.*, 2013) and the EAST framework for designing effective behaviour change strategies by the Behavioural Insights Team, UK (Lunn *et al.*, 2020). Participants responded to a series of questions related to positive and negative moral emotions associated with taking the COVID-19 vaccine. On a scale of 0 = not at all to 10 = extremely, participants rated the extent to which they felt the following emotions regarding the COVID-19 vaccine. The negative moral emotions were contempt, anger, disgust, shame, embarrassment, and guilt. A sample item was 'Contempt towards others who don't get vaccinated'. Positive moral emotions included gratitude, awe, compassion, and pride. A sample item was 'Compassion towards others who get vaccinated'. Moral emotions were included based on preliminary findings indicating that they are reliable predictors of PHBs in the Indian context (see also Ticku *et al.*, 2021). Separate composite measures were constructed using the positive and negative moral emotions statements, as a total of the individual items. Both measures displayed high internal consistency and reliability ( $\alpha_{positive} = 0.91$ ;  $\alpha_{negative} = 0.93$ ).

# Trust

This comprised items along an 11-point scale (0 = don't trust at all to 10 = completely trust), asking how much participants trusted the following sources: family members, neighbours, people they knew personally, people they interact with on social media, scientists, the medical community (doctors, healthcare workers, nurses), hospitals, and politicians.

## Role models

Participants also responded to the following yes/no question: 'If/When X gets vaccinated, only then will I choose to get the vaccine (*select all that apply*)', on a series of stakeholders (X) classified either as *horizontal* or *hierarchical*. Horizontal or immediate role models were those that were in the personal social network of the respondents (immediate family members, neighbours, friends of a similar age, relatives, or co-workers), whereas hierarchical role models were classified as those that were assigned some duties or roles by society and were perceived to wield power over decisions (family doctors, healthcare workers they know and trust, boss/work supervisor, the Prime Minister, or the Health Minister). The total number of role models required to convince participants to get vaccinated was computed, and two variables were derived, representing the ratio of horizontal and hierarchical role models to total role models, respectively.

# Socio-demographic characteristics (Controls)

At the end of the survey, respondents provided details on a range of individual and household characteristics. These include their sex, age, educational qualification, occupation, religion, caste, and annual household income. All summary statistics are presented in Table 1, alongside a *t*-test for differences between the vaccinated

	-		
	Vaccinated (at least one dose)	Unvaccinated	<i>t</i> -test
Socio-demographic characteristics			
Age	29.45	29.46	-0.02
Proportion female	0.358	0.480	-3.34*
Proportion employed full-time	0.459	0.509	-1.34
Proportion students	0.162	0.200	-1.34
Proportion Hindu	0.578	0.531	1.26
Proportion Upper caste	0.576	0.575	0.03
Proportion with income > INR 1 million annually	0.448	0.338	3
Proportion with high school education	0.855	0.702	5.16*
Willingness to take vaccine	7.74	5.83	9.05*
Concerned about vaccine			
Side effects	5.34	5.35	-0.05
Ingredients	4.97	4.98	-0.07
Role models			
Immediate role models (share)	0.38	0.47	-2.67
Powerful role models (share)	0.16	0.26	-4.46*
Primary COVID-19 information sources			
Family	6.07	5.01	5.3*
Neighbours	4.83	4.08	3.4*
Newspaper	6.03	5.04	4.51*
Internet	6.46	5.32	5.08*
Social media	6.07	5.35	3.03
Trust in			
Family	6.67	5.48	5.54*
Neighbours	5.00	4.17	3.91*
Personal network	5.89	4.79	5.53*
Social media	4.35	3.66	3.6*
Scientists	7.02	5.27	8.27*
Medical community	7.29	5.65	7.63*
Hospitals	6.71	5.39	6.21*
Politicians	4.24	3.32	3.96*
Negative moral emotions			
Contempt	5.35	3.94	6.39*

 Table 1. Summary statistics and t-test for differences by vaccination status

(Continued)

#### 686 Anirudh Tagat and Hansika Kapoor

Table 1. (Continued)	)
----------------------	---

	Vaccinated (at least one dose)	Unvaccinated	<i>t</i> -test				
Anger	5.41	4.02	6.12*				
Disgust	5.18	3.88	5.48*				
Shame	5.72	4.18	6.34*				
Embarrassment	5.64	4.17	6.13*				
Guilt	6.27	4.33	8.08*				
Positive moral emotions							
Gratitude	6.69	5.18	6.7*				
Awe	5.97	4.85	4.66*				
Compassion	5.97	4.33	6.94*				
Pride	6.82	5.06	7.34*				
COVID-19 Preventive Behaviours (previous month)							
Stayed at home	7.28	6.00	6.49*				
Avoided social gatherings	7.10	5.35	7.76*				
Kept physical distance	6.45	4.87	6.92*				
Wore a mask	7.99	6.76	5.81*				
Wore a mask around strangers	8.07	6.84	5.78*				
Washed hands regularly	6.94	6.33	2.71				
Observations	495	275					

Note: \**p* < 0.001

(at least one dose) and unvaccinated sample. For the remainder of this manuscript, we refer to these groups as the vaccinated and unvaccinated samples.

## Analysis

Three separate regressions were developed to empirically investigate the role of factors in RQs 1a, 1b and 1c, where the dependent variable was willingness to take the vaccine,<sup>3</sup> and the independent variables (IVs) in Model 1 were preventive behaviours; IVs in Model 2 were role models as well as trust in various stakeholders, and IVs in Model 3 were positive and negative moral emotions. These are presented in Equations (1)-(3).

$$Vaccine_i = \alpha + \beta_1 COVID_i + \beta_2 Behs_i + \beta_3 X_i + \eta_i$$
(1)

<sup>&</sup>lt;sup>3</sup>Based on the heterogeneous nature of the sample in terms of vaccination status, the willingness to take a vaccine / vaccine uptake intent is conceptualized to be a measure of future intent (for the unvaccinated sample) as well as past intent as well as action (for the vaccinated sample, we assume that getting vaccinated itself is a revealed preference of their intent).

$$Vaccine_{i} = \omega + \beta_{4}COVID_{i} + \beta_{5}Trust_{ik} + \beta_{6}RoleModels_{i} + \beta_{7}X_{i} + \epsilon_{ik}$$
(2)

$$Vaccine_{i} = \gamma + \beta_{8}COVID_{i} + \beta_{9}MoralEmos_{ik} + \beta_{10}X_{i} + \delta_{ik}$$
(3)

where  $Vaccine_i$  is a variable that takes a value of 0 to 10, with 0 indicating a complete unwillingness to get vaccinated and 10 indicating a complete willingness to get vaccinated. COVID<sub>i</sub> is a vector of COVID-related variables specific to the *i*th individual, such as their infection and testing status, as well as the number of confirmed cases and vaccinated individuals in their city. Behs, is a vector of COVID-appropriate behaviours related to maintaining physical distance, wearing a mask, staying at home, avoiding social gatherings and handwashing.  $X_i$  is a vector of individual-specific characteristics such as age, sex, occupation, educational qualification, income group, caste and religion. Trust<sub>ik</sub> is a scale variable taking values 0 to 10, with 0 being do not trust at all to 10 being trust completely for the kth institution (family, neighbours, personal contacts, social media, scientists, medical community, hospitals and politicians). RoleModels; are shares of immediate and powerful role models to total role models needed to take the vaccine. Finally, MoralEmo<sub>ik</sub> captures measures of k moral emotions (contempt, anger, disgust, shame, embarrassment, guilt, gratitude, awe, compassion, and pride). Error terms are denoted by  $\eta_i$ ,  $\epsilon_{ik}$  and  $\delta_{ik}$ . We first treat the dependent variable as a censored outcome variable (with the lower limit at 0 and the upper limit at 10) and run Equations (1)–(3) using a Tobit regression framework.

Each model was also run separately for the unvaccinated and full (partially or fully vaccinated and unvaccinated) samples. To address RQ2, additional regressions were run where the extent to which participants engaged in PHBs in the past month was the dependent variable. The key independent variable of interest was whether or not individuals had received at least one dose of *any* COVID-19 vaccine at the time of the survey. To check for robustness, regressions were also run using ordinary least squares in Stata 16.2, using robust standard errors and smoothed daily vaccinations and cases in India per million on the date the respondent participated in the survey. Results are presented in the form of coefficient plots of key explanatory variables and OLS regression results can be found in Supplementary Appendix Table B.1. The results of the censored regression are reported separately (Table 2).

#### Results

With respect to RQ 1a, engaging in PHBs (such as staying at home and wearing a mask around strangers) was broadly associated with greater willingness to take a vaccine, in the full (N = 662), unvaccinated (N = 250), and vaccinated samples (N = 410). Columns 1–3 in Table 2 report the results of the Tobit model. Past COVID-19 infection was significantly associated with a decline in intent to take the vaccine by 0.6 percentage points in the full sample. A unit increase in respondents staying at home (on the 11-point scale) was associated with a 0.36, 0.39, and 0.33 percentage point increase in the willingness to take the vaccine among the full, unvaccinated, and vaccinated samples, respectively. Wearing a mask when interacting with strangers

#### Table 2. Tobit regression results

	(1)	(2)	(3)	(4)	(5)	(6)	(7)	(8)	(9)	(10)	(11)	(12)
Variables	FS	UV	V	FS	UV	V	FS	UV	V	FS	UV	V
Previously infected with	-0.602*	-0.573	-0.694	-0.0363	0.241	0.101	-0.605*	-0.369	-0.995**	-0.551*	-0.266	-0.992**
COVID-19	(0.269)	(0.538)	(0.361)	(0.247)	(0.370)	(0.281)	(0.252)	(0.490)	(0.310)	(0.266)	(0.578)	(0.333)
Previously tested for	-0.0582	-0.339	-0.0137	0.173	-0.349	0.806**	-0.185	-0.297	-0.568	-0.308	-0.543	-0.341
COVID-19	(0.241)	(0.421)	(0.338)	(0.195)	(0.306)	(0.292)	(0.225)	(0.383)	(0.342)	(0.245)	(0.420)	(0.368)
Stayed at home	0.362**	0.392**	0.333**									
	(0.0906)	(0.142)	(0.0902)									
Avoided social gatherings	0.233**	0.207*	0.105									
	(0.0700)	(0.103)	(0.0840)									
Kept physical distance	0.0492	0.0697	0.0355									
	(0.0616)	(0.0932)	(0.0791)									
Wore a mask	0.181*	0.0923	0.212*									
	(0.0714)	(0.0968)	(0.102)									
Wore a mask around	0.293**	0.217*	0.338**									
strangers	(0.0739)	(0.0965)	(0.0968)									
Washed hands regularly	-0.0462	0.0419	-0.00956									
	(0.0585)	(0.0961)	(0.0735)									
Share of immediate role				-5.680**	-6.000**	-6.170**						
models to total —				(0.373)	(0.568)	(0.449)						
Share of powerful role models to total				-5.981**	-6.514**	-5.961**						

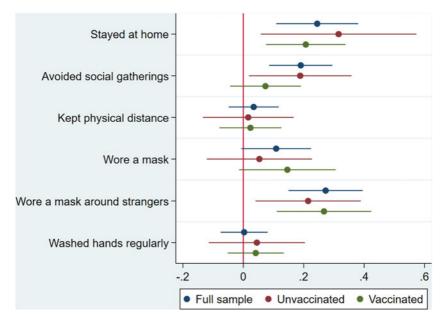
(0.426) (0.578) (0.562)	
Trust in family members         0.149*         0.179*         0.106	
(0.0642) (0.0852) (0.0858)	
Trust in neighbours         0.164*         0.240*         0.164	
(0.0792) (0.0966) (0.115)	
Trust in people you know         0.116         0.0441         0.180*	
personally (0.0696) (0.0945) (0.0703)	
Trust in social media -0.00546 -0.0568 -0.0559	
(0.0720) (0.106) (0.0956)	
Trust in scientists         0.132*         0.199*         0.0453	
(0.0625) (0.0945) (0.0780)	
Trust in medical 0.0946 -0.0592 0.161*	
community (0.0504) (0.0916) (0.0671)	
Trust in hospitals         0.146*         0.152         0.0825	
(0.0570) (0.0898) (0.0701)	
Trust in politicians         -0.0105         0.135         -0.0633	
(0.0509) (0.0892) (0.0630)	
Contempt 0.173	3* 0.209 0.154
(0.074	41) (0.108) (0.0915)
Anger 0.073	33 0.192* -0.0147
(0.071	14) (0.0970) (0.0859)
Disgust -0.118	8 -0.106 -0.148
(0.067	78) (0.0992) (0.0851)
Shame 0.022	28 0.00193 0.0137
	(Continued)

689

Table 2. (Continued.)

	(1)	(2)	(3)	(4)	(5)	(6)	(7)	(8)	(9)	(10)	(11)	(12)
Variables	FS	UV	V	FS	UV	V	FS	UV	V	FS	UV	V
							(0.0689)	(0.0999)	(0.0836)			
Embarrassment							-0.0949	-0.0959	0.0166			
-							(0.0748)	(0.121)	(0.0868)			
Guilt							0.108	-0.149	0.145			
							(0.0678)	(0.111)	(0.0863)			
Gratitude							0.366**	0.559**	0.185			
							(0.0839)	(0.113)	(0.102)			
Awe							0.0650	0.182	0.122			
							(0.0736)	(0.110)	(0.0891)			
Compassion							0.133*	0.0835	0.172*			
							(0.0612)	(0.0816)	(0.0870)			
Pride							0.148*	-0.0831	0.209*			
							(0.0708)	(0.105)	(0.0883)			
Positive moral emotions										0.160**	0.161**	0.140**
										(0.0181)	(0.0280)	(0.0245)
Negative moral emotions										0.0259*	0.00179	0.0280
										(0.0119)	(0.0177)	(0.0155)
Constant	-3.763	1.505	-20.41	18.30	105.1*	-9.584	-45.22*	-47.70	-44.79*	-57.68**	-67.21	-49.67*
	(22.11)	(40.61)	(24.11)	(19.43)	(48.55)	(18.00)	(18.09)	(43.50)	(19.84)	(19.03)	(42.69)	(20.43)
Observations	662	250	410	598	223	373	600	223	375	662	248	412

Note: Results reported are coefficients of censored (Tobit) regression (lower limit is 0 and upper limit is 10) of vaccine uptake on explanatory variables in Equations (1)–(3). FS, full sample; UV, unvaccinated sample only; V, vaccinated sample only. Additional controls included were age (in years), occupation, educational qualification, income group, caste group and religion. Additional controls for log of number of confirmed cases and vaccinations on day of survey response also included in all estimations. Robust standard errors in parentheses \*\*p<0.01, \*p<0.05.

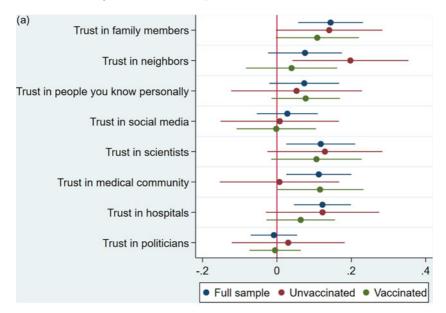


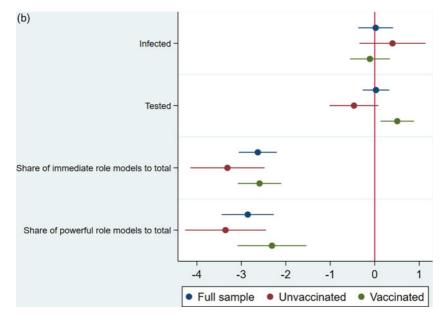


*Note*: Plot depicts point estimates of coefficients and 95% confidence intervals from three ordinary least squares regressions of vaccine uptake on preventive behaviours, moral emotions, trust and other factors. All regression specifications contain additional covariates on age (in years), sex, occupation, educational qualification, income group, caste grouping, religion, whether previously infected, whether previously tested, natural log of daily vaccinations per million persons and natural log of new cases per million persons on the day of survey response. Corresponding regression results can be found in Supplementary Appendix Table B.1 (Columns 1–3).

was also positively associated with willingness to take the vaccine, with a unit increase in the scale corresponding to 0.29, 0.22, and 0.34 percentage point increase in willingness to take the vaccine among the full, unvaccinated, and vaccinated samples, respectively. Avoiding social gatherings was also associated with greater vaccine uptake intent in the full and unvaccinated samples. The results from the OLS model are similar and are presented in the coefficient plot in Figure 1 and results are reported in Columns 1–3 in Supplementary Appendix Table B.1. Except for avoiding social gatherings, staying at home and mask-wearing around strangers are statistically significant for both the vaccinated and unvaccinated sample.

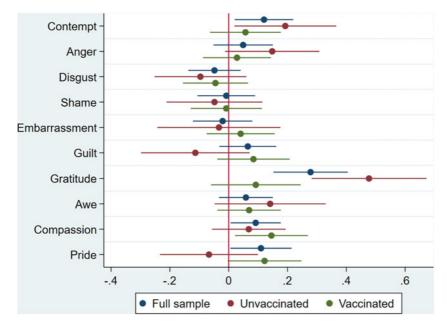
Figure 2 contains the results of the OLS regression of vaccine uptake intent on role models and trust (RQ1b), while Columns 4–6 in Table 2 report the results for the Tobit model. In general, reliance on role models (or requiring others to have taken the vaccine in order for respondents to get vaccinated) was negatively associated with willingness to take the vaccine. In the unvaccinated sample, an increase in the fraction of immediate role models to all role models was associated with a 6-point decrease in the willingness to get vaccinated (p < 0.01), whereas the corresponding coefficient for hierarchical role models was slightly larger at 6.51 (p < 0.01). These coefficients are similarly significant in the full and vaccinated samples. It is also possible that the trust and role model variables may be overlapping in their capture of

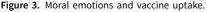




#### Figure 2. Role models, trust and vaccine uptake.

*Note*: Plot depicts point estimates of coefficients and 95% confidence intervals from three ordinary least squares regressions of vaccine uptake on preventive behaviours, moral emotions, trust and other factors. All regression specifications contain additional covariates on age (in years), sex, occupation, educational qualification, income group, caste grouping, religion, whether previously infected, whether previously tested, natural log of daily vaccinations per million persons and natural log of new cases per million persons on the day of survey response. Corresponding regression results can be found in Supplementary Appendix Table B.1 (Columns 4–6).





*Note*: Plot depicts point estimates of coefficients and 95% confidence intervals from three ordinary least squares regressions of vaccine uptake on preventive behaviours, moral emotions, trust and other factors. All regression specifications contain additional covariates on age (in years), sex, occupation, educational qualification, income group, caste grouping, religion, whether previously infected, whether previously tested, natural log of daily vaccinations per million persons and natural log of new cases per million persons on the day of survey response. Corresponding regression results can be found in Supplementary Appendix Table B.1 (Columns 7–9).

factors associated with willingness to take the vaccine. To be sure, we also conducted pairwise correlation tests and found that the share of immediate role models to total and share of powerful role models to total are not statistically significantly correlated with trust in neighbours and social media. However, they were weakly (r < 0.4) correlated with all other trust variables. Thus, the role models variable may capture only part of what is being captured by the trust variables.

In terms of interpersonal trust, the results find that trust in family members, neighbours, scientists and hospitals in the full sample was associated with a greater willingness to take the vaccine. This appears to be driven by the unvaccinated sample, with the exception of trust in hospitals (which was not statistically significant in the unvaccinated sample). The Tobit estimates indicate trust in the medical community and personal acquaintances are positively associated with vaccine uptake intent in the vaccinated sample (Table 2). There are no statistically significant associations between the trust variables and vaccine uptake intent in the vaccinated sample alone in the OLS estimates.

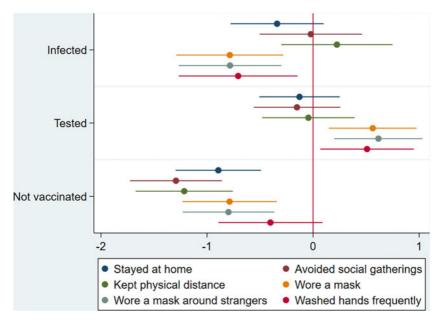
Finally, Columns 7–9 in Table 2 present the Tobit results and Figure 3 presents the OLS estimates for moral emotions and vaccine uptake intent (RQ1c). Positive moral emotions were strongly associated with increase in willingness to take the vaccine in all samples, in both the OLS and Tobit models. A large part of this is driven by

gratitude towards those who have been vaccinated ( $B_{\text{full}} = 0.28$ ,  $B_{\text{unvaccinated}} = 0.48$ ; both p < 0.01). There are smaller positive coefficients for compassion towards others who have been vaccinated ( $B_{\text{full}} = 0.09$ ,  $B_{\text{vaccinated}} = 0.15$ , p < 0.05) and pride associated with getting vaccinated ( $B_{\text{full}} = 0.11$ , p < 0.05). Table 2 coefficients suggest that the association of compassion and pride is driven by the vaccinated sample, whereas the result on gratitude is driven by the unvaccinated sample. In terms of the composite variable of positive moral emotions, a unit increase in the score was associated with a 0.12, 0.13 and 0.08 unit increase in the willingness to get vaccinated in the full, unvaccinated and vaccinated samples. In the Tobit model, in terms of moral emotions, contempt towards those who did not take the vaccine is no longer statistically significant in the unvaccinated sample, instead, anger towards those who did not take the vaccine is now positively associated with willingness to take the vaccine  $(B_{\text{unvaccinated}} = 0.192, p < 0.05)$ . The composite variable for negative moral emotions were also significantly associated with greater willingness to take the vaccine  $(B_{\text{full}})$ = 0.022,  $B_{\text{vaccinated}}$  = 0.02, p < 0.01), but not in the unvaccinated sample. However, in the full sample (as well as the unvaccinated sample in the OLS results), greater contempt towards those not vaccinated was positively associated with vaccine uptake intent ( $B_{\text{full}} = 0.12$ ,  $B_{\text{unvaccinated}} = 0.193$ , p < 0.05). No other statistically significant results were obtained for negative moral emotions.

In terms of RQ2, the results suggest that not being vaccinated is negatively associated with engaging in PHBs. Figure 4 presents the coefficient plots, separately for each preventive behaviour. Except for regular handwashing, not being vaccinated (relative to those vaccinated with at least one dose) has a negative coefficient on all PHBs. The largest negative coefficient was observed for avoiding social gatherings (B = -1.29, p < 0.01), followed by the coefficient for maintaining physical distance (B = -1.21, p < 0.01). There are similar negative associations between not being vaccinated and staying at home (B = -0.89, p < 0.01), mask-wearing when outdoors (B =-0.79, p < 0.01) and wearing a mask when interacting with strangers (B = -0.8, p < 0.01). In each model, having been previously infected with COVID-19 was also negatively associated with engaging in preventive behaviours recently ( $B_{woremask} = -0.78$ ;  $B_{maskstranger} = -0.78$ , both p < 0.01;  $B_{washedhands} = -0.71$ , p < 0.05). In contrast, having been tested for COVID-19 infection was positively associated with engaging in these same preventive behaviours ( $B_{woremask} = 0.56$ ;  $B_{maskstranger} = 0.61$ , both p < 0.01), and to a lesser extent, frequent handwashing (B = 0.51, p < 0.05).

In supplementary analysis (Supplementary Appendix C), the full sample analysis was run separately for males and females to identify if there were any gender differences.<sup>4</sup> For RQs 1a, 1b and 1c, the positive association between two preventive behaviours (avoiding social gatherings and mask-wearing) was statistically significant only in the male sample ( $B_{avoidsocgathering} = 0.211$ , p < 0.01;  $B_{mask} = 0.162$ , p < 0.05), whereas other behaviours were consistent with full sample results reported above. Furthermore, the results on trust were also driven by the male sample, with trust in family members positive and significant for men but not women. Note that

<sup>&</sup>lt;sup>4</sup>We also checked if the language of the survey had any significant association with willingness to take the vaccine by including it as an explanatory variable in all regressions for the pooled sample. We found no significant effect of the survey language on willingness to take the vaccine.





*Note*: Plot depicts point estimates of coefficients and 95% confidence intervals from six ordinary least squares regressions of preventive behaviours on vaccination status. Each regression specification contains additional covariates on age (in years), sex, occupation, educational qualification, income group, caste grouping, religion, whether previously infected, whether previously tested, natural log of daily vaccinations per million persons and natural log of new cases per million persons on the day of survey response.

there were no major differences in significance in terms of the hierarchical and horizontal role models between men and women.<sup>5</sup> Interestingly, the positive association between trust in scientists and the medical community in the full sample was stronger among women in our sample, as the coefficients were not statistically significant for men (although the results for trust in hospitals was driven by men). The genderdisaggregated results on moral emotions and their associations with vaccine uptake intent suggest that the positive emotions (compassion and pride), as well as the negative emotion of disgust, were significantly associated with vaccine uptake intent but only for men in the full sample. Indeed, the result on combined moral emotions indicates that the significant association between negative moral emotions and vaccine uptake intent in the full sample is driven by men. For RQ2, there appears to be minor differences in coefficients between men and women, with the exception of previous COVID-19 infection being associated with men less likely to stay at home and

<sup>&</sup>lt;sup>5</sup>It is also possible to introduce interaction terms on various explanatory variables with gender to examine gender differences. However, given the high number of covariates already in the regression models, introducing an interaction term may lead to loss of degrees of freedom. Furthermore, running the estimations side-by-side for men and women separately allows us to comment on the heterogeneity of the associations between key variables and willingness to take the vaccine along the gender dimension. This is important since at the baseline, women are slightly more willing to get vaccinated in our sample (*t*-statistic = -2.6, p = 0.009). Note that this gender difference may not be generalizable.

women more likely to stay at home. The remainder of the results consistent with the full sample appear to be stronger in the male sample than in the female sample.

#### Discussion

The purpose of the present study is to examine the determinants of willingness to get vaccinated in India, as well as to examine changes in PHBs as a function of vaccination status. Results indicate that past PHBs like staying at home, mask-wearing around strangers and moral emotions are robustly associated with the willingness to take a COVID-19 vaccine, in both vaccinated (at least one dose) and unvaccinated samples. Results also show that those who were not vaccinated are less likely to adhere to other PHBs, such as wearing a mask; COVID-19 infection status is associated with similar lower adherence to PHBs but having been tested is related to more frequent engagement in behaviours like handwashing.

Getting vaccinated is the epitome of engaging in preventive health behaviour against COVID-19. Thus, individuals who received at least one dose, as well as those who were unvaccinated, are more willing to take a COVID-19 vaccine if they had also stayed at home and worn masks when interacting with strangers in the past month. Past research has similarly found grouping of engagement in PHBs, including willingness to protect oneself and others by taking a COVID-19 vaccine (Latkin *et al.*, 2021). Notably, among those who were vaccinated (at least one dose), avoiding social gatherings is not significantly associated with vaccine uptake intent, suggesting some substitution among PHBs but not others (as mask-wearing was significantly associated with vaccine uptake intent). This is similar to earlier work that links vaccination choices with mask-wearing in the Indian context (Tagat *et al.*, 2022).

This is one of the first studies to examine the impact of role models on vaccine uptake intent. Given that vaccination against COVID-19 is a global public health concern, and that role models have been shown to increase vaccine coverage (Vet et al., 2011), this was an important variable in the current study. Findings indicate that the more participants relied on role models to have taken the vaccine, the less willing they were to get vaccinated themselves; this is true for both horizontal (e.g. co-workers) and hierarchical (e.g. doctors) role models. It is also true in both vaccinated (at least one dose) and unvaccinated samples. In other words, vaccine-hesitant individuals need more social proof that others have been vaccinated for them to be willing to get vaccinated themselves. This can be juxtaposed with recent work that shows greater vaccine hesitancy among supporters of former American President, Donald Trump, given his anti-vaccine stance (Hornsey et al., 2020). Highlighting the numbers of frontline workers and public health officials along with social norm metrics of local vaccinated populations may be an effective communication strategy to persuade those who are on the fence about getting vaccinated (Santos et al., 2021). Similarly, OLS results indicate that interpersonal trust in neighbours matters the most for the willingness to get vaccinated among those who had not yet been vaccinated. Results from the Tobit specification suggest that the results on trust in neighbours and family contributing positively to vaccine uptake intent are driven by the unvaccinated sample. On the other hand, trust in hierarchical institutions like

hospitals and scientists contribute to a higher willingness to get vaccinated; however, this result holds only in the full sample, indicating that public health messaging from these channels may not enhance uptake intent among any particular group. Both sets of results on role models and trust indicate the necessity of focusing on hyperlocal communities and norms when framing effective health messaging for vaccine uptake in India, which has been suggested elsewhere (Wrigley-Field *et al.*, 2021).

Furthermore, moral emotions, both positive and negative, are robust predictors of the willingness to get vaccinated (see also Ticku *et al.*, 2021). Within the broader social context, moral emotions related to vaccine uptake establish a moral norm that is expected to be followed by oneself and imposed on others. In the event that others do not adhere to this norm, moral emotions aid in sanctioning transgressions, thereby establishing the normative behaviour of getting vaccinated. High gratitude (in the unvaccinated sample) and compassion towards others (in the vaccinated sample), but high contempt towards others (in the unvaccinated sample) who did not get vaccinated predict vaccine uptake intent. These findings can be applied in health communication campaigns to establish sociomoral norms, especially highlighting how others may view one who chooses/does not choose to get vaccinated (with gratitude or contempt).

Moreover, PHBs are found to be an interesting behavioural marker that differentiated those who were infected, tested, or unvaccinated. This is in line with Kreps et al. (2021), who used a sample from the United States and found that vaccinated individuals were more likely to support continued mask-wearing post-vaccination. Those not yet vaccinated are also less likely to engage in several preventive behaviours, thereby providing further evidence for clustering of vaccine uptake intent with engaging or not engaging in behaviours that could protect against COVID-19. Although the analysis does not control for the date of vaccination, being vaccinated at the time of the survey is associated with greater willingness to take part in PHBs such as mask-wearing and social distancing. This is seemingly at odds with any risk-compensating behaviour suggested in the medical literature (e.g. Trogen & Caplan, 2021). Being tested is associated with greater tendencies to engage in PHBs, both being markers of increased threat perception translating into behaviour. This is in contrast with findings from Thunström et al. (2021), who suggest a negative relationship between maintaining social distancing and testing in the United States. However, it is unclear the specific time period at which this data were collected and may predate widespread testing facilities and vaccination availability. Last, having been infected with COVID-19 was associated with lower likelihood of partaking in preventive behaviours, a marker of lower disease threat perception.

In sum, the current study examines behavioural factors associated with COVID-19 vaccine uptake intent in India, where only 67% of the population is fully vaccinated. In the subsample yet to be vaccinated, engagement in preventive behaviours such as mask-wearing and avoiding social gatherings is positively associated with greater vaccine uptake intent. Requiring more immediate role models to be vaccinated is associated with a lower willingness to take the vaccine, but positive moral emotions such as gratitude towards those who are vaccinated are strongly associated with greater vaccine uptake intent. These results point towards potential health communication strategies for boosting vaccine uptake in the Indian context. For example, governments

could use social proof of thanking those who have been fully vaccinated in targeted campaigns aimed at districts or jurisdictions where vaccine uptake remains low. In other contexts, Krpan *et al.* (2021) point out how responses to providing information could be heterogeneous along lines of prevalence of existing PHBs. Although data on vaccination rates are publicly available, leveraging these to inform well-designed behavioural interventions is key to driving down vaccine hesitancy and achieving universal adult vaccination against COVID-19 in India.

Author contribution. The authors are grateful to Shekar Menon, Priya Nanda, and Siddharta Swarup for inputs during survey design. The authors also thank CORE Net India Network for assistance with survey dissemination. We are grateful to the editor, Adam Oliver, and two anonymous referees for many helpful comments.

**Competing interest.** The authors declare that there are no potential conflicts of interest with respect to the research, authorship and/or publication of this article.

**Supplementary material.** To view supplementary material for this article, please visit https://doi.org/10.1017/bpp.2023.12.

#### References

- Al-Sanafi, M. and M. Sallam (2021), 'Psychological determinants of COVID-19 vaccine acceptance among healthcare workers in Kuwait: a cross-sectional study using the 5c and vaccine conspiracy beliefs scales', *Vaccines*, **9**: 7.
- Bansal, P., A. Raj, D. M. Shukla and N. Sunder (2021), Preferences for COVID-19 vaccine: evidence from India. arXiv preprint arXiv:2108.07807, 1–8.
- Biswas, N., T. Mustapha, J. Khubchandani and J. H. Price (2021), 'The nature and extent of COVID-19 vaccination hesitancy in healthcare workers', *Journal of Community Health*, **46**(6): 1244–1251.
- Boruchowicz, C., F. Lopez Boo, B. Roseth and L. Tejerina (2021), 'Default options: a powerful behavioral tool to increase COVID-19 contact tracing app acceptance in Latin America?' *Behavioural Public Policy*, 1–17.
- Brown, K. F., J. S. Kroll, M. J. Hudson, M. Ramsay, J. Green, S. J. Long, C. A. Vincent, G. Fraser and N. Sevdalis (2010), 'Factors underlying parental decisions about combination childhood vaccinations including MMR: a systematic review', *Vaccine*, 28(26): 4235–4248.
- Chowdhury, S.R., A. Motheram and S. Pramanik (2021), COVID-19 vaccine hesitancy: trends across states, over time. Retrieved from: https://www.ideasforindia.in/topics/human-development/covid-19-vaccine-hesitancy-trends-across-states-over-time.html [accessed 14 October 2021].
- Danabal, K. G. M., S. S. Magesh, S. Saravanan and V. Gopichandran (2021), 'Attitude towards COVID 19 vaccines and vaccine hesitancy in urban and rural communities in Tamil Nadu, India a community based survey', BMC Health Services Research, 21(1): 1–10.
- Dash, R., A. Agrawal, V. Nagvekar, J. Lele, A. Di Pasquale, S. Kolhapure and R. Parikh (2020), 'Towards adult vaccination in India: a narrative literature review', *Human Vaccines and Immunotherapeutics*, 16(4): 991–1001.
- Fetzer, T., M. Witte, L. Hensel, J. Jachimowicz, J. Haushofer, A. Ivchenko, S. Caria, E. Reutskaja, C. P. Roth, S. Fiorin, M. Gómez, G. Kraft-Todd, F. M. Götz and E. Yoeli (2020), Global behaviors and perceptions at the onset of the COVID-19 pandemic. Working Paper Series 27082. Available at: https://doi.org/10. 3386/w27082.
- Graham, J., J. Haidt, S. Koleva, M. Motyl, R. Iyer, S. P. Wojcik and P. H. Ditto (2013), 'Moral foundations theory: The pragmatic validity of moral pluralism', *Advances in Experimental Social Psychology*, 47: 55–130.
- Haidt, J. (2003), 'The Moral Emotions', in R. J. Davidson, K. R. Scherer, and H. H. Goldsmith (eds), Handbook of Affective Sciences [Online], Oxford: Oxford University Press, 852–870.
- Herzog, R., M. J. Álvarez-Pasquin, C. Díaz, J. L. Del Barrio, J. M. Estrada and Á Gil (2013), 'Are healthcare workers intentions to vaccinate related to their knowledge, beliefs and attitudes? A systematic review', *BMC Public Health*, 13, 154. https://doi.org/10.1186/1471-2458-13-154.

- Hornsey, M. J., M. Finlayson, G. Chatwood and C. T. Begeny (2020), 'Donald Trump and vaccination: the effect of political identity, conspiracist ideation and presidential tweets on vaccine hesitancy', *Journal of Experimental Social Psychology*, 88(May 2020): 103947.
- Jain, J., S. Saurabh, P. Kumar, M. K. Verma, A. D. Goel, M. K. Gupta, P. Bhardwaj and P. R. Raghav (2021), 'COVID-19 vaccine hesitancy among medical students in India', *Epidemiology and Infection*, 149(3): e132.
- Kanabar, K. and N. Bhatt (2021), 'Communication interventions to address COVID-19 vaccine hesitancy in India', *Media Asia*, **48**(4): 330–337.
- Kanozia, R. and R. Arya (2021), "Fake news", religion, and COVID-19 vaccine hesitancy in India, Pakistan, and Bangladesh', Media Asia, 48(4): 313–321.
- Kapoor, H. and A. Tagat (2022), 'Worry much? Preventive health behaviours related to worry across countries amid COVID-19', Journal of Health Psychology, 27(5): 1125–1136.
- Kreps, S. E., J. L. Goldfarb, J. S. Brownstein and D. L. Kriner (2021), 'The relationship between US adults misconceptions about COVID-19 vaccines and vaccination preferences', *Vaccines*, 9(8): 901.
- Krpan, D., F. Makki, N. Saleh, S. I. Brink and H. V. Klauznicer (2021), 'When behavioural science can make a difference in times of COVID-19', *Behavioural Public Policy*, 5(2): 153–179.
- Latkin, C. A., L. Dayton, G. Yi, B. Colon and X. Kong (2021), 'Mask usage, social distancing, racial, and gender correlates of COVID-19 vaccine intentions among adults in the US', *PLoS ONE*, **16**(2): 1–11.
- López-Pérez, B., Y. Hanoch and M. Gummerum (2022), 'Coronashaming: Interpersonal affect worsening in contexts of COVID-19 rule violations', *Cognition and Emotion*, **36**(1): 106–119.
- Lunn, P. D., C. A. Belton, C. Lavin, F. P. McGowan, S. Timmons and D. A. Robertson (2020), 'Using behavioral science to help fight the coronavirus', *Journal of Behavioral Public Administration*, **3**(1).
- Madhivanan, P., K. Krupp, M. N. Yashodha, L. Marlow, J. D. Klausner and A. L. Reingold (2009), 'Attitudes toward HPV vaccination among parents of adolescent girls in Mysore, India', *Vaccine*, 27(38): 5203–5208.
- Mandal, S., T. Bhatnagar, N. Arinaminpathy, A. Agarwal, A. Chowdhury, M. Murhekar, R. Gangakhedkar and S. Sarkar (2020), 'Prudent public health intervention strategies to control the coronavirus disease 2019 transmission in India: a mathematical model-based approach', *Indian Journal of Medical Research*, 76(11): 1532–9.
- Menon, S. (2021). India COVID: what are the claims around the 'free vaccine' policy? Retrieved from: https://www.bbc.com/news/57400891 [2 February 2023].
- Pandey, A., P. Sah, S. M. Moghadas, S. Mandal, S. Banerjee, P. J. Hotez and A. Galvani (2021), 'Challenges facing COVID-19 vaccination in India: lessons from the initial vaccine rollout', *Journal of Global Health*, 11: 1–5.
- Parente, D. J., A. Ojo, T. Gurley, J. W. Le Master, M. Meyer, D. M. Wild and R. A. Mustafa (2021), 'Acceptance of COVID-19 vaccination among health system personnel', *Journal of the American Board of Family Medicine*, 34(3): 498–522.
- Puthillam, A. and H. Kapoor (2021), They caused the pandemic! The mediating role of conspiratorial blame on the relationship between political ideology and risk perception, in *Paper presented as a part* of the symposium "The psychological underpinnings of believing and communicating COVID-19 conspiracies" at the 2021 Annual Scientific Meeting of the International Society of Political Psychology. 2021
- Rao, A. (2021). Coronavirus: India's journey to 1 billion COVID-19 shots see timeline. Retrieved from: https://www.ndtv.com/india-news/coronavirus-indias-journey-to-1-billion-covid-19-shots-see-timeline-2582719 [2 February 2023].
- Rashid, S., S. Labani and B. C. Das (2016), 'Knowledge, awareness and attitude on HPV, HPV vaccine and cervical cancer among the college students in India', *PLoS ONE*, **11**(11): 1–11.
- Reips, U.-D. (2002), 'Standards for internet-based experimenting', Experimental Psychology, 49(4): 243-256.
- Ritchie, H., E. Mathieu, L. Rodés-Guirao, C. Appel, C. Giattino, E. Ortiz-Ospina, J. Hasell, B. Macdonald, D. Beltekian and M. Roser (2020), *Coronavirus Pandemic (COVID-19)*. Retrieved from: https://ourworldindata.org/coronavirus [accessed 13 April 2020].
- Roy, D., S. Tripathy, S. K. Kar, N. Sharma, S. K. Verma and V. Kaushal (2020), 'Study of knowledge, attitude, anxiety and perceived mental healthcare need in Indian population during COVID-19 pandemic', *Asian Journal of Psychiatry*, 51(June 2020): 102083.
- Santos, H. C., A. Goren, C. F. Chabris and M. N. Meyer (2021), 'Effect of targeted behavioral science messages on COVID-19 vaccination registration among employees of a large health system', JAMA Network Open, 4(7): e2118702.

- Shook, N. J., B. Sevi, J. Lee, B. Oosterhoff and H. N. Fitzgerald (2020), 'Disease avoidance in the time of COVID-19: the behavioral immune system is associated with concern and preventative health behaviors Shinya Tsuzuki (ed.)', *PLoS ONE*, 15(8): e0238015.
- Tagat, A., H. Kapoor, V. Arora, S. Chakravarty, S. Mukherjee and S. Roy (2022), 'Double jab: survey evidence on vaccine hesitancy, beliefs, and attitudes in India. *Health Communication*, 1–12. Advance online publication.
- Tangney, J. P., J. Stuewig and D. J. Mashek (2007), 'Moral emotions and moral behavior', *Annual Review of Psychology*, **58**(1): 345–372.
- Thunström, L., M. Ashworth, J. F. Shogren, S. Newbold and D. Finnoff (2021), 'Testing for COVID-19: willful ignorance or selfless behavior?' *Behavioural Public Policy*, 5(2): 135–152.
- Ticku, A., A. Puthillam and H. Kapoor (2021), How risky is it to not wear a mask? Moral emotions increase risk perception and public health behaviours during the Coronavirus epidemic. [Flash talk paper presentation], in 2021 Association for Psychological Science Virtual Convention. Virtual. [Online]. 2021.
- Trogen, B. and A. Caplan (2021), 'Risk compensation and COVID-19 vaccines', Annals of Internal Medicine, 174(6): 858–859.
- Umakanthan, S., S. Patil, N. Subramaniam and R. Sharma (2021), 'COVID-19 vaccine hesitancy and resistance in India explored through a population-based longitudinal survey', *Vaccines*, 9(10): 1–11.
- Vacondio, M., G. Priolo, S. Dickert and N. Bonini (2021), 'Worry, perceived threat and media communication as predictors of self-protective behaviors during the COVID-19 outbreak in Europe', *Frontiers in Psychology*, **12**: 577992.
- van Bavel, J. J., A. Cichocka, V. Capraro, H. Sjåstad, J. B. Nezlek, T. Pavlović, M. Alfano, M. J. Gelfand, F. Azevedo, M. D. Birtel, A. Cislak, P. L. Lockwood, R. M. Ross, K. Abts, E. Agadullina, J. J. B. Aruta, S. N. Besharati, A. Bor, B. L. Choma, *et al.* (2022), 'National identity predicts public health support during a global pandemic', *Nature Communications*, 13(1): 517.
- Vet, R., J. B. F. de Wit and E. Das (2011), 'The efficacy of social role models to increase motivation to obtain vaccination against hepatitis B among men who have sex with men', *Health Education Research*, 26(2): 192–200.
- Wrigley-Field, E., M. V. Kiang, A. R. Riley, M. Barbieri, Y. H. Chen, K. A. Duchowny, E. C. Matthay, D. Van Riper, K. Jegathesan, K. Bibbins-Domingo and J. Leider (2021), 'Geographically targeted COVID-19 vaccination is more equitable and averts more deaths than age-based thresholds alone', *Science Advances*, 7(40): eabj2099.

Cite this article: Tagat A, Kapoor H (2023). We're very grateful: moral emotions, role models, and trust predict vaccine uptake intent in India. *Behavioural Public Policy* 7, 679–700. https://doi.org/10.1017/bpp.2023.12