ANNUAL VARIATIONS OF THE ¹⁴C CONTENT OF SOIL CO,

HELMUT DÖRR and K O MÜNNICH

Institut für Umweltphysik, University of Heidelberg Im Neuenheimer Feld 366, D-6900 Heidelberg, FRG

ABSTRACT. A 6-year and a 2-year record of ¹⁴C measurements of soil CO₂ in two soils are presented and discussed. The annual ¹⁴C variation of soil CO₂ is controlled by the seasonally varying contribution of root respiration and of microbial decomposition of organic matter producing soil CO₂. The Δ^{14} C soil CO₂ difference between summer and winter is ca 50% in a soil where turnover of organic matter is fast ($\tau = 2.5a$) and ca 100% in a soil of slow turnover ($\tau = 60a$). A simple model describing the movement and turnover of organic matter is derived, giving the depth distributions of organic carbon and of ¹⁴C. The model needs a subdivision of the carbon reservoir into at least two reservoirs with residence times of $\tau_1 = 1a$ and $\tau_2 = 100a$, respectively, and with a vertical transfer velocity in the order of 0.6mm/a.

INTRODUCTION

Soil CO_2 is produced by decomposition of organic matter and by root respiration. Along a concentration gradient soil CO_2 diffuses into the atmosphere. The CO_2 flux at the soil surface is called soil respiration. Depending on the residence time of organic material in the soil and on the relative contribution of root respiration to the total CO_2 production, the ¹⁴C content of soil CO_2 will be more or less different from the atmospheric ¹⁴C concentration. While root respiration CO_2 can be assumed to be nearly identical with the atmospheric ¹⁴C level, the ¹⁴C content of decompositional CO_2 may, depending on the carbon residence time in the soil, be depleted by radioactive decay or even enriched by the contribution of "bomb ¹⁴C". Moreover, the ¹⁴C content of soil CO_2 is an important parameter in modeling variations of atmospheric ¹⁴C content as well as for determining the initial value for ¹⁴C groundwater dating.

EXPERIMENTAL METHODS

Sampling

Soil respiration CO_2 samples are collected by Lundegardh's inverted cup method using 300ml 4N sodium hydroxide solution (Dörr & Münnich, 1980). Quantitative absorption is controlled by measuring the CO_2 concentration under the inverted cup at the end of each sampling period. Even at times of high respiration rates, the CO_2 concentration under the inverted cup did not exceed 250ppm to 350ppm. This "near atmospheric" concentration level ensures that the absorption of CO_2 in the sodium hydroxide solution is sufficiently rapid, and that CO_2 loss around the rim of the cup does not occur. A substantial gain of atmospheric CO_2 is prevented by pressing the rim ca 5 to 10cm deep into the soil.

Soil cores are taken in metal cylinders 20cm long. The samples are subdivided and "cleaned" from living roots in the laboratory.

All ¹⁴C samples were processed and measured in this institute's ¹⁴C laboratory.

339

Sites

The samples were taken in the Rhine Valley, ca 15km south of Heidelberg. The two sampling sites are in an uncultivated area with grass cover on a loamy soil (NU) and in a beech/spruce forest with a sandy soil (SA).

RESULTS AND DISCUSSION

Organic Matter Decomposition

Figure 1 shows the annual variation of the ¹⁴C content of respiration CO₂ from a grass-covered and forested area. The straight lines indicate the

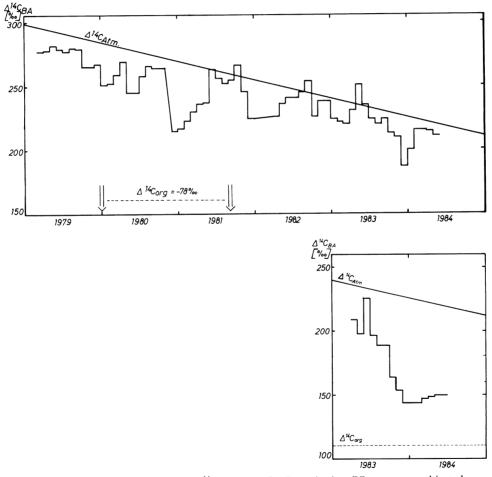


Fig 1. Annual variation of the ¹⁴C content of soil respiration CO_2 on an uncultivated grass-covered area (upper curve, NU) and in a beech/spruce forest (righthand curve, SA). The straight lines indicate the atmospheric ¹⁴C level, the dotted line represents the mean ¹⁴C content of soil organic matter.

summer mean value of atmospheric ¹⁴C concentration (Levin et al, 1985). The notion of depletion of atmospheric CO₂ in winter by fossil fuel burning can be dismissed, since plant assimilation occurs in spring and summer only. The data show that in summer at high respiration rates, ¹⁴C soil CO₂ nearly reaches the atmospheric level while in winter soil CO₂ is depleted in Δ^{14} C. This depletion results from a decreasing influence of root respiration in winter and a relatively increasing contribution of microbial decomposition of soil organic matter. The difference in Δ^{14} C between summer and winter is ca 50% at NU and ca 100% at SA. Further, we find a higher respiration rate (j = 6.6 mmol/(m²h)) and a lower standing crop of soil organic matter (I = 2.2kg/m²) at the grass-covered area at NU if compared to the forested area SA ($j = 4.2 \text{mmol}/(\text{m}^2\text{h})$; I = 16kg/m^2). A small difference in Δ^{14} C between summer and winter means a larger fraction of root respiration and fast decomposition, and thus, a lower accumulation rate of soil organic matter. As the ¹⁴C content of soil CO₂ comes closer to the atmospheric level, the remaining organic material is more depleted in ¹⁴C $(\Delta^{14}C_{NU,org} = -78\%_{0}; \Delta^{14}C_{SA,org} = \bar{1}10\%_{0}).$

With the simplified assumption that soil CO_2 is primarily produced by fast decomposition of organic material and by root respiration both with practically no difference in ¹⁴C from atmospheric CO_2 , and by decomposition of a long-living soil organic matter component. The relative contribution of these two reservoirs to the total soil respiration flux can be calculated with a two-component mixing model following the equation

$${}^{14}C_{sr} = {}^{14}C_{atm}C_1 + {}^{14}C_{org}C_2$$

with

 ${}^{14}C_{sr}$: ${}^{14}C$ content of soil respiration CO_2 ${}^{14}C_{atm}$: ${}^{14}C$ content of atmospheric CO_2 ${}^{14}C_{org}$: ${}^{14}C$ content of soil organic matter C_1 , C_2 : relative contribution of fast and slow components, $C_1 + C_2 = 1$.

At the sampling station NU the contribution of the slow carbon reservoir ranges between 0 and 2% in summer and between 15 and 20% in winter, while at location SA the contribution of the slow reservoir is ca 25% in summer and 75% in winter. Figure 2 shows the annual cycle of the contribution of the slow and fast reservoir to the total soil respiration at site SA, calculated with $\Delta^{14}C_{org} = 110\%$, which is the weighted mean ¹⁴C content of soil organic matter. The relative fractions, C_1 and C_2 are multiplied with the measured monthly average CO₂ flux at the soil surface (Dörr, 1984) to obtain the *fluxes* of the fast and the slow carbon reservoir.

In June, July, and August 1983 soil respiration is reduced as a consequence of an extremely low soil moisture content (Dörr, 1985). Figure 2 shows that this moisture effect on soil respiration mainly influences the "slow reservoir". The yearly average soil respiration rate at this site is 4.2mmol/(m²h). On the yearly average the slow reservoir contributes 60% and the fast reservoir contributes 40% to the total CO₂ production. The

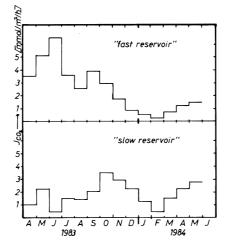


Fig 2. Annual cycle of the contribution of the "slow" and "fast" carbon reservoir to the total soil respiration at site SA. The curves are calculated with $\Delta^{14}C_{org} = 110\%$ and the contemporary atmospheric ¹⁴C level.

amplitude of the annual cycle of ¹⁴C content of total soil respiration CO_2 thus depends on the fraction and the ¹⁴C content of the slowly decomposing soil organic carbon reservoir.

Transport of Soil Organic Matter

To investigate the movement and turnover of soil organic matter a depth profile of the ¹⁴C content of soil organic matter was measured. Figure 3 shows the depth distribution of C_{org} and of $\Delta^{14}C_{org}$ in a forest soil at location SA. The decrease in $\Delta^{14}C$ from ca 300% in the first 2cm of the soil to ca -60% in 8cm depth indicates a young component (influenced by "bomb ¹⁴C") in the top layer and predominance of an older component (decreased by radioactive decay) in the lower part of the profile. The soil organic matter has a constant $\delta^{13}C$ value over the whole profile of $\delta^{13}C_{org} = -28.2 \pm 0.3\%$. This indicates a rather uniform decomposition process. Different animal and plant metabolism should lead to different isotopic fractionations in the remaining organic material (Schleser, 1981).

It is evident from Figure 3 that soil organic matter is not a well-mixed reservoir (no significant bioturbation by earthworms or soil fauna). Thus, the system is not fully characterized by just the total turnover time $\tau = I/j$ (Bolin & Rodhe, 1972) which is calculated from the total standing crop I = 16kg/m^2 and the annual carbon input $j = 250 \text{g/(m}^2 \text{ a})$. Rather, the carbon reservoir in the soil should be subdivided into two reservoirs at least, a fast and a slow one. If we simply assume, that the yearly litter fall itself consists of a more and of a less resistent component, this subdivision will be found in the soil organic material as well. From direct analysis of the yearly litter fall it is found that ca 60% may be attributed to the slow reservoir (leaf

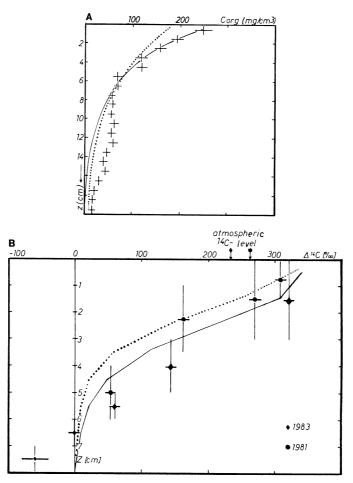


Fig 3A. Depth distribution of soil organic carbon at site SA. The plotted curves are calculated with H = 1cm, $\tau = 100a$, $j_0 = 150g/(m^2 a)$, and w = 0.4mm/a, w = 0.6mm/a (dotted), respectively.

Fig 3B. Depth distribution of Δ^{14} C in soil organic carbon at site SA from two soil cores sampled 1981 (circles) and 1983 (rhombic). The plotted curves are calculated with H = 1cm, $\tau = 100a, j_0 = 150$ g/(m² a), the contemporary atmospheric ¹⁴C content (since 1958) and w = 0.8mm/a, respectively, w = 0.6mm/a (dotted).

veins, branches) and ca 40% to the fast reservoir. Together with the results from the ¹⁴C measurements of respiration CO_2 it can be concluded that root respiration is only a small fraction of the total CO_2 production at this sampling site.

The contribution of root respiration to the fast carbon reservoir can be obtained from CO_2 concentration measurements in the soil air (Dörr, 1984). A steep gradient between 0 and 20cm depth indicates that the CO_2 production zone is localized primarily in the uppermost 20cm of the soil. Root respiration (tree roots reach a depth of 1 to 3m) obviously causes only a slight increase of the CO_2 concentration between 50cm and 350cm depth (see Fig 4). Calculation of the CO_2 source strength from concentration profiles gives only ca 1% contribution to the total CO_2 production from the deeper soil layers.

Thus, we subdivide the total annual carbon input to the soil into a $100g/(m^2 a)$ fast component and $150g/(m^2 a)$ slowly decomposable organic material.

With an assumed residence time of $\tau_1 = 1a$, the fast reservoir gives no contribution to the total standing crop $(I_1 = \tau_1 j_1 = 100g/m^2)$. The residence time τ_2 of the slow carbon reservoir can then be calculated from $\tau_2 = I_2/j_2$ with $I_2 = I = 16 \text{kg/m}^2$ and $j_2 = 150 \text{g/(m}^2 \text{ a})$ to be $\tau_2 = 100a$. Further information can be drawn from the penetration of "bomb ¹⁴C" in the soil and from the ¹⁴C depletion by radioactive decay of "natural" ¹⁴C. The movement of soil organic matter can be described by a chromatographic HETP model (Keulemans, 1959; Thoma *et al*, 1979) with the two parameters H (box height, describing statistical fluctuations in the downward movement) and w (transfer velocity), following the continuity equation

$$\operatorname{div} \mathbf{i} + \mathbf{Q} - \lambda \mathbf{c} = \mathrm{dc}/\mathrm{dt}$$

where j = wc is the flux density, Q the annual input at z = 0 and c the tracer concentration (either organic carbon or ¹⁴C concentration at each depth. With a transfer velocity between w = 0.4mm/a and w = 0.8mm/a, H = 1 cm and $\tau = 1/\lambda = 100a$ the depth distribution of C_{org} and ¹⁴C can satisfyingly be reproduced using the known annual carbon input and the contemporary ¹⁴C content of the atmosphere. The calculated profiles of C_{org} and Δ^{14} C are plotted in Figure 3. Comparison of model calculations and measured C_{org}

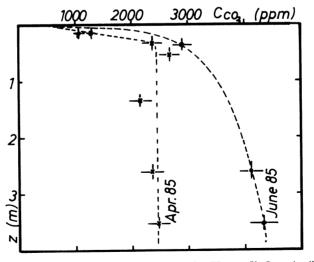


Fig 4. CO_2 concentration profiles in soil air at site SA. The profile from April 1985 shows a steep gradient between 0 and 20cm and constant concentrations at greater depth, while in June 1985, the steep gradient in the top layer is followed by a slight increase of CO_2 concentration up to 3.5m deep.

and ¹⁴C concentrations in greater depth indicates that a further, very slowly decomposing organic reservoir should be considered. At 7 to 8cm depth the ¹⁴C concentration is $\Delta^{14}C = -60 \pm 20\%$. Based on radioactive decay the turnover time of the very slow reservoir can be estimated from this value to be ca $\tau_3 = 500a$.

On this simplified basis the following model concept for the transport of organic matter in a sandy soil matrix without bioturbation can be constructed:

After deposition at the soil surface, the annual litter fall is reduced to small pieces by the action of micro-organisms and by weathering. At a given size the organic particles percolate with infiltration water into the soil. The downward movement, therefore, is combined with an aging of soil organic matter, because only sufficiently small and, thus, old particles can penetrate into deeper layers.

Note that we have approximated here the real soil organic reservoir by a set of only two reservoirs each "well mixed" (exponential), *ie*, described by a single time constant, and thus, the mean age of material stored in the reservoir is identical with the mean age (¹⁴C content) of the respiration CO_2 leaving it.

CONCLUSIONS

The data presented show that the annual variations of the ¹⁴C content of soil CO_2 depend on the fraction of root respiration and the turnover of soil organic matter. A high contribution of root respiration and fast turnover of organic material results in a "near atmospheric" ¹⁴C level of soil CO_2 . The ¹⁴C depletion of respiration CO_2 in winter depends on the amount and turnover of the slow decomposable carbon reservoir in the soil.

The atmospheric ¹⁴C level is not influenced by soil respiration in summer, while in winter a depletion of atmospheric ¹⁴C by burning of fossil fuel can partly be due to low soil respiration ¹⁴C. In the industrial area around Heidelberg, for example, minimum soil respiration in winter is ca 5%–10% of the CO₂ production from burning of fossil fuel. The total CO₂ input to the atmosphere (anthropogenic + soil respiration) will, thus, have a ¹⁴C content of ca 10pmC resulting from a mixture of 10% CO₂ with 110–120pmC and 90% with zero ¹⁴C content.

The initial ¹⁴C content used in groundwater dating also depends on the turnover of the slow carbon reservoir in the soil, because groundwater recharge occurs mainly in winter, when root respiration and fast decomposition of organic material is reduced.

References

- Bolin, B and Rodhe, H, 1972, A note on the concepts of age distribution and transit time in natural reservoirs: Tellus, v 25, no. 1, p 58–62.
- Dörr, H (ms), 1984, Die Untersuchung des Gas und Wasserhaushalts in der ungesättigten Bodenzone mit Hilfe von CO₂ und ²²²Rn Messungen: PhD dissert, Univ Heidelberg.
- Dörr, H and Münnich, K O, 1980, Carbon-14 and carbon-13 in soil CO₂, *in* Stuiver, M and Kra, R S, eds, Internatl ¹⁴C conf, 10th, Proc: Radiocarbon, v 22, no. 3, p 909–918.
 - ———— in press, Annual variation in soil respiration, in Conf on atmospheric CO₂: its sources, sinks, and global transport, Proc: Kandersteg, Switzerland.

345

- Keulemans, A 1 M, 1959, Gaschromatography: Weinheim, Verlag Chemie.
 Levin, I, Kromer, B, Schoch-Fischer, H, Bruns, M, Münnich, M, Vogel, J C and Münnich, K O, 1985, 25 years of tropospheric ¹⁴C observations in central Europe: Radiocarbon, v 27,
- 1985, 25 years of tropospheric Cobservations in central Europe: Radiocarbon, v 27, no. 1, p 1–19.
 Schleser, G H, 1981, The response of CO₂ evolution from soils to global temperature changes: Zeitschr Naturforsch, v 37a, p 2037/1–2037/5.
 Thoma, G, Esser, N, Sonntag, C, Weiss, W, Rudolph, J and Leveque, P, 1979, New technique of in-situ soil moisture sampling for environmental isotope analysis applied at Pilat Sand Dune near Bordeaux. HETP modeling of bomb tritium propagation in the unsaturated due to the durate the information of the same budgelong. Proc Naturated Science 20, 2016. and saturated zones, in Symposium on isotope hydrology, Proc: Vienna, IAEA, v 2, p 753.