THEORY OF GAMMA RAY BURSTERS

G.S.Bisnovatyi-Kogan Space Research Institute Acad. Sci. USSR, Moscow, Profsoyuznaja 84/32, USSR

ABSTRACT. Gamma ray bursters are interpreted as nuclear explosions under the surface of neutron stars. The exploafter transportation of the matter with nonsions occur equilibrium composition during starquakes in outer layers where the matter becomes unstable and explodes as a result of a developing chain reaction. In the nonequilibrium matter nuclear charge Z decreases with increasing density, contrary to the equilibrium composition. Formation of a shock wave and total energy output are calculated. Parameters of the mighty burst of 5 March 1979 are estimated.Formation of observed lines in different partions of the  $\gamma$  range and a possible nature of accompanying optical bursts are discussed with the proposed model as a basis.

## 1. INTRODUCTION

Soon after the discovery of gamma ray bursters [1] about ten very different theories have been proposed for their explanation 3. The discovery of a pulsar stage in the gamma ray burst of 5 March 1979 [3] was a strong support to the theory related to neutron stars [4,5]. Intensive investigations of gamma-ray bursters in late 70s-early 80s gave vast information about complex temporal and spectral behaviour of gamma-ray bursts, their statistical properties connected with the log N - log S diagram, exact localization on the sky, etc. [6-9]. Despite numerous attempts of optical identification no burster have ever been associated with any stationary optical source [7,8]. Neither radio nor X-ray sources have been found in the error boxes of several well-localized sources "). In this indicates that the neutron stars, responsible for gamma-ray

<sup>7</sup> The projection [7] of the 5 March 1979 burster on the edge of SNR N 49 in LMC seems accidental.

501

D. J. Helfand and J.-H. Huang (eds.), The Origin and Evolution of Neutron Stars, 501–519. © 1987 by the IAU.

bursts are single and very old with moderate  $(B \le 10^{10} \text{ Gs})$ magnetic fields. The model of bursts from such objects has been developed in [4,5, 10-14]. It is necessary in this model that a neutron star have a nonequilibrium layer of superheavy elements, stable at high densities and unstable at low ones. The transfer of the nonequilibrium matter to low densities must occur during starquakes which are often observed in young neutron stars (Crab and Vela pulsars) and may be very rare in old ones. This may explain almost total absence of recurrence in gamma bursters.

It is impossible now to explain with only one theoretical model all striking features of gamma-ray bursters. We try here to fit only the most important features: the energy supply, short rising time, including formation of Xlines, emission in hard and soft regions. We give quantitative estimations of this characteristics and several observational predictions. The construction of the model seems to be a hard job, but it could have been enormously harder if the connection with the neutron stars had not been firmly established.

# 2. FORMATION OF A NONEQUILIBRIUM LAYER AND ITS STRUCTURE

The dense matter may have an Equilibrium Composition only at high temperatures when all possible channels of reactions are open. The channels become shut during cooling so that strictly speaking, the equilibrium in the cold matter (minimum energy state) is impossible. The cold matter composition is always nonequilibrium and depends on the way it reaches the state with given  $\rho$  and (low) T.

way it reaches the state with given o and (low) T. Two extreme approaches have been considered: 1) contraction of the cold matter [10,15-18] which occurs during the accretion on a neutron star; 2) cooling of the matter at a given density, which occurs after the neutron star is formed.

The contraction of cold matter continues with A=const and decreasing Z up to the neutron drip line where the stripping energy of the neutron is  $Q_n = 0$ .

Further the contraction leads to cold evaporation of neutrons and decreasing both A and Z along the neutron drip line. Using nuclear parameters from [19] and beginning the compression from rom we obtain the nucleus

(A,Z) = (56,16) at  $\rho = 4,2\cdot 10^{11} \text{ g/cm}^3$  on the neutron drip line. Calculations [18] based on the nuclear matter theory from [20] give nuclei along the neutron drip line from (A,Z) = (56,16) at  $\rho = 5,01 \ 10^{11} \text{g/cm}^3$  up to (A,Z) = (32,9) at  $\rho = 1,41 \cdot 10^{12}$  g/cm<sup>3</sup>. As estimated in [18], further contration leads to fusion of the nuclei in picnonuclesr reactions.

Analytical estimations of parameters along the neutron drip line were made in [15,16] . The stripping energy of the proton  $Q_{\rm D}$ :

$$Q_p(A,Z) = (m_{A,Z-1} - m_{A,Z})C^2 + Q_n(A,Z-1) - (m_n - m_p)C^2$$
 (1)

is approximated along the neutron drip line by relation

$$Q_p = 33 - Z/7 \text{ Mev}, A = 4Z, Z \ge 6$$
 (2)

Using consition of beta-equilibrium

$$(m_{A,Z-1} - m_{A,Z}) c^2 = \mathcal{E}_{fe} + m_e c^2$$
 (3)

and expression for Fermi-energy  $\mathcal{E}_{fe}$ , we obtain from (1)-(3) the relation between Z and  $\varrho$  at  $Q_n = 0$ :

$$\begin{bmatrix} 1 + \left(\frac{Zg}{10^{6}A_{0}}\right)^{2/3} \end{bmatrix}^{\frac{1}{2}} = 1.96(33 - \frac{Z}{7}) + 2.54, A = 4Z$$
(4)

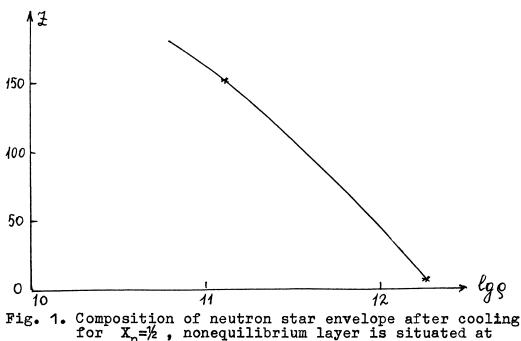
The compositions along the neutron drip line from (4) are: (A,Z) = (56,14) at  $\rho = 10^{12} \text{ g/cm}^3$  up to (A,Z) = (24,6) at  $\rho = 2.6 \cdot 10^{12} \text{ g/cm}^3$ . When cooling proceeds at a constant density much hig-

When cooling proceeds at a constant density much higher A and Z values may be reached [15,16]. They depend on the free-neutron concentration which may be found from the calculations of the kinetic of cooling. Such calculations have not been made, so we suppose that the mass concentration of neutrons is  $X_1 = \frac{1}{2}$ . The final composition along the neutron drip line, using (1)-(3), is [15,16]:

$$Z = 7 \left\{ 33 - 0.511 \left[ \left( \frac{\rho}{\mu_{\dot{\chi}}^{2} 10^{6}} \right)^{2/3} + 1 \right]^{\frac{1}{2}} + 1.293 \right\},$$
  
$$\mu_{\chi} = A/Z(1-X_{n}); A = 4Z$$
(5)

The curve Z(q) for  $X_n = \frac{1}{2}$  is presented in Fig.1. The value  $Q_{p,max}$  is reached for  $C_{24}$  when  $g = g_2 = 2.24 \cdot 10^{12} \text{g/cm}^3$ . At  $\rho = \rho_1 = 1.2 \cdot 10^{11} \text{ g/cm}^3$ , when Z = 150 we have  $Z^2/A = Z/4 = 37.5$  with the fission time  $T_f = 3 \cdot 10^7$  years. At densities  $\rho < \rho_1$  and  $\rho > g_2$  new

seed nuclei are formed and matter becomes almost equilibrium. How the nonequilibrium composition forms during cooling is schematically in shown the Fig. 2 from [16].



densities in between the asterisks

Note that the nonequilibrium pressure is  $\sim 1.5$  times higher than the equilibrium one at the same density. The total mass and energy stored in this layer are [16]:

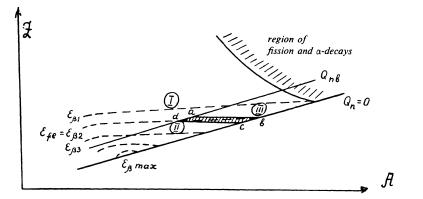


Fig. 2. Formation of non-equilibrium composition; photostripping of neutrons is impossible in region I, where  $Q_n > Q_{nb}$ ; in region II -  $Q_n < Q_{nb}$ ,  $\mathcal{E}_{fe} < \mathcal{E}_{\beta}$ , and in region III -  $Q_n < Q_{nb}$ ,  $\mathcal{E}_{fe} > \mathcal{E}_{\beta}$ . On the dash lines  $\mathcal{E}_{\beta} = Q_p - Q_n = \text{const}$ ,  $\mathcal{E}_{\beta 1} < \mathcal{E}_{\beta 2} < \mathcal{E}_{\beta \max}$ . Nuclei are situated within the shaded region abcd at given values of  $Q_{nb}(T)$  and  $\mathcal{E}_{fe}(\rho)$ 

$$m_{tot} \simeq 10^{29} \text{ g}$$
,  $E_{tot} \simeq 3.10^{47} \text{ ergs for } \eta = 3.10^{-3} \text{ c}^2$ .  
(6)

# 3. NUCLEAR EXPLOSION IN THE OUTER LAYERS OF THE NEUTRON STAR ENVELOPE

A very sharp increase of luminosity observed in the 5 March 1979 burst ( $\tau_r < 2.5 \cdot 10^{-4}$  s [21] ) is incompatible with

a thermonuclear explosion of the accreted material, where the rise times 0.2-1 s and the spectrum explain well the properties of much softer X-ray bursters identified with neutron stars in low-mass binary systems [22]. The nuclear fission beneath the surface of the neutron star leads to an explosion due to the chain reaction to formmation of the shoch wave and very sharp increase of luminosity in good accordance with observations.

a) Development of a chain reaction [13]

Let us suppose that during a starquake the matter from the layer at  $\rho_1 < \rho < \rho_2$  is transported to a lower-density re-

gion  $\rho \ll \rho_1$  with the depth  $d \ll 10^4$  cm<sup>4</sup>). We now assume for simplicity, that initially the matter consists of the kind of nuclei (A,Z) which are stable against fission and  $\alpha$ -decay, but not against  $\beta$ -decay at  $\rho \ll 10^{10} \text{g/cm}^3$ . The interaction of these nuclei with rapid neutrons lead to the formation of slow neutrons, so these nuclei act as a moderator material. This property of the nuclei (A,Z) follows from the fact that the nonequilibrium layer at  $\rho_1 < \rho < \rho_2$  is stable even in the presence of chance rapid neutrons. The nucleus (A,Z) takes part in two reactions:

$$(A,Z) \longrightarrow (A,Z+1) + e^{-} + \tilde{\gamma}, \qquad (7)$$

$$(A,Z) + n_{\underline{n}} \longrightarrow (A,Z)^{*} + n_{\underline{s}}, \qquad (7)$$

where  $n_r$  and  $n_s$  are rapid and slow neutrons. Nuclei (A,Z+1) are stable to the spontaneous fission and  $\prec$ -decay, but unstable to g-decay and the fission induced by rapid neutrons. So we have

$$(A, Z+1) \longrightarrow (A, Z+2) + e^{-} + \tilde{\gamma}, \qquad (8)$$
$$(A, Z+1) + n_{r} \longleftrightarrow (A_{1}Z_{1}) + (A_{2}Z_{2}) + (d+1)n_{r}.$$

The nucleus (A,Z+2) is unstable to  $\beta$  -decay and spontaneous fission and yields  $\gamma$  rapid neutrons in one fission:

$$(A, Z+2) \longrightarrow (A, Z+3) + e^{-} + \tilde{\gamma},$$

$$(A, Z+2) \longrightarrow (A_{3}, Z_{3}) + (A_{4}, Z_{4}) + \tilde{\gamma} n_{r}.$$

$$(9)$$

The picture of the development of explosion is as follows. When bulk of the matter consisting of nuclei, (A,Z) comes to a region with low density  $\rho \ll 10^{10}$  g/cm<sup>3</sup>, the  $\beta$ -

decay begins, its probability being  $W_{\rho}^{Z}$ . When a sufficient amount of nuclei (A,Z+1) is stored, the absorption of rapid neutrons by the moderator, characterized by the average cross-section multiplied by velocity  $\langle GV \rangle_{,}$  becomes less intense. The production of rapid neutrons in \*) This transportation does not need energy supply because the entropy of a neutron star is close to constant (zero) which mean that there exists neutral equilibrium to convective (exchange) motion.

the induced fission (8) of (A,Z+1) characterized by  $\langle GU \rangle_{2+1}$  and spontaneous fission (9) of (A,Z+2) which follows immediatly the S-decay of (A,Z+1) with probability  $W^{z+1}$ , prevails as compared with their absorption, a chain reaction develops and a nuclear exposion occurs. For approximate values [13]  $(V_n \simeq 3.10^9 \text{ cm s}^{-1} \text{ for } E_{n_n} \simeq$ 10 MeV):  $z_{1}^{2}$   $z_{2}^{3}$  -1  $z_{2}^{2}$  -1

the chain reaction begins when

$$\frac{\mathbf{X}_{Z+1}}{\mathbf{X}_{Z}} \simeq \frac{\langle G \mathcal{V} \rangle_{\mathcal{F}}}{\langle d \langle G \mathcal{V} \rangle_{\mathcal{F}+1}} \simeq 100$$
(11)

and concentration of rapid neutrons X, is

$$X_{r} = \frac{\gamma . W_{\beta}^{2+1}}{(\rho/m_{p}) < \langle 6V \rangle_{2+1}} \simeq 5.10^{-15} \text{ for } \rho = 10^{6} \text{ g} \cdot \text{cm}^{-3}$$
(12)

Chain reaction begins

$$\frac{\ln 100}{w_{\beta}^{Z}} \simeq 5.10^{-3} \text{ s}$$
(13)

after the starquake and develops practically instantly, so that

$$\mathcal{C}_{ch} \ll \widetilde{\ell}_{h} \simeq \frac{d}{V_{s}} \frac{10^{4}}{10^{10}} = 10^{-6} s$$
 (14)

The average energy output (essiciency) in the fission of superheavy nuclei may be estimated [15] as

=  $3.10^{-3}$  c<sup>2</sup> ergs/g . Instant heating leads to the formation of a shock wave which may initiate gamma ray hurst when it reaches the surface.

(10)

### b) Formation and output of the shock wave

Hydrodynamical calculations of the shock wave propagation in the neutron star envelope have been done in [14] in a spherically symmetric approximation. The system of equations in Lagrangian coordinates is:

$$\frac{\partial \mathbf{r}}{\partial t} = \mathbf{u}, \quad \frac{\partial \mathbf{r}}{\partial \mathbf{m}} = \frac{1}{4\pi \rho \mathbf{r}^2} ,$$

$$\frac{\partial \mathbf{u}}{\partial t} = -4 \mathfrak{I} \mathbf{r}^2 \frac{\partial \mathbf{p}}{\partial \mathbf{m}} - \frac{\mathbf{Gm}}{\mathbf{r}^2} , \qquad (15)$$

$$\frac{\partial \mathcal{E}}{\partial t} = -4 \mathfrak{I} \mathbf{p} \frac{\partial (\mathbf{ur}^2)}{\partial \mathbf{m}} + q(\mathbf{m}, t) - \mathbf{f}_y(\boldsymbol{\rho}, \tau) .$$

An approximate equation of state in the analytical form [23] has been used:

$$P = 3.09 \cdot 10^{12} \rho^{5/3} \frac{1+1.59 \cdot 10^{-3} \rho^{1/3}}{(1+3.18 \cdot 10^{-3} \rho^{1/3})^2} + \rho R T + \frac{aT^4}{3} \frac{dyn/cm^2}{2}, \qquad (16)$$

$$E = 4.635 \cdot 10^{12} \rho^{2/3} (1+3.18 \cdot 10^{-3} \rho^{1/3})^{-1} + \frac{3}{2} R T + \frac{3$$

$$+\frac{aT^4}{3}$$
 ergs/g

which is valid for  $p \leq 3.10^9$  g/cm<sup>3</sup>,  $\mathcal{R} = k_B / \mu m_p$  - gas constant,  $\mu = 1$ , a - energy density constant. The neutrino emission rate  $f_{3}(\rho,T)$  takes into account URCA processes and interpolates numerical calculations from [24]. Only the region with  $\rho < 3.10^9$  g/cm<sup>2</sup> has been consi-dered in calculations. The star is supposed to be initial-

ly cold and in static equilibrium:

$$u = 0, \quad \frac{\partial u}{\partial t} = 0, \quad T = 0 \quad \text{at } t = 0$$
 (17)

The explosion was characterized by the energy  $E_{tot}$ , which was produced very rapidly  $t_b \ll t$  in a spherical layer whose upper edge is at a depth h under the surface. The mass of this layer m and the depth of its bottom h are determined uniquely by the efficiency  $\eta$ :  $m_b = E_{tot} / \eta$ . So, in this layer

$$q(\mathbf{m}, \mathbf{t}) = \frac{\eta}{\mathbf{t}_{b}}, \quad 0 \leq \mathbf{t} \leq \mathbf{t}_{b},$$

$$= 0 \qquad \mathbf{t} > \mathbf{t}_{b}, \qquad (18)$$

with  $t_b \simeq 10^{-8}$  s. At  $t = t_b$  the temperature distribution is determined by using (16):

$$\frac{3}{2} R T_{b} + a T_{b}^{4} / \rho = \eta , \qquad (19)$$

Typical distributions of parameters at t=0 and t=tb are given in Fig. 3. The results of numerical calculations

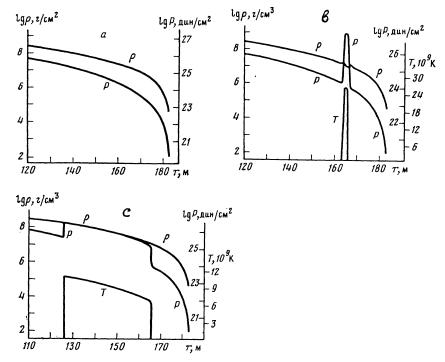


Fig. 3. Density, pressure and temperature distributions in the envelope of the neutron star with  $M=1M_{\odot}$ , R=10 km. The distance r is measured from the level  $\rho = 3 \cdot 10^9 \text{ g/cm}^2$ . a) t=0 with T=0, b)t=t<sub>b</sub>, variant 1 from table 1, c) t=t<sub>b</sub>, variant 6 from table 1.

are presented in Table 1 and Fig. 4. The surface temperature at the moment when the shock wave reaches the surface with optical depth  $\mathcal{T} = 1$  was estimated in [14], using

Table 1. Explosion parameters in the envelope of the neutron star with  $M = 1M_o$ , R = 10 km

N	η/c <sup>2</sup>	Etot ergs	h <sub>o</sub> -h meters	™ <sub>b</sub> /M <sub>o</sub>	M <sub>hyd</sub> /M <sub>e</sub> (% m <sub>b</sub> )	$\frac{u_{edge}}{u_p}$
1	0.3	10 <sup>43</sup>	18 <b>-</b> 20	1.86·10 <sup>-11</sup>	8 <b>.7</b> .10 <b>-</b> 13 (4.7)	> 1
2	0.03	10 <sup>43</sup>	18 <b>-</b> 30	1.86·10 <sup>-10</sup>	3.0.10 <sup>-14</sup> (0.016)	71
3	0.008	10 <sup>43</sup>	18-40	6 <b>.</b> 94 <b>-10<sup>-10</sup></b>	(	0.64
4	0.008	10 <sup>43</sup>	40 <b>-</b> 50	6 <b>.</b> 94 <b>.1</b> 0 <sup>-10</sup>	(≲ 10 <sup>-3</sup> )	0.86
5	0.003	10 <sup>42</sup>	<b>10-</b> 30	1.86·10 <sup>-10</sup>	( <i>≤</i> 10 <sup>−5</sup> )	0.34
6	0.003	10 <sup>43</sup>	18-58	1.86.10 <sup>-9</sup>	(≾ 10 <sup>−5</sup> )	0.34
7	0.003	10 <sup>43</sup>	68 <b>-</b> 76	1.86.10 <sup>-9</sup>	(≲10 <sup>−5</sup> )	0.61
8	0.003	10 <sup>44</sup>	20 <b>-</b> 174	1.86·10 <sup>-8</sup>	(≲10 <sup><b>-</b>5</sup> )	0.36

selfsimilar solution by the method, proposed in [5]

 $p \simeq k_{2}^{2} \rho h^{-0.6}$ ,  $\rho \simeq k_{1} h^{1.5}$ ,  $u = 0.7 k_{2} h^{-0.3}$ . (20)

Constants k<sub>2</sub> and k<sub>1</sub> are estimated from numerical calculations. <sup>2</sup>Applying<sup>1</sup> (20) at  $\tau = \int_{0}^{h} x \rho dh = 1$ , where numerical calculations failed, we obtain the surface temperature  $T_{s} = 150$  KeV for models in Table 1 with  $\eta =$ = 0.003. <sup>s</sup>This surface temperature leads to supercritical luminosity and strong mass loss. Supposing that the momentum of radiation is transformed into the momentum of matter running away with velocity close to parabolic one  $u_{p} = (2GM/R)^{\frac{1}{2}} \simeq 0.54$  c, we obtain for the total mass loss  $m_{out}$ :

$$\mathbf{m}_{\text{out}} \simeq \frac{\mathcal{A} \mathbf{E}_{tot}}{0.54c^2} \simeq 2 \cdot 10^{22} \mathcal{A} \left( \mathbf{E}_{tot} / 10^{43} \right) \quad \text{g} \quad (21)$$

where  $\alpha = 0.5-1$  is part of the energy emitted in the su-

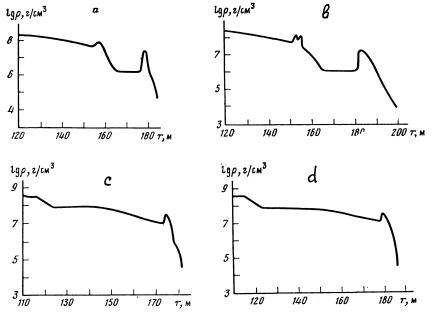


Fig. 4. Density distribution at different moments of the development of the explosion in the star with M=1M<sub>o</sub>, R=10 km. Variant 1 from table 1: a) t=20t<sub>b</sub>-

before the output of the shock wave to the surface; b)  $t=30t_{b} - after$  the output. Variant 6 from table 1: c)  $t = 130t_{b} - before$  the output; d)  $t=160t_{b}$ after the output

percritical regime. For  $\eta = 0.003 \text{ c}^2$  the part of the running-away matter is equal to ~ 0.007  $\measuredangle$  of the exploded one. Note that in real events the diameter of the bulk of exploding matter is equal about its depth h, so the numbers for energy in Table 1 should be multiplied by

$$\frac{h^2}{4 \, \mathrm{fr} \, \mathrm{R}^2} \simeq 10^9 \, / \, (4 \, \mathrm{fr} \, 10^{12}) \simeq 10^{-4} \tag{22}$$

for  $h = 3.10^{+}$  cm and R = 10 km. The amount of mass ejected by the supercritical wind from (21) is much larger than a hydrodynamical outburst  $m_{hyd}$  by the shoch wave in Table 1.

4. MODEL OF THE GAMMA RAY BURST 5 MARCH 1979  
The observed flux 
$$Q_{r} = 1.3 \cdot 10^{-3} \text{ ergs/cm}^2$$
 from this sour-

ce leads to the following total energy outputs for different assumed distances  $d_{LMC}$  and  $d_{Gal}$ :

$$q_{tot} = 4.5 \cdot 10^{44} \text{ ergs for } d_{LMC} = 55 \text{ kpc}$$
  
 $q_{tot} = 1.5 \cdot 10^{39} \text{ ergs for } d_{Gal} = 100 \text{ pc}$ .
(23)

on. The observed luminosity the pulsar stage is

$$L_{puls,LMC} = 3.6 \cdot 10^{42} \text{ ergs/s} \gg L_{edd} , \qquad (24)$$
$$L_{puls,Gal} = 1.2 \cdot 10^{37} \text{ ergs/s} < L_{edd} .$$

The rotational energy of the neutron star with the observed period p = 8.1 s is

$$E_{\rm rot} \lesssim \frac{1}{2} I_{\rm max} \Omega^2 \simeq 5 \cdot 10^{44} \text{ ergs} \simeq q_{\rm tot \ LMC} \quad . \tag{25}$$

Having in mind that not more than 0.02 E<sub>rot</sub> (energy of the crust) may be released during a starquake we may exclude the possibility of rotational energy supply in the case of LMC. The explosion of the nonequilibrium matter of such a scale seems to be also improbable. The observed behavior of the burst source on the pulsar stage is rather regular [3, 21] and cannot be related with strongly supercritical regime, where violent outbursts of matter and strong irregularities of luminosity must be expected. So we adopt the galactical origin of this burst .

The exist once of spectral features in this burst indicates that optical depth  $\mathcal{T} \leq 1$  during their formation. We suppose [4,10] that the spectrum of a  $\gamma$ -ray burst is a mixture of the emission of a hot spot on the surface of the neutron star and of an expanding cloud which becomes transparent to  $\gamma$ -radiation at  $t \geq t$ . Spectral features are forming at the t = t > t. For the cloud expanding with velocity  $V \simeq 0.5$  c and supposing we estimate cloud parameters as:

$$\mathcal{T}_{c} < 1 \text{ at } t = t_{o}$$

$$R_{c} \simeq V_{c} t_{o} \simeq 1.5 \cdot 10^{9} \left( \frac{t_{o}}{0.1c} \right) ,$$

$$\rho_{c} \simeq \frac{\mu_{e}^{m} p}{R_{c} \sigma_{e}} \mathcal{T}_{c} \simeq \frac{10^{-8}}{t_{0.1}} \mathcal{T}_{c} \quad \text{g/cm}^{3} , \qquad (25)$$

$$M_{c} = \frac{4\pi}{3} \rho_{c} R_{c}^{3} = 1.4 \cdot 10^{20} t_{0.1}^{2} \tau_{c}^{2} g_{,}$$
  
$$t_{0.1} = t_{o} / 0.1 \text{ sec}$$

Here we used  $G_e = 0.4 \,G_T \simeq 2.6 \cdot 10^{-25} \,\mathrm{cm}^2$  for  $E_r \simeq 0.6 \,\mathrm{MeV}$  and  $\mu_e = 2.3$ . If we suppose that nonthermal emission is generated in the expanding cloud with efficiency  $\frac{1}{4} \eta = \frac{1}{4} \cdot 3 \cdot 10^{-3}$ , then we obtain:

$$E_{\text{nonth}} = \frac{3.10^{-2}}{4} M_{c} c^{2} \simeq 10^{38} (t_{0.1})^{2} \gamma_{c} \text{ ergs} . (26)$$

The total energy of the burst is about two orders of magnitude larger and is equal to

$$E_{tot} \simeq 10^{40} t_{0.1}^2 \, \widehat{v}_c \quad \text{ergs} \tag{27}$$

For the integral flux on the Earth  $F_c \simeq 1.3.10^{-3} \text{ ergs/cm}^2$ , we estimate the distance as

$$d \simeq (E_{tot}/4\pi F_c)^{\frac{1}{2}} \simeq 8.10^{20} t_{0.1} \tau_{c_{cm}}^{\frac{1}{2}} \simeq 260 t_{0.1} \tau_{c_{pc}}^{\frac{1}{2}}$$
(28)

On the pulsar stage the spectum is well approximated by the radiation of optically thin plasma with  $T = 4 \cdot 10^8 K$ [3], so that the emission region should be represented by a corona on the surface of the neutron star. The existence of a corona may be connected with the mechanical flux from a convective layer in the stellar envelope developed after the explosion, and the magnetic field may be important for mechanical energy transformation into heat, like in the heating of the solar corona.

Let us estimate coronal parameters [11,12] . The density distribution in the isothermal corona is represented by a barometric formula

$$\mathbf{g} = \mathbf{g}_{0} e^{-(\mu m_{p}/kT)(GM/R_{ns}^{2})^{\mathbf{z}}} = \mathbf{g}_{0} e^{-(X/113)}$$
, (29)

The flux of free-free emission from the unit surface is

equal to

$$F_{cor} = \int_{o}^{\infty} 1.4 \cdot 10^{-27} z^2 \sqrt{T_c} n_e n_i dx \approx 8 \cdot 10^{-22} z n_{e_0}^2$$
(30)  
$$n_e = Z n_i \qquad \text{ergs/cm}^2 s .$$

The value of F must be less than a critical Eddington flux  ${\rm F}_{\rm Edd}$  , so or

$$F_{cor} = 8 \cdot 10^{-22} Zn_{eo}^{2} = \mathcal{E}F_{edd} = \mathcal{E} + \cdot 10^{24} \frac{\mu_{e} m_{p}}{G_{7}}, \quad (31)$$
  
  $\mathcal{E} < 1, \quad n_{eo} = 2 \cdot 8 \cdot 10^{22} \sqrt{\mathcal{E}}, \quad \mu_{e} = 2 \cdot 3.$ 

We take  $\mathcal{E} \leq 0.1$  so that when compton corrections to the spectrum are neglible [11]. On the pulsar stage the flux on the Earth  $l_e$  is equal to  $l_e \approx 10^{-5} \text{ ergs/cm}^2 \text{ s}$ . If <u>half</u> about the neutron star surface is heated, then for  $\mathcal{E} = 0.07$ ,  $\mu_e = 2.3$  we have from (31):

$$l_{e} = \frac{1}{2} \left(\frac{R_{ns}}{d}\right)^{2} F_{cor}, d = \left(\frac{F_{cor}}{2l_{e}}\right)^{\frac{1}{2}} R_{ns} =$$
  
= 2.6.10<sup>20</sup> cm = 85 pc . (32)

Comparing (32) with (28) and (27) we have

$$t_{0.1} \mathcal{T}_{c}^{\frac{1}{2}} \simeq 1/3 , \quad E_{tot} \simeq 10^{39} \text{ ergs} ,$$
  

$$\mathcal{T}_{c} < 1 \implies t_{o} > 0.033 , \qquad (33)$$
  

$$t_{o} < 0.2 \text{ s} \implies \mathcal{T}_{c} > 0.02 .$$

The value of  $E_{tot}$  is much less variational energy reserve of nonequilibrium layer in (6). The qualitative picture of the development of this burst is shown in Fig. 5.

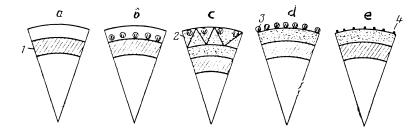


Fig. 5. Schematic picture of gamma-ray burst formation 5 March 1979; a - envelope in static equilibrium, 1 - nonequilibrium layer; b - after starquake, c after nuclear explosion, 2 - shock wave, d - expansion of the cloud (3) and explosions there, e pulsar stage, 4 - hot corona

5. SPECTRAL FEATURES IN THE EMISSION OF GAMMA-RAY BURSTS

Several kinds of features have been observed in the spectra of gamma-ray bursts. The first are emission features in the hard region which are broad  $\Delta E \simeq E$  and have maxima at  $E \simeq 400-500$  KeV, close to the e'e - annihilation line [25] It was supposed in [25], that these features are emitted in optically thin not regions, separated from the regions which emit most of their energy in softer photons. In our model this region may be an expanding cloud or more probably a corona on the initial stage of the burst, when its temperature may be sufficiently high for intense thermal birth of e'e - pairs.

The second type of features has been observed in a softer region  $E_{r} = 30-60$  KeV mostly in absorption [26] and has been interpreted there as cyclotron absorption. It seems improbable for an old neutron star to have very high magnetic field  $3.10^{12} - 10^{12}$  Gs, nesessary for cyclotron spectral features to form in this region. Besides, such a large field prevents output of hard photons with E 72 MeV observed in the spectra of bursts. In our mo-del these features may be naturally interpreted as absorption lines of very heavy elements with  $Z \simeq 55$  in an expanding cloud. These elements are produced in fission of superheavy nuclei. For example, Ba 56 , I 53 with A == 131-135 and  $Ce_{58}$  with A = 143,144 are the main elements produced in fission of  $U^{235}$  [27]. The ionization potential of the last K-electron  $I_{7} \simeq 13.6 \text{ Z}^2 \text{ eV} \simeq$ 42.6 eV for  $Ba_{56}$ . In the cloud expanding with V = 0.4 c

G. S. BISNOVATYI-KOGAN

the blue shifted absorption line may be located close to the observed one at 60 KeV. Temporal behaviour of this absorption feature in some bursts [25] which gradually dissapeared is well explained by the absorption in the expanding cloud, which should disappear when the density in the

cloud becomes small. If iron  $Fe^{56}$  is the most abundant element in the cloud, then we may expect in some cases strong absorption in the softer region  $E \ge 13$  KeV during the cloud expansion.

In the hard region  $E \gtrsim 1$  MeV spectral features may be expected which are associated with the emission of excited nuclei. Most probable is D<sup>2</sup> line with  $E_{Y} = 2.2$  MeV. Such a line may be formed in our model, because free neutrons are formed during the fission of superheavy nuclei [10]. Indications to the presence of this line have been found in the spectra of the 7 March 1979 burst in some spectra obtained over short periods  $\Delta t \lesssim 1$  sec in the Soviet-French signe experiment on Venera 11 and 12 probes.

# 6. OPTICAL EMISSION ACCOMPANYING GAMMA BURST

Intense investigations of the error-box of the 5 March 1979 gamma-ray burst lead to a discovery of optical flashes which may be connected with gamma ray bursts [28]. The shape of one of these flashes on 8 Feb. 1984 is close to that of the main burst (Fig. 6). Several weaker recurrent gamma events have been observed in the same direction [29] The optical flash may be associated with one of the recurrent rather feeble gamma-ray bursts.

The shape of this optical flash is well interpreted by the optical emission of the expanding cloud. The emission prior to the maximum (Fig. 6) may be connected with a Reyleigh-Jeans region of thermal emission of the cloud which is opaque in the optical region. The optical emission after the maximum may be interpreted as free-free radiation of optically thin iron plasma cloud, irradiated by the gamma-ray emission of the neutron star. Estimations made together with A.F.Illarionov, show that optical emission of the transparant cloud may be about

5.10<sup>-4</sup> times the gamma luminosity of the neutron star.

#### REFERENCES

1. Klebesadel R., Strong I., Olson R., Astrophys J. Lett., 1973, <u>182</u>, L85.

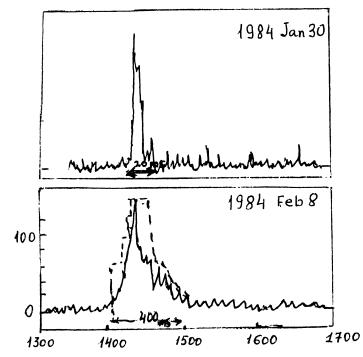


Fig. 6. Optical flash 8 Feb. 1984 and gamma-ray burst 5 March 1979 coming from the same region of the sky. The times of beginning of both flashes are brought into coincide as well as their maxima due to choosen luminocity scales

- 2. Prilutskii O.F., Rozental I.L., Usov V.V., Uspechi Fiz. Nauk, 1975, <u>116</u>, 517.
- Mazets E.P., Golenetskii S.V., Ilyinskii K.N., Pa-nov V.N., Aptekar R.L., Gurjan Yu.A., Sokolova Z.Ya.,
- Charitonova T.V., Pisma Astron. Zh., 1979, 5, 307. Bisnovatyi-Kogan G.S., Gamma-Ray bursts from neutron 4. stars, Report on COSPAR/IAU Symposium on "Fast Transients in X and gamma-ray astronomy", May 29-31, 1975, Varna, Bulgaria; Space Res. Inst. preprint D-203,1975.
- 5. Bisnovatyi-Kogan G.S., Imshennik V.S., Nadyozhin D.K., Chechetkin V.M. Astrophys. Space Sci., 1975, 35, 23,
- 6. Mazets E.P. et al. Catalog of cosmic gamma ray bursts from the Konus experiment data. Astrophys. Space Sci., 1981, vol. 80, N 1.
- 7. Vedrenne G. Cosmic X-ray bursts, Phil. Trans. R. Soc.
- Lond. 1981, <u>A301</u>, 645. 8. Hurley K., Adv. Space Res., 1983, <u>3</u>, 163. 9. Rozental I.L., Usov V.V., Estulin I.V., Uspechi Fiz. Na uk, 1983, <u>140</u>, 97.
- 10.Bisnovatyi-Kogan G.S., Chechetkin V.M. Sov. Phys. Usp., 1979, 22, 89.

- 11. Bisnovatyi-Kogan G.S., Chechetkin V.M. Astron. Zh. USSR, 1981, <u>58</u>, 561.
- 12. Bisnovatyi-Kogan G.S., Chechetkin V.M. Adv. Space Res. 1981, <u>1</u>, 153.
- 13. Bisnovatyi-Kogan G.S., Chechetkin V.M. Astrophys. Space Sci., 1983, <u>89</u>, 447.
- 14. Bisnovatyi-Kogen G.S., Blinnikov S.I., Zacharov A.F. Astron. Zh. USSR, 1984, <u>61</u>, 104.
- 15. Bisnovatyi-Kogan G.S., Chechetkin V.M. ZhTF, Pisma, 1973, <u>17</u>, 622.
- Bisnovatyi-Kogan G.S., Chechetkin V.M. Astrophys. Space Sci., 1974, <u>26</u>, 25.
   Vartanyan Yu.L., Ovakimova N.K. Soobsch. Burakan. Obs.
- 1976, N 49, p. 87.
- Sato K. Prog. Theor. Phys. 1979, <u>62</u>, 957.
   Grootez H.V., Hilf E.R., Takahashi K., Af. data and nucl. data tables, 1976, <u>17</u>, 418-427, 476-608.
   Baym G., Bethe H., Pethick Gh. Nucl. Phys., 1971,
- A175, 225.

- 21. Cline T. et al. Astrophys. J. Let. 1980, 237, L1.
   22. Joss P., Li F. Astrophys. J., 1980, 238, 287.
   23. Bisnovatyi-Kogan G.S., Popov Yu.P., Samochin A.A. Astrophys. Space Sci., 1976, 41, 287.
   24. Ivanova L.N., Imshennik V.S., Nadyozhin D.K. Nauch. Inf. Astron. Sov. Acad. Sci. USSR, 1969, 13, 3.
   25. Colonotakij S.V. et al. Loffe Phys. Tech.
- 25. Golenetskii S.V. et al. Ioffe Phys.-Tech. Inst. preprint N 959, 1985.
- 26. Mazets E.P. et al. Ioffe Phys.-Tech. Inst., preprint N 687, 1980.
- 27. Shirokov Yu.M., Yudin N.P. Nuclear physics, 1980, Nauka, Moscow.
- 28. Pedersen H. et al. Nature, 1984, 312, 46.

#### DISCUSSION

- E. Liang: You interpret the "cyclotron feature" as due to resonance lines of heavy elements I-Pb. Does this not require an unreasonably high concentration of heavy elements?
- G. Bisnovatyi-Kogan: We need about 1% of heavy element to Fe ratio. This is much higher than solar abundance but may be obtainable in the expanding cloud after the fission chain reaction.
- How are the recurrent bursts from the 5 March source K. Hurley: generated in this model?
- G. Bisnovatyi-Kogan: The recurrent bursts have been observed only from 5 March 1979 gamma-ray burst position and they are at least 10<sup>3</sup> times weaker than it. Maybe, they are connected with residual activity of the neutron star after the strong starquake.

#### THEORY OF GAMMA RAY BURSTERS

- S. Woosley: The weak interaction time scale does not set a limit to the thermonuclear model for  $\gamma$ -ray bursts because helium may burn on a very rapid timescale at high density and temperature. Fryxell and Woosely have shown that a detonation wave will propagate around a neutron star in about a millisecond.
- **G. Bisnovatyi-Kogan:** The helium flashes could explain X-ray bursters and it seems improbable that such different phenomena are produced by the same burning. You need a larger magnetic field for your model, which is prohibited by the observed hard  $\gamma$ -ray photons (E $_{\gamma}$  > 2-5 MeV) which cannot escape from the neutron star with large field.
- **S. Woosley:** What is the recurrence time scale for your model? What sets that time scale?
- **G. Bisnovatyi-Kogan:** The recurrence time is expected to be between approximately 100-1000 years and is determined by the time between subsequent starquakes in old neutron stars.
- **D. Arnett:** In core collapse we consider physical conditions very similar to these you quote: We estimate the relaxation time (to remove nonequilibrium) to be  $2 \times 10^{-5}$  sec. There seems to be a serious disagreement.
- **G. Binovatyi-Kogan:** We consider the stages after formation of the neutron star and subsequent cooling. The nonequilibrium layer is formed after the temperature decreases and become less than  $\sim 2 \times 10^9$  K, the time for the reactions between charged particles becomes very large, and the number of seed nuclei remains constant. At densities between  $10^{11} 10^{12}$  g/cm<sup>3</sup> the larger non-equilibrium exists for a very long time.
- **A. Burrows:** Do I understand you to mean that many radio pulsars and, in particular, the Crab and Vela should be γ-ray bursters?
- G. Bisnovatyi-Kogan: Crab and Vela must give the  $\gamma$ -ray bursts, but they are very feeble because of their large distances.
- A. Burrows: How can matter deep in the crust penetrate all the way to the surface? What is the dynamics?
- G. Bisnovatyi-Kogan: The matter of an old neutron star is almost at constant entropy (very small) and so is close to neutral stability relative to convection. The elastic energy released in the starquakes may be enough for convective motion which transports matter from the nonequilibrium layer to smaller densities where it becomes unstable.
- S. Kulkarni: I would like you to clarify some points. If I understand you correctly, we ought to see a γ- and optical-burst from any neutron star when it glitches. So are you suggesting that is worthwhile comparing γ-ray burst catalogs and pulsar catalogs? In addition is it worthwhile cross-checking archival optical plates with radio pulsar positions?
- **G.S. Bisnovatyi-Kogan:** That is right. But radio pulsars are too far away, so there is little chance of finding something.