Frequency of the transposable element Uq in Iowa stiff stalk synthetic maize populations

KENDALL R. LAMKEY[†], PETER A. PETÉRSON AND ARNEL R. HALLAUER Cereal and Soybean Improvement Research Unit, USDA-Agricultural Research Service, Department of Agronomy, Iowa State University, Ames, 1A 50011, USA

(Received 16 March 1990 and in revised form 9 May 1990)

Summary

The Uq transposable element is one of two transposable elements consistently found in maize (Zea mays L.) populations. Populations developed from two independent recurrent selection programs initiated in the Iowa Stiff Stalk Synthetic (BSSS) maize population were tested for the frequency of Uq transposable elements to determine how Uq frequency has changed with cycles of recurrent selection. In the first programme, 13 cycles of half-sib and S₂ progeny recurrent selection [BSSS(S)C13] have been completed and 10 of the 13 cycles were assayed for active Uq elements. In the second programme, 11 cycles of reciprocal recurrent selection [BSSS(R)C11] have been completed and five of the 11 cycles were assayed for active Uq elements. The frequency of Uq was different for the two recurrent-selection programmes. The percentage of plants containing active Uq elements increased from 19% (BSSS) to 91% [BSSS(S)C13] at a linear rate after 13 cycles of half-sib and S_2 progeny recurrent selection, whereas the percentage of plants containing active Uq elements decreased from 19% (BSSS) to 0% [BSSS(R)C11] after 11 cycles of reciprocal recurrent selection, with extinction of the Uq element occurring between the fifth and sixth cycles of selection. Our data suggest that the increase in frequency of Uq with half-sib and S₂ progeny recurrent selection was predominantly due to random genetic drift coupled with a selective advantage possibly associated with a region of the genome linked to Uq. Neither replicative transposition or chromosome assortment and segregation can be invoked to explain the change in frequency of Uq in these populations. The extinction of Uq after reciprocal recurrent selection was best explained by random genetic drift.

1. Introduction

The Iowa Stiff Stalk Synthetic (BSSS) maize (Zea mays, L.) population has made significant contributions to the hybrid-seed maize industry. In a survey conducted by Zuber & Darrah (1980), inbred lines developed from BSSS (B14, B37, B73, B84) were used as a parent in 19% of the total hybrid-seed maize needed to plant the 1980 U.S. maize acreage. This is a minimum estimate of the contribution of BSSS, because it does not include lines related to B14, B37, B73, and B84, and proprietary lines developed from BSSS. BSSS was developed by Sprague (1946) by intermating 16 inbred lines in 1933 and 1934 (Hallauer et al. 1983). Since the synthesis of BSSS, BSSS has been used as the base population in two independent recurrent-selection programmes. In the half-sib and S_a progeny programme, 13 cycles of selection have been completed, and in the reciprocal recurrent selection programme, 11 cycles of selection have been completed.

One of the 16 lines used to form BSSS, IaI159, is known to carry an active Uq transposable element (Cormack et al. 1988). Peterson (1986) and Peterson & Salamini (1985) screened six of the improved populations of BSSS developed by half-sib and S₂ progeny recurrent selection and found active Uq transposable elements in three of them. The inability to detect active Uq elements in the other three populations was likely due to small sample sizes. The Uq transposable element has persisted in BSSS during several cycles of intense selection for yield and other traits despite the small number of lines that have been intermated with each cycle of selection. BSSS has been a closed population during recurrent selection; in other words, new germplasm has not been introduced into BSSS. Therefore, active Uq transposable elements not present in the progenitor lines are not expected to exist in BSSS unless non-active elements have become active spontaneously.

[†] Corresponding author.

K. R. Lamkey, P. A. Peterson and A. R. Hallauer

That element sequences are universally present is not questioned, but the presence of active Uqtransposable elements in BSSS has lead to the hypothesis that Uq may be beneficial to the population by creating new genetic variation that can be selected by maize breeders. Our study is one of a series of experiments designed to determine why and how Uqhas been maintained during recurrent selection in BSSS and what role Uq has had in selection response. This study reports on an experiment designed to determine the changes in frequency of the Uqtransposable element in two independent recurrentselection programmes.

2. Materials and methods

Recurrent selection (Hallauer, 1985) is a cyclical selection procedure that involves three phases conducted in sequence (Fig. 1): (1) development of progenies (half-sibs, S, lines, S, lines, etc.) (Fig. 2); (2) evaluation of these progenies in replicated experiments so that the top fraction can be selected on the basis of the traits of interest; and (3) intermating of the selected progenies to form a new random mating population in which to initiate the next cycle of selection. The completion of all three phases constitutes one cycle of selection. Each cycle of selection takes from 2 to 4 years depending on the type of progenies evaluated and the availability of a winter nursery. The primary objectives of recurrent selection are to increase the mean performance for the traits of interest and to maintain genetic variation for continued improvement of the population.

The BSSS population was used as the base population in two independent recurrent selection programmes (half-sib followed by S_2 progeny re-

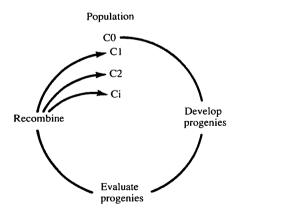


Fig. 1. The cyclical nature of recurrent selection, showing the development of progenies, the evaluation and selection of superior progenies from replicated experiments, and the recombination (intermating) of selected progenies to form a new cycle of selection. Recurrent selection methods differ in the type of progenies that are evaluated. Half-sib and S_2 progeny recurrent selection and reciprocal recurrent selection initiated in BSSS in 1939 and 1949, respectively, involved all three phases outlined in the figure. (Modified from Hallauer, 1985).

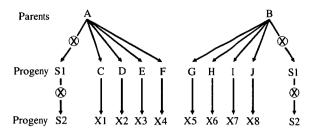


Fig. 2. An illustration of how S₂ and half-sib progenies are generated in recurrent selection. Parents A and B are unrelated, non-inbred plants from a base population such as BSSS. Plants C to F and G to J are sampled from a tester population (in the half-sib and reciprocal recurrent selection programs in BSSS these plants would be from Iowa 13 and BSCB1(R)Cn, respectively). The progeny from the four crosses (X1 to X4 or X5 to X8) are then bulked together to form a half-sib family that is evaluated in replicated experiments so that the top fraction of progenies can be selected on the basis of the traits of interest. S₂ progenies are developed in the following way: plants A or B are selfed to develop S₁ progenies and then a single plant within the S_1 progeny is selfed to obtain an S_2 progeny. In the first cycle of S_2 progeny recurrent selection, plants A and B were sampled from BSSS(HT)C7.

current selection and reciprocal recurrent selection). Half-sib recurrent selection using the double-cross Iowa 13 as the tester was initiated in 1939. A number of plants in BSSS were self-pollinated and each plant was crossed to approximately 10 plants of Iowa 13. At maturity, 167 plants were selected and the corresponding testcross (half-sib) progenies were evaluated in replicated experiments in 1940. The testcross progenies are related as half-sibs through the common parent Iowa 13 (Fig. 2). Ten plants were selected on the basis of their testcross performance and remnant S₁ seed was intermated to produce BSSS(HT)C1. The recurrent selection programme was continued similarly for six additional cycles. The number of individual plants crossed with Iowa 13 (the tester) and included in the evaluation experiment for each cycle of selection is given in Table 1. Details of the experimental procedures used for the seven cycles of half-sib recurrent selection were described by Eberhart et al. (1973).

After the completion of seven cycles of half-sib selection, the selection method was changed to S_2 progeny recurrent selection beginning with the sampling of BSSS(HT)C7 (Hallauer *et al.* 1983). S_2 progenies were developed by selfing a number of individual plants in BSSS(HT)C7 (Fig. 2). The resulting S_1 progenies were then grown in the nursery, and one plant within each S_1 progeny was selfed to produce an S_2 progeny (Fig. 2). At maturity, 100 S_1 progenies were evaluated in replicated experiments in 1972. Ten S_2 progenies were selected based on their performance and remnant S_2 seed was intermated to produce BSSS(S)C8. The recurrent selection programme was continued similarly for five additional

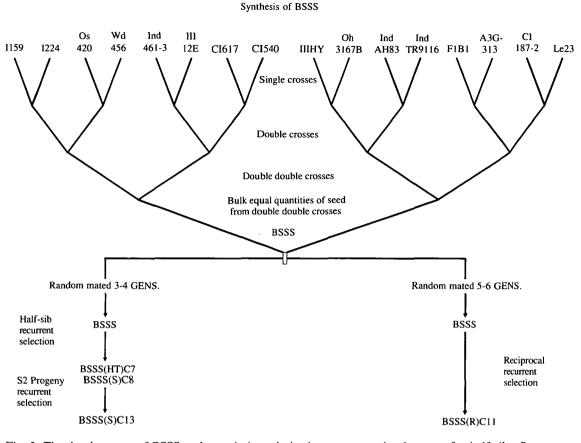


Fig. 3. The development of BSSS and populations derived from BSSS by recurrent selection. The original crosses that were made to develop BSSS are shown along with half-sib and S_2 progeny recurrent selection (*a*) and reciprocal recurrent selection (*b*) that were started by using BSSS as the base population. The method of

cycles, except that remnant S_1 seed was intermated from cycles 10 to 12. The number of S_2 progenies evaluated in each cycle of selection is given in Table 1. The first seven cycles of half-sib recurrent selection have been designated BSSS to BSSS(HT)C7, and the last six cycles of S_2 progeny recurrent selection have been designated BSSS(S)C8 to BSSS(S)C13 (Fig. 3*a*). This recurrent selection programme will be referred to as 'half-sib and S_2 progeny recurrent selection'.

selection Reciprical recurrent using the BSCB1(R)Cn population as the tester was initiated in BSSS in 1949 (Fig. 3). A number of plants in BSSS were self-pollinated and each plant was crossed to approximately 10 plants of the BSCB1 tester population. At maturity, 99 plants were selected and the corresponding testcross (half-sib) progenies were evaluated in replicated experiments in 1950. A similar procedure was followed to obtain self-pollinations and testcrosses in BSCB1. Ten plants from each population were selected based on testcross performance and remnant S₁ seed was intermated to produce BSSS(R)Cl and BSCB1(R)Cl. The reciprocal recurrent selection programme was conducted similarly for eight additional cycles. For the last two cycles of selection (C10 and C11) the type of progenies

progeny development for half-sibs, S_2 progeny, and reciprocal recurrent selection are described in the text. Random mating is a crossing procedure done by hand or in isolation that ensures that each individual has an equal chance of mating with any other individual in the population. (Modified from Lee, 1989).

evaluated was changed from half-sibs to full-sibs. Details of the methods for conducting reciprocal recurrent selection in BSSS were given by Penny & Eberhart (1971). The populations resulting from 11 cycles of reciprocal recurrent selection have been designated BSSS to BSSS(R)Cl1 (Fig. 3b).

Active Uq transposable elements were detected in each of the sampled populations by using the *c-ruq* mobile element receptor line (MERL). This MERL is a line that contains a receptor element (non-autonomous) for the regulatory (autonomous) Uq element inserted in the C gene. When inserted into the C gene, the receptor element suppresses the function of the C gene (purple aleurone) and results in colourless kernels. Lines homozygous for *c-ruq* will have colourless kernels unless an active Uq is present in the genome in which case the kernels will have coloured spots (excision events) on a colourless background. This assay is a rapid, simple, and accurate way to detect active Uq elements in individual plants (Figure 4).

The populations screened for active Uq elements are listed in Tables 1 and 3. The population was used as a female in all crosses with the MERL except for BSSS(S)C11, which was used as a male. All pollina-

1-2

K. R. Lamkey, P. A. Peterson and A. R. Hallauer

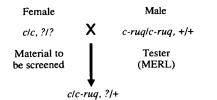


Fig. 4. Crossing scheme used to test for the presence of active Uq elements within individual plants contained in a population. The female plants are being tested for active Uq elements and the males are known to lack active Uq elements. A question mark implies that the Uq content of each plant was unknown at the time of the test; a '+' indicates no active Uq element, the progeny of the cross will segregate for colourless and spotted kernels. If the female plant lacks an active Uq element the progeny of the cross will lack spots on all colourless kernels.

tions were made by hand. If an ear had kernels containing coloured spots on a colourless background, the plant from the population that produced that ear was scored as containing at least one copy of an active Uq element. Ears without spotted kernels and containing fewer than 33 kernels were discarded to minimize the risk of scoring a plant as lacking active Uq elements due to unintentional outcrossing and small sample size. The percentage of plants containing Uq and the allelic frequency of Uq were calculated by using this data. The percentage of plants containing Uq was calculated as the ratio of the number of plants scored as containing at least one copy of Uq to the total number of plants screened. The allelic frequency of Uq was calculated as $1 - \sqrt{n/N}$, where n is the number of plants lacking Uq activity and N is the total number of plants screened. The standard error of the allelic frequency of Uq was calculated as

 $\sqrt{((N-n)/4N^2)}$. The Uq allelic frequency is a maximum likelihood estimate; it assumes Uq segregates as a Mendelian gene and assumes all Uq elements present in the genome are allelic.

The percentage of spotted kernels per plants was calculated as the ratio of the number of spotted kernels to total kernel number times 100 for the halfsib and S₂ recurrent selection program. These values were then averaged over plants with spotted kernels within each population to obtain the mean percentage of spotted kernels per plant. The mean was used as a relative measure of the abundance of Uq elements per plant within each population. A lower limit of the mean was calculated by making the same assumptions used to calculate Uq allelic frequency. Letting p be the allelic frequency of Uq, then the lower limit of the mean is p/p(2-p)*100. Estimates of p obtained from the data were used in the equation.

3. Results

(i) Half-sib and S_2 progeny recurrent selection

Data for the 13 cycles of half-sib and S_2 progeny recurrent selection are presented in Table 1. The number of testcross progeny evaluated ranged from 86 to 167 for the first seven cycles, and the best 10 of these were selected and intermated. Selection intensity ranged from 6.0 to 11.6%. For the six cycles of S_2 recurrent selection, 100 to 150 S_2 progenies were evaluated and 10 or 20 were selected and intermated. Selection intensities ranged from 10.0 to 20.0%. The increase from selecting 10 progenies to selecting 20 progenies occurred after two cycles of S_2 selection; the change was made to reduce the possible deleterious

Table 1. Selection data from seven cycles of half-sib recurrent selection, followed by six cycles of S_2 progeny recurrent selection, and the results of screening these populations for the Uq transposable element system

Population	Selection d	lata		Transposable element data			
	Cycle of selection	Number of progeny evaluated	Number of progeny selected	Percentage of progeny selected	Number of plants screened	Percentage of plants containing Uq	Frequency of Uq
BSSS 0†		167	10	6.0	67	19 ± 4.8	0.10 ± 0.03
BSSS(HT)	1	167	10	6.0		_	
BSSS(HT)	2†	108	10	9.3	61	25 ± 5.5	0.13 ± 0.03
BSSS(HT)	3	88	10	11.4		_	
BSSS(HT)	4†	91	10	11.0	58	36 ± 6.3	0·20±0·04
BSSS(HT)	5	86	10	11.6	_		
BSSS(HT)	6†	90	10	11.1	68	51 ± 6.1	0.30 ± 0.04
BSSS(HT)	7†	100	10	10.0	74	51 ± 5.8	0.30 ± 0.04
BSSS(S)	8†	100	10	10.0	85	46 ± 5.4	0.26 + 0.04
BSSS(S)	9†	100	20	20.0	74	74 ± 5.1	0.49 ± 0.05
BSSS(S)	10	100	20	20.0		_	_
BSSS(S)	11†	100	20	20.0	69	80 ± 4.8	0·55 ± 0·05
BSSS(S)	12†	150	20	13.3	207	79 ± 2.8	0.54 ± 0.03
BSSS(S)	13†	_			160	91 ± 2.3	0.69 ± 0.04

† Populations sampled for active Uq transposable elements.

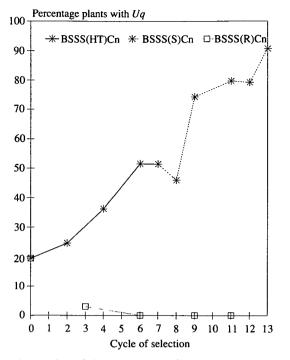


Fig. 5. Plot of the percentage of plants containing an active Uq element in each cycle of half-sib and S₂ progeny recurrent selection, and reciprocal recurrent selection in BSSS.

(inbreeding depression and reduced genetic variance) effects of selecting only 10 progenies. The primary trait under selection has been grain yield, with selection pressure on less grain moisture at harvest and resistance to stalk lodging and root lodging.

All but four of the 14 populations resulting from 13 cycles of selection were screened for active Uq transposable elements (Table 1). The number of plants screened in each population ranged from 58 to 207. The percentage of plants containing active Uq elements increased from 19 in BSSS to 91 in BSSS(S)C13. The increase in percentage of plants containing active Uq elements was linear (R² = 0.94)

and occurred at a rate of 5.6% per cycle of selection (Fig. 5). As expected, the allelic frequency of Uq showed a linear trend similar to that for percentage of plants containing active Uq elements (Table 1). There was no apparent effect of method of recurrent selection (half-sib vs. S_2) on the increase in the frequency of plants containing active Uq elements. The major deviations from regression occurred with the cycle 8 and cycle 9 populations. The cause of these deviations is unknown.

The distributions of percentage of spotted kernels per plant within each population are shown in Table 2. The majority of the plants for all populations fell in the range of 30 to 60 % spotted kernels per ear. Plants with fewer than 50% spotted kernels are not expected theoretically, but these plants may arise experimentally for several reasons. The most likely reason is sampling, however unintentional outcrossing by not providing a reporter allele and a low activity Uq element may also cause a deficiency of spotted kernels. The large number of plants in BSSS(S)C12 with fewer than 50% spotted kernels is probably due to the low dosage of Uq in the endosperm from crossing plants in the population as males to the MERL as females. The activity of the Uqelement has been shown to be dosage dependent (Peterson, 1987). Plants with more than 50% spotted kernels are expected theoretically, but we do not have enough data to reliably determine genetically the cause of these plants. The mean percentage spotted kernels per plant ranged from 46.9 to 65.4%. The mean was less than the expected lower limit for all populations.

(ii) Reciprocal recurrent selection

The number of progenies evaluated per cycle ranged from 90 to 125 and the best 10 or 20 of these were selected for recombination (Table 3). Selection intensities ranged from 9.7 to 20%. The primary trait under selection has been yield, with selection pressure

Table 2. Distribution and mean of the percentage spotted kernels per plant for populations screened for active Uq transposable elements from the half-sib and S_2 recurrent selection programme

Population	Spotted kernels (%)											Expected	
	5	15	25	35	45	55	65	75	85	95		Mean	Lower Limit‡
BSSS	0	1	0	3	5	0	1	1	1	1	13	51-3	52.6
BSSS(HT)C2	0	0	1	2	8	3	0	0	0	1	15	47·2	54·0
BSSS(HT)C4	0	0	1	3	11	4	0	0	1	1	21	49-3	55.6
BSSS(HT)C6	0	1	2	5	15	6	1	1	1	3	35	50.3	58·8
BSSS(HT)C7	0	1	3	2	17	7	2	0	0	6	38	53.6	58·8
BSSS(S)C8	0	0	0	4	14	12	2	1	2	4	39	55.9	57.8
BSSS(S)C9	1	0	0	9	25	7	1	2	2	8	55	54.4	66·2
BSSS(S)C11	2	2	2	3	14	7	4	6	6	8	54	58.6	68·8
BSSS(S)C12	7	10	23	26	40	12	14	17	11	4	164	46.9	68·4
BSSS(S)C13	2	3	2	12	46	15	4	5	9	47	145	65·4	77.2

 \dagger N is the number of plants with active Uq elements.

‡ Expected lower limit of the mean assuming all Uq elements in the genome are allelic.

Population	Selection d	ata		Transposable element data			
	Cycle of selection	Number of progeny evaluated	Number of progeny selected	Percentage of progeny selected	Number of plants screened	Percentage of plants containing Uq	Frequency of Uq
BSSS	0†	99	10	10.1	. 67	19 ± 4.8	0.10 ± 0.03
BSSS(R)	1	102	10 ·	9.8		_	
BSSS(R)	2 103		10	9·7		_	_
BSSS(R)	3†	101	10	9.9	66	$3 \pm 2 \cdot 1$	0.02 ± 0.01
BSSS(R)	4	90	10	11.1	_	_	
BSSS(R)	5	100	10	10.0		_	
BSSS(R)	6†	100	10	10.0	56	0	0.00
BSSS(R)	7	100	10	10.0	_	_	<u> </u>
BSSS(R)	8	100	20	20.0		'	
BSSS(R)	9†	160	20	12.5	58	0	0.00
BSSS(R)	10	100	20	20.0	·	_	
BSSS(R)	11†	125	20	16.0	49	0	0.00

Table 3. Selection data from 11 cycles of reciprocal recurrent selection and the results of screening these populations for the Uq transposable element system

† Populations sampled for active Uq transposable elements.

on less grain moisture at harvest and resistance to root lodging and stalk lodging.

Five of the 12 populations resulting from 11 cycles of reciprocal recurrent selection were screened for active Uq transposable elements (Table 3). The number of plants screened ranged from 49 to 67. The percentage of plants containing active Uq elements decreased from 19% in BSSS to 3% in BSSS(R)C3 (Fig. 5). Plants containing active Ug elements were not found in the populations sampled after BSSS(R)C3. Cormack et al. (1988) reported finding active Uq elements in BSSS(R)C5 but did not find them in BSSS(R)C1 or BSSS(R)C10. These data suggest the loss of active Uq elements occurred between the sampling of BSSS(R)C5 and the formation of BSSS(R)C6. The failure of Cormack et al. (1988) to detect Uq in BSSS(R)C1 was likely due to the small number of plants tested from the population.

4. Discussion

Populations developed from two independent recurrent-selection programmes in the same base population (BSSS) were tested for their Uq content to determine how Uq frequency changed with cycles of recurrent selection. The two recurrent-selection programmes produced different results. The percentage of plants containing active Uq elements increased linearly from 19% in BSSS to 91% in BSSS(S)C13 (Fig. 5), whereas the percentage of plants containing active Uq elements decreased from 19% in BSSS to 0% in BSSS(R)C11 with extinction of the element occurring between the fifth and sixth cycles of selection (Fig. 5). The populations in both recurrent selection meaning that germplasm external to the populations has not been introduced into the populations. Therefore, the addition of external germplasm cannot be used to explain the changes in Uq content of the populations.

The most reasonable explanation for the increase in Uq frequency in the half-sib and S₂ recurrent-selection programme is random genetic drift. This was tested by using models described by Schaffer et al. (1977) and Wilson (1980). These models are dependent on the variance effective population size and the number of plants sampled to determine allelic frequency. The variance effective population size for each cycle of selection was assumed to be equal to the number of progenies selected for intermating (Vencovsky, 1978). The model assumes that individuals were sampled randomly and independently from random-mating populations. Fitting the model to Uq allelic-frequency data requires the additional assumptions that Uq is a single copy Mendelian gene and that Uq has a low or zero frequency of transposition and excision. Two models were fit to the data. The first model tests whether the observed allelic frequency variation from cycle to cycle was consistent with that predicted from the null hypothesis of drift acting alone. The deviation sums of squares calculated to test this hypothesis has, under the null hypothesis, a central χ^2 distribution with one degree of freedom (df) less than the number of generations observed. This test is sensitive to all departures from drift, but is not particularly sensitive to directional changes in allelic frequency. The power of the test to detect directional changes in allelic frequency is increased by partitioning the deviation sums of squares into a single degree of freedom partition that has a central χ^2 distribution under the null hypothesis, but includes all the effects of any linear trend in allelic frequency (Schaffer et al. 1977).

The χ^2 value for deviations from drift (deviation sums of squares) was 12.16, with 9 degrees of freedom and the χ^2 value for a linear trend was 5.03 for the half-sib and S₂ recurrent-selection program. The deviation sums of squares were not significant (P < 0.05), suggesting that there were no departures from a model based solely on drift. The linear sums of squares, however, were significant and accounted for 41% of the deviations sum of squares. The significant linear sums of squares suggests an underlying linear trend for Ug allelic frequency even though the overall gene frequency changes did not exhibit significant departures from genetic drift. The apparent discrepancy between the two models is due to the greater power of the test for a linear trend (Schaffer et al. 1977). Even though the change in Uq allelic frequency is linear over cycles, the model does not imply a mechanism for producing this change.

Under the assumption that Uq has a low or zero rate of transposition and excision, the simplest model for explaining a directional change in the frequency of Uq is direct selection for Uq. An alternative, but somewhat analogous explanation, is that Uq is tightly linked to a segment of the genome related to the expression of the selection criteria. There is no evidence to support either hypothesis, and the large increase in the frequency of Uq would require a large selective advantage to be placed on Uq or the region of the genome linked with Uq, which may be possible. The assumption of a low or zero rate of transposition and excision is also unsupported. But, since the Uq/ruq transposable element system was described (Friedemann & Peterson, 1982) there has been only one report of an Uq transpositional event (Pan & Peterson, 1989). The pervasiveness of Uq in genetic tester stocks, commercial inbred lines, and populations suggests that transpositional events have occurred in the past (Peterson, 1986; Peterson & Friedemann, 1983; Peterson & Salamini, 1985; Cormack et al. 1988).

The linear increase in the percentage of plants containing active Uq elements could be due to mechanisms other than directional selection such as replicative transposition. Replicative transposition is a model that postulates that transposable elements replicate in the transposition process such that they remain at their original site while moving to new sites (Shapiro, 1979). An alternative model of transposition is the 'cut-and-paste' model where transposition occurs by excision of the transposable element from one position in the genome and re-insertion of the same element at another site (Saedler & Nevers, 1985). The cut-and-paste model of Saedler & Nevers (1985) is thought to be the predominant mode of transposition of maize transposable elements. Our data do not support replicative transposition as the predominant mode of Uq transposition. A model of replicative transposition would predict an increase in the number of nonallelic Uq elements per genome with cycles of selection (for a review of the population genetics of transposable elements see Charlesworth, 1988). The data presented in Table 2 suggest that Uq element number has been stable over cycles of selection and supports the cut-and-paste model of transposition. The mean percentage spotted kernels was less than the expected lower limit calculated assuming all Uq elements in the genome are allelic (Table 2). Therefore, models with multiple copies of Uq per genome are not required to explain these data. However, the exact distribution and location of Uq elements cannot be determined reliably until a molecular probe becomes available.

The spread of Uq through these populations could also be accomplished by chromosome assortment and recombination. Good & Hickey (1987) presented an example where 10% of the individuals in a population each have 50 copies of a transposable element. After three generations, 57% of the individuals in the population would each contain an average of 8.8 transposable elements. This model is characterized by an increase in the frequency of individuals carrying transposable elements and a decrease in the number of elements per individual (Good & Hickey, 1987; Good *et al.* 1989).

BSSS was synthesized from 16 lines (Sprague, 1946) by forming eight single crosses, four double crosses, two double-double crosses, and then bulking equal quantities of seed of the two double-double crosses (Fig. 3). The population was then random mated for three to six generations. This mating procedure ensured that each of the original lines contributed equally to the resulting population. One (IaI159) of the original 16 lines used to form BSSS is known to contain at least one active Uq element (Cormack et al. 1988). Assuming IaI159 is homozygous for Uq, that Uq segregates as a normal Mendelian gene, and that the 16 lines that formed the BSSS base population each contributed equally to the population, then the expected frequency of Uq in BSSS is 0.0625 (1 out of 16). The observed frequency of 0.11 (Table 1) is nearly double the predicted frequency. The observed frequency is not consistent with the hypothesis that only one of the original 16 lines carried an active Uqtransposable element. The discrepancy between observed and predicted frequencies may be because two of the original 16 lines used to form BSSS were not recovered (Hallauer et al. 1983), and, hence, no direct test of their Uq content could be made. The possibility exists that one of these two missing lines may have contained an active Uq transposable element allelic to the element contained in IaI159. The discrepancy between observed and predicted frequencies could also be explained if IaI159 was homozygous for two non-allelic independent Uq elements or if one of the two non-recovered progenitor lines contained an Uq element non-allelic to the Uq element contained in IaI159. If this was true, 22 % of the plants in the newly formed BSSS would be expected to contain Uq

elements through the process of chromosome assortment and segregation. This figure is in close agreement with the observed value of 19% (Table 1). Assuming two non-allelic Uq elements were introduced into BSSS via the progenitor lines, the model of chromosome assortment and segregation cannot explain the increase in Uq frequency with cycles of selection because BSSS was near equilibrium for unlinked loci when recurrent selection was initiated. The probability that one of the two non-recovered progenitor lines contains an active Uq element is small, because only one (IaI159) of 21 inbreds screened by Cormack et al. (1988) contained active Uq elements. Peterson (1988) has postulated that selection for uniformity and stability during inbred line development may cause active Uq elements to disappear from maize inbreds. We are currently conducting the experiment to determine the number of active Uqelements in IaI159.

The random-genetic-drift model was also fit to the Uq allelic frequency data from reciprocal recurrent selection. The χ^2 value for deviations from drift was 1.98, with 4 degrees of freedom, and the χ^2 value for a linear trend was 0.89. The deviations sums of squares were not significant (P < 0.05) indicating there were no significant departures from a model based solely on drift. Likewise, the linear sums of squares were non-significant, indicating the absence of directional change in the Uq allelic frequency. Therefore, the extinction of Uq from the reciprocal recurrent selection populations was likely the result of random genetic drift.

These data present us with an interesting contradiction. With half-sib followed by S₂ recurrent selection, Uq has increased in frequency to 91 % of the population, whereas, with reciprocal recurrent selection, the element has become extinct. The immediate observation is that the change in Uq frequency was dependent on the recurrent-selection method. Testcross (half-sib) progenies were evaluated to identify the superior plants for recombination with both halfsib and reciprocal recurrent selection (Fig. 2). The testers used for both methods were heterogeneous and significant progress from selection has been realized in both programmes, although data from experiments to evaluate progress from selection suggests that the two programmes have been increasing the frequency of alleles at different sets of loci (Hallauer et al. 1983). These data raise the possibility that with half-sib recurrent selection a region of the genome linked to Uq had a selective advantage whereas with reciprocal recurrent selection this same region of the genome lacked a selective advantage due to masking effects of the tester (Rawlings & Thompson, 1962). S₂ progeny selection following half-sib selection had little apparent effect on the change in Uq frequency, which may indicate a continued selective advantage for the region of the genome linked to Uq. Additional data are needed to verify the effects of selection on changes in Uq frequency as well as evidence that Uq has not transposed from its original location in the BSSS base population.

Molecular evidence on the effects of transposon insertion and excision in maize has demonstrated that insertion of a transposon at a gene site adds a specific number of nucleotides to that the gene sequence. The number added depends on the specific transposon system (Peterson, 1987). Excision of the transposon from the gene site almost always alters the gene sequence from the original progenitor form (Sachs et al. 1983; Schwarz-Sommer et al. 1985, 1987; Wessler et al. 1986). Thus, there is clear evidence that insertion and excision of transposons from a gene site generates sequence divergence. Schwarz-Sommer et al. (1985) concluded that the insertion and excision of transposons generates functionally active, but structurally altered gene products. Wessler et al. (1986) have demonstrated that transposon insertion and excision resulted in altered Wx enzymatic activity.

The sequence divergence generated by transposons or receptor elements mobilized by transposons may give rise to potentially new and useful alleles that can be utilized in selection. There is some evidence that transposon-induced variation increased selection response in Drosophila melanogaster (Mackay, 1984, 1985). Torkamanzehi et al. (1988), in a study similar to Mackay's (1985), however, found no evidence of transposon-induced selection responses in Drosophila. Similar studies in plant species have not been reported. Our study differs from those in Drosophila in that the transposons in the Drosophila experiments were mobilized prior to selection, whereas we examined how the frequency of Uq had changed after completion of selection. The data in our study cannot be used to draw conclusions about transposon-induced selection responses, but the presence of Uq in the BSSS populations suggests that this element has the potential for generating new genetic variation.

In conclusion, our data suggest that the spread of Uq after half-sib and S_2 progeny recurrent selection was predominantly due to random genetic drift coupled with a selective advantage possibly associated with a region of the genome linked to Uq. The extinction of Uq after reciprocal recurrent selection was best explained by random genetic drift. Experiments are being planned to provide additional information on the population dynamics of Uq in BSSS.

Joint contribution: Cereal and Soybean Improvement Research Unit, USDA-Agriculture Research Service and Journal Paper No. J-13955 of the Iowa Agricultural and Home Economics Experimental Station, Project 2778. This study was supported by grants from the Iowa State University Biotechnology Council (Grant No. 85-1193) and the USDA Competitive Research Grants Program (Grant No. 87-CRCR-1-2370).

References

- Charlesworth, B. (1988). The maintenance of transposable elements in natural populations. In *Plant Transposable Elements* (ed. O. Nelson), pp. 189–212. New York: Plenum Press.
- Cormack, J. B., Cox, D. F. & Peterson, P. A. (1988). Presence of the transposable element Uq in maize breeding material. Crop Science 28, 941–944.
- Eberhart, S. A., Debela, S. & Hallauer, A. R. (1973). Reciprocal recurrent selection in the BSSS and BSCB1 maize populations and half-sib selection in BSSS. *Crop Science* 13, 451–456.
- Friedemann, P. & Peterson, P. A. (1982). The Uq controlling element system in maize. Molecular and General Genetics 187, 19–29.
- Good, A. G. & Hickey, D. A. (1987). Hybrid dysgenesis in Drosophila melanogaster: the elimination of P elements through repeated backcrossing to an M-type strain. Genome 29, 195-200.
- Good, A. G., Meister, G. A., Brock, H. W., Grigliatti, T. A. & Hickey, D. A. (1989). Rapid spread of transposable P elements in experimental populations of *Drosophila melanogaster. Genetics* **122**, 387-396.
- Hallauer, A. R. (1985). Compendium of recurrent selection methods and their application. *Critical Reviews in Plant Science* 3, 1-34. Boca Raton, FL: CRC Press.
- Hallauer, A. R., Russell, W. A. & Smith, O. S. (1983). Quantitative analysis of Iowa Stiff Stalk Synthetic. In *Stadler Genetics Symposia*, (ed. J. P. Gustofson), Vol. 15, pp. 83–104. University of Missouri Agricultural Experiment Station, Columbia.
- Lee, E. A. (1989). Molecular marker analysis of Iowa Stiff Stalk Synthetic maize population. M.S. Thesis. Iowa State University, Ames.
- Mackay, T. F. C. (1984). Jumping genes meet abdominal bristles: hybrid dysgenesis-induced quantitative variation in Drosophila melanogaster. Genetical Research 44, 231-237.
- Mackay, T. F. C. (1985). Transposable element-induced response to artificial selection in *Drosophila melanogaster*. *Genetics* 111, 351–374.
- Pan, Y.-B. & Peterson, P. A. (1989). Tagging of a maize gene involved in kernel development by an activated Uq transposable element. *Molecular and General Genetics* 219, 324–327.
- Penny, L. H. & Eberhart, S. A. (1971). Twenty years of reciprocal recurrent selection in BSSS and BSCB1 maize populations. *Crop Science* 11, 900–903.
- Peterson, P. A. (1986). Mobile elements in maize: a force in evolutionary and plant breeding processes. In *Genetics*, *Development*, and Evolution (ed. J. P. Gustafson, G. L. Stebbins and F. J. Ayala), pp. 47–78. New York: Plenum Publishing Corp.
- Peterson, P. A. (1987). Mobile elements in plants. Critical Reviews in Plant Science 6, 105-208. Boca Raton, FL: CRC Press.
- Peterson, P. A. (1988). Transposons in maize and their role

in corn breeding progress. In *Proceedings of the 43rd* Annual Corn and Sorghum Research Conference. Chicago, 9–11 December, 1988, (ed. H. D. Loden and D. Wilkinson), pp. 51–71. Washington, DC: American Seed Trade Association.

- Peterson, P. A. & Friedemann, P. D. (1983). The Ubiquitous controlling-element system and its distribution in assorted maize testers. *Maydica* 28, 213–249.
- Peterson, P. A. & Salamini, F. (1985). A search for active mobile elements in the Iowa stiff-stalk synthetic maize population and some derivatives. *Maydica* 31, 163–172.
- Rawlings, J. O. & Thompson, D. L. (1962). Performance level as criterion for the choice of maize testers. *Crop Science* 2, 217–220.
- Sachs, M. M., Peacock, W. J., Dennis, E. S. & Gerlach, W. L. (1983). Maize Ac/Ds controlling elements: a molecular viewpoint. *Maydica* 28, 289–302.
- Saedler, H. & Nevers, P. (1985). Transposition in plants: a molecular model. *EMBO Journal* 4, 585–590.
- Schaffer, H. E., Yardley, D. & Anderson, W. W. (1977). Drift or selection: a statistical test of gene frequency variation over generations. *Genetics* 87, 371–379.
- Schwarz-Sommer, Zs., Gierl, A., Cuypers, H., Peterson, P. A. & Saedler, H. (1985). Plant transposable elements generate the DNA sequence diversity needed in evolution. *EMBO Journal* 4, 591-597.
- Schwarz-Sommer, Zs., Shepherd, N., Tacke, E., Gierl, A., Rohde, W., Leclercq, L., Mattes, M., Berndtgen, R., Peterson, P. A. & Saedler, H. (1987). Influence of transposable elements on the structure and function of the A1 gene of Zea mays L. EMBO Journal 6, 287–294.
- Shapiro, J. A. (1979). Molecular model for the transposition and replication of bacteriophage Mu and other transposable elements. *Proceedings of the National Academy of Sciences USA* 76, 1933–1937.
- Sprague, G. F. (1946). Early testing of inbred lines of corn. Journal of the American Society of Agronomy 38, 108-117.
- Torkamanzehi, A., Moran, C. & Nicholas, F. W. (1988). Pelement-induced mutation and quantitative variation in *Drosophila melanogaster*: lack of enhanced response to selection in lines derived from dysgenic crosses. *Genetical Research* 51, 231–238.
- Vencovsky, R. (1978). Effective size of monoecious populations submitted to artificial selection. *Brazilian Journal of Genetics* 3, 181–191.
- Wessler, S. R., Baran, G., Varagona, M. & Dellaporta, S. L. (1986). Excision of Ds produces waxy proteins with a range of enzymatic activities. *EMBO Journal* 5, 2427–2432.
- Wilson, S. R. (1980). Analyzing gene-frequency data when the effective population size is finite. *Genetics* 95, 489–502.
- Zuber, M. S. & Darrah, L. L. (1980). 1979 U.S. corn germplasm base. In Proceedings of the 35th Annual Corn and Sorghum Research Conference. Chicago, 9–11 December, 1980, (ed. H. D. Loden and D. Wilkinson), pp. 234–249. Washington, DC: American Seed Trade Association.