OCTOBER, 1914.

THE

JOURNAL OF LARYNGOLOGY, RHINOLOGY, AND OTOLOGY:


A RECORD OF CURRENT LITERATURE

RELATING TO

THE THROAT, NOSE, AND EAR.

Printed and Published Monthly by

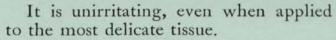
ADLARD & SON, Bartholomew Press, Bartholomew Close, London, E.C.



We have experimentally proved that Listerine is a powerful antiseptic, preventing the development of bacteria and decomposition of vegetable infusions.—*British Medical Journal*, May 3, 1890.

ANTISEPTIC of known and definite power, prepared in a form convenient for immediate use.

It is a saturated solution of boric acid, reinforced by the antiseptic properties of ozoniferous oils.



It does not coagulate serous albumen.

It is quite generally accepted as the standard antiseptic preparation for use where a poisonous or corrosive disinfectant can not be safely used.

It is particularly useful in the treatment of abnormal conditions of the mucosa, and admirably suited for a wash, gargle or douche in catarrhal conditions of the nose and throat.

In proper dilution, it may be freely and continuously used without prejudicial effect, either by injection or spray, in all the natural cavities of the body.

There is no possibility of poisonous effect through the absorption of Listerine.

A pamphlet descriptive of the antiseptic, and indicating its utility in medical, surgical and dental practice, may be had upon application to the manufacturers, Lambert Pharmacal Co., Locust and Twenty-first Streets, St. Louis, Missouri, U.S.A., or to their British Agents, Messrs. S. Maw, Son & Sons, 7–12, Aldersgate Street, London, Eng., but the best advertisement of Listerine is

LAMBERT

HARMACAL OMPAL

THE JOURNAL OF LARYNGOLOGY, RHINOLOGY, AND OTOLOGY.

Founded in 1887 by MORELL MACKENZIE and NORRIS WOLFENDEN.

PUBLISHED UNDER THE DIRECTION OF THE EDITORIAL COMMITTEE:

A. CHEATLE, F.R.C.S.

(Pres. Otol. Sect. Internat. Cong.).

DUNDAS GRANT, M.A., M.D., F.R.C.S. (London).

RICHARD LAKE, F.R.C.S.

J. MACINTYRE, M.B., C.M. (Glasgow).

Sir W. MILLIGAN, M.D., M.Ch. (Manchester).

DAN McKENZIE, M.D., F.R.C.S.E. (London),

To whom all communications should be addressed.

WITH THE CO-OPERATION OF THE STAFF OF ABSTRACTORS:

DRS. J. STODDART BARR (Glasgow), H. S. BIRKETT (Montreal), BRADY (Sydney, N.S. W.) JOHN DARLING (Edinburgh), DONELAN (London), CLAYTON FOX (London), J. S. FRASER (Edinburgh), PERRY GOLDSMITH (Toronto), THOS. GUTHRIE (Liverpool), A. HUTCHISON (Brighton), J. D. LITHGOW (Edinburgh), A. MCCALL (Bournemouth), CHICHELE NOURSE (London), M. G. PORTER (Edinburgh), PRICE-BROWN (Toronto),
KNOWLES RENSHAW (Manchester), LINDLEY SEWELL (Manchester),
ALEX. R. TWEEDIE (Nottingham), RAYMOND VEREL (Aberdeen),
C. E. WEST (London), G. HAROLD L. WHALE (London), WRIGHT (Bristol), and WYLIE (London).

AND THE ASSISTANCE OF

MR. GEORGE BADGEROW (London), DRS. J. BARR (Glasgow), HUGO FREY (Vienna) A. A. GRAY (Glasgow), GRAZZI (Florence), MIDDLEMASS HUNT (Liverpool),
A. BROWN KELLY (Glasgow), E. LAW (London), MASSEI (Naples),
D. PATERSON (Cardiff), URBAN PRITCHARD (London), F. A. ROSE (London),
A. SANDFORD (Cork), SENDZIAK (Warsaw), H. TILLEY (London), E. WAGGETT (London), R. WOODS (Dublin).

CONTRIBUTORS TO THIS NUMBER.

Mr. W. D. HARMER. Dr. Wm. Hill. DR. JOHN MACINTYRE.

MR. MACLEOD YEARSLEY. Dr. Birkett.

DR. ROGERS. MR. ALEX, R. TWEEDIE.

Mational Relief Fund.



To H.R.H. THE PRINCE OF WALES,

DUCKINGHAM	I ALACI	s, 120ND	ON.			
I beg to enclose £ National Relief Fund.	<i>:</i>	s.	d. as	a donation	to	the
Name						
Address						
					•	

The envelope containing this coupon need not be stamped.

CONTENTS.

Special Articles—	PAGE					
Diathermy in the Treatment of Inoperable Growths of the Nose and Throat.—W. D. HARMER—(With Plate)	481					
The Treatment of Inoperable Growths of the Nose and Throat by Radium.—Wm. Hill	487					
The Treatment of Inoperable Cases by means of X-rays.—John Macintyre	496					
Societies' Proceedings-						
ROYAL SOCIETY OF MEDICINE.—LARYNGOLOGICAL SECTION.—Communications by H. J. Davis, W. Stuart-Low, Herbert Tilley, Dan McKenzie, C. W. M. Hope, E. A. Peters, James Donelan Abstracts—						
Nose.—Vaso-motor Disturbances of the Upper Air Tract.—Some Notes on Hay Fever	510					
EAR.—A Case of Atrophy of the Ear associated with Mal-development of the Skull and Atrophy of the Facial Nerve	511					
Correspondence	512					
Notes and Queries	512					

Persistent Hæmorrhage.

coagulation of normal blood serum, containing the fibrin ferment necessary to produce coagulation of the blood, is of great service in all cases of hæmorrhage due to defective coagulation of the blood—e.g., epistaxis, pulmonary hæmorrhage, hæmorrhage during and after turbinectomy, tonsillotomy or other operation. Its administration is also indicated, prophylactically, prior to surgical or dental operations on hæmophiliac subjects.

MODE OF USE.—Dissolve the Coagulose in sterile, distilled water, and inject hypodermically; for application to accessible bleeding surfaces the powder may be dusted on sterile gauze.

FURTHER PARTICULARS WILL BE SUPPLIED ON REQUEST.

PARKE, DAVIS & CO., LONDON, W.

the best, most instructive and useful Journal going."

3d.

PUBLISHED
ON WEDNESDAYS.

3d.

THE

Clinical Journal

— A WEEKLY RECORD OF — CLINICAL MEDICINE & SURGERY

Wit eir Special Branches.

Ordinary Subscription Terms, payable in advance $\begin{cases}
52 \text{ weeks} & = 1.5 \\
26 & , & = 8 \\
42 & 42
\end{cases}$

3d. is

A SPECIAL REDUCTION OF TWENTY PER CENT.

is allowed on the above ordinary subscription terms to those subscribers signifying their intention of taking the Journal for not less than two years. 3d.

The Medical Publishing Company, Ltd., 23, Bartholomew Close, E.C.

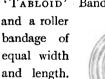
TEXTURÆ ANTIQUÆ, 18-SUMERIAN

'TABLOID' PLEATED COMPRESSED

Bandages and **Dressings**

Ideal for ambulance surgery. Unique in compactness and portability. Protective packings.

> The illustrations show the relative sizes of a 'TABLOID' Bandage







For complete list, see Wellcome's Medical Diary

Burroughs Wellcome & Co. LONDON



Ivory statuette of a Sumerian lady with hands crossed as in statues of Sumerian Royal personages. The Sumerian shawl, which forms part of the costume, is draped in the manner characteristic of the period, and is ornamented as shown in the border to this page. The grain of the ivory may be seen on the body of the dress. Date, circa 2000 B.C.

COPYRIGHT

