ANTHROPOGENIC RADIOCARBON IN THE EASTERN IRISH SEA AND SCOTTISH COASTAL WATERS

F. H. BEGG¹, G. T. COOK¹, M. S. BAXTER², E. M. SCOTT³ and MARTIN McCARTNEY⁴

ABSTRACT. ¹⁴C is produced as an activation product in nuclear reactors, and may be discharged to both the atmosphere and the marine environment during nuclear fuel reprocessing. In the UK, ¹⁴C is discharged, under license, into the Eastern Irish Sea by the British Nuclear Fuels plc (BNFL) reprocessing plant at Sellafield, Cumbria, northwest England, and is then transported into Scottish coastal waters. We analyzed intertidal biota samples to determine the effect of these discharges. The specific activities of ¹⁴C found in these samples indicate that the uptake and bioaccumulation of ¹⁴C is dependent on the type of organism and its feeding behavior. Measured ¹⁴C concentrations in mussels (*Mytilus edulis*) were higher than those in winkles (*Littorina littorea*), which were greater than those found in seaweed (*Fucus* spp.); maximum observed activities were ca. 7, 5 and 3.5 times the accepted current ambient level of 260 Bq kg⁻¹ C, respectively. Annual Nori (*Porphyra umbilicalis*) samples were analyzed for their ¹³⁷Cs, ²⁴¹Am and ¹⁴C contents; both the ¹³⁷Cs and ²⁴¹Am results correlated well with published Sellafield discharge data (r = 0.877 and 0.918, respectively), whereas there was no significant correlation between measured ¹⁴C activities and the discharge record, indicating increased complexity in the chemical and biological behavior of ¹⁴C or some discrepancy in the estimated discharge records.

Introduction

The natural equilibrium ¹⁴C concentration in the atmosphere, and subsequently, the oceans, has been perturbed over the last century by large injections of both stable and radioactive isotopes of carbon. A decrease of 2–3% due to fossil-fuel utilization by 1950 (Suess 1953, 1955) was overshadowed by inputs from nuclear weapons testing in the late 1950s and early 1960s (2.2–3.5 × 10¹⁷ Bq) (Lassey, Manning & O'Brien 1988; Taylor *et al.* 1990), from which time ~80% of the excess atmospheric ¹⁴C has been transferred to the surface and, ultimately, the deep oceans. Future inputs of anthropogenic ¹⁴C will depend on the growth and waste-management policies of the nuclear power industry. Current potential production is thought to be ~4 × 10¹⁴ Bq of ¹⁴C per year (Baxter, personal communication 1990; IAEA 1989), with 40% of this released directly into the atmosphere or the marine environment, and the remainder retained in the reactor until decommissioning. Many studies have been made on the likely discharges from nuclear establishments to the atmosphere (Kunz, Mahoney & Miller 1974, 1975; Magno, Nelson & Ellet 1975; Fowler *et al.* 1976; Moghissi & Carter 1977; Davis 1979; Beninson 1984; Kunz 1985) and the associated radiological implications to both local and global populations (Killough & Rohwer 1978; McCartney *et al.* 1986; McCartney 1987; McCartney, Baxter & Scott 1988a, b).

Although only a small proportion of the total ¹⁴C is discharged to the marine environment, ¹⁴C can be important for studying both the spatial distribution of a pollutant from a point source and the chemical behavior and fate of carbon within a near-shore environment. Ultimately, we can see the return of anthropogenic ¹⁴C to mankind *via* the marine food chain. Also, sources of anthropogenic ¹⁴C, such as Sellafield, in northwest England, offer a unique opportunity to study the carbon cycle in great detail on a local scale, with the potential for determining relative transfers and fluxes between the numerous global carbon reservoirs.

Although ¹⁴C is produced in small quantities relative to other radionuclides, such as the fission products, ⁹⁰Sr and ¹³⁷Cs, McCartney, Baxter and Scott (1988a) indicated that anthropogenic ¹⁴C will

¹Scottish Universities Research and Reactor Centre, East Kilbride, G75 0QU Scotland

²IAEA International Laboratory of Marine Radioactivity, Principality of Monaco, MC 98000

³Department of Statistics, University of Glasgow, Glasgow, G12 8QQ Scotland

⁴Ministry of Agriculture, Fisheries and Food, Directorate of Fisheries Research, Pakefield Road, Lowestoft, Suffolk NR33 0HT England

be radiologically significant on a global scale, delivering one of the highest collective effective dose equivalent commitments (CEDEC) to the global population, due to its long half-life and high mobility in the environment. Although discharge to the oceans reduces the dose slightly because of a longer residence time and, hence, more decay prior to human uptake (McCartney, Baxter & Scott, 1988a), ¹⁴C will remain a radiologically important nuclide produced by the nuclear industry, unless alternative waste-management policies are implemented.

During nuclear fuel reprocessing at Sellafield, ¹⁴C is released both to the atmosphere as ¹⁴CO₂ (~90%) and into the Eastern Irish Sea (~10%) via low-level liquid effluent discharges. The chemical form of the marine discharge is unknown but is thought to be a carbonate. The Sellafield site has been in operation since 1952, but has routinely monitored the amount of ¹⁴C discharged only since 1 January 1984 (British Nuclear Fuels plc (BNFL) 1985). Discharge data published prior to this date are best-estimate values.

In an attempt to determine the fate of Sellafield-derived ¹⁴C, we undertook a comprehensive study of the marine environment. We collected and analyzed a wide variety of samples, representing the biological and chemical forms present, to understand the processes occurring between them. Other areas of this study have focused on the distribution of ¹⁴C in the water column, including the specific activities associated with the biogeochemical fractions (Begg *et al.* 1991). We are also studying phytoplankton, bottom-dwelling fish and intertidal and bottom sediments to determine the fate of Sellafield-derived ¹⁴C. We focus here on the intertidal biota samples, and aim to answer three main questions:

- 1. Whether the study of intertidal biota and their utilization of different carbon pools as a source of nutrients can help determine the form of the ¹⁴C discharged from Sellafield. Although our samples could also be used to calculate the possible radiological hazard to local populations consuming shellfish from the vicinity of Sellafield, our major goal is to understand the chemistry and cycling of this anthropogenic ¹⁴C.
- 2. To measure the geographical extent of the transport of Sellafield-derived ¹⁴C from the discharge location, using the selected organisms as indicators of the levels of ¹⁴C either dissolved in the water column or as particulate material.
- 3. Whether previously estimated discharge data could be validated from a series of Nori (*Porphyra umbilicalis*) samples collected between 1967 and 1988. This would provide a more accurate record of past inputs into UK coastal waters and perhaps could be used in future mathematical models.

MATERIALS AND METHODS

Organism Selectivity as a Guide to the Chemical Form of Sellafield-Derived 14C

We collected three organism types, mussels (Mytilus edulis), winkles (Littorina littorea) and seaweed (Fucus spp.), from 19 sites on a coastal transect from Earnse Point, 40 km south of Sellafield, north to Inverkip in the Clyde Sea area (Fig. 1), from November 1988 to February 1989. Mussels are filter feeders that retain particulate matter from the water column; winkles graze particulate matter deposited by seawater on large seaweeds and algae-covered rocks, whereas during photosynthesis, seaweed can directly utilize the inorganic carbon that is dissolved in the seawater. It is also feasible for seaweed to use atmospheric carbon during periods of low water.

Intra-site differences in ¹⁴C concentrations between these species will reflect the specific activity of the carbon reservoirs that are the main sources of carbon for biological uptake; mussels will reflect the level of ¹⁴C associated with the particulate matter suspended in the water column, where-

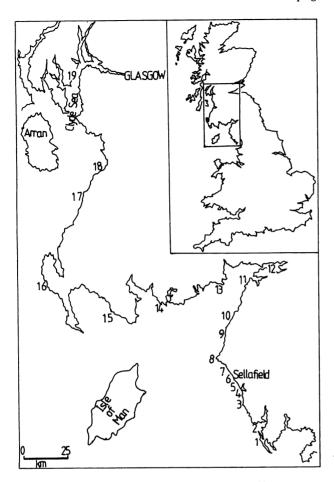


Fig. 1. Map of the study area showing the locations selected for intertidal biota sample collection November 1988-February 1989

as winkles will reflect the concentration of ¹⁴C in the particulate matter deposited on surfaces by the surrounding water together with some seaweed-derived activity. Specific activities in seaweed should reflect those in the dissolved inorganic carbon (DIC) phase of seawater.

To complete this study, samples of shell material from both mussels and winkles from selected sites were also analyzed for their ¹⁴C activity. Tanaka, Monaghan and Rye (1986) showed that 23–68% of molluscan shell material derived from metabolic carbon rather than DIC in the water column. Hence, Sellafield-derived ¹⁴C should be incorporated into the shells of mollusks growing in the vicinity, and their specific activity will reflect the ¹⁴C concentrations of both the surrounding DIC and that accumulated by the organism.

Spatial Distribution of Sellafield-Derived 14C

Biota samples for the determination of organism selectivity were collected over an extensive geographical area to assess the spatial distribution of Sellafield-derived ¹⁴C. We felt that this, in turn, would help us determine the chemical form of the ¹⁴C during transport and the general behavior of carbon in the coastal marine environment.

Temporal Distribution of Sellafield-Derived ¹⁴C

BNFL started monitoring and quantifying their discharges of ¹⁴C from Sellafield in 1984. In an attempt to evaluate the release of ¹⁴C to the Eastern Irish Sea prior to this date, the Ministry of

Agriculture, Fisheries and Food, Lowestoft (MAFF) submitted for analysis a suite of Nori samples collected at Seascale (2 km south of Sellafield) from 1967–1988, as part of their aquatic monitoring program. These samples were also analyzed for ¹³⁷Cs and ²⁴¹Am to ascertain whether they reflected the discharges associated with Sellafield. ¹³⁷Cs and ²⁴¹Am were selected, as both are anthropogenic (Sellafield being the only major source in this area), and exhibit two extreme forms of behavior in the water column – ¹³⁷Cs is known to be conservative and remain in the water column (Pierson 1988), whereas ²⁴¹Am is very particle-reactive and accumulates in areas of active sedimentation (Mackenzie, Scott & Williams 1987; McDonald *et al.* 1990).

Sample Analysis Procedures

In the laboratory, we separated mussel and winkle flesh from the shells. The flesh and seaweed samples were then washed in 0.5 M HCl to remove any extraneous carbonate material from their surfaces, rinsed in distilled water and dried to a constant weight at 60°C. For ¹⁴C analysis, a representative 15–20 g of each sample were combusted in an oxygen-rich atmosphere in a high-pressure combustion vessel, as described by Barker, Burleigh and Meeks (1969). The resultant CO₂ was collected and converted to benzene, for liquid scintillation counting (LSC), *via* lithium carbide and acetylene (Barker 1953). The shell underwent an initial controlled hydrolysis to remove the outer 20% prior to ¹⁴C analysis, to remove any extraneous material. The remaining material was hydrolyzed using 4 M HCl and, again, the resulting CO₂ was converted to benzene for LSC. When received from MAFF, the Nori samples were already dried and ground. Prior to combustion for ¹⁴C analysis, 25 g of each sample were counted on a high-resolution reverse electrode germanium (HpGe) detector for the γ-ray emitting radionuclides, ¹³⁷Cs and ²⁴¹Am.

RESULTS AND DISCUSSION

All 14 C concentrations are reported as specific activities (Bq kg $^{-1}$ C), corrected for fractionation, relative to the international standard, NBS Oxalic Acid II. δ^{13} C values are determined relative to the international PDB standard used in all carbon isotope studies and are quoted as per mil (‰) differences from the standard. The biota sample results are also shown as Δ^{14} C values in the figures. The current accepted ambient 14 C concentration in the atmosphere is 260 Bq kg $^{-1}$ C, and although surface oceans are widely considered to have only 96% (NCRP 1985) of the atmospheric specific activity (due to differences in the rates of uptake and loss of 12 CO $_2$, 13 CO $_2$ and 14 CO $_2$ across an air/water boundary), biota samples collected on the northwest coast of Scotland, where no anthropogenic inputs of 14 C occur, suggest that a baseline value of 260 Bq kg $^{-1}$ C is realistic for this study of the environmental impact of Sellafield-derived 14 C on the marine system.

Organism Selectivity as a Guide to the Chemical Form of Sellafield-Derived 14C

All the biota samples analyzed to date have shown ¹⁴C concentrations above the baseline value of 260 Bq kg⁻¹ C (Table 1). Figure 2 illustrates the ¹⁴C concentrations found in the three sample types collected at the sites closest to Sellafield (locations 1–13). It is immediately apparent that the level of ¹⁴C present in the organic material is greatly influenced by the type of organism analyzed.

At each site, mussels consistently showed the highest observed specific activities and seaweeds the lowest. This trend diminishes somewhat with distance from the point of discharge, as all three sample types appear to reach a common activity of 275–280 Bq kg⁻¹ C at the sampling sites farther north within the Clyde Sea area. This common activity is not observed at the southerly sampling stations, where organism selectivity is still apparent. Extrapolation of Figure 2 would indicate that a common specific activity would be obtained if the sampling transect was extended to 50–60 km from Sellafield.

TABLE 1. Specific Activities (Bq kg⁻¹ C ± 1σ) Measured in Coastal Biota Samples

Site			Specifi	ic Activity	(Bq kg ⁻¹ C \pm 1 σ)
no.	Location	Distance	Mussels	Winkles	Seaweed
1	Earnse Point	37.8 km South	601.15 ± 2.00	501.28 ± 1.88	352.95 ± 1.54
2	Haverigg	30.3 km South	NA	NA	356.66 ± 1.61
3	Annaside	19.8 km South	NA	NA	433.28 ± 1.87
4	Ravenglass	10.8 km South	1542.91 ± 5.94	NA	756.41 ± 3.43
5	Drigg	6.5 km South	1708.73 ± 4.93	1386.22 ± 4.44	NA
6	Sellafield	0	1779.10 ± 6.58	983.68 ± 4.23	937.42 ± 3.38
7	Nethertown	5 km North	1412.62 ± 4.20	988.42 ± 4.66	527.35 ± 3.41
8	St. Bees	10.2 km North	NA	NA	469.61 ± 1.45
9	Workington	30 km North	NA	453.32 ± 2.17	343.33 ± 2.20
10	Maryport	38.5 km North	NA	NA	331.20 ± 2.02
11	Silloth	52 km North	NA	NA	325.47 ± 1.18
12	Bowness-on-Solway	58 km North	NA	NA	286.55 ± 3.38
13	Rockcliffe	77 km North	449.04 ± 1.89	330.80 ± 1.28	297.81 ± 1.08
14	Auchenlarie		401.07 ± 1.57	348.24 ± 1.30	311.23 ± 1.71
15	Port William		NA	NA	314.91 ± 1.25
16	Port Patrick		NA	NA	281.91 ± 1.06
17	Girvan		281.96 ± 1.30	NA	283.75 ± 1.06
18	Ayr		272.48 ± 0.94	280.69 ± 1.25	274.87 ± 0.96
19	Inverkip		281.96 ± 1.30	280.18 ± 1.10	272.99 ± 1.16

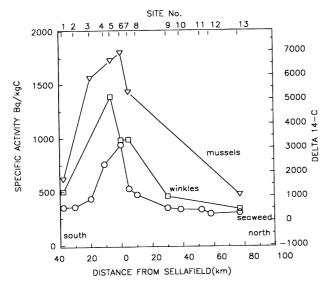


Fig. 2. Specific activities measured in biota samples collected along a coastal transect in the immediate vicinity of Sellafield

The highest observed specific activities for mussels (1779 Bq kg⁻¹ C) and seaweed (937 Bq kg⁻¹ C) were found at Sellafield, whereas that for winkles (1386 Bq kg⁻¹ C) was found 6.5 km to the south at Drigg. These values correspond to specific activities *ca.* 7, 3.5 and 5 times the accepted current baseline value of 260 Bq kg⁻¹ C, and indicate some degree of organism selectivity occurring in the uptake of anthropogenic ¹⁴C due to differences in feeding behavior. ¹⁴C enhancements were also found in both mussel and winkle shells, but these were less than those found in the

corresponding organic matter, e.g., 1207 Bq kg⁻¹ C_{inorg} and 1779 Bq kg⁻¹ C_{org} in Sellafield mussels, 1100 Bq kg⁻¹ C_{inorg} and 1386 Bq kg⁻¹ C_{org} in Drigg winkles. The lower activity in the inorganic matter may reflect the fact that the shell carbon accumulates throughout the entire lifespan of the organism, whereas the organic tissue is subject to turnover at a rate that is organism-specific. Tanaka, Monaghan and Rye (1986) found that the mollusk shells reflected the incorporation of metabolic organic carbon in conjunction with uptake of DIC from the water column. Hence, this may also explain the differences found between the inorganic and organic carbon specific activities in our samples. From these results, it appears that the discharges of ¹⁴C from Sellafield are mainly, if not solely, in a dissolved inorganic form, which can be taken up by biota in the vicinity and incorporated into both the inorganic shell and the organic flesh of the organism. Further analyses on biogeochemical phases of the water column support this interpretation, as enhancements of ¹⁴C are not found in either the dissolved or particulate organic carbon fractions, but levels above the current ambient background are observed in the DIC fraction (Begg et al. 1991).

From 1952 to 1984, when actual discharges were monitored, ¹⁴C discharges from Sellafield have appeared to be relatively constant (R. Atherton, personal communication 1988). Thus, differences in the lifespans of the three biota types are unlikely to be major contributory factors to the observed activity trends. Hence, the results indicate that the specific activity of ¹⁴C in the particulate phase of the water column must be higher than that in the DIC. We have found no evidence of this during the study of the biogeochemical phases in the water column (Begg *et al.* 1991). However, the water samples were collected in December 1989 during a winter sampling cruise, and the source of ¹⁴C-enriched particulate matter may be seasonally dependent, *i.e.*, phytoplankton that photosynthesize in the general Sellafield area during the summer months. Although the observed specific activities in the DIC (268–575 Bq kg⁻¹ C) do not approach those found at corresponding sites in the mollusks, one must remember that the water was sampled and analyzed at one time only, whereas the biota represent an integrated accumulation throughout their lifetimes.

Spatial Distribution of Sellafield-Derived 14C

The effect of ¹⁴C discharges from Sellafield can be seen as far north as the Clyde Sea area, although the interorganism variation is negligible. Figure 2 shows the results obtained for the three organisms collected from 40 km south to 80 km north, indicating that, although the highest levels are found in the immediate vicinity of Sellafield, movement of the radionuclide does occur both to the north and south of the release point. For mussels and seaweed, the specific activities sharply decrease directly to the north of Sellafield – much more obviously than to the south – indicating that the transport of ¹⁴C in the water column reflects the predominant residual surface currents in the area. These tend to follow the coastline south before turning to flow northward out of the Eastern Irish Sea *via* the North Channel (Dickson & Boelens 1988). In the case of winkles, where the maximum activity is found south of Sellafield, this mirroring of the local currents is more pronounced, although more sampling locations need to be considered to determine the rate of decline in activity to the south. This similarity in distribution points to a common source of ¹⁴C for all three organisms within the study area.

We considered two parameters in an attempt to model empirically this observed variation, namely, the distance and direction from the point of release. For the mussels and winkles, >90% of the observed variation could be explained in terms of distance alone. For seaweed, the concentrations were best explained when both distance and direction were taken into account, which may indicate the use of atmospheric CO₂ during periods of low water.

TABLE 2. Sellafield Discharges and Measured Activities in Nori (Porphyra) at Seascale

			(()			
	14C		137Cs		²⁴¹ Am	cm.
	Activity	Discharges	Activity	Discharges	Activity	Discharges
Year	(Bq kg ⁻¹ C ± 1 σ)	(TBq)	$(mBq g^{-1} \pm 1 \sigma)$	(TBq)	(mBq $g^{-1} \pm 1 \sigma$)	(TBq)
1967	379.07 ± 1.53	0.50	34.51 ± 2.42	150	40.61 ± 9.54	17.09
1968	451.52 ± 1.55	0.75	131.50 ± 3.02	371	528.09 ± 3.17	21.13
1969	541.35 ± 3.48	0.83	175.86 ± 3.34	444	450.13 ± 5.40	14.43
1970	556.48 ± 1.82	1.1	609.20 ± 6.09	1154	68.66 ± 2.65	19.09
1971	487.31 ± 1.71	1.2	753.85 ± 6.78	1325	407.79 ± 5.30	37.67
1972	387.03 ± 1.57	1.4	405.84 ± 4.46	1289	1290.69 ± 5.16	79.51
1973	712.86 ± 2.02	6.0	874.25 ± 6.12	292	1269.73 ± 12.70	109.19
1974	372.75 ± 1.41	0.79	2355.85 ± 9.42	4061	1661.14 ± 4.98	118.25
1975	461.84 ± 1.69	1.1	1310.58 ± 7.86	5231	698.45 ± 23.05	36.25
1976	333.10 ± 1.44	1.1	1586.87 ± 7.93	4289	202.87 ± 3.65	11.95
1977	421.34 ± 1.39	0.77	2759.18 ± 11.04	4478	502.52 ± 18.56	3.66
1978	449.36 ± 1.73	0.83	1715.32 ± 8.58	4088	297.08 ± 4.75	7.92
1979	471.60 ± 1.48	1.1	1192.83 ± 8.35	2562	359.94 ± 23.04	7.84
1980	1010.18 ± 2.77	1.1	1294.79 ± 9.06	2966	289.34 ± 4.63	8.25
1981	678.61 ± 2.18	NA	650.24 ± 5.85	2357	559.64 ± 52.61	8.77
1982	537.60 ± 1.62	NA	277.09 ± 4.99	2000	77.28 ± 2.40	6.4
1983	602.13 ± 2.09	NA	357.83 ± 4.29	1200	98.30 ± 19.56	2.22
1984	NA	0.7	280.36 ± 3.64	434	98.90 ± 13.06	2.3
1985	544.32 ± 1.82	1.3	233.94 ± 3.81	325	96.23 ± 19.34	1.6
1986	527.46 ± 1.93	2.6	204.28 ± 2.86	17.9	53.15 ± 2.07	1.3
1987	462.36 ± 1.59	2.1	68.89 ± 1.86	11.88	58.08 ± 2.61	0.65
1988	606.63 ± 1.91	3.0	42.73 ± 1.58	13.3	62.29 ± 2.12	0.75

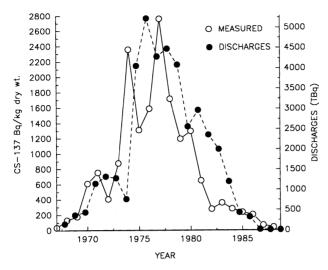


Fig. 3A. ¹³⁷Cs activities in the annual *Porphyra* samples collected at Seascale 1967–1988 shown with the published ¹³⁷Cs discharge data from Sellafield

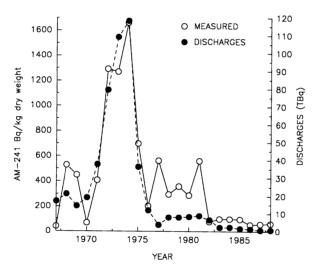


Fig. 3B. ²⁴¹Am activities measured in the annual *Porphyra* samples collected at Seascale 1967–1988 shown with the published ²⁴¹Am discharge data from Sellafield

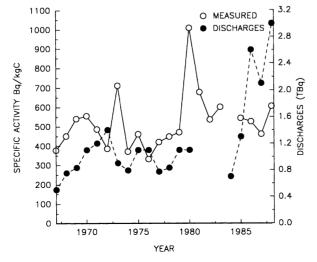


Fig. 3C. ¹⁴C specific activities measured in the annual *Porphyra* samples collected at Seascale 1967–1988 shown with the published ¹⁴C discharge data from Sellafield

Temporal Distribution of Sellafield-Derived ¹⁴C

Sellafield discharges a wide variety of both activation and fission products that have no natural production pathway and exhibit a varied pattern of chemical behavior. We measured two such anthropogenic radionuclides, 137 Cs (conservative) and 241 Am (particle-reactive), to determine the suitability of the chosen samples for a temporal study. Both have shown excellent agreement between the published discharge data and the activities measured using γ -ray spectroscopy (Table 2; Figs. 3A, B). The correlation coefficients (r) obtained for the measured activities and their relevant discharge data were 0.877 and 0.918, respectively, which indicate that the Nori samples significantly reflect the levels of discharge in any given year for these particular nuclides.

Figure 3C illustrates the relationship observed between the 14 C specific activities as measured in the Nori samples and the discharge data released by BNFL. The correlation coefficient obtained in this case (r = 0.153) is not significant, which precludes these samples from being used to reconstruct the discharge record of 14 C into the marine environment from Sellafield.

Inclusion of influences from the atmosphere and hence, the bomb-produced ¹⁴C, over this time period does not improve the correlation coefficient, but problems still arise in matching the observed activities to the published discharge data. Previous work has shown that the activities measured in seaweed are considerably greater than those measured in the DIC fraction of the water column (Begg *et al.* 1991), indicating a bio-accumulation effect, which is likely to overshadow small variations resulting from differences in the levels of discharge.

To minimize seasonality effects, all samples were collected from March through June in each year. However, there is no information on the regularity or timing of ¹⁴C discharges. Because ¹⁴C is obviously much more "biologically involved" than either ¹³⁷Cs or ²⁴¹Am, the seasonality of the discharges may be more important and, thus, could partially account for the poor correlation.

CONCLUSIONS

Biota samples from an area 40 km south of Sellafield northwards into the Clyde Sea are enriched in ¹⁴C. A common activity 15–20 Bq kg⁻¹ C above the accepted baseline value is reached at sites farthest from Sellafield. Despite the fact that the activities in mussels (exclusively filter feeders) are the highest, we found no evidence of enriched particulate carbon in the water column (Begg et al. 1991). This suggests that the particulate matter is seasonal, i.e., phytoplankton, and work is now in progress to obtain and analyze such material. Of course, we do not rule out the possibility that some of the Sellafield discharge is in the form of particulate carbon, although it appears that most of the discharged ¹⁴C enters the DIC phase of the water column.

Although both ¹³⁷Cs and ²⁴¹Am measured in annually collected Nori showed excellent correlations with published Sellafield discharges, no such correlation was observed with ¹⁴C, thus precluding the use of these samples to help reconstruct past ¹⁴C discharges. This is likely to be a reflection of the more complex biological involvement of ¹⁴C rather than discrepancies in the reported discharge data, although the latter cannot be totally ruled out.

ACKNOWLEDGMENTS

We would like to thank MAFF for supplying, and Joe Toole for helping in the γ-spectroscopy analysis of the Nori samples, and Philip Naysmith for assistance in the ¹⁴C analysis. One of us (F.H.B.) would like to thank The Natural Environment Research Council for funding this project.

REFERENCES

- Barker, H. 1953 Radiocarbon dating: Large-scale preparation of acetylene from organic material. *Nature* 172: 631-632.
- Barker, H., Burleigh, R. and Meeks, N. 1969 New method for the combustion of samples for radiocarbon dating. *Nature* 221: 49-50.
- Begg, F. H., Baxter, M. S., Cook, G. T., Scott, E. M. and McCartney, M. 1991 Anthropogenic ¹⁴C as a tracer in western U.K. coastal waters. *In Kershaw*, P. J. and Woodhead, D. S., eds., *Radionuclides in the Study of Marine Processes*. London, Elsevier Applied Science: 52-60.
- Beninson, D. J. 1984 Production, release and means of control of C-14 in heavy water reactors. Report to IAEA's Coordinated Research Programme on Carbon-14 from Nuclear Facilities. Vienna, IAEA, Contract 3247/R2/CF.
- British Nuclear Fuels plc 1985 Annual report on radioactive discharges and monitoring of the environment 1984.
- Davis, W., Jr. 1979 Carbon-14 production in nuclear reactors. In Carter, A. A. and Kahn, B., eds., Management of Low-Level Radioactive Waste. Oxford, Pergamon Press: 151-191.
- Dickson, R. R. and Boelens, R. G. V., eds. 1988 The status of current knowledge of anthropogenic influences in the Irish Sea. International Council for the Exploration of the Sea (Denmark). Co-operative Research Report 155.
- Fowler, T. W., Clark, R. L., Gruhlke, J. M. and Russel, J. L. 1976 Public health considerations of carbon-14 discharges from the light-water-cooled nuclear power industry. US Environmental Protection Agency Report. ORP-TAD-76-3. Springfield, Virginia, NTIS.
- IAEA 1989 IAEA Bulletin 31(1) Quarterly Journal of the IAEA, Vienna.
- Killough, G. G. and Rohwer, P. S. 1978 A new look at the dosimetry of ¹⁴C released to the atmosphere as carbon dioxide. *Health Physics* 34: 141-59.
- Kunz, C. O. 1985 ¹⁴C discharges at three light water reactors. *Health Physics* 49: 25-35.
- Kunz, C. O., Mahoney, W. E. and Miller, T. W. 1974 Carbon-14 gaseous effluent from pressurised water reactors. In Population Exposures, Proceedings of the 8th Midyear Topical Symposium of the Health Physics Society. US Atomic Energy Commission Report CONF-4018. Springfield, Virginia, NTIS: 229-234.
- _____1975 Carbon-14 gaseous effluents from boiling water reactors. *Transactions of the American Nuclear Society* 21: 91-92.
- Lassey, K. R., Manning, M. R. and O'Brien, B. J. 1988 Assessment of the inventory of carbon-14 in the oceans: An overview. *In* Inventories of Selected Radionuclides in the Oceans. IAEA, Vienna, IAEA-TECDOC-481.

- Mackenzie, A. B., Scott, R. D. and Williams, T. M. 1987 Mechanisms of northwards dispersal of Sellafield waste. *Nature* 329: 42-45.
- Magno, P. J., Nelson, C. B. and Ellet, W. H. 1975 A consideration of the significance of C-14 discharges from the nuclear power industry. *In First*, M. W., ed., Proceedings of the 13th AEC Air Cleaning Conference. *US Atomic Energy Commission Report* CONF-740807. Springfield, Virginia, NTIS: 1047-1055.
- McCartney, M. (ms.) 1987 Global and local effects of ¹⁴C discharges from the nuclear fuel cycle. Ph.D. thesis, University of Glasgow.
- McCartney, M., Baxter, M. S., McKay, K. and Scott, E. M. 1986 Global and local effects of ¹⁴C discharges from the nuclear fuel cycle. *In Stuiver*, M. and Kra, R. S., eds., Proceedings of the 12th International ¹⁴C Conference. *Radiocarbon* 28(2A): 634-643.
- McCartney, M., Baxter, M. S. and Scott, E. M. 1988a Carbon-14 discharges from the nuclear fuel cycle: 1. Global effects. *Journal of Environmental Radioactivity* 8: 143-155.
- _____1988b Carbon-14 discharges from the nuclear fuel cycle: 2. Local effects. *Journal of Environmental Radioactivity* 8: 157–171.
- McDonald, P., Cook, G. T., Baxter, M. S. and Thomson, J. C. 1990 Radionuclide transfer from Sellafield to South-West Scotland. *Journal of Environmental Radioactivity* 12(3): 285-298.
- Moghissi, A. A. and Carter, M. W. 1977 Global Impact of carbon-14 from nuclear reactors. In *Proceedings of* the 4th International Congress of the International Radiation Protection Association. Paris, France: 949-951.
- NCRP 1985 Carbon-14 in the environment. Recommendations of the National Council on Radiation Protection and Measures. NCRP Report 81.
- Pierson, D. H. 1988 Artificial radioactivity in Cumbria: summary of an assessment by measurement and modelling. *Journal of Environmental Radioactivity* 6: 61-75.
- Suess, H. E. 1953 Natural radiocarbon and the rate of exchange of carbon dioxide between the atmosphere and the sea. In Aldrich, W., ed., Proceedings of the 1st Conference on Nuclear Processes in Geologic Settings. Chicago, University of Chicago Press: 52-56.
- _____1955 Radiocarbon concentration in modern wood. Science 122: 415.
- Tanaka, N., Monaghan, M. C. and Rye, D. M. 1986 Contribution of metabolic carbon to molluse and barnacle shell carbonate. *Nature* 320: 520-523.
- Taylor, D. M., Moroni, J. P., Snihs, J.-O. and Richmond, C. R. 1990 The metabolism of ³H and ¹⁴C with special reference to radiation protection. *Radiation Protection Dosimetry* 30(2): 87-93.