<u>VOL. III.—1889.</u> THE JOURNAL

OF

LARYNGOLOGY

AND

RHINOLOGY:

AN ANALYTICAL RECORD OF CURRENT LITERATURE RELATING TO THE THROAT AND NOSE.

EDITED BY

SIR MORELL MACKENZIE, M.D. Lond.

AND

R. NORRIS WOLFENDEN, M.D. Cantab.

WITH THE CO-OPERATION OF

DR. JOHN N. MACKENZIE (BALTIMORE) DR. BRYSON DELAVAN (NEW YORK) DR. W. PORTER (ST. LOUIS) DR. JOAL (MONT DORE) PROF. MASSEI (NAPLES) PROF. GUYE (AMSTERDAM) DR. CAPART (BRUSSELS) DR. CONSTANTIN KARWOWSKI (WARSAW) DR. BARCLAY J. BARON (BRISTOL)

DR. VALERIUS IDELSON (BERNE) DR. MICHAEL (HAMBURG) PROF. RAMON DE LA SOTA Y LASTRA (SEVILLE) DR. HOLGER MYGIND (COPENHAGEN) DR. SMYLY (DUBLIN) DR. DAVID COLLINGWOOD (SYDNEY) DR. G. W. MAJOR (MONTREAL) DR. MAXWELL ROSS (EDINBURGH)

AND

Dr. G. HUNTER MACKENZIE (Edinburgh).

Published Monthly.

LONDON : R. ANDERSON & CO., P. BLAKISTON, SON & CO., CHARING CROSS, S.W.

PHILADELPHIA:

1012, WALNUT STREET.

C

- Original Articles, p. 131.—On the Relative Merits of Early and Late Trachcotomy in Chronic Disease of the Larynx, by Dr. LENNOX BROWNE. Syphilitic Fibroid Degeneration of the Nasal Passages and Pharynx, by Dr. J. N. MACKENZIE.
- Dr. J. N. MACKENZIE.
 Therapeutics, &c., p. 141.—JACOBI: Therapeutics of Infancy. HUBER: Intubation. ROBB: Idiosyncrasy to Antipyrin. SPURGIN: Antifebrin. LANCET: Poisoning by Chlorate of Potash. *Ibid.*: Hot Air in Phthisis. *Ibid.*: Inhalations. WILLIAMS: Value of Inhalations. LANCET: Hydrofluoric Acid in Phthisis. ALLBUTT: Davos. SQUIRE: Sulphur Springs of Great Britain. LOWE: High Altitudes in Consumption. DENISON: Climate for Phthisis. CAUDWELL: Death from Chloroform. GODFREY and COOKE: Chloride of Ammonium Inhaler. WOOD: Nasal Bougies. SADLER: Catarhal Fever. ANON.: Egyptian Cigarettes. RINGWOOD: Concurrence of Febrile Diseases. BOND: Scarlatinoid Diseases. LANCET: Back-to-Back Houses. SANDWITH: Dengue in Egypt. LANCET: Dust in Flour Mills. CARTER: Uremia. BEALE: Typhoid, Measles, Parotitis, &c. PEARSON: Cigarette Smoking. LANCET: *Ibid.*, MURRAY: Sporadic Scarlet Fever. CALATREVENO: Whooping Cough.
- in Flour Mills. CARTER: Uræmia. BEALE: Typhoid, Measles, Parotitis, &c. PEARSON: Cigarette Smoking. LANCET: *Ibid.* MURRAY: Sporadic Scarlet Fever. CALATREVENO: Whooping Cough. **Diphtheria**, p. 148.—AIRY: Epidemic at Buxted. GRIFFITHS: A Lustrum at St. George's Hospital. LAMARTINE: Diphtheria and Asphyxia in an Adult. LANCET: Wanton spread. *Ibid.*: Diphtheria and Cow Disease. WRIGHT: Diphtheria and Scarlet Fever. GROVES: Diphtheria. LENNANDER: Croup and Diphtheria. BLAXALL: Diphtheria at Midsomer. GONZALEZ: Diphtheria. PULAWSKI: Treatment. OSUNA: Treatment by Pilocarpine. PARKER: Surgical Treatment. PEINADO: Caustics in Diphtheria. NEALE: Diphtheria and Diabetes. JACOBI: Nature and Treatment of Diphtheria. JOHANNESSEN: Diphtheria in Norway. CALDWELL: Hydronaphthol, Papain, and Hydrochloric Acid in Diphtheria. KRAUSS: Diphtheritic Paralysis.
- somer. GONZALEZ: Diphtheria. PULAWSKI: Treatment. OSUNA: Treatment by Pilocarpine. PARKER: Surgical Treatment. PEINADO: Caustics in Diphtheria. NEALE: Diphtheria and Diabetes. JACOBI: Nature and Treatment of Diphtheria. JOHANNESSEN: Diphtheria in Norway. CALDWELL: Hydronaphthol, Papain, and Hydrochloric Acid in Diphtheria. KRAUSS: Diphtheritic Paralysis.
 Mouth, Tonsils, Pharynx, &c., p. 156.—VAUGHAN, ACKLAND: Papilloma of Check. KAMEN: Bacilli of Syphilis. THOMSON and ILLING-WORTH: Salivation. BELIN: Glossolabial Spasm. FOULIS: On raising the Tongue, Epiglottis, &c. YOUNG and HOLDERNESS: CADDELL and O'CONNOR: Syphilitic Ulceration of Tongue. SPICER: The Tonsils, their Functions, &c. CZAJKOWSKI: Idiopathic Catarrhal Angina. BEEHAG: Pharyngeal Catarrh. BLACKADER: Retro-Pharyngeal Abscesses. FENWICK: Retro-Pharyngeal Tumours. AVENDANO, FLINN: (Esophageal Stricture. STEELE: Deficient Cisophagus.
- Nose, Naso-Pharynx, &c., p. 163.—NATIER: Hay Fever. PRZEDBORSKI:
 Hypertrophic Rhinitis. DANIEL and PETERS: Paroxysmal Sneezing.
 MAJOR: Sarcoma of Nose. MIRó: Foreign Bodies in Nose. GOMEZ:
 Ozæna. BROWNE: Adenoid Growths. HILL: The Pharyngeal Tonsil.
 FALCó: Nasal Pharyngeal Fibroma. MATHESON: Stammering and
 Stuttering.
- Larynx, p. 166. SREBRNY: Foreign Bodies. WANHAM: Intubation. HUTCHINSON: Acute Necrotic Perichondritis. BASSOLS PRIM: Treatment of Laryngeal Phthisis. SOKOLOWSKI: Laryngeal Phthisis. the Ventricle. SREBRNY: Laryngitis Hæmorrhagica. SOKOLOWSKI: PRZEDBORSKI: Hernias of Phlegmonous Laryngitis. MALINOWSKI: Syphilitic Stenosis. OLIUSZEWSKI: Syphilis of the Larynx. FRAENKEL: Laryngeal Cancer. STREITER: Thyrotomy. ARGUMOSA: Foreign Bodies in Trachea.
- Neck, Thyroid, &c., p. 173.—CHRÉTIEN: Thyroidectomy. DROBINK, MÜNK, KOCHER: Extirpations of Thyroid Gland. BOSE: Artificial Anæmia during Operations on the Thyroid Gland. ARMSTRONG: Fibroid Tumour of Thyroid. *Ibid.*: Exophthalmic Goitre. LEWIS: Cellulitis of Neck.
- New Preparations, p. 175.—Jeyes' Surgical Soap. Van Houten's Cocoa. The Pinol Dry Inhaler.
- Notes, p. 176.—The British Laryngological and Rhinological Association. New Collaborators.

THE KEPLER SOLUTION

Compared with Emulsions of Cod Liver Oil.

An Ideal Form of Fat.

Cod Liver Oil rarely agrees when taken plain or on an empty stomach; in either case it is apt to derange the digestive organs, and even cause vomiting and diarrhœa. The more intimately fat

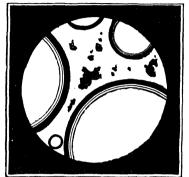


PLATE I.-A FAIR EXAMPLE OF THE COD LIVER OIL EMULSIONS OF THE MARKET, MAGNIFIED 400 DIAMETERS.

is incorporated with the food we cat the more likely is it to agree with the stomach. Realising this, manufacturers have resorted to alkalies, etc., to sub-divide cod liver oil, and lost sight of the



PLATE II.-- EMULSION OF OIL AND MILK, MAGNIFIED 400 DIAMETERS.

fact that it is a food. The adjuvants were objectionable, and the mixtures oily, exciting disgust. "In all oil emulsions oil globules can, as a rule, be discovered without difficulty" (Godwin Clayton).

Plate I. represents an emulsion strong with essential oils and gums. So coarse are the oil globules, that a segment of one of them occupies a goodly part of the field. What wonder that many maintain that it is better to give cod liver plain than in emulsion !

Plate II. represents what is claimed to be the most finely-divided of all emulsions. Not only does it go "queer," throwing down a precipitate, etc., but the size of the large circles (the small ones are milk) conveys a good idea of how indigestible must be the oil in even the *best* of emulsions.

The microscopic appearance of the globules in milk (Plate III.) forms a strange contrast with that of the two preceding products mentioned. The fat

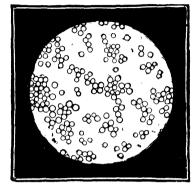


PLATE III.—PURE MILK, MAGNIFIED 400 DIAMETERS, Showing Oil Globules.

of milk is, of course, in a highly assimilable form. Kepler has recently discovered a process by which cod liver oil can be perfectly dissolved in a properly-prepared extract of malt. This product




PLATE IV.—Kepler Perfect Solution* of Cod Liver Oil, Magnified 400 Diameters.

is called the *Kepler Solution*. It is more quickly absorbed and assimilated than any other known form of cod liver oil preparations. It is as sweet and palatable as cream. *Kepler Solution* does not disturb the stomach like emulsions, and "under the microscope (Plate IV.) no oil globules are visible, and the field is perfectly clear." It is simply a combination of two foods—oil dissolved in malt—and this is why it agrees better than oil and chemicals. It is in no sense an emulsion, for, as Mr. Godwin Clayton says, "its constituents are in a condition of:

* "An ideal form for administration of fat."-British Medical Journal.

Supplied to the profession in 3-lb, and 13-lb, bottles at 18, 10d, and 38, 2d. Retail at 28, 6d, and 45.

BURROUGHS, WELLCOME, & Co., Snow Hill Buildings, London, E.C.