The Journal of Laryngology and Otology

EDITED BY WALTER HOWARTH

> WITH THE ASSISTANCE OF W. M. MOLLISON

Contents

OSSEOUS AFFECTIONS OF THE MAXILLARY SINUS . E. GODFREY COLLINS

LYMPHO-EPITHELIOMA IN THE NASOPHARYNX

F. C. W. CAPPS

CLINICAL RECORD-

Two cases of Brain Abscess secondary to ACUTE OTITIS MEDIA, WITH UNUSUAL SYMPTOMS: OPERATION; RECOVERY

N. ASHERSON

SOCIETIES' PROCEEDINGS-

ROYAL SOCIETY OF MEDICINE—SECTION OF LARYNGOLOGY

ABSTRACTS-

THE EAR

THE NOSE

THE PHARYNX

THE LARYNX

THE BRONCHUS

THE (ESOPHAGUS


MISCELLANEOUS

GENERAL NOTES

London

Headley Brothers

100 Kingsway, W.C.2



Esophagoscope with detachable Suction Tube and Proximal Lighting as designed for V. E. Negus, M.S., F.R.C.S.

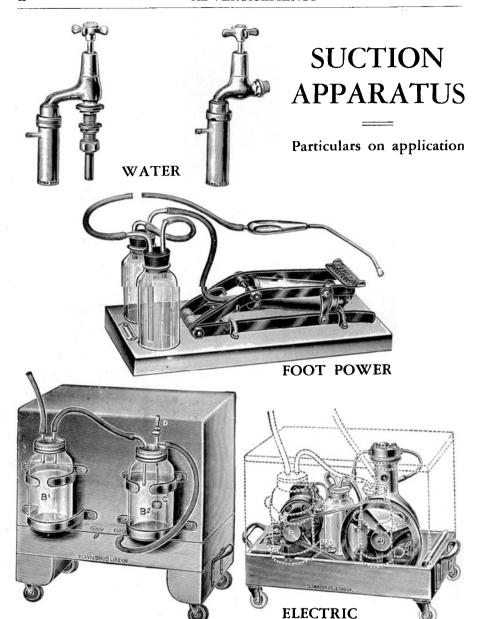
Obtainable in 4 sizes

MADE BY

$T_{\rm HE}~G_{\rm enito.}~U_{\rm rinary}~M_{\rm FG.}~C_{\rm O.}~L_{\rm TD.}$

282 DEVONSHIRE STREET, LONDON, W.1

Telephone: WELBECK 2835 (3 lines) Telegrams: CYSTOSCOPE, WESDO, LONDON



DOWN BROS., LTD.

Correspondence: 23 PARK HILL RISE, CROYDON

Telephone: Croydon 6133, 6134, 6135

Showrooms: 22a CAVENDISH SQUARE, LONDON, W.1
Telephone: MAYFAIR 0406

PRESCRIBE THE EASY EFFECTIVE METHOD

When spraying, the patient can hold his head in a natural position, yet the solution spreads throughout the nasal cavity, assuring thorough treatment. Effective dropper-application, on the other hand, requires a complicated posture technique which patients are apt to neglect in home treatment.





DeVilbissATOMIZERS



These illustrations, which are based on X-ray research, clearly demonstrate the advantages of the atomizer as compared with the dropper

The AEROGRAPH Co., Ltd., 43, Holborn Viaduct, London, E.C.I Sole Distributors of De

CVS-149



THE NEW

OTO-MICROSCOPE

A Big Step Forward!

Specially suited for both Practising Surgeons and Research Workers

Printed description free

HAAG-STREIT, Bern, Seilerstrasse 9, Switzerland

For Advertisement space in this Journal apply to: HEADLEY BROTHERS, 109 Kingsway, London, W.C.2

CENTRAL LONDON THROAT, NOSE AND EAR HOSPITAL

GRAY'S INN ROAD (Near King's Cross Stations)

DAILY CLINICS. LECTURES ON FRIDAYS, 4 p.m.

OVER 11,000 NEW PATIENTS YEARLY. 50,000 ATTENDANCES

IN-PATIENT DEPARTMENT (Hospital and Recovery Home), 104 BEDS.

COURSES IN ANATOMY AND PHYSIOLOGY by the Teachers in Anatomy for Part I of the D.L.O. Examination, CLINICAL COURSES by the Honorary Medical Staff for Part II of the Examination and REVISION CLASSES for Part II Students by the Registrar and Clinical Tutor are given twice yearly.

COURSES IN METHODS OF EXAMINATION AND DIAGNOSIS at frequent intervals. GENERAL PRACTITIONERS' WEEK twice yearly.

SURGEONS

Mr. HAROLD KISCH

Mr. C. GILL-CAREY

Mr. ARCHER RYLAND

Mr. J. D. McLAGGAN

Mr. F. W. WATKYN-THOMAS

Mr. W. A. MILL

ASSISTANT SURGEONS

Mr. A. Lowndes Yates, Mr. N. Asherson, Mr. W. G. Scott-Brown

CLINICAL ASSISTANTS

available for periods of three, six or twelve months.

The teaching provided covers all the requirements of students taking the D.L.O. (R.C.P. & S.Eng.)

Further particulars on application to

C. GILL-CAREY, F.R.C.S. Ed., Dean,

JOHN H. YOUNG, Secretary-Superintendent,

GOLDEN SQUARE THROAT, NOSE AND EAR HOSPITAL

LONDON, W.1 Gerrard 4058 Near Piccadilly Circus

HONORARY MEDICAL STAFF

SURGEONS: Mr. Lionel Colledge; Mr. F. C. Ormerod; Mr. A. R. Dingley; Mr. Gilbert H. Howells; Mr. J. F. Simpson; Mr. S. A. Beards; Mr. J. C. Hogg.
ASSISTANT SURGEONS: Mr. J. Roydon Peacock; Mr. M. P. Ellis; Mr. G. Livingstone; Mr. S. E. Briteld.

Mr. M. P. LIBIS; MI. O. LAVINGSTONE; Mr. S. I Birdsall. PHYSICIANS: Dr. C. E. Lakin; Dr. N. L. Rusby. NEUROLOGIST: Dr. L. R. Yelland. PATHOLOGIST: Dr. J. A. Boycott.

OPHTHALMOLOGIST: Mr. F. A. Williamson-Noble.
GENERAL SURGEON: Mr. Dickson Wright.
DENTAL SURGEON: Mr. Hart.
ASSISTANT DENTAL SURGEON: Mr. D. Hallon.
RADIOLOGIST: Dr. Edith Hope.
AN AESTHETISTS: Dr. G. I. Moriarty; Dr. A. W.
Matthew; Dr. S. Coffin; Dr. F. Longhurst;
Dr. D. Lewis; Dr. G. Hochschild; Dr. G. Edwards;
Dr. Blair Gould; Dr. R. T. Broad.

The Hospital has 100 beds for In-patients and an annual Out-patient attendance of over 50,000.

CLINICAL INSTRUCTION


Clinical instruction in the Diagnosis and Treatment of Diseases of the Ear, Nose and Throat is given in the Out-patient Department from 2 to 5 p.m. daily, and on Tuesdays and Thursdays from 6 to 9 p.m. also. Major operations are performed every morning and afternoon, except Saturdays, in the In-patient Operating Theatres. Minor Operations are performed in the Out-patient Operating Theatre on three mornings a week. Practitioners and Medical Students are admitted to the practice of the Hospital as Post-Graduates.

Clinical Assistants, whose duty it is to assist the staff, are appointed as vacancies occur. For further information apply to the Dean: GILBERT H. HOWELLS.

In addition to the General Wards, there are Semi-private Wards and II Private Rooms. The charge for a Private Room is 7 guineas a week, plus a fee for the surgeon.

Further particulars may be obtained from F. P. CARROLI., Secretary-Superintendent.

AN AMPLIVO YOUR PATIENTS CAN WEAR





- CRYSTAL MICROPHONE
- STANDARD BATTERIES
- WEIGHT ONLY I LBS.
- AVAILABLE IN THREE DIFFERENT TONES

The Model W Amplivox solves the problem of providing a high quality hearing aid with low upkeep costs offering extreme simplicity and reliability to those who want the smallest possible instrument. It will go into a gentleman's hip pocket or lady's handbag with ease. It can readily be adapted to the Amplivox inductor system for telephone or theatre listening and so provides the most complete hearing aid ever made. I shall be glad to send you descriptive literature if this is not already in your possession your possession.

Governing Director.

AMPLIVOX HOUSE, 2 Bentinck Street, London, W.I.

29 St. Vincent Place, Glasgow, C.I. 62a Bold Street, Liverpool, I.

Telephone: Central 3097. Telephone: Royal 4944.

Representatives in all principal countries overseas

Telephone: Welbeck 2591/2

Mail Your Order Now!

PROBLEMS OF THE DEAF

By MAX A. GOLDSTEIN, M.D., F.A.C.S.

610 Pages-273 Illustrations-Leather Bound

\$6.00 Postage prepaid

An unusual, authoritative and comprehensive volume of XIX chapters, covering every phase of work with the Deaf, Deafened and Speech Defective, by an otologist and teacher of 40 years' experience, including:

Chronological History of Deafness—Anatomy and Physiology—Mechanics of Speech—Speech Defects—Cerebral Localization—Hearing Tests—Methods of Instruction—The Acoustic Method—Training of Teachers—The Deaf Child—Hard-of-Hearing Child—Physician and Deaf Child—Parent of Deaf Child—Deafened Adult—Hearing Aids—Schools for the Deaf—Quacks and Quackeries—Research.

Published by THE LARYNGOSCOPE PRESS

4574 West Papin Street

ST. LOUIS, MO.

ROGERS' STANDARD SPRAYS



HAVE

WORLD-WIDE REPUTATION
For Efficiency & Reliability

They are made in many forms, scientifically designed for NASAL, PHARYNGEAL, POST-NASAL and LARYNGEAL TREATMENT

Particulars aladly subblied

Particulars gladly supplied on request
Sole Manufacturer—

FRANK A. ROGERS (LATE OF OXFORD ST.)

1 Beaumont Street, London, W.1



FOURTH EDITION.

FULLY REVISED.

Demy 8vo, 473 pp. 243 Text Illustrations and 21 plates (of which 8 are in colour). 20s. net, postage 6d.

DISEASES OF THE

NOSE, THROAT AND EAR

For Practitioners and Students

Edited by A. LOGAN TURNER, M.D., LL.D., F.R.C.S.E.

With the collaboration of
J. S. Fraser, M.B., F.R.C.S.E., J. D. Lithgow, M.B., F.R.C.S.E., G. Ewart Martin, M.B., F.R.C.S.E.,
Douglas Guthrie, M.D., F.R.C.S.E., Charles E. Scott, M.B., F.R.C.S.E., and
John P. Stewart, M.D., F.R.C.S.E.

"There is no other book which includes laryngology and otology with such success. . . . The present edition should surpass the previous issues in popularity."—British Medical Journal.

Bristol: John Wright & Sons Ltd.

London: Simpkin Marshall Ltd.

The Journal of Laryngology and Otology

(Founded in 1887 by Morell Mackenzie and Norris Wolfenden)

EDITED BY

WALTER HOWARTH

ASSISTED BY
W. M. MOLLISON

- 1. Original Articles are accepted on the condition that they have not been published elsewhere.
- 2. Manuscripts should be typewritten, on one side only of the paper, and well spaced.
- 3. Galley proofs and engraver's proofs of illustrations are sent to the author. Corrections, which should be kept to a minimum, must be clearly marked and no additional matter added.
- 4. Orders for reprints should be sent when returning galley proofs, and for this purpose special forms are supplied, on which the price of the reprints is stated.
- 5. Authors of Original Communications on Oto-Laryngology in other Journals are invited to send a copy, or two reprints, to the *Journal of Laryngology*. If they are willing, at the same time, to submit their own abstract (in English, French, Italian, or German) it will be welcomed.
- 6. Editorial Communications may be addressed to The Editor, *Journal of Laryngology*, c/o Headley Brothers, 109 Kingsway, London, W.C.2.
- 7. The Annual Subscription commencing with the January issue is Two Pounds sterling, post free, and is payable in advance.
- 8. Single copies, both of the present and the previous series, are on sale at Four Shillings each.
- 9. All Subscriptions, advertising and business communications should be sent to the Publishers, Headley Brothers, 109 Kingsway, London, W.C.2.

United States of America

Orders for this Journal may be sent either through a local bookseller, or to Messrs. G. E. Stechert & Co., 31-33 East 10th Street, New York, or may be sent direct to the Publishers, Headley Brothers, 109 Kingsway, London, W.C.2, England.

CONTENTS

Osseous Affections of the Maxillary Sinus.
E. Godfrey Collins (Aberdeen)
Lympho-epithelioma in the Nasopharynx. F. C. W. Capps (London)
CLINICAL RECORD—
Two cases of Brain Abscess secondary to Acute Otitis Media, with unusual symptoms: operation; recovery. N. Asherson (London)
Societies' Proceedings—
Royal Society of Medicine—Section of Laryngology .
Abstracts—
The Ear
Anomalies of the Cochlea in patients with normal hearing. L. M. Polvogt, M.D., and S. J. Crowe, M.D.; Tests for the Hearing of Speech by deat people. Dennis B. Fry and Phyllis M. T. Kerridge; What Audiometry can now mean in Routine Fractice. Isaac H. Jones, M.D., and Vern O. Knudsen, Ph.D.; On the Mechanism of Transformation into Nystagmus on stimulation of the Semi-circular Canals. Gosta Dohlman; Symptomless destruction of the Labyrinth in acute Middle-ear Suppuration. B. Kecht; Thrombosis of the LateralSinus. W.H. Evans; Malignant Disease of the Ear. Frank R. Spencer; The Lop Ear. Donald W. MacCollum, M.D.
The Nose
The distribution of Rhinoscleroma in Poland. T. Zalewski; Osteomas of the Paranasal Sinuses and the Mastoid Process. Bert E. Hempstead, M.D.
The Pharynx
A clinical investigation of the Flummer-Vinson Syndrome. Rudolf Laub; Primary Ulcerated Infiltrative Tuberculosis of the Tousils, Velum and Pharynx. Martin A. Furman, M.D.
The Larynx
Tuberculosis of the Larynx. A. Dobrzanski; A new method of Intubation. I. T. Dorenchenko; The Mobility of the Arytenoid Cartilage in Paralysis of the Vocal Cords. J. Jeschek; Benign Tumours of the Larynx. Gordon B. New.
The Bronchus
Tuberculoma of the Bronchus. Robert L. Moorhead, M.D.
The Œsophagus
The surgical indications in Perforations of the Geoglagus by Foteigu Bodies. J. R. Head; Mediastinal Infection from Geoglagual Perforation. Charles E. Phillips, M.D.; Multiple Papilloma of the Esophagus. Westley M. Hunt, M.D.
Miscellaneous
Crises of Ménière's Vertigo and Crises of Iritis with Ædema of Quincke in the Eyelids of the same patient. K. O. Granstrom and C. O. Nylen; The occurrence of so-called Myoblastomas in the mouth and upper air passages. Paul Frenckner.
Course Normal