www.cambridge.org/wsc

# **Research Article**

**Cite this article:** Oreja FH, Inman MD, Jordan DL, Vann M, Jennings KM, Leon RG (2022) Effect of cotton herbicide programs on weed population trajectories and frequency of glyphosate-resistant Palmer amaranth (*Amaranthus palmeri*). Weed Sci. **70**: 587–594. doi: 10.1017/wsc.2022.41

Received: 7 March 2022 Revised: 1 July 2022 Accepted: 19 July 2022 First published online: 29 July 2022

#### Associate Editor:

Muthukumar V. Bagavathiannan, Texas A & M University

#### **Keywords:**

Antagonism; biotype; dicamba; goosegrass; population dynamics; seedbank

#### Author for correspondence:

Ramon G. Leon, 4402C Williams Hall, Raleigh, NC 27695. (Email: rleon@ncsu.edu)

# Effect of cotton herbicide programs on weed population trajectories and frequency of glyphosate-resistant Palmer amaranth (*Amaranthus palmeri*)

Fernando H. Oreja<sup>1</sup>, Matthew D. Inman<sup>2</sup>, David L. Jordan<sup>3</sup>, Matthew Vann<sup>4</sup>, Katherine M. Jennings<sup>5</sup>, and Ramon G. Leon<sup>6</sup>

<sup>1</sup>Research Scholar, Department of Crop and Soil Sciences, North Carolina State University, Raleigh, NC, USA; current: Assistant Professor, Department of Plant Production, Buenos Aires University, Buenos Aires C1417DSE, Argentina; <sup>2</sup>Former Graduate Assistant, Department of Crop and Soil Sciences, North Carolina State University, Raleigh, NC, USA; <sup>3</sup>William Neal Reynolds Distinguished Professor, Department of Crop and Soil Sciences, North Carolina State University, Raleigh, NC, USA; <sup>4</sup>Associate Professor, Department of Crop and Soil Sciences, North Carolina State University, Raleigh, NC, USA; <sup>5</sup>Associate Professor, Department of Horticultural Science, North Carolina State University, Raleigh, NC, USA and <sup>6</sup>Professor and University Faculty Scholar, Department of Crop and Soil Sciences, Center for Environmental Farming Systems, and Genetic Engineering and Society Center, North Carolina State University, Raleigh, NC, USA

# Abstract

The adoption of dicamba-resistant cotton (Gossypium hirsutum L.) cultivars allows using dicamba to reduce weed populations across growing seasons. However, the overuse of this tool risks selecting new herbicide-resistant biotypes. The objectives of this research were to determine the population trajectories of several weed species and track the frequency of glyphosate-resistant (GR) Palmer amaranth (Amaranthus palmeri S. Watson) over 8 yr in dicambaresistant cotton. An experiment was established in North Carolina in 2011, and during the first 4 yr, different herbicide programs were applied. These programs included postemergence applications of glyphosate, alone or with dicamba, with or without residual herbicides. During the last 4 yr, all programs received glyphosate plus dicamba. Biennial rotations of postemergence applications of glyphosate only and glyphosate plus dicamba postemergence with and without preemergence herbicides were also included. Sequential applications of glyphosate plus dicamba were applied to the entire test area for the final 4 yr of the study. No herbicide program was entirely successful in controlling the weed community. Weed population trajectories were different according to species and herbicide program, creating all possible outcomes; some increased, others decreased, and others remained stable. Density of resistant A. palmeri increased during the first 4 yr with glyphosate-only programs (up to 11,739 plants m<sup>-2</sup>) and decreased a 96% during the final 4 yr, when glyphosate plus dicamba was implemented. This species had a strong influence on population levels of other weed species in the community. Goosegrass [Eleusine indica (L.) Gaertn.] was not affected by A. palmeri population levels and even increased its density in some herbicide programs, indicating that not only herbicide resistance but also reproductive rates and competitive dynamics are critical for determining weed population trajectories under intensive herbicide-based control programs. Frequency of glyphosate resistance reached a maximum of 62% after 4 yr, and those levels were maintained until the end of the experiment.

## Introduction

Dicamba-resistant cotton (*Gossypium hirsutum* L.) cultivars have been commercialized in the United States, and the adoption of varieties with this trait has been widespread in cotton production, because their use enables management of weed species with evolved resistance to glyphosate and acetolactate synthase (ALS) inhibitors, such as Palmer amaranth (*Amaranthus palmeri* S. Watson). The dicamba-resistance trait is being incorporated into most glyphosateand glufosinate-based herbicide-resistant (HR) cultivars (Cahoon et al. 2015b; Merchant et al. 2013; Meyer et al. 2015). The increased use of dicamba will increase selection pressure on weed communities and potentially lead to weed species shifts over time (Culpepper 2006; Shaner 2000). Diversifying cropping systems, integrating cultural and mechanical weed management practices, and reducing overall herbicide use of the same herbicide are required to reduce selection pressure and slow down the evolutionary process leading to herbicide resistance (Boerboom 1999; Kruger et al. 2009; Neve et al. 2011; Norsworthy et al. 2012; Vencill et al. 2012). Furthermore, to steward dicamba-resistant cropping systems and keep them as a viable and

© The Author(s), 2022. Published by Cambridge University Press on behalf of the Weed Science Society of America. This is an Open Access article, distributed under the terms of the Creative Commons.org/licenses/by/4.0/), which permits unrestricted re-use, distribution and reproduction, provided the original article is properly cited.



effective technology for weed management, weed dynamics must be understood not only within one season but also over multiple seasons.

Introducing new management tools that include both chemical and nonchemical controls can produce weed species shifts (Cordeau et al. 2017; Culpepper 2006; de la Fuente et al. 2021 Tuesca et al. 2001). The repeated use of a few herbicides over time in weed management can reduce weed diversity (Oreja et al. 2022), resulting in a few dominant species that are difficult to manage, frequently exhibit herbicide resistance, and ultimately can cause important yield losses (Storkey and Neve 2018). Herbicide programs play a key role in weed shifts and the pace at which these occur (Menalled et al. 2001). The inclusion of different mechanisms of action (MOAs), rather than a simple herbicide program with a few MOAs applied repeatedly, expands the spectrum of different weed species controlled, and the chance of selecting HR biotypes is reduced (Vencill et al. 2012). However, herbicides are not the only factors acting on community assembly; others, such as competition among weeds (Swanton et al. 1993), can have a strong influence, depending on the species. There are no studies that report the weed density variability in dicamba-resistant cotton crops exposed to different herbicide programs that include the repetitive application of this herbicide.

Long term studies are needed to examine weed density variations in response to weed management decisions and determine overall trends. Such studies are useful tools for understanding both weed community changes over time in response to agronomic practices (Clements et al. 1994; Hobbs and Humphries 1995) and the selection pressure on HR biotypes. Therefore, the objectives of this research were (1) to determine whether herbicide programs with wider control spectra reduce weed species communities over time more so than simple herbicide programs with narrower control spectra; (2) to ascertain whether the effects on the population trajectories are maintained after changing herbicide programs; and (3) to compare *A. palmeri* population frequency of glyphosate resistance over 8 yr in response to herbicide programs that included glyphosate, dicamba, and residual herbicides.

#### **Materials and Methods**

Two experiments were established in two separate fields in a randomized complete block design with four replications each in 2011 at the Upper Coastal Plain Research Station in Rocky Mount, NC (35.893°N, 77.681°W). Cotton (BollGard II<sup>®</sup> XtendFlex°; Monsanto, St. Louis, MO) resistant to dicamba, glufosinate, glyphosate, and Lepidopteran insects (events MON-88701-6, MON-88913-6, MON-15985) was planted in conventionally tilled, raised beds at a seeding of 17 seed m<sup>-1</sup> of row. Cotton in all years was planted in the second or third week of May. Other than treatments imposed for the experiment, cotton was managed according to North Carolina Cooperative Extension Service recommendations (Edmisten et al. 2018). At the beginning of the study, fields were naturally infested with A. palmeri, including both glyphosate-susceptible (GS) and ALS-susceptible as well as glyphosateresistant (GR) and ALS-resistant A. palmeri. The frequency of ALS resistance and glyphosate resistance was approximately 30% and <10%, respectively.

Seven herbicide programs composed of different MOAs were compared (Tables 1 and 2). Herbicides were applied using a  $CO_2$ -pressurized backpack sprayer equipped with flat-fan nozzles (AIXR 11002, TeeJet<sup>\*</sup> Technologies, Wheaton, IL) calibrated to deliver 140 L ha<sup>-1</sup> at 152 kPa. Depending on the treatment, preemergence herbicides were applied immediately after planting  $(G+R, G+D+R, \text{ and } G+\frac{1}{2}D+R)$ , and postemergence herbicides were applied 2 (early postemergence), 4 (medium postemergence), and 6 (late postemergence) wk after planting.

#### Weed Population Density

The germinable seedbank method was used to determine the weed density of each species (Reinhardt and Leon 2018). Ten soil cores (10.2 cm by 7.6 cm for a total volume of 4,630 ml) were collected from each plot before preemergence herbicide applications, in May of each year, except in 2015, when collection was done in January. Soil cores were placed in flats to a depth of 4 cm with a total surface area of 1,550 cm<sup>2</sup>, maintained in a climate-controlled greenhouse (25 to 35 C at 80% to 90% relative humidity), and irrigated periodically to promote germination and adequate seedling growth. A seedling count was done 3 wk after establishment, when no new seedlings were observed. Seedlings were identified, and the number of individuals per species was recorded.

# Frequencies of HR Biotypes

To determine the frequency of GR *A. palmeri* individuals in flats from the soil cores each year, plants were treated with glyphosate at 946 g ae ha<sup>-1</sup> after seedling count and identification, and the number of surviving plants was determined at 2 wk after application. In May 2019, at the end of the study, plants surviving glyphosate were treated with dicamba at 560 g ae ha<sup>-1</sup> to determine whether there were any individuals with tolerance to dicamba after 8 yr of dicamba use. A known dicamba-susceptible *A. palmeri* population was included as a positive control.

# **Statistical Analysis**

While 17 species were registered throughout the experiment (Table 3), those detected just a few times across all plots, treatments, and years were not considered in the analysis. To evaluate the effect of herbicide programs on seedling population density, data from two fields were pooled, maintaining the independence of each replicate. Seedling number per species was log-transformed before analysis and then subjected to regression procedures using GraphPad Prism 6 (GraphPad Software, San Diego, CA) program testing for linear, quadratic functions (Tables 4 and 5). The PROC Mixed procedure in SAS (v. 9.4; SAS Institute, Cary, NC) was used to analyze the log-transformed frequency of GR *A. palmeri* glyphosate resistance over time.

# **Results and Discussion**

## Weed Population Trajectories

Population density varied during the 96 mo that the experiment lasted, showing different patterns among weed species and/or herbicide programs (Figure 1). Some species increased, others decreased, and others maintained their population stability. Furthermore, after 48 mo, subjecting all populations to a single, uniform program based on the postemergence herbicides glyphosate and dicamba did not have the same effect on the population trajectories of all weed species studied.

Treatments that included the use of dicamba every year (G+D, G+D+R, and G+D+Ac) were the only treatments that reduced the number of *A. palmeri* seedlings from the beginning of the experiment (Figure 1A; Table 4). The treatment in which only glyphosate postemergence was used during the first 4 yr (G)

Herbicide active ingredient	Trade name <sup>a</sup>	Formulation concentration	Application rate	Manufacturer
Acetochlor Dicamba diglycolamine salt Dicamba <i>N,N-</i> Bis-(3-aminopropyl)	Warrant® Clarity® Engenia®	359 g ai L <sup>-1</sup> 480 g ae L <sup>-1</sup> 600 g ae L <sup>-1</sup>	1,260 g ai ha <sup>-1</sup> 560 g ae ha <sup>-1</sup> 560 g ae ha <sup>-1</sup>	Monsanto Co., St Louis, MO BASF Ag Products, Research Triangle Park, NC BASF Ag Products, Research Triangle Park, NC
methylamine salt Diuron Glyphosate potassium salt Pendimethalin	Direx® 4L Roundup WeatherMax® Prowl® H <sub>2</sub> O	480 g ai L <sup>-1</sup> 540 g ae L <sup>-1</sup> 452 g ai L <sup>-1</sup>	840 g ai ha <sup>-1</sup> 946 g ae ha <sup>-1</sup> 1,065 g ai ha <sup>-1</sup>	Makhtesshim Agan of North America, Raleigh, NC Monsanto Co. BASF Ag Products

<sup>a</sup>Clarity® was used during 2011 to 2015. Engenia® was used during 2016 to 2018.

Table 2. Preemergence and early (EPOST), medium (MPOST), and late (LPOST) postemergence herbicide treatments applied in Rocky Mount, NC, in 2011–2014.<sup>a</sup>

	Herbicide treatments							
Treatment	Preemergence	EPOST	MPOST	LPOST	Years			
G	None	Glyphosate	Glyphosate	Glyphosate	2011-2014			
G+D	None	Glyphosate plus dicamba	Glyphosate plus dicamba	Glyphosate plus dicamba	2011-2014			
G+R	Pendimethalin plus diuron	Glyphosate	Glyphosate	Glyphosate	2011-2014			
G+D+R	Pendimethalin plus diuron	Glyphosate plus dicamba	Glyphosate plus dicamba	Glyphosate plus dicamba	2011-2014			
G+D+Ac	None	Glyphosate plus dicamba plus acetochlor	Glyphosate plus dicamba	Glyphosate plus dicamba	2011-2014			
$G+\frac{1}{2}D+R$	Pendimethalin plus	Glyphosate	Glyphosate	Glyphosate	2011 and 2013			
	diuron	Glyphosate plus dicamba	Glyphosate plus dicamba	Glyphosate plus dicamba	2012 and 2014			
2G+1/2D	None	Glyphosate	Glyphosate	Glyphosate	2011 and 2013			
		Glyphosate plus dicamba	Glyphosate plus dicamba	Glyphosate plus dicamba	2012 and 2014			

<sup>a</sup>All plots received glyphosate plus dicamba POST for the remainder of the study (2015–2018).

Table 3. Weed species detected in the germinable seedbank during the experiment.

Species
Amaranthus palmeri (S.) Watson
Ambrosia artemisiifolia L.
Anoda cristata (L.) Schltdl.
Chenopodium album L.
Cyperus compressus L.
Cyperus esculentus L.
Dactyloctenium aegyptium (L.) Willd.
Digitaria sanguinalis (L.) Scop
Eclipta prostrata (L.) L.
Eleusine indica (L.) Gaertn
Ipomoea hederacea L. Jacq
Ipomoea lacunosa L.
Ipomoea purpurea L. Roth
Mollugo verticillata L.
Portulaca oleracea L.
Spergula arvensis L.
Urochloa platyphylla (Munro ex C. Wright) R.D. Webster

exhibited the highest number of *A. palmeri* seedlings, but this was expected, due to the presence of GR individuals in the field from the beginning of the study (Inman et al. 2016). In the first 4 yr, the addition of preemergence herbicides (G+R) helped maintain lower *A. palmeri* densities when compared with glyphosate-only postemergence (G), but the populations were still higher than in those treatments that included dicamba every year. When preemergence herbicides were used with alternating years of glyphosate and

glyphosate plus dicamba (G+ $\frac{1}{2}$ D+R), lower *A. palmeri* densities were observed compared with the program without preemergence herbicides (G+ $\frac{1}{2}$ D) (Figure 1A). After the last 4 yr of glyphosate plus dicamba postemergence applications, a reduction in populations was observed in all treatments. By the end of the experiment, after 96 mo, *A. palmeri* densities did not differ across treatments (Figure 1A), due to the high efficacy of *A. palmeri* control with dicamba (Cahoon et al. 2015b; Tehranchian et al. 2017).

Carpetweed (Mollugo verticillata L.) and large crabgrass [Digitaria sanguinalis (L.) Scop.] populations showed a similar pattern; both were reduced in all treatments in the first 4 yr, with the decline of D. sanguinalis being more obvious. The structure of the herbicide program was not the critical factor affecting population density, as all programs exhibited the same trend. Digitaria sangui*nalis* seeds have short persistence in the soil seedbank (Oreja et al. 2020); if control is successful and no new seeds enter the soil seedbank by the end of season, populations should decline as observed at 24 and 36 mo after the beginning of the experiment (Figure 1C). Glyphosate applied alone (G) caused a more marked reduction of M. verticillata than other treatments (Figure 1B). This reduction could be due not only to the good control obtained with this herbicide (Culpepper and York 2000; Van Gessel et al. 2001) but also by the absence of the antagonism of dicamba to glyphosate performance when both herbicides are applied together (Meyer et al. 2020). Diuron and pendimethalin controlled D. sanguinalis well (Cahoon et al. 2015a); and dicamba, pendimethalin, and acetochlor provided acceptable control of M. verticillata. Once all herbicide programs changed to glyphosate plus dicamba, an increase

	Amaranthus palmeri		Mollugo verticillata		Digitaria sanguinalis		Cyperus compressus		Eclipta prostrata	
Treatment Equation	Equation	R <sup>2</sup>	Equation	$\mathbb{R}^2$	Equation	$\mathbb{R}^2$	Equation	$\mathbb{R}^2$	Equation	$\mathbb{R}^2$
	$y = 1.39 + 0.40x - 0.00054x^2$	0.72	$0.72 \qquad y = 1.67 + 0.029x - 0.00021x^2$	0.27	$0.27 \qquad y = 0.44 - 0.018x + 0.00018x^2$	0.21	$y = 0.11 - 0.0044x + 3.6 \times 10^{-5}x^2$	0.13	$y = 0.064 - 0.0025x + 2.0 \times 10^{-5}x^2$	0.07
5+D	y = -0.0071x + 1.14	0.20	$y = 1.27 - 0.018x + 0.00015x^2$	0.16	$y = 0.39 - 0.015x + 0.00015x^2$	0.14		0.075	$y = 0.10 + 0.0034x + 2.8 \times 10^{-5}x^{2}$	0.085
G+R	$y = 1.18 + 0.041x - 0.00053x^2$	0.57		0.09	$y = 0.54 - 0.02x + 0.00018x^2$	0.25	$y = 0.44 - 0.018x + 0.00018x^2$	0.18	$y = 0.18 - 0.0065x + 6.5 \times 10^{-5}x^2$	0.061
G+D+R	y = -0.0072x + 1.14	0.24	$y = 1.41 - 0.013x + 9.9 \times 10^{-5}x^2$	0.12	$y = 0.45 - 0.019x - 0.0002x^2$	0.30	$y \ 0.22 - 0.0071x + 6.0 \times 10^{-5}x^2$	0.12	$y = 0.25 + 0.0084x + 6.9 \times 10^{-5}x^2$	0.11
G+D+Ac	y = -0.0074x + 1.07	0.19	$y = 1.54 - 0.017x + 0.00011x^2$	0.16	$y = 0.39 - 0.015x + 0.00015x^2$	0.17	$y = 0.22 - 0.0084x + 6.9 \times 10^{-5}x^2$	0.32	$y = 0.2 - 0.0072x + 5.6 \times 10^{-5}x^{2}$	0.16
G+1/2D+R	$y = 1.24 + 0.015x - 0.00026x^2$	0.44	$y = 1.55 - 0.021x + 0.00018x^2$	0.17	$y = 0.43 - 0.016x - 0.00016x^2$	0.16	$y = 0.13 - 0.0042x + 3.5 \times 10^{-5}x^2$	0.10	$y = 0.08 - 0.0019x + 1.4 \times 10^{-5}x^2$	0.017
2G+1/2D	$y = 1.32 + 0.027x - 0.0004x^2$	0.65	0.65 $y = 1.34 - 0.011x + 7.1 \times 10^{-5}x^2$	0.09	$0.09  y = 0.4 - 0.016x + 0.00017x^2$	0.19	$y = 0.26 - 0.0097x + 7.7 \times 10^{-5}x^{2}$	0.27	$y = 0.18 + 0.0064x + 5.0 \times 10^{-5}x^{2}$	0.18

(G+D+R), glyphosate plus residual herbicides for each species and the treatments glyphosate (G), glyphosate plus dicamba (G+D), glyphosate plus residual herbicides (diuron plus pendimethalin) (G+D+R),

D. sanguinalis (Figur only the result of the of interspecific comp sate plus dicamba du decreasing trend obs A. palmeri population first 4 yr (Figure 1A populations decrease the last 4 yr of the stution strongly influen 2016), so it seems that tions during the lass species allowing the lass species allowing the suspecies allowing the suspecies allowing the popul low R<sup>2</sup> values in Tabl lower competitive abpopulation recovery. was practically absent rapidly in the second usually sufficiently coin the experiment, su-(Velloso and Dal'Pi 2001). Spergula arver behave as a winter and dimorphism creating Therefore, reduced I for this plant to gro was observed for D. Su-No herbicide prounder the most agi and G+½D), popula increase throughout

in seedling number was observed for both *M. verticillata* and

Oreja et al.: Weed population trajectories

*D. sanguinalis* (Figure 1B and C). These patterns seem to be not only the result of the change in the herbicide program but also of interspecific competition. Otherwise, the program with glyphosate plus dicamba during the last 4 yr would have maintained the decreasing trend observed during the first 4 yr. For example, the *A. palmeri* populations increased in most treatments during the first 4 yr (Figure 1A), while *D. sanguinalis* and *M. verticillata* populations decreased, and the opposite was observed during the last 4 yr of the study (Figure 1B and C). Interspecific competition strongly influences community assembly (Aschehoug et al. 2016), so it seems that significant decreases in *A. palmeri* populations during the last 4 yr reduced interference on other weed species allowing those to recover their populations.

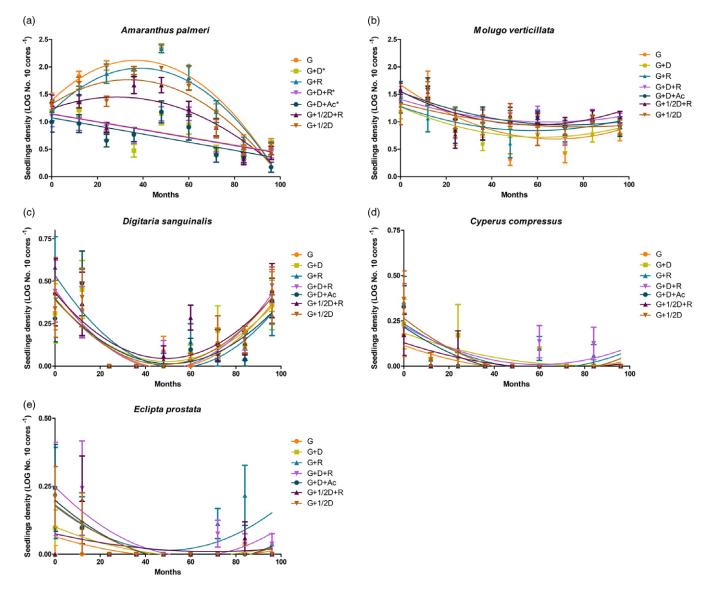
In the cases of annual sedge (Cyperus compressus L.) and eclipta [Eclipta prostrata (L.) L.] (Figure 1D and E), recovery after the unification of herbicide programs was minimal, almost null, and the behavior of the populations was more erratic (Figure 1D and E; see low R<sup>2</sup> values in Table 5), probably due to a smaller seedbank and lower competitive ability than other weed species exhibiting faster population recovery. In contrast, corn spurry (Spergula arvensis L.) was practically absent in the first 4 yr, but its populations increased rapidly in the second half of the study (Figure 2D). This weed is usually sufficiently controlled with several of the herbicides used in the experiment, such as glyphosate (Ivany 2004), dicamba (Velloso and Dal'Piaz 1982), and pendimethalin (Haar et al. 2001). Spergula arvensis is a summer annual species that can also behave as a winter annual, depending on location and due to seed dimorphism creating variable dormancy levels (Wagner 1988). Therefore, reduced levels of A. palmeri could free up resources for this plant to grow and increase its reproductive success, as was observed for D. sanguinalis and M. verticillata.

No herbicide program reduced E. indica populations. Even under the most aggressive programs (G+D+Ac, G+1/2D+R, and  $G+\frac{1}{2}D$ ), populations were more or less stable or tended to increase throughout the 96 mo (Figure 2A). After the first 4 yr, the treatment with glyphosate alone (G) had one of the lowest values of seedling density, but immediately after the herbicide programs were unified, the seedling numbers increased to levels that surpassed the original population (Figure 2A). Glyphosate is an effective herbicide for control of E. indica (Chuah et al. 2004), but the antagonism exerted by dicamba (Meyer et al. 2020) could have reduced glyphosate phytotoxicity in this grass. Furthermore, this is the only species that seems to be unaffected by A. palmeri populations, while the rest of species exhibited low densities when A. palmeri density was high during the first 4 yr (Figure 2A). Despite its low stature, E. indica can maintain high reproductive rates (i.e., >300,000 seeds per plant; Ma et al. 2019), even under shaded conditions, by shifting photoassimilate allocation. For example, under 40% to 80% shading, this weed reduced total dry weight and tillers per plant and partitioned more resources to inflorescences and less to roots (Ismail et al. 2003).

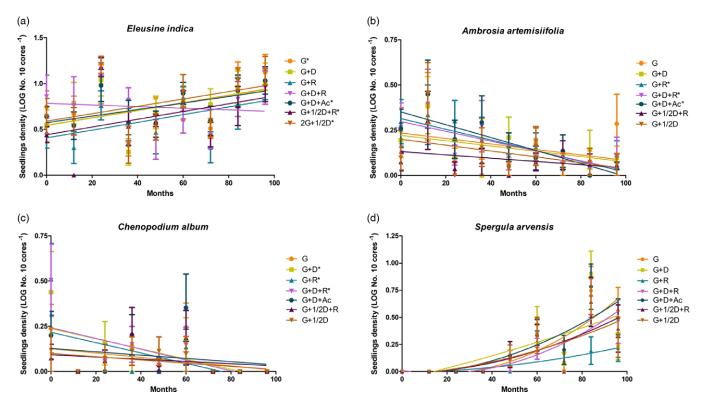
For species such as common ragweed (*Ambrosia artemisiifolia* L.) and common lambsquarters (*Chenopodium album* L.), initial densities were low, and all herbicide programs were successful at maintaining the populations at low levels (Figure 2B and C). Also, programs that included residual herbicides favored a faster decline in the populations of these species. It is known that pendimethalin can provide adequate levels of preemergence control of *C. album* (Alebrahim et al. 2012), with higher efficacy than acetochlor (Chomas and Kells 2004; Soltani et al. 2013). Residual herbicides can also complement postemergence broad-spectrum

**Table 5.** Equations and R-squared ( $R^2$ ) of the models for each species and the treatments glyphosate (G), glyphosate plus dicamba (G+D), glyphosate plus residual herbicides (diuron plus pendimethalin) (G+D+R), glyphosate plus dicamba plus acetochlor (G+D+Ac), glyphosate plus alternating dicamba between years plus residual herbicides (diuron plus pendimethalin) (G+ $\frac{1}{2}D+R$ ), and glyphosate plus alternating dicamba between years (G+ $\frac{1}{2}D$ ).

	Eleusine indica		Ambrosia artemisiifolia		Chenopodium albu	um	Spergula arvensis	
Treatment	Equation	R <sup>2</sup>	Equation	R <sup>2</sup>	Equation	R <sup>2</sup>	Equation	R <sup>2</sup>
G	y = -0.004x + 0.54	0.09	y = -0.0015x - 0.24	0.02	y = -0.001x + 0.13	0.03	$y = 0.003 - 0.0032x + 0.00011x^2$	0.32
G+D	y = -0.004x + 0.54	0.06	y = -0.0015x - 0.22	0.03	y = -0.003x + 0.24	0.08	$y = -0.071 + 0.0049x + 1.28 \times 10^{-5}x^2$	0.22
G+R	y = -0.004x + 0.41	0.08	y = -0.003x - 0.32	0.10	y = -0.003x + 0.22	0.12	$y = -0.012 + 0.0005x + 1.97 \times 10^{-5}x^2$	0.13
G+D+R	y = -0.0009x + 0.78	0.003	y = -0.0027x - 0.30	0.08	y = -0.003x + 0.24	0.12	$y = 0.01 - 0.0031x + 9.14 \times 10^{-5}x^2$	0.29
G+D+Ac	y = -0.004x + 0.57	0.07	y = -0.0036x - 0.35	0.13	y = -0.001x + 0.13	0.01	$y = -0.03 + 0.001x + 6.78 \times 10^{-5}x^2$	0.31
$G+\frac{1}{2}D+R$	y = -0.004x + 0.44	0.08	y = -0.0009x - 0.13	0.02	y = -0.001x + 0.09	0.01	$y = -0.018 + 0.001x + 5.05 \times 10^{-5}x^2$	0.20
2G+1/2D	y = -0.004x + 0.59	0.08	y = -0.0016x - 0.20	0.04	y = -0.0001x + 0.10	0.02	$y = -0.028 + 0.001x + 3.81 \times 10^{-5}x^2$	0.20



**Figure 1.** Seedling population density for (A) *Amaranthus palmeri*, (B) *Mollugo verticillata*, (C) *Digitaria sanguinalis*, (D) *Cyperus compressus*, and (E) *Eclipta prostrata* from soil cores in response to herbicide programs: glyphosate (G), glyphosate plus dicamba (G+D), glyphosate plus residual herbicides (diuron plus pendimethalin) (G+D+R), glyphosate plus dicamba between years plus acetochlor (G+D+Ac), glyphosate plus alternating dicamba between years plus residual herbicides (diuron plus pendimethalin) (G+ $\frac{1}{2}$ D+R) and glyphosate plus alternating dicamba between years represent standard error of the mean for each data point; an asterisk (\*) indicates regression line slope is different from zero.



**Figure 2.** Density of (A) *Eleusine indica*, (B) *Ambrosia artemisiifolia*, (C) *Chenopodium album*, and (D) *Spergula arvensis* from soil cores with their respective regression lines for the different treatments: glyphosate (G), glyphosate plus dicamba (G+D), glyphosate plus residual herbicides (diuron plus pendimethalin) (G+D+R), glyphosate plus dicamba plus acetochlor (G+D+AC), glyphosate plus alternating dicamba between years plus residual herbicides (diuron plus pendimethalin) (G+ $\frac{1}{2}$ D+R) and glyphosate plus alternating dicamba between years (G+ $\frac{1}{2}$ D), throughout the months after experiment initiation (Months). Error bars represent standard error of the mean for each data point; an asterisk (\*) indicates regression line slope is different from zero.

herbicides by improving control of *A. artemisiifolia* (Armel et al. 2003; Barnes et al. 2017).

# Frequency of Resistance

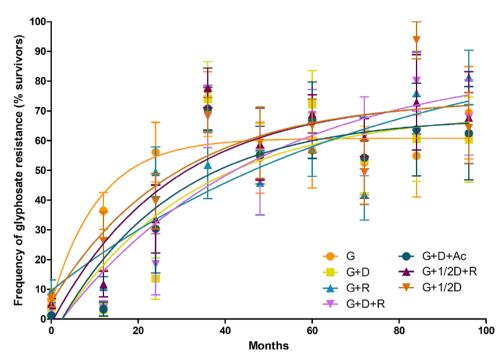
At initiation of the experiment, the frequency of GR *A. palmeri* ranged from 1% to 9% (Figure 3). After 1 yr, the frequency of GR *A. palmeri* increased in all programs, being greatest in the glyphosate-only program, but after 4 yr, there were no differences in glyphosate resistance frequency among treatments (Figure 3). Shergill et al. (2018) reported evolution of GR giant ragweed (*Ambrosia trifida* L.) in a susceptible population after 4 yr of continuous use of glyphosate only. In this study, no differences in glyphosate resistance frequency were observed among herbicide programs after 8 yr (Figure 3), despite good control of GR *A. palmeri* plants using continuous glyphosate plus dicamba (Figure 1A). This was likely the result of GR pollen movement from adjacent plots and surrounding fields. It has been documented that GR *A. palmeri* pollen disperses up to 300 m under normal field conditions (Sosnoskie et al. 2012).

This study shows the effectiveness of dicamba in decreasing dense populations of GR *A. palmeri* over the course of several years. Furthermore, these data are consistent with other research that showed a larger increase in the frequency of glyphosate resistance when glyphosate is used alone (Culpepper et al. 2006; Shergill et al. 2018). As observed in the first 4 yr of this study, weed seed production is critical for rapid evolution of GR *A. palmeri*. To date, research has shown a lack of fitness penalties in GR *A. palmeri* compared with GS *A. palmeri*; therefore, there is little delay in the buildup of GR individuals (Jasieniuk et al. 1996), and as the

results of the present study suggest, the frequency of glyphosate resistance in a population is not easily reduced.

Although dicamba has been shown to be an effective tool in managing GR A. palmeri in cotton over 8 continuous years, diligent stewardship of dicamba should be a priority. Residual herbicides should be incorporated into herbicide programs, and postemergence-only programs must be avoided. Also, mixing two different herbicide MOAs would delay herbicide-resistance evolution more than rotating MOAs (Powles et al. 1997). Dicamba resistance has been reported in A. palmeri after three generations of exposure to sublethal rates (Tehranchian et al. 2017). However, at the end of our study, there were no survivors from GR A. palmeri populations treated with a field rate (560 g ae ha<sup>-1</sup>) of dicamba, thus indicating that no tolerance to this herbicide was found among any GR A. palmeri populations. The present study differed from the Tehranchian et al. (2017) study in its application of full rather than sublethal rates (560 g ae  $ha^{-1}$  vs. 140, 280, and 420 g ae  $ha^{-1}$ ). In the present research, very few, if any, weed escapes were allowed to grow and contribute to the soil weed seedbank. While we are trying to reduce the incidence of a problematic species (e.g., A. palmeri) in the long term we might end up favoring other species (e.g., E. indica and D. sanguinalis), which ultimately could evolve resistance or increase their weediness. Therefore, special attention must be paid to the rest of the species in the community throughout time. Diverse weed control and production practices are necessary not only to delay the evolution of resistance (Norsworthy et al. 2012; Vencill et al. 2012), but to maintain weed population levels below those that are economically damaging.

Population trajectories can be very different depending on the herbicide program, weed species, and interactions among them, all



**Figure 3.** Frequency of glyphosate resistance of *Amaranthus palmeri* from soil cores in response to the herbicide treatments: glyphosate (G), glyphosate plus dicamba (G+D), glyphosate plus residual herbicides (diuron plus pendimethalin) (G+D+R), glyphosate plus dicamba plus acetochlor (G+D+Ac), glyphosate plus alternating dicamba between years plus residual herbicides (diuron plus pendimethalin) (G+ $\frac{1}{2}$ D+R) and glyphosate plus alternating dicamba between years (G+ $\frac{1}{2}$ D), throughout the months after experiment initiation (Months). Error bars represent standard error of the mean for each data point.

of which shape the community over time. The present study illustrates how intensifying herbicide use (number of applications and MOAs) did not result in the reduction of the populations of all weed species present in the field. Thus, species with prolific reproduction can affect weed community assembly and "mask" the overall weed control potential of herbicide programs. The present study shows that intensive herbicide programs targeting dominant weed species can provide excellent control of those species but not necessarily of the entire weed community. In fact, the removal of dominant weed species seemed to have freed resources or reduced competitive interactions, favoring the increase of populations of other weed species. Ignoring those community dynamics can induce researchers to reach erroneous conclusions about the efficacy of weed control strategies and especially of herbicide programs.

Acknowledgments. The first 4 years of the field experiment were partially supported by Monsanto. This research was supported by funding to RGL from USDA-NIFA grants 2017-6505-26807, 2018-70006-28933, 2019-68012-29818, and Hatch Project NC02653. The authors declare no conflicts of interest.

#### References

- Alebrahim MT, Majd R, Mohassel MHR, Wilcockson S, Baghestani MA, Ghorbani R, Kudsk P (2012) Evaluating the efficacy of pre- and postemergence herbicides for controlling *Amaranthus retroflexus* L. and *Chenopodium album* L. in potato. Crop Prot 42:345–350
- Armel G, Wilson H, Richardson R, Hines T (2003) Mesotrione, acetochlor, and atrazine for weed management in corn (*Zea mays*). Weed Technol 17:284–290
- Aschehoug ET, Brooker R, Atwater DZ, Maron JL, Callaway RM (2016) The mechanisms and consequences of interspecific competition among plants. Annu Rev Ecol Evol Syst 47:263–281
- Barnes ER, Knezevic SZ, Sikkema PH, Lindquist JL, Jhala AJ (2017) Control of glyphosate-resistant common ragweed (*Ambrosia artemisiifolia* L.) in

glufosinate-resistant soybean [*Glycine max* (L.) Merr]. Front Plant Sci 8:1455

- Boerboom CM (1999) Nonchemical options for delaying weed resistance to herbicides in Midwest cropping systems. Weed Technol 13:636–642
- Cahoon CW, York AC, Jordan DL, Everman WJ, Seagroves RW, Braswell LR, Jennings KM (2015a) Weed control in cotton by combinations of microencapsulated acetochlor and various residual herbicides applied preemergence. Weed Technol 29:740–750
- Cahoon CW, York AC, Jordan DL, Everman WJ, Seagroves RW, Culpepper AS, Eure PM, (2015b) Palmer amaranth (*Amaranthus palmeri*) management in dicamba-resistant cotton. Weed Technol 29:758–770
- Chomas A, Kells J (2004) Triazine-resistant common lambsquarters (*Chenopodium album*) control in corn with preemergence herbicides. Weed Technol 18:551–554
- Chuah TS, Salmijah S, Ismail BS (2004) Efficacy of tank-mix combinations of glyphosate and gramicides on the control of glyphosate-resistant and susceptible biotypes of goosegrass (*Eleusine indica* (L.) Gaertn.). Plant Prot Q 19:130–134
- Clements DR, Weise SF, Swanton CJ (1994) Integrated weed management and weed species diversity. Phytoprotection 75:1–18
- Cordeau S, Smith RG, Gallandt ER, Brown B, Salon P, DiTommaso A, Ryan MR (2017) Timing of tillage as a driver of weed communities. Weed Sci 65:504–514
- Culpepper A, York A (2000) Weed management in ultra narrow row cotton (*Gossypium hirsutum*). Weed Technol 14:19–29
- Culpepper AS (2006) Glyphosate-induced weed shifts. Weed Technol 20: 277-281
- Culpepper AS, Grey TL, Vencill WK, Kichler JM, Webster TM, Brown SM, York AC, Davis JW, Hanna WW (2006) Glyphosate-resistant Palmer amaranth (*Amaranthus palmeri*) confirmed in Georgia. Weed Sci 54:620–626
- de la Fuente EB, Oreja FH, Lenardis AE, Fuentes MT, Agosti MB, Barrio AP, Barberis S, Robredo J, Gil A, Marzetti M, Niccia E (2021) Intensification of crop rotation affecting weed communities and the use of herbicides in the rolling Pampa. Heliyon 7:e06089
- Edmisten KL, Bullen SG, Collins GD, Crozier CR, Reisig D, Thiessen L, Hardy D (2018) Cotton Information (AG-417). Raleigh: North Carolina Cooperative Extension Service. 209 p

- Haar MJ, Fennimore SA, Lambert CL (2001) Economics of pronamide and pendimethalin use in weed management during artichoke stand establishment. HortScience 36:650–653
- Hobbs RJ, Humphries SE (1995) An integrated approach to the ecology and management of plant invasions. Conserv Biol 9:761–770
- Inman MD, Jordan DL, York AC, Jennings KM, Monks DW, Everman WJ, Bollman SL, Fowler JT, Cole RM, Soteres JK (2016) Long-term management of Palmer amaranth (*Amaranthus palmeri*) in dicamba-tolerant cotton. Weed Sci 64:161–169
- Ismail BS, Chuah TS, Salmijah S, Teng YT (2003) Effects of shade and watering frequency on growth and development of glyphosate-resistant and susceptible biotypes of goosegrass (*Eleusine indica* (L.) Gaertn.). Plant Prot Q 18:30–34
- Ivany J (2004) Comparison of glyphosate formulations with and without sequential herbicides for no-till soybean in narrow rows. Phytoprotection 85:95–100
- Jasieniuk M, Brule-Babel AL, Morrison IN (1996) The evolution and genetics of herbicide resistance in weeds. Weed Sci 44:176–193
- Kruger GR, Johnson WG, Weller SC, Owen MDK, Shaw DR, Wilcut JW, Jordan DL, Wilson RG, Bernards ML, Young BG (2009) U.S. grower views on problematic weeds and changes in weed pressure in glyphosate-resistant corn, cotton and soybean cropping systems. Weed Technol 23:162–166
- Ma X, Ma Y, Wu H, Ren X, Jiang W, Ma Y (2019) Emergence timing affects growth and reproduction of goosegrass (*Eleusine indica*) Weed Technol 33:833–839
- Menalled FD, Gross KL, Hammond M (2001) Weed aboveground and seedbank community responses to agricultural management systems. Ecol Appl 11: 1586–1601
- Merchant RM, Sosnoskie LM, Culpepper AS, Steckel LE, York AC, Braxton LB, Ford JC (2013) Weed response to 2,4-D, 2,4-DB, and dicamba applied alone or with glufosinate. J. Cotton Sci 17:212–218
- Meyer CJ, Norsworthy JK, Young BG, Steckel LE, Bradley KW, Johnson WG, Loux MM, Davis VM, Kruger GR, Bararpour MT, Ikley JT, Spaunhorst DJ, Butts TR (2015) Herbicide program approaches for managing glyphosateresistant Palmer amaranth (*Amaranthus palmeri*) and waterhemp (*Amaranthus tuberculatus* and *Amaranthus rudis*) in future soybean trait technologies. Weed Technol 29:716–729
- Meyer CJ, Peter F, Norsworthy JK, Beffa R (2020) Uptake, translocation, and metabolism of glyphosate, glufosinate, and dicamba mixtures in *Echinochloa crus-galli* and *Amaranthus palmeri*. Pest Manag Sci 76:3078–3087
- Neve P, Norsworthy JK, Smith KL, Zelaya IA (2011) Modelling glyphosate resistance management strategies for Palmer amaranth in cotton. Weed Technol 25:335–343
- Norsworthy JK, Ward SM, Shaw DR, Llewellyn RS, Nichols RL, Webster TM, Bradley KW, Frisvold G, Powles SB, Burgos NR, Witt WW, Barrett M (2012)

Reducing the risks of herbicide resistance: best management practices and recommendations. Weed Sci 60:31-62

- Oreja FH, Batlla D, de la Fuente EB (2020) *Digitaria sanguinalis* seed dormancy release and seedling emergence are affected by crop canopy and stubble. Weed Res 60:111–120
- Oreja FH, Inman MD, Jordan DL, Bardhan D, Leon RG (2022) Modeling weed community diversity based on species population density dynamics and herbicide use intensity. Eur J Agron 138:126533
- Powles SB, Preston C, Bryan IB, Jutsum AR (1997) Herbicide resistance: impact and management. Adv Agron 58:57–93
- Reinhardt T, Leon RG (2018) Extractable and germinable seedbank methods provide different quantifications of weed communities. Weed Sci 66:715–720
- Shaner DL (2000) The impact of glyphosate-tolerant crops on the use of other herbicides and on resistance management. Pest Manag Sci 56:320–326
- Shergill LS, Bish MD, Biggs ME, Bradley KW (2018) Monitoring the changes in weed populations in a continuous glyphosate- and dicamba-resistant soybean system: a five-year field-scale investigation. Weed Technol 32:166–173
- Soltani N, Nurse RE, Shropshire C, Sikkema PH (2013) Weed control in white bean with pendimethalin applied preplant followed by postemergence broadleaved herbicides. Open Plant Sci J 7:24–30
- Sosnoskie LM, Webster TM, Kichler JM, MacRae AW, Grey TL, Culpepper AS (2012) Pollen-mediated dispersal of glyphosate-resistance in Palmer amaranth under field conditions. Weed Sci 60:366–373

Storkey J, Neve P (2018) What good is weed diversity? Weed Res 58:239-243

- Swanton CJ, Clements DR, Derksen DA (1993) Weed succession under conservation tillage: a hierarchical framework for research and management. Weed Technol 7:286–297
- Tehranchian P, Norsworthy JK, Powles S, Bararpour MT, Bagavathiannan MV, Barber T, Scott RC (2017) Recurrent sublethal-dose selection for reduced susceptibility of Palmer amaranth (*Amaranthus palmeri*) to dicamba. Weed Sci 65:206–212
- Tuesca D, Puricelli E, Papa JC (2001) A long-term study of weed flora shifts in different tillage systems. Weed Res 41:369–382
- Van Gessel MJ, Ayeni AO, Majek BA (2001) Glyphosate in full-season in no-till glyphosate-resistant soybean: role of pre-plant applications and residual herbicides. Weed Technol 15:714–724
- Velloso JARO, Dal'Piaz R (1982) Controle de azevém (*Lolium multiflorum* L.), e gorga (*Spergula arvensis* L.) e seletividade de herbicidas as culturas de trigo, cevada e centeio. Planta Daninha 5:8–13
- Vencill WK, Nichols RL, Webster TM, Soteres JK, Mallory-Smith C, Burgos NR, Johnson WG, McClelland MR (2012) Herbicide resistance: toward an understanding of resistance development and the impact of herbicide-resistant crops. Weed Sci 60:2–30
- Wagner LK (1988) Germination and seedling emergence in *Spergula arvensis*. Am J Bot 75:465–475