Special Issue Article

Resilience in Development: Pathways to Multisystem Integration

Does reward processing moderate or mediate the link between childhood adversity and psychopathology: A longitudinal study

Steven W. Kasparek¹ , Aria Gastón-Panthaki¹, Lindsay C. Hanford¹, Liliana J. Lengua² , Margaret A. Sheridan³

and Katie A. McLaughlin¹

¹Department of Psychology, Harvard University, Cambridge, MA, USA, ²Department of Psychology, University of Washington, Seattle, WA, USA and ³Department of Psychology & Neuroscience, University of North Carolina at Chapel Hill, Chapel Hill, NC, USA

Abstract

Childhood adversity is common and associated with elevated risk for transdiagnostic psychopathology. Reward processing has been implicated in the link between adversity and psychopathology, but whether it serves as a mediator or moderator is unclear. This study examined whether alterations in behavioral and neural reward processing function as a mechanism or moderator of psychopathology outcomes following adversity experiences, including threat (i.e., trauma) and deprivation. A longitudinal community sample of 10–15-year-old youths was assessed across two waves (Wave 1: n = 228; Wave 2: n = 206). Wave 1 assessed adverse experiences, psychopathology symptoms, reward processing on a monetary incentive delay task, and resting-state fMRI. At Wave 2, psychopathology symptoms were reassessed. Greater threat experiences were associated with blunted behavioral reward sensitivity, which, in turn, predicted increases in depression symptoms over time and mediated the prospective association between threat and depression symptoms. In contrast, reward sensitivity moderated the association between deprivation experiences and prospective externalizing symptoms such that the positive association of deprivation with increasing externalizing symptoms was absent for children with high levels of reward sensitivity.

Keywords: threat; deprivation; reward processing; depression; externalizing

(Received 14 June 2023; revised 8 July 2023; accepted 14 July 2023; first published online 9 August 2023)

Introduction

More than half of U.S. children experience significant adversity by the time they reach adulthood (Finkelhor, Ormrod, et al., 2009; Finkelhor, Turner, et al., 2009; McLaughlin et al., 2012). This includes experiences involving threat, which involve actual harm or threat of harm to survival (e.g., physical abuse or witnessing violence), and deprivation, characterized by reductions in social and/or cognitive inputs and stimulation (e.g., neglect, parental separation) (Mclaughlin et al., 2014; Sheridan & McLaughlin, 2014). Both types of experiences are associated with increased risk for psychopathology, including internalizing and externalizing symptoms (Clark et al., 2010; Cohen et al., 2001; Green et al., 2010; Kessler et al., 2010; McLaughlin et al., 2012). Although the association between childhood adversity and the development of psychopathology has been widely replicated, much remains unknown about the precise mechanisms through which early adversity influences mental health outcomes across development and resilience factors that may buffer against psychopathology following childhood adversity. Better characterizing potential mechanisms and

Corresponding author: S. W. Kasparek; Email: swkasparek@fas.harvard.edu

Cite this article: Kasparek, S. W., Gastón-Panthaki, A., Hanford, L. C., Lengua, L. J., Sheridan, M. A., & McLaughlin, K. A. (2023). Does reward processing moderate or mediate the link between childhood adversity and psychopathology: A longitudinal study. *Development and Psychopathology* **35**: 2338–2351, https://doi.org/10.1017/S0954579423000962

moderators is critical for developing interventions and bolstering existing strategies to prevent or mitigate psychopathology following adversity experiences.

Adversity and reward processing

One candidate mechanism that has been widely studied in the link between adversity and psychopathology is reward processing, a complex set of neural, psychological, and behavioral responses that organize behavior to achieve rewards (Olino, 2016). Several aspects of reward processing have been routinely highlighted in the clinical literature, including reward sensitivity and approach motivation. Sensitivity to reward value reflects the degree to which behavioral reward-related responses scale with reward value. Approach motivation reflects an organism's ability to assess the value of reward and exert effort to obtain a reward. These two constructs have been identified as both mechanisms and moderators in the association between adversity experiences and psychopathology in prior work (Dennison et al., 2016; Kasparek et al., 2020; Sheridan et al., 2018; Wismer Fries & Pollack, 2017).

Childhood adversity has been linked with both behavioral and neural indices of approach motivation and sensitivity to reward value; however, the magnitude and direction of associations vary by adversity type (see Oltean et al., 2022 for a meta-analysis). Deprivation – characterized by institutionalization, material deprivation, and

© The Author(s), 2023. Published by Cambridge University Press. This is an Open Access article, distributed under the terms of the Creative Commons Attribution licence (http:// creativecommons.org/licenses/by/4.0/), which permits unrestricted re-use, distribution and reproduction, provided the original article is properly cited.



neglect - is consistently associated with blunted behavioral approach motivation and reduced behavioral sensitivity to reward value compared to youth who have not experienced deprivation (Bounoua et al., 2021; Dennison et al., 2019; Kasparek et al., 2020; Sheridan et al., 2018; Wismer Fries & Pollak, 2017). Youth who have experienced deprivation also demonstrate reduced responsiveness to reward in the fronto-striatal valuation network, including the ventral striatum, putamen, and pallidum, in response to appetitive stimuli (Boecker et al., 2014; Goff et al., 2013; Hanson et al., 2015; for review see Hanson et al., 2021). In contrast, studies examining associations of exposure to threat - such as abuse or witnessing domestic or community violence - with behavioral and neural reward processing outcomes have produced less consistent results. Some studies have demonstrated poorer performance on reward learning tasks (Hanson et al., 2017) and blunted approach motivation (Guyer et al., 2006; Kasparek et al., 2020) among threat-exposed youth. Others have observed no association of threat experiences with approach motivation (Bounoua et al., 2021) or behavioral sensitivity to reward value (Armbruster-Genç et al., 2022; Dennison et al., 2016, 2019; Kasparek et al., 2020). This ambiguity is mirrored in the developmental neuroscience literature, with some studies observing blunted responsivity in canonical reward processing regions (e.g., left pallidum and left putamen) in adults with childhood threat experiences (Dillon et al., 2009) and other studies observing heightened responsivity in the ventral striatum to appetitive stimuli among threat-exposed youth (Dennison et al., 2016).

Reward processing and psychopathology

Variability in reward processing at both behavioral and neural levels has been consistently linked with both concurrent and future psychopathology. Studies examining behavioral reward processing among depressed individuals consistently find blunted approach motivation (Morris et al., 2015) and blunted sensitivity to reward value (Pizzagalli et al., 2008; Vrieze et al., 2013). Similarly, depressed individuals demonstrate blunted neural responsivity to rewarding stimuli in striatal regions (Forbes & Dahl, 2012; Luking et al., 2016; Zhang et al., 2013). These blunted patterns of neural and behavioral reward processing have additionally been observed in adolescents previously diagnosed with depression (Fischer et al., 2019; Forbes et al., 2007) and have been linked with heightened risk for developing depression among adolescents (Gotlib et al., 2010). Perhaps the most convincing evidence for this link comes from longitudinal studies showing that adolescents who demonstrate blunted neural responses to reward are more likely to develop depression over time (Bress et al., 2013; Nelson et al., 2016). Given the robust literature spanning adolescence and adulthood, blunted reward processing across behavioral and neural levels appears to be a meaningful risk factor for depression.

Both behavioral and neural indices of reward processing have also been linked with externalizing psychopathology. Studies examining trait-level measures (Gudiño et al., 2012; Hundt et al., 2008) and behavioral measures (Fosco et al., 2022) of sensitivity to reward value demonstrate positive associations with externalizing problems among adolescents. Similarly, correlational studies link heightened responsivity in the ventral striatum, caudate, and nucleus accumbens, all brain regions implicated in reward valuation, with heightened externalizing problems among youth (Bjork et al., 2010; Gatzke-Kopp et al., 2009; Hawes, 2022) and adults (Buckholtz et al., 2010). Adolescents diagnosed with various externalizing problems also demonstrate difficulty suppressing reward-related neural responses to stimuli that previously predicted reward (Gatzke-Kopp et al., 2009). Evidence from these studies seems to suggest that heightened neural sensitivity to reward value may be a risk factor for externalizing problems. However, other studies have demonstrated the opposite: that blunted reward sensitivity may be associated with externalizing problems. For example, one prior study has found that blunted behavioral approach motivation is associated with greater externalizing problems in adolescents (Kasparek et al., 2020). Several studies examining neural responsivity in striatal regions among children, adolescents, and adults exhibiting high levels of disinhibition and externalizing problems find blunted responsivity in these brain regions (Büchel et al., 2017; Joyner et al., 2019; Plichta & Scheres, 2014; Scheres et al., 2007). Due to mixed findings with respect to behavioral and neural reward processing and externalizing psychopathology, further work is needed to clarify this association.

Childhood adversity, reward processing, and psychopathology

Given the associations of childhood adversity with reward processing, and between reward processing and psychopathology, some studies have examined whether reward processing is a mechanism explaining the link between adversity and psychopathology. Existing evidence has implicated reward processing as a mechanism underlying the association between experiences of deprivation and increased depression symptoms (Sheridan et al., 2018; Dennison et al., 2019; Hanson et al., 2015) and externalizing problems (Hanson et al., 2017). In contrast, other studies have provided evidence for reward processing as a moderator of the association of childhood adversity with psychopathology, such that children who have experienced adversity but have elevated reward sensitivity are at lower risk of both depression and externalizing problems than children with lower reward sensitivity. In one study, threat experiences were associated with increased depression symptoms only in youths with low and moderate levels of behavioral and neural sensitivity to reward value, but not highreward sensitivity (Dennison et al., 2016). In a recent study, we observed a similar moderating role of behavioral sensitivity to reward, such that childhood threat experiences were positively associated with externalizing problems at low and moderate levels of behavioral reward sensitivity but not at high levels of reward sensitivity (Kasparek et al., 2020). Thus, high sensitivity to reward after experiencing threat in childhood may buffer adolescents from developing both internalizing and externalizing psychopathology. In contrast, one prior study found that heightened behavioral approach motivation may strengthen the association between threat experiences and externalizing problems (Gudiño et al., 2012).

Present study

The present study examined associations of both threat and deprivation experiences with behavioral (e.g., approach motivation and reward reactivity) and neural (e.g., fronto-striatal resting-state functional connectivity) indices of reward processing, as well as the links between these measures of reward processing with later psychopathology in a large sample of adolescents followed over the course of two years. The primary aim of the study is to clarify whether these indices of reward processing mediate or moderate the prospective association of threat and deprivation experiences with depression and externalizing symptoms, which have the strongest links with reward processing. We expand on prior work by utilizing a sample recruited for variability in threat and deprivation experiences, measuring these experiences

continuously in line with dimensional models of adversity (McLaughlin et al., 2014, 2021), and including both behavioral and neural indices of reward processing as predictors of changes in both depression and externalizing symptoms over time. Our hypotheses, methods, and analytic plan were preregistered on Open Science Framework prior to analyzing the data (https://osf. io/z58by). As we found no significant associations related to fronto-striatal resting-state functional connectivity that survived correction for multiple comparisons, all imaging-related methods, and results have been moved to the Supplemental Material.

Method

Participants and procedure

Participants were part of a longitudinal study of youth followed from age 36 months in the Seattle, Washington area (Lengua et al., 2015). Children and a caregiver were recruited from a university hospital birth registry, daycares, preschools, health clinics, and charitable agencies to facilitate a uniform distribution across socioeconomic status based on annual family income. For the present study, contact was attempted with all participants who participated in the most recent prior wave of data collection for the original longitudinal study, who were between 10 and 13 years of age (n = 228; $M_{age} = 11.58$ years, SD = .48). All participants completed comprehensive measures of adversity and psychopathology. A total of 211 participants (93%) had usable data with which to estimate models including behavioral reward processing variables; 131 (58%) completed an MRI scan and had usable data with which to estimate models involving resting-state functional connectivity (see fMRI preprocessing in the Supplemental Material for details). All 228 participants were recontacted approximately 1-2 years later, at which point 206 participants (90%) completed follow-up psychopathology measures $(M_{age} = 13.68 \text{ years},$ SD = .35). The racial/ethnic composition of the baseline sample approximates that of the greater-Seattle area: White (n = 145,64%), Black (n = 28, 12%), Latinx (n = 25, 11%), Asian (n = 18, 8%), and Other (n = 11, 5%). All procedures for the first wave of data collection were approved by the institutional review board at the University of Washington; procedures for the second wave of data collection were approved by the institutional review board at Harvard University. Informed consent and assent were obtained from caregivers and children at each wave, respectively.

Materials and measures

Threat and deprivation indices were operationalized consistent with prior work in this sample and prior preregistered definitions of these constructs (e.g., Weissman et al., 2022). All adversity variables were assessed when participants were 10–13 years old.

Threat

To quantify threat, we used a composite of the number, frequency, and severity of violent experiences. First, we created an indicator of the number of distinct types of violence experienced by the child. To do so we created a count of exposure to five types of interpersonal violence: physical abuse, sexual abuse, domestic violence, witnessing a violent crime, or being a victim of a violent crime. Each exposure was counted if it was endorsed by the caregiver or child on the University of California, Los Angeles, PTSD Reaction Index (PTSD-RI, Steinberg et al., 2004, 2013). We additionally coded physical abuse, sexual abuse, and domestic violence as present if they were endorsed by either the participant on the Childhood Experiences of Care and Abuse Interview (CECA) or the caregiver on the Juvenile Victimization Questionnaire. Second, we created a measure of the frequency of violence exposure by summing frequency ratings of witnessed and experienced violence from the Violence Exposure Scale for Children-Revised. Third, we created a measure of violence severity by summing the severity scores from the Childhood Trauma Questionnaire (CTQ; Bernstein et al., 1994, 1997) Physical and Sexual Abuse subscales. To create the final composite for threat experiences, we first standardized each of these three sub-scales and then averaged them together.

Deprivation

To quantify deprivation, we used a composite of cognitive, emotional, and material forms of deprivation.

Cognitive deprivation was quantified using the Home Observation Measurement of the Environment-Short Form (Totsika & Sylva, 2004). This measure assesses numerous forms of cognitive stimulation, including the presence of learning materials in the home, the child's engagement with activities outside the home, the degree of parent-child interaction, and parent scaffolding of child learning. The original scoring assesses the degree of cognitive stimulation. Because we were interested in quantifying cognitive deprivation, we reversed-scored the measure. The HOME items are scored dichotomously such that the presence of a stimulating activity or experience is coded as 1 and the absence is coded as 0. To create a cognitive deprivation measure, we created a binary score of the 19 cognitive stimulation items such that the presence of each item reflecting cognitive stimulation was scored as a 0 and the absence was scored as a 1. We then z-scored this variable to create a final cognitive deprivation variable.

Emotional deprivation was quantified by creating a composite of several scales assessing the emotional neglect of the child by caregivers. These included the Emotional Neglect items from the neglect assessment in the CECA Interview (Bifulco et al., 1994) as well as the Emotional Neglect subscale of the Multidimensional Neglectful Behavior Scale (MNBS) (Straus & Kantor, 2005). The CECA neglect scale includes items that assess both emotional and physical neglect. We included only items assessing emotional neglect. These include items 2, 3, 5, 8, 11, 12, 13, and 14. We created a total sum score for each of these scales, standardized each scale (i.e., created a z-score), and averaged these two z-scores together to create the final composite score of emotional deprivation.

Material deprivation was quantified using the Physical Needs subscale of the MNBS, the 4-item Household Food Insecurity Scale (Blumberg et al., 1999), and the Physical Neglect subscale of the CTQ. Because each of these items are on similar scales and had a nearly identical range in our dataset, we took the mean of these three scales and then created a z-score from this average to create a composite score of material deprivation.

To create a composite reflecting all three types of deprivation, we took the mean of the cognitive, emotional, and material deprivation standardized scores.

Depression symptoms

Depression symptoms were measured during both waves of data collection. During the first wave, participants completed the Children's Depression Inventory-II (CDI-II; Kovacs, 2011), a widely-used self-report measure of depression symptoms validated

for use with children and adolescents. The CDI-II consists of 28 items, with response options for each item phrased to parallel a three-point severity scale ranging from 0 to 2 (e.g., "I am sad once in a while (0)," "I am sad many times (1)," "I am sad all the time (2)"). During the second wave, participants again completed the CDI-II in a single-session virtual visit. To derive depression symptom scores, the 28 items of the CDI-II were summed for each participant. Given a right-skewed count distribution, this variable was then transformed into a proportion score reflecting severity endorsed relative to the highest possible severity of symptoms (i.e., constrained between 0 and 1) to render a healthier distribution and better facilitate appropriate model selection. The CDI-II has good validity and reliability (Bae, 2012). We focused on self-report measures of depression symptoms given evidence that youth report more depressive symptoms than their caregivers and that youth self-reports of internalizing symptoms have higher validity than caregiver reports (Aebi et al., 2017; Cantwell et al., 1997; Moretti et al., 1985).

Externalizing symptoms

Participants and their caregivers individually completed the Youth Self-Report (YSR) and Child Behavioral Checklist (CBCL), respectively, at both waves of data collection (Achenbach, 1991). The YSR and CBCL were chosen because they are widely used to assess youth behavioral and emotional problems and each measure uses extensive normative data to generate age- and sexstandardized estimates of symptom severity. The Externalizing Problems composite subscale used in the present study includes aggressive behaviors (e.g., "gets into fights," "disobeys at home/ school") and rule-breaking behaviors (e.g., "runs away," "sets fires"). Both caregiver- and youth-reported externalizing problems were examined (Bird et al., 1992; Grills & Ollendick, 2002). We used the highest composite T-score reported between participants and their caregivers, consistent with prior operationalizations of this variable (Kasparek et al, 2020).

Behavioral reward processing

Participants completed a child-friendly version of the monetary incentive delay task that depicts cartoon animal piñatas (Helfinstein et al., 2013; see Figure S1 in the Supplemental Material). Each piñata contains a variable number of stars (0, 1, 2, or 4). Children are instructed to hit the piñata as quickly as possible to earn the stars within and told that the number of stars they earn will determine whether or not they receive a monetary bonus. On each trial, children make a speeded response to a target in order to earn the stars inside the piñata. Each trial is composed of three stages: anticipation, response, and feedback. In the anticipation stage, children see a cue indicating the size of the potential reward (the number of stars within the piñata) for that trial. The bottom portion of the piñata containing the stars is revealed at the top of the screen, but the children cannot yet hit it. In the response stage, children can earn the stars for that trial by responding quickly once the target reappears. During this stage, the piñata drops to the middle of the screen and children press the spacebar on a keyboard as quickly as they can to hit the piñata. In the outcome stage, children see and hear feedback indicating whether or not their response was fast enough to receive the reward. For successful trials (i.e., hits), the piñata cracks open and the stars are deposited into a basket at the bottom of the screen. On unsuccessful trials (i.e., misses), children see the intact piñata swing to the side of the screen with the stars still inside. The task was designed to be visually appealing and engaging for children. In order to

incentivize performance, all children were told they would receive \$10 of bonus money if they earned enough stars. Upon completion, all children received the \$10 irrespective of performance.

Prior to the task, participants played a practice round of the task comprised of 22 trials. During this practice task, the response window for hitting the target piñata was 250-300ms. Performance on the practice task was used to determine the length of the response window to be used for each participant in the final task, consistent with prior work (Helfinstein et al., 2013; Kasparek et al., 2020). This was done to make the task equally challenging for all children despite individual differences in processing speed and baseline reaction time. However, once the task commenced, display time was no longer manipulated based on the participant's performance during the task, meaning that each child had the opportunity to improve their performance throughout the task. During the final task, the cue first appeared at 1,500ms, followed by a cue-free anticipatory period that varied between 1,000-2,000ms. The target appeared for a variable duration based on performance on the practice trials (see Supplemental Material for details), followed by a delay period with a duration such that the target period and delay period combined to a total of 1,500ms. Finally, the feedback appeared for 1,500ms. The practice task consisted of six task runs of 22 trials each, for a total of 132 trials. Trials were divided evenly between the four incentive levels for a total of 33 trials at each incentive level.

From this task, we operationalized two different reward processing variables. Consistent with the definition of approach motivation as involving the regulation of behaviors that result in reward achievement (Olino, 2016) and prior studies using this task (Dennison et al., 2019; Kasparek et al., 2020), we interpreted the total number of stars earned on the behavioral reward task to indicate the child's effortful engagement with the task, and ability to regulate their behavior to achieve the maximum reward (i.e., a global index of motivation to obtain reward). Given a left-skewed count distribution, this variable was transformed into a proportion of total stars earned (i.e., constrained between 0 and 1). We also examined behavioral sensitivity to reward value by calculating differences in reaction time (RT) to high-reward trials (i.e., four stars) compared with the low- and no-reward trials (i.e., zero, one, and two stars), averaged across all trials in the task. This construct measures the degree to which children modulate their behavior in response to varying reward values on a trial-by-trial basis and has been used in both child and adult studies of reward processing (Guyer et al., 2006; Kasparek et al., 2020; Olino, 2016; Pizzagalli et al., 2009; van Hulst et al., 2015). A positive score indicates greater behavioral sensitivity to reward value (i.e., faster RT on highcompared with low- or no-reward trials).

Analysis Plan

All analyses were performed using R (Version 4.0.3, 2023). Our goal was to examine whether threat and deprivation experiences were associated with variability in behavioral indices of reward processing. We also evaluated whether individual differences in behavioral indices of reward processing may mediate or moderate associations of threat and deprivation experiences with longitudinal psychopathology outcomes. We first estimated models separately for threat and deprivation, followed by adjusted models in which both threat and deprivation were included, following recommendations for examining unique contributions of distinct dimensions of adversity (McLaughlin & Sheridan, 2016). Models

Table 1. Descriptive statistics and intercorrelations for main analyses

					N(%)			М			SD
Wave 1 (Baseline)											
1. Sex (female)					110 (48%	%)		.48			.50
2. Age (years)					2	16		11.56			.48
3. Depr	rivation experi	iences (z-score)			22	28		.01			.73
4. Thre	at experience	s (z-score)			22	28		.01			.71
5. Exte	rnalizing symp	otoms (proporti	on)		228			.53			.08
6. Depr	ression sympt	oms (proportio	n)		22	28		.09			.10
7. Rew	ard sensitivity	(z-score)			2	11		-15.25			37.89
8. Appı	roach motivat	ion (proportion)		2	11		.66			.16
	Wave 2										
9. Age	(years)				20	03		13.68			.35
10. Ext	ernalizing sym	nptoms (propor	tion)		20	206 .52					.08
11. Dep	11. Depression symptoms (proportion)				20	02		.14			.12
					Correlat	tions					
	1.	2.	3.	4.	5.	6.	7.	8.	9.	10.	11.
1.	-										
2.	05	-									
3.	17*	.03	-								
4.	14*	03	.32***	-							
5.	13	.05	.30***	.33***	-						
6.	19**	.05	.45***	.34***	.30***	-					
7.	20**	03	02	12	07	03	-				
8.	.08	17*	09	06	20**	11	06	_			
9.	.02	.70***	14*	13	04	08	11	13	-		
10.	.02	02	.28***	.41***	.56***	.24***	03	21**	.03	-	
11.	.09	.09	.26***	.22***	.23***	.48***	19**	08	.08	.46***	-

^{*}*p* < .05.

** p < .01 *** p < .001.

examining longitudinal psychopathology outcomes control for baseline symptoms. All models include age at the time of assessment and sex as covariates. Standardized regression coefficients are reported throughout when possible.

We first examined associations of threat and deprivation with prospective depression and externalizing symptoms. Second, we examined associations of threat and deprivation with behavioral approach motivation and behavioral sensitivity to reward value. Next, we examined associations of approach motivation and sensitivity to reward value with longitudinal psychopathology outcomes. For models in which the proportion of depression symptoms endorsed out of the max score or approach motivation (i.e., proportion of total stars earned on the task) were the outcome variables, we used beta regression via the betareg package and thus unstandardized betas are reported. For all other models, linear regression via the glm() package was used.

Lastly, we conducted a series of mediation and moderation analyses. We used the mediation package in R (Tingley et al., 2014) to estimate the significance of indirect effects using a bootstrapping approach (10,000 iterations) that provides confidence intervals for indirect effects. We estimated indirect effects for all models, regardless of whether the direct path (i.e., c path) was significant, consistent with recommendations in modern approaches to mediation analysis (Hayes, 2009; MacKinnon et al., 2007; Rucker et al., 2011; Shrout & Bolger, 2002). Interaction effects were estimated to examine whether associations of threat and deprivation with psychopathology were moderated by behavioral indices of reward processing. Main effects, covariates, and interaction terms were entered simultaneously. Significant interactions were probed with simple-slopes analysis at the mean and at 2 SD and 1 SD above and below the mean of the moderator variable (McCabe et al, 2018). We used the p.adjust function in R to run false discovery rate (FDR) corrections for multiple comparisons for each hypothesis in which multiple tests were performed per standard procedure (Benjamini & Yekutieli, 2001). FDR-corrected p values are reported.

Results

Descriptive statistics

Means, standard deviations, and intercorrelations for all variables are given in Table 1.

Table 2. Adversity associations with longitudinal psychopathology

-								
b	SE	z(196)	р					
Depression symptoms								
.10	.07	1.39	.16					
.19	.09 2.17		.03					
Depression symptoms (including both adversity types in model)								
.07	.07	.95	.34					
.17	.09	1.94	.052					
ß	SE	t(196)	р					
Externalizing symptoms								
.26	.68	4.23	.001					
.14	.72	2.30	.02					
Externalizing symptoms (including both adversity types in model)								
.24	.69	3.84	.001					
.10	.72	.72 1.55						
	epression sy .10 .19 (including b .07 .17 ß ternalizing sy .26 .14 s (including b .24	epression symptoms .10 .07 .19 .09 (including both adversi .07 .07 .117 .09 ß SE ternalizing symptoms .26 .68 .14 .72 s (including both adversi .24 .69	A A A .10 .07 1.39 .19 .09 2.17 (including both adversity types in mo .07 .09 .07 .07 .95 .17 .09 1.94 B SE t(196) ternalizing symptoms .26 .68 4.23 .14 .72 2.30 .6 (including both adversity types in mo .24 .69 3.84					

Adversity and psychopathology

Deprivation was positively associated with prospective depression symptoms (b = .19, p = .03), but only at a trend-level when including both adversity dimensions in the model (b = .17, p = .053). Threat ($\beta = .26$, p < .001) and deprivation experiences ($\beta = .14$, p = .02) were positively associated with prospective externalizing symptoms, but only threat experiences remained a significant predictor ($\beta = .24$, p < .001) upon including both adversity dimensions in the model (See Table 2).

Adversity and reward processing

Greater threat experiences were negatively associated with sensitivity to reward value ($\beta = -.14$, p = .04), which persisted at a trend-level after including deprivation in the model ($\beta = -.14$,

Reward processing and psychopathology

Sensitivity to reward value was negatively associated with prospective depression symptoms (b = -.003, p = .02) but not externalizing symptoms (p > .05) (See Fig. 2). Approach motivation was not associated with longitudinal depression nor externalizing symptoms (ps > .05) (See Table 4).

Reward processing as a mediator

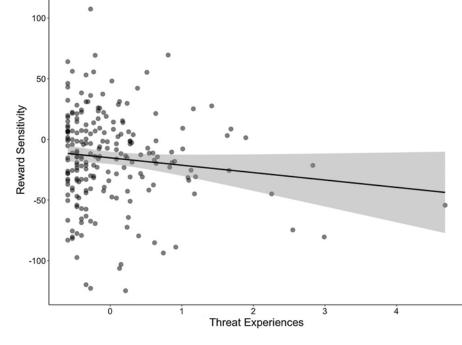
We observed a significant indirect effect of threat experiences on prospective depression symptoms through behavioral sensitivity to reward value (b = .18, 95% CI = [.01, .49]), indicating that sensitivity to reward value mediated the association of threat experiences with increases in depression symptoms over time.

Reward processing as a moderator

Sensitivity to reward value moderated the association of deprivation with prospective externalizing symptoms, controlling for baseline symptoms ($\beta = -.17$, SE = .02, t (181) = -2.62, p = .01); this interaction remained significant after controlling for threat experiences ($\beta = -.16$, SE = .01, t (180) = -2.71, p = .01). Simple-slopes analysis revealed that the association between deprivation experiences and externalizing symptoms was positive and significant at low and moderate levels of reward reactivity but became nonsignificant at high levels of sensitivity to reward value (See Fig. 3). No other interactions were observed (ps > .05) (See Table 5).

Discussion

Childhood experiences of adversity, including both deprivation and threat, have been consistently linked with risk for depression and externalizing symptoms (Clark et al., 2010; Cohen et al., 2001; McLaughlin et al., 2012). Alterations in reward processing at both



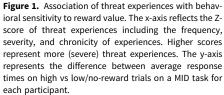


 Table 3. Adversity associations with behavioral reward processing

Variables	b	SE	<i>z</i> (208)	р				
Approach motivation								
Threat experiences	04	.07	67	.51				
Deprivation experiences	04	.07	62	.54				
Approach motivation (including both adversity types in model)								
Threat experiences	04	.07	52	.61				
Deprivation experiences	03	.07	44	.66				
Variables	ß	SE	t(209)	p				
Reward sensitivity								
Threat experiences	14	3.58	-2.09	.04				
Deprivation experiences	05	3.76	79	.43				
Reward sensitivity (including both adversity types in model)								
Threat experiences	14	3.74	-1.94	.054				
Deprivation experiences	02	3.89	22	.83				

behavioral and neural levels have been highlighted as both a potential mechanism linking these early adverse experiences with various psychopathology outcomes and at times a moderator buffering the association of early adversity with psychopathology at high levels of reward processing (Dennison et al., 2016; Sheridan et al., 2018; 2019, Gudiño et al., 2012; Hanson et al., 2015; Kasparek et al., 2020). First, we demonstrate that reduced sensitivity to reward value may be a mechanism linking early threat experiences with future increases in symptoms of depression, consistent with previous studies (Sheridan et al., 2018; Dennison et al., 2019, Hanson et al., 2015). Second, we extend prior work by demonstrating that reduced behavioral sensitivity to reward value moderates the association of deprivation experiences with externalizing symptoms, such that youth who exhibit high levels of reward sensitivity after early-life deprivation are buffered against developing externalizing problems over time. Combined with our prior work (Kasparek et al., 2020), this highlights heightened reward sensitivity as protective against developing externalizing problems after experiences of both deprivation and threat. The present study implicates blunted reward sensitivity as a mechanism underlying threat-related increases in depression symptoms during adolescence, and heightened reward sensitivity as a potential resilience factor that buffers against the emergence of externalizing problems following adversity experiences.

Childhood adversity and reward processing

Greater threat experiences were associated with blunted behavioral sensitivity to reward, consistent with our hypotheses. In a prior study, we demonstrated associations of childhood experiences of threat with reduced approach motivation, indexed by fewer total points earned on a behavioral reward processing task (Kasparek et al., 2020). Here, we extend this work by showing that youth with greater threat experiences exhibit reduced behavioral sensitivity to reward value as well, consistent with prior work in adults (Dillon et al., 2009). Children who have experienced threat often grapple with inconsistency in parenting behaviors, such as heightened levels of punishment and diminished instances of positive reinforcement (Pollak, 2015; Shackman et al., 2010). Infrequent experiences of positive reinforcement provide the child few

opportunities to predict or anticipate reward, which may in turn lead to diminished organized behavior to successfully acquire rewards - consistent with the decreased sensitivity to reward value we observed here in children with greater threat experiences. Similarly, inconsistent experiences of positive reinforcement and/ or punishment from caregivers may make it difficult for children to learn which behaviors are likely to result in reward as opposed to punishment by producing weaker stimulus-response associations and making it more difficult for them to establish contingencies between their behavior and rewards. Indeed, children who experience threat exhibit slower instrumental learning for both positive and negative outcomes (Harms et al., 2018). Difficulty learning which cues are associated with reward may further contribute to reduced behavioral sensitivity to reward value in children who experienced greater threat. The lack of association of threat experiences with approach motivation and deprivation experiences with either measure of reward processing may be attributable to the difference in variability and severity of adversity experiences in the present community sample, where adverse experiences cover the full spectrum of frequency and severity from mild to severe - as opposed to prior samples recruited specifically for severe forms of threat (Hanson et al., 2017; Kasparek et al., 2020) and deprivation (Sheridan et al., 2018).

Reward processing and psychopathology

Low behavioral sensitivity to reward value was associated with greater increases in depression symptoms over time, indicating that youth who were less responsive to high-reward value were more likely to develop worsening depression symptoms over time. Prior cross-sectional work has demonstrated blunted approach motivation (Morris et al., 2015) and blunted sensitivity to reward value (Pizzagalli et al., 2008; Vrieze et al., 2013) among depressed individuals. Other studies have found that blunted sensitivity to high-reward values were associated with heightened risk of developing depression in a clinical sample of adolescents (Forbes et al., 2007; Gotlib et al., 2010). The present study adds to a growing literature highlighting blunted sensitivity to reward value as a developmental risk factor for heightened depression symptoms during early adolescence.

Reward processing as a mediator

Reduced behavioral sensitivity to reward value mediated the longitudinal association of childhood threat experiences with increases in depression symptoms, suggesting that changes in reward processing may be a mechanism underlying threat-related depression symptoms during adolescence. Prior work has also observed blunted reward processing to be a mechanism linking both threat and deprivation experiences with depression using selfreport measures of reward sensitivity (Miu et al., 2017), and using similar behavioral reward sensitivity metrics and activation in striatal brain regions during reward processing tasks (Sheridan et al., 2018; Dennison et al., 2019; Hanson et al., 2015). This study extends these findings in a large community sample using behavioral indices of sensitivity to reward value and motivation to pursue reward and a longitudinal design. Together with evidence from prior studies, these findings strengthen evidence that blunted reward processing may thus constitute a mechanism linking multiple types of early adverse experiences with depression symptoms specifically.

This mechanistic pathway highlights that interventions designed to target reward processing specifically may be effective

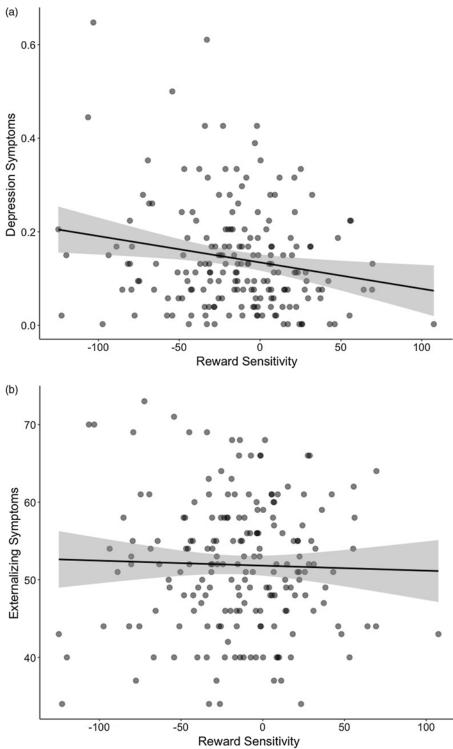


Figure 2. Association of behavioral sensitivity to reward value with prospective depression (*a*) and externalizing symptoms (*b*).

early intervention strategies that can be leveraged to prevent the development of depression following early experiences of adversity. One such intervention is behavioral activation, which focuses on systematic behavior change to address a lack of positive reinforcement, low motivation, and avoidant behaviors characteristic of depression (Dimidjian et al., 2011; Kanter et al., 2010). Behavioral activation has long been established as an effective treatment for depression in adults (for meta-analysis see Ekers

et al., 2014), and has more recently garnered preliminary support as an effective treatment for depression in adolescents (McCauley et al., 2016; for review see Martin & Oliver, 2019). Beyond its promise as a treatment for depression, we have argued that behavioral activation may also be a useful preventive intervention buffering against the development of depression in youth who have experienced adversity in childhood (McLaughlin et al., 2019; Rith-Najarian et al., 2021). We are unaware of empirical research
 Table 4. Associations of behavioral reward processing with longitudinal psychopathology

Variables	b	SE	<i>z</i> (187)	p				
Depression symptoms								
Approach motivation	.0009	.003	.003 .02 .001 -2.27					
Reward sensitivity	003	.001	-2.27	.02				
Variables	ß	SE	t (187)	p				
Externalizing symptoms								
Approach motivation	11	.04	-1.69	.09				
Reward sensitivity	.02	.01	.40	.69				

evaluating whether behavioral activation may indeed be effective at preventing depression in youths who have experienced adversity. This remains an important topic for future research.

Reward processing as a moderator

In addition to mediating the association of threat experiences with prospective depression symptoms, behavioral sensitivity to reward value moderated the association of deprivation experiences with longitudinal externalizing symptoms. Specifically, the association between early deprivation experiences and externalizing symptoms was positive and significant at low and moderate levels of reward reactivity but absent at high levels of sensitivity to reward value across the sample. Deprived environments are characterized by reductions in stimulation and interactions with caregivers, including positive and rewarding experiences, reducing opportunities for learning (McLaughlin et al., 2017). Responsive caregiving teaches children that caregivers are associated with soothing, warmth, and the removal of distress. Children deprived of responsive caregiving are less able to reliably elicit these types of developmentally normative rewards from their environment, such as positive attention and emotional bonds. Importantly, reductions in positive caregiving experiences and unpredictable contingencies between behavior and reward is a common feature of environments characterized by both threat and deprivation. This lack of positive experience may reduce motivation to pursue rewarding stimuli or sensitivity to reward, although here we observed a main effect only of threat experiences on behavioral sensitivity to reward. Still, other studies have found reduced approach motivation and sensitivity to reward value in children exposed to more extremely deprived environments (e.g., Sheridan et al., 2018).

Here, children who experienced deprivation but nevertheless maintained high-reward sensitivity were protected against future externalizing problems. Youths with lower sensitivity to reward may get less pleasure or satisfaction from common rewarding experiences such as interpersonal bonds, supportive relationships, or pleasurable activities and begin to pursue higher-value sources of reward. This may include highly appetitive but risky incentives (e.g., substance use, unsafe sex, etc.) that contribute to externalizing problems. In contrast, youths who maintain high sensitivity to reward may be less motivated to pursue these highly rewarding yet risky sources of reward, reducing the likelihood of developing externalizing behaviors. In this way, heightened reward sensitivity may be a resilience factor, effectively buffering against the emergence of externalizing symptoms following adverse experiences. In a prior study, we demonstrated a similar moderating effect of behavioral sensitivity to reward on the associations of early threat experiences with externalizing symptoms (Kasparek et al., 2020). Together with this prior work, this finding demonstrates that heightened behavioral sensitivity to reward may buffer against developing worsening externalizing symptoms following childhood experiences of both threat *and* deprivation. Building on the intervention work highlighted above, these findings raise the intriguing possibility that early interventions designed to boost reward sensitivity may also have the potential to prevent externalizing behaviors in addition to depression. This possibility remains to be examined in future research.

Limitations

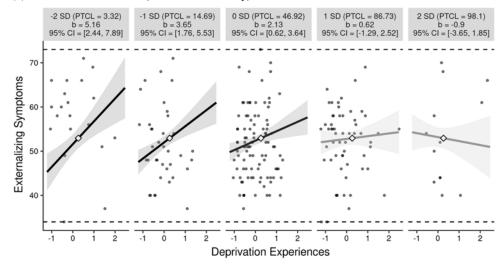
The strengths of the present study include a large community sample with variability in threat and deprivation experiences, longitudinal study design, inclusion of multiple measures of reward processing, and preregistered hypotheses and analytic plans. These strengths should be considered alongside several methodological limitations. For example, because we did not recruit a clinical sample, we focus here on symptom-level outcomes. While this may be ideal for questions related to risk of developing psychopathology, we are unable to speak to diagnostic outcomes specifically, which may be of interest. Future work should examine these questions in clinical populations to determine whether effects found herein translate to clinically-relevant levels of symptom severity. In addition, the reward processing task used in the present study enables measurement of approach motivation and reward reactivity but is not appropriate for indexing other important aspects of reward processing, such as reward responsiveness and reward learning (Olino, 2016). In addition, the task did not include loss or punishment trials, limiting our ability to compare how reward and punishment sensitivity may differentially relate to psychopathology outcomes among youth who have experienced a range of early adverse experiences. Future studies should aim to include both gain and loss trials and tasks that can speak to these other important reward-processing indices. Furthermore, although it is common practice to use RT-difference scores to assess individual differences in behavioral sensitivity to reward (Guyer et al., 2006; Olino, 2016; Pizzagalli et al., 2009; van Hulst et al., 2015), low testretest reliability of RT in behavioral tasks is a potential limitation of this approach (Balota & Yap, 2011).

Though the two-timepoint design of the present study strengthened inference related to changes in psychopathology symptoms, it also limits the interpretability of our mediation result. Specifically, adversity experiences and reward processing were measured at the first wave of data collection. Although our assessments focus on experiences of adversity prior to the study visit, we cannot definitely conclude that adversity experiences temporally preceded changes in reward processing. Future studies should aim to replicate these results using at least three distinct timepoints to better establish the temporal unfolding of these associations and a more stringent test of mediation. In addition, we did not observe a direct association of threat experiences with longitudinal depression symptoms, meaning the direct path of our mediation model was not significant. Modern approaches to mediation analysis emphasize that requiring a significant direct effect reduces power to detect indirect effects, and that it is appropriate to examine a mediation analysis even when the direct effect does not reach conventional thresholds of statistical significance (Hayes, 2009; MacKinnon et al., 2007). Still, a lack of direct effect warrants careful interpretation of the result. For

Table 5. Adversity by reward processing interactions predicting longitudinal psychopathology

		Depression symptoms				Externalizing symptoms			
Variables	b	SE	<i>z</i> (187)	p	ß	SE	t(187)	p	
Threat X approach motivation	001	.004	32	.75	.33	.04	1.48	.14	
Deprivation X approach motivation	001	.01	13	.90	06	.05	23	.82	
Threat X reward sensitivity	002	.002	-1.05	.29	.05	.02	.60	.55	
Deprivation X reward sensitivity	001	.002	39	.70	16	.02	-2.62	.01	
Including both adversity types in same model									
Threat X approach motivation	001	.004	36	.72	.30	.04	1.32	.19	
Deprivation X approach motivation	001	.006	26	.80	17	.05	66	.51	
Threat X reward sensitivity	003	.002	-1.32	.19	.02	.02	.29	.77	
Deprivation X reward sensitivity	001	.002	40	.69	16	.01	-2.71	.01	

(a) Level of Moderator (Reward Sensitivity)



(b) Level of Moderator (Reward Sensitivity)

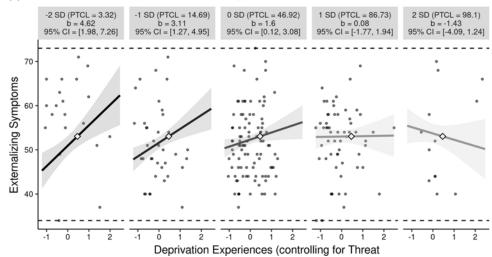


Figure 3. Association between deprivation experiences (*a*) and deprivation experiences (controlling for threat) (*b*) and externalizing symptoms with behavioral reward sensitivity as a moderator. Simple slopes are provided for levels of the moderator 2 SD and 1 SD below the mean, at the mean, and 1 SD and 2 SD above the mean. Each graphic shows the computed 95% confidence region (shaded area), the observed data (grey dots), the maximum and minimum values of the outcome (dashed horizontal lines), and the crossover point (diamond). CI = confidence interval; PTCL = percentile.

example, it could indicate that other unaccounted-for variables may constitute additional indirect effects, perhaps with opposite signs, that when combined with the observed indirect effect, yield a total effect that is nonsignificant (Hayes, 2009). Finally, although we examined whether the functional connectivity of reward processing circuits was similarly associated with experiences of adversity and later psychopathology, we found no associations of fronto-striatal resting-state functional connectivity with any of these outcomes. Given recent evidence indicating that sample sizes substantially larger than the one reported here are required to detect reliable associations between resting-state functional connectivity and behavioral outcomes and that associations of these neural metrics with psychopathology are small in magnitude (Marek et al., 2022), we were likely underpowered to detect these associations.

Conclusion

Here we demonstrate evidence for both a mediating and moderating role of behavioral sensitivity to reward value in the association between adverse childhood experiences and increases in both internalizing and externalizing symptoms over time during adolescence. Specifically, blunted behavioral reward sensitivity emerged as a significant mediator of the association of threat experiences with increases in depression symptoms over time, suggesting that blunted reward processing may serve as a mechanism underlying associations of adversity with depression specifically. In contrast, blunted reward sensitivity moderated the prospective association of deprivation experiences with externalizing symptoms, such that deprivation was associated with externalizing problems only for children with lower levels of reward sensitivity but not for youths with high behavioral sensitivity to reward value. These findings shed light on the complex interplay between adverse childhood experiences, behavioral reward processing, and the emergence of psychopathology, providing valuable insights into potential avenues for intervention and prevention strategies.

Supplementary material. The supplementary material for this article can be found at https://doi.org/10.1017/S0954579423000962.

Acknowledgments. This work was supported by the National Institute of Mental Health at the National Institute of Health, U.S.A. (R01-MH106482, R56-MH119194, and R37-MH119194 to K.A.M), the National Institute of Child Health and Human Development (R01HD054465 to L.J.L.), and the National Science Foundation Graduate Research Fellowship (DGE1745303 to S.W.K.).

Author contribution. The larger study that provided data for the present study was conceived by K.A.M., M.A.S, and L.J.L. The aims and hypotheses of this study were conceived by S.W.K. and K.A.M. Testing and data collection were performed by S.W.K, research staff members, and graduate students. S.W.K., A.G-P., and L.C.H. performed the data analysis and interpretation under the supervision of K.A.M. S.W.K. drafted the paper with help from A.G-P., and L.C.H. L.J.L., M.A.S., and K.A.M. provided critical revisions. All authors approved the final version of the paper for submission.

Competing interests. None.

References

- Achenbach, T. M. (1991). Manual for the child behavior checklist/4-18 and 1991 profile. University of Vermont, Department of Psychiatry. *Psychological Reports*, 69(6), 496. https://doi.org/10.2466/pr0.69.6.496-498.
- Aebi, M., Kuhn, C., Banaschewski, T., Grimmer, Y., Poustka, L., Steinhausen, H.-C., & Goodman, R. (2017). The contribution of parent

and youth information to identify mental health disorders or problems in adolescents. *Child and Adolescent Psychiatry and Mental Health*, 11(1), 23. https://doi.org/10.1186/s13034-017-0160-9

- Armbruster-Genç, D. J. N., Valton, V., Neil, L., Vuong, V., Freeman, Z. C. L., Packer, K. C., Kiffin, M. J., Roiser, J. P., Viding, E., McCrory, E. (2022). Altered reward and effort processing in children with maltreatment experience: A potential indicator of mental health vulnerability. *Neuropsychopharmacology*, 47(5), 1063–1070. https://doi.org/10.1038/ s41386-022-01284-7
- Bae, Y. (2012). Test review: Kovacs, M. "children's depression inventory 2 (CDI 2)" (2nd ed.). North Tonawanda, NY: multi-health systems Inc, 2011. *Journal of Psychoeducational Assessment*, 30, 304–308, https://doi.org/10. 1007/978-0-387-79061-9_4285.
- Balota, D. A., & Yap, M. J. (2011). Moving beyond the mean in studies of mental chronometry: The power of response time distributional analyses. *Current Directions in Psychological Science*, 20(3), 160–166. https://doi.org/ 10.1177/0963721411408885
- Benjamini, Y., & Yekutieli, D. (2001). The control of the false discovery rate in multiple testing under dependency. *The Annals of Statistics*, 29(4), 1165– 1188. https://doi.org/10.1214/aos/1013699998
- Bernstein, D. P., Ahluvalia, T., Pogge, D., & Handelsman, L. (1997). Validity of the childhood trauma questionnaire in an adolescent psychiatric population. Journal of the American Academy of Child & Adolescent Psychiatry, 36(3), 340–348. https://doi.org/10.1097/00004583-199703000-00012
- Bernstein, D. P., Fink, L., Handelsman, L., Foote, J., Lovejoy, M., Wenzel, K., Sapareto, E., & Ruggiero, J. (1994). Initial reliability and validity of a new retrospective measure of child abuse and neglect. *The American Journal of Psychiatry*, 151(8), 1132–1136. https://doi.org/10.1176/ ajp.151.8.1132
- Bifulco, A., Brown, G. W., & Harris, T. O. (1994). Childhood experience of care and abuse (CECA): A retrospective interview measure. *Journal of Child Psychology and Psychiatry, and Allied Disciplines*, 35(8), 1419–1435. https:// doi.org/10.1111/j.1469-7610.1994.tb01284.x
- Bird, H. R., Gould, M. S., & Staghezza, B. (1992). Aggregating data from multiple informants in child psychiatry epidemiological research. *Journal of* the American Academy of Child and Adolescent Psychiatry, 31(1), 78–85. https://doi.org/10.1097/00004583-199201000-00012
- Bjork, J. M., Chen, G., Smith, A. R., & Hommer, D. W. (2010). Incentiveelicited mesolimbic activation and externalizing symptomatology in adolescents. *Journal of Child Psychology and Psychiatry, and Allied Disciplines*, 51(7), 827–837. https://doi.org/10.1111/j.1469-7610.2009. 02201.x
- Blumberg, S. J., Bialostosky, K., Hamilton, W. L., & Briefel, R. R. (1999). The effectiveness of a short form of the household food security scale. *American Journal of Public Health*, 89(8), 1231–1234. https://doi.org/10.2105/ajph.89. 8.1231.
- Boecker, R., Holz, N. E., Buchmann, A. F., Blomeyer, D., Plichta, M. M., Wolf, I., Baumeister, S., Meyer-Lindenberg, A., Banaschewski, T., Brandeis, D., Laucht, M. (2014). Impact of early life adversity on reward processing in young adults: EEG-fMRI results from a prospective study over 25 Years. *PLOS ONE*, 9(8), e104185. https://doi.org/10.1371/journal.pone. 0104185.
- Bounoua, N., Church, L., & Sadeh, N. (2021). Alterations in reward and emotional processing differentiate among adults with a history of childhood maltreatment: Implications for substance use behaviors. *Emotion*, 21(8), 1625–1636. https://doi.org/10.1037/emo0000979
- Bress, J. N., Foti, D., Kotov, R., Klein, D. N., & Hajcak, G. (2013). Blunted neural response to rewards prospectively predicts depression in adolescent girls. *Psychophysiology*, 50(1), 74–81. https://doi.org/10.1111/j.1469-8986. 2012.01485.x
- Büchel, C., Peters, J., Banaschewski, T., Bokde, A. L. W., Bromberg, U., Conrod, P. J., Flor, H., Papadopoulos, D., Garavan, H., Gowland, P., Heinz, A., Walter, H., Ittermann, B., Mann, K., Martinot, J.-L., Paillère-Martinot, M.-L., Nees, F., Paus, T., Pausova, Z. (2017). IMAGEN consortium, 2017, blunted ventral striatal responses to anticipated rewards foreshadow problematic drug use in novelty-seeking adolescents. *Nature Communications*, 8(1), 14140. https://doi.org/10.1038/ncomms14140

- Buckholtz, J. W., Treadway, M. T., Cowan, R. L., Woodward, N. D., Benning, S. D., Li, R., Ansari, M. S., Baldwin, R. M., Schwartzman, A. N., Shelby, E. S., Smith, C. E., Cole, D., Kessler, R. M., Zald, D. H. (2010). Mesolimbic dopamine reward system hypersensitivity in individuals with psychopathic traits. *Nature Neuroscience*, 13(4), 419–421. https://doi.org/10. 1038/nn.2510
- Cantwell, D. P., Lewinsohn, P. M., Rohde, P., & Seeley, J. R. (1997). Correspondence between adolescent report and parent report of psychiatric diagnostic data. *Journal of the American Academy of Child and Adolescent Psychiatry*, 36(5), 610–619. https://doi.org/10.1097/00004583-199705000-00011
- Clark, C., Caldwell, T., Power, C., & Stansfeld, S. A. (2010). Does the influence of childhood adversity on psychopathology persist across the lifecourse? A 45-year prospective epidemiologic study. *Annals of Epidemiology*, 20(5), 385–394. https://doi.org/10.1016/j.annepidem.2010.02.008
- Cohen, P., Brown, J., & Smaile, E. (2001). Child abuse and neglect and the development of mental disorders in the general population. *Development and Psychopathology*, *13*(4), 981–999.
- Dennison, M. J., Rosen, M. L., Sambrook, K. A., Jenness, J. L., Sheridan, M. A., & McLaughlin, K. A. (2019). Differential associations of distinct forms of childhood adversity With neurobehavioral measures of reward processing: A developmental pathway to depression. *Child Development*, 90(1), e96–e113. https://doi.org/10.1111/cdev.13011
- Dennison, M. J., Sheridan, M. A., Busso, D. S., Jenness, J. L., Peverill, M., Rosen, M. L., & McLaughlin, K. A. (2016). Neurobehavioral markers of resilience to depression amongst adolescents exposed to child abuse. *Journal* of Abnormal Psychology, 125(8), 1201–1212. https://doi.org/10.1037/ abn0000215
- Dillon, D. G., Holmes, A. J., Birk, J. L., Brooks, N., Lyons-Ruth, K., & Pizzagalli, D. A. (2009). Childhood adversity is associated with left basal ganglia dysfunction during reward anticipation in adulthood. *Biological Psychiatry*, 66(3), 206–213. https://doi.org/10.1016/j.biopsych.2009.02.019
- Dimidjian, S., Barrera, M., Martell, C., Muñoz, R. F., & Lewinsohn, P. M. (2011). The origins and current status of behavioral activation treatments for depression. *Annual Review of Clinical Psychology*, 7(1), 1–38. https://doi.org/ 10.1146/annurev-clinpsy-032210-104535
- Ekers, D., Webster, L., Van Straten, A., Cuijpers, P., Richards, D., & Gilbody, S. (2014). Behavioural activation for depression; an update of meta-analysis of effectiveness and sub group analysis. *PloS One*, 9(6), e100100. https://doi. org/10.1371/journal.pone.0100100
- Finkelhor, D., Ormrod, R. K., & Turner, H. A. (2009). Lifetime assessment of poly-victimization in a national sample of children and youth. *Child Abuse & Neglect*, 33(7), 403–411. https://doi.org/10.1016/j.chiabu.2008.09.012
- Finkelhor, D., Turner, H., Ormrod, R., & Hamby, S. L. (2009). Violence, abuse, and crime exposure in a national sample of children and youth. *Pediatrics*, 124(5), 1411–1423. https://doi.org/10.1542/peds.2009-0467
- Fischer, A. S., Ellwood-Lowe, M. E., Colich, N. L., Cichocki, A., Ho, T. C., & Gotlib, I. H. (2019). Reward-circuit biomarkers of risk and resilience in adolescent depression. *Journal of Affective Disorders*, 246, 902–909. https:// doi.org/10.1016/j.jad.2018.12.104
- Forbes, E. E., & Dahl, R. E. (2012). Altered reward function in adolescent depression: What, when, and how? *Journal of Child Psychology and Psychiatry, and Allied Disciplines*, 53(1), 3–15. https://doi.org/10.1111/j. 1469-7610.2011.02477.x
- Forbes, E. E., Shaw, D. S., & Dahl, R. E. (2007). Alterations in reward-related decision making in boys with recent and future depression. *Biological Psychiatry*, 61(5), 633–639. https://doi.org/10.1016/j.biopsych.2006.05.026
- Fosco, W. D., Meisel, S. N., Weigard, A., White, C. N., & Colder, C. R. (2022). Computational modeling reveals strategic and developmental differences in the behavioral impact of reward across adolescence. *Developmental Science*, 25(2), e13159. https://doi.org/10.1111/desc.13159
- Gatzke-Kopp, L. M., Beauchaine, T. P., Shannon, K. E., Chipman, J., Fleming, A. P., Crowell, S. E., Liang, O., Aylward, E., & Johnson, L. C. (2009). Neurological correlates of reward responding in adolescents with and without externalizing behavior disorders. *Journal of Abnormal Psychology*, 118(1), 203–213. https://doi.org/10.1037/a0014378
- Goff, B., Gee, D. G., Telzer, E. H., Humphreys, K. L., Gabard-Durnam, L., Flannery, J., & Tottenham, N. (2013). Reduced nucleus accumbens

reactivity and adolescent depression following early-life stress. *Neuroscience*, 249, 129–138. https://doi.org/10.1016/j.neuroscience.2012.12.010

- Gotlib, I. H., Hamilton, J. P., Cooney, R. E., Singh, M. K., Henry, M. L., & Joormann, J. (2010). Neural processing of reward and loss in girls at risk for major depression. *Archives of General Psychiatry*, 67(4), 380–387. https://doi. org/10.1001/archgenpsychiatry.2010.13
- Green, J. G., McLaughlin, K. A., Berglund, P. A., Gruber, M. J., Sampson, N. A., Zaslavsky, A. M., & Kessler, R. C. (2010). Childhood adversities and adult psychiatric disorders in the national comorbidity survey replication I: Associations with first onset of DSM-iV disorders. Archives of General Psychiatry, 67(2), 113–123. https://doi.org/10.1001/archgenpsychiatry.2009.186
- (2002)Grills, A. E., & Ollendick, T. H. (2002). Issues in parent-child agreement: the case of structured diagnostic interviews. *Clinical child and family psychology review*,, 5(1), 57–81, https://doi.org/10.1023/a:1014573708569.
- Gudiño, O. G., Nadeem, E., Kataoka, S. H., & Lau, A. S. (2012). Reinforcement sensitivity and risk for psychopathology following exposure to violence: A vulnerability-specificity model in latino youth. *Child Psychiatry & Human Development*, 43(2), 306–321. https://doi.org/10. 1007/s10578-011-0266-x
- Guyer, A. E., Kaufman, J., Hodgdon, H. B., Masten, C. L., Jazbec, S., Pine, D. S., & Ernst, M. (2006). Behavioral alterations in reward system function: The role of childhood maltreatment and psychopathology. *Journal of the American Academy of Child and Adolescent Psychiatry*, 45(9), 1059–1067. https://doi.org/10.1097/01.chi.0000227882.50404.11
- Hanson, J. L., Hariri, A. R., & Williamson, D. E. (2015). Blunted ventral striatum development in adolescence reflects emotional neglect and predicts depressive symptoms. *Biological Psychiatry*, 78(9), 598–605. https://doi.org/ 10.1016/j.biopsych.2015.05.010
- Hanson, J. L., van den Bos, W., Roeber, B. J., Rudolph, K. D., Davidson, R. J., & Pollak, S. D. (2017). Early adversity and learning: Implications for typical and atypical behavioral development. *Journal of Child Psychology and Psychiatry, and Allied Disciplines*, 58(7), 770–778. https://doi.org/10.1111/ jcpp.12694
- Hanson, J. L., Williams, A. V., Bangasser, D. A., & Peña, C. J. (2021). Impact of early life stress on reward circuit function and regulation. *Frontiers in Psychiatry*, 12, 744690.
- Harms, M. B., Shannon Bowen, K. E., Hanson, J. L., & Pollak, S. D. (2018). Instrumental learning and cognitive flexibility processes are impaired in children exposed to early life stress. *Developmental Science*, 21(4), e12596. https://doi.org/10.1111/desc.12596
- Hawes, S. (2022). Reward processing in children with disruptive behavior disorders and callous-unemotional traits in the ABCD study. *Biological Psychiatry*, 91(9), S64. https://doi.org/10.1016/j.biopsych.2022.02.179
- Hayes, A. F. (2009). Beyond baron and Kenny: Statistical mediation analysis in the new millennium. *Communication Monographs*, 76(4), 408–420. https:// doi.org/10.1080/03637750903310360
- Helfinstein, S. M., Kirwan, M. L., Benson, B. E., Hardin, M. G., Pine, D. S., Ernst, M., & Fox, N. A. (2013). Validation of a child-friendly version of the monetary incentive delay task. Social Cognitive and Affective Neuroscience, 8(6), 720–726. https://doi.org/10.1093/scan/nss057
- Hundt, N. E., Kimbrel, N. A., Mitchell, J. T., & Nelson-Gray, R. O. (2008). High BAS, but not low BIS, predicts externalizing symptoms in adults. *Personality and Individual Differences*, 44(3), 565–575. https://doi.org/10. 1016/j.paid.2007.09.018
- Joyner, K. J., Bowyer, C. B., Yancey, J. R., Venables, N. C., Foell, J., Worthy, D. A., Hajcak, G., Bartholow, B. D., & Patrick, C. J. (2019). Blunted reward sensitivity and trait disinhibition interact to predict substance use problems. *Clinical Psychological Science*, 7(5), 1109–1124. https://doi.org/10.1177/ 2167702619838480
- Kanter, J. W., Manos, R. C., Bowe, W. M., Baruch, D. E., Busch, A. M., & Rusch, L. C. (2010). What is behavioral activation?: A review of the empirical literature. *Clinical Psychology Review*, 30(6), 608–620. https://doi.org/10. 1016/j.cpr.2010.04.001
- Kasparek, S. W., Jenness, J. L., & McLaughlin, K. A. (2020). Reward processing modulates the association between trauma exposure and externalizing psychopathology. *Clinical Psychological Science*, 8(6), 989–1006. https://doi.org/10.1177/2167702620933570

- Kessler, R. C., McLaughlin, K. A., Green, J. G., Gruber, M. J., Sampson, N. A., Zaslavsky, A. M., Aguilar-Gaxiola, S., Alhamzawi, A. O., Alonso, J., Angermeyer, M., Benjet, C., Bromet, E., Chatterji, S., de Girolamo, G., Demyttenaere, K., Fayyad, J., Florescu, S., Gal, G., Gureje, O....et al. (2010). Childhood adversities and adult psychopathology in the WHO world mental health surveys. *The British Journal of Psychiatry*, 197(5), 378–385. https://doi.org/10.1192/bjp.bp.110.080499
- Kovacs, M. (2011). *CDI 2: Children's depression inventory* (2nd edn). Technical Manual: New York: Multi-health Systems.
- Lengua, L. J., Moran, L., Zalewski, M., Ruberry, E., Kiff, C., & Thompson, S. (2015). Relations of growth in effortful control to family income, cumulative risk, and adjustment in preschool-age children. *Journal of Abnormal Child Psychology*, 43(4), 705–720. https://doi.org/10.1007/s10802-014-9941-2
- Luking, K. R., Pagliaccio, D., Luby, J. L., & Barch, D. M. (2016). Depression risk predicts blunted neural responses to gains and enhanced responses to losses in healthy children. *Journal of the American Academy of Child and Adolescent Psychiatry*, 55(4), 328–337. https://doi.org/10.1016/j.jaac.2016.01. 007
- MacKinnon, D. P., Fairchild, A. J., & Fritz, M. S. (2007). Mediation analysis. Annual Review of Psychology, 58(1), 593–614. https://doi.org/10.1146/ annurev.psych.58.110405.085542
- Marek, S., Tervo-Clemmens, B., Calabro, F. J., Montez, D. F., Kay, B. P., Hatoum, A. S., Donohue, M. R., Foran, W., Miller, R. L., Hendrickson, T. J., Malone, S. M., Kandala, S., Feczko, E., Miranda-Dominguez, O., Graham, A. M., Earl, E. A., Perrone, A. J., Cordova, M., Doyle, O. . . . et al. (2022). Reproducible brain-wide association studies require thousands of individuals. *Nature*, 603(7902), 654–660. https://doi.org/10.1038/s41586-022-04492-9 Article 7902.
- Martin, F., & Oliver, T. (2019). Behavioral activation for children and adolescents: A systematic review of progress and promise. *European Child & Adolescent Psychiatry*, 28(4), 427–441. https://doi.org/10.1007/s00787-018-1126-z
- McCabe, C. J., Kim, D. S., & King, K. M. (2018). Improving present practices in the visual display of interactions. Advances in Methods and Practices in Psychological Science, 1(2), 147–165. https://doi.org/10.1177/2515245917746792
- McCauley, E., Gudmundsen, G., Schloredt, K., Martell, C., Rhew, I., Hubley, S., & Dimidjian, S. (2016). The adolescent behavioral activation program: Adapting behavioral activation as a treatment for depression in adolescence. *Journal of Clinical Child and Adolescent Psychology*, 45(3), 291–304. https://doi.org/10.1080/15374416.2014.979933
- McLaughlin, K. A., DeCross, S. N., Jovanovic, T., & Tottenham, N. (2019). Mechanisms linking childhood adversity with psychopathology: Learning as an intervention target. *Behaviour Research and Therapy*, *118*, 101–109. https://doi.org/10.1016/j.brat.2019.04.008
- McLaughlin, K. A., Green, J. G., Alegría, M., Costello, E. J., Gruber, M. J., Sampson, N. A., & Kessler, R. C. (2012). Food insecurity and mental disorders in a national sample of U.S. adolescents. *Journal of the American Academy of Child and Adolescent Psychiatry*, 51(12), 1293–1303. https://doi. org/10.1016/j.jaac.2012.09.009.
- McLaughlin, K. A., & Sheridan, M. A. (2016). Beyond cumulative risk: A dimensional approach to childhood adversity. *Current Directions in Psychological Science*, 25(4), 239–245. https://doi.org/10.1177/ 0963721416655883
- McLaughlin, K. A., Sheridan, M. A., Humphreys, K. L., Belsky, J., & Ellis, B. J. (2021). The value of dimensional models of early experience: Thinking clearly about concepts and categories. *Perspectives on Psychological Science: A Journal of the Association for Psychological Science*, 16(6), 1463–1472. https://doi.org/10.1177/1745691621992346
- McLaughlin, K. A., Sheridan, M. A., & Lambert, H. K. (2014). Childhood adversity and neural development: Deprivation and threat as distinct dimensions of early experience. *Neuroscience & Biobehavioral Reviews*, 47, 578–591. https://doi.org/10.1016/j.neubiorev.2014.10.012
- McLaughlin, K. A., Sheridan, M. A., & Nelson, C. A. (2017). Neglect as a violation of species-expectant experience: Neurodevelopmental consequences. *Biological Psychiatry*, 82(7), 462–471. https://doi.org/10.1016/j. biopsych.2017.02.1096

- Miu, A. C., Bilc, M. I., Bunea, I., & Szentágotai-Tátar, A. (2017). Childhood trauma and sensitivity to reward and punishment: Implications for depressive and anxiety symptoms. *Personality and Individual Differences*, 119, 134–140. https://doi.org/10.1016/j.paid.2017.07.015
- Moretti, M. M., Fine, S., Haley, G., & Marriage, K. (1985). Childhood and adolescent depression: Child-report versus parent-report information. *Journal of the American Academy of Child Psychiatry*, 24(3), 298–302. https://doi.org/10.1016/S0002-7138(09)61090-6
- Morris, B. H., Bylsma, L. M., Yaroslavsky, I., Kovacs, M., & Rottenberg, J. (2015). Reward learning in pediatric depression and anxiety: Preliminary findings in a high-risk sample. *Depression and Anxiety*, *32*(5), 373–381. https://doi.org/10.1002/da.22358
- Nelson, B. D., Perlman, G., Klein, D. N., Kotov, R., & Hajcak, G. (2016). Blunted neural response to rewards as a prospective predictor of the development of depression in adolescent girls. *American Journal of Psychiatry*, 173(12), 1223–1230. https://doi.org/10.1176/appi.ajp.2016. 15121524
- Olino, T. M. (2016). Future research directions in the positive valence systems: Measurement, development, and implications for youth unipolar depression. *Journal of Clinical Child and Adolescent Psychology*, 45(5), 681–705. https:// doi.org/10.1080/15374416.2015.1118694
- Oltean, L.-E., Şoflău, R., Miu, A. C., & Szentágotai-Tătar, A. (2022). Childhood adversity and impaired reward processing: A meta-analysis. *Child Abuse & Neglect*, 105596, 105596. https://doi.org/10.1016/j.chiabu.2022. 105596
- Pizzagalli, D. A., Holmes, A. J., Dillon, D. G., Goetz, E. L., Birk, J. L., Bogdan, R., Dougherty, D. D., Iosifescu, D. V., Rauch, S. L., Fava, M. (2009). Reduced caudate and nucleus accumbens response to rewards in unmedicated individuals with major depressive disorder. *American Journal of Psychiatry*, 166(6), 702–710. https://doi.org/10.1176/appi.ajp. 2008.08081201
- Pizzagalli, D. A., Iosifescu, D., Hallett, L. A., Ratner, K. G., & Fava, M. (2008). Reduced hedonic capacity in major depressive disorder: Evidence from a probabilistic reward task. *Journal of Psychiatric Research*, 43(1), 76–87. https://doi.org/10.1016/j.jpsychires.2008.03.001
- Plichta, M. M., & Scheres, A. (2014). Ventral-striatal responsiveness during reward anticipation in ADHD and its relation to trait impulsivity in the healthy population: A meta-analytic review of the fMRI literature. *Neuroscience and Biobehavioral Reviews*, 38, 125–134. https://doi.org/10. 1016/j.neubiorev.2013.07.012
- Pollak, S. D. (2015). Developmental psychopathology: Recent advances and future challenges. World Psychiatry, 14(3), 262–269. https://doi.org/10.1002/ wps.20237
- Rith-Najarian, L. R., Triplett, N. S., Weisz, J. R., & McLaughlin, K. A. (2021). Identifying intervention strategies for preventing the mental health consequences of childhood adversity: A modified delphi study. *Development and Psychopathology*, 33(2), 748–765. https://doi.org/10. 1017/S0954579420002059
- Rucker, D. D., Preacher, K. J., Tormala, Z. L., & Petty, R. E. (2011). Mediation analysis in social psychology: Current practices and new recommendations. *Social and Personality Psychology Compass*, 5(6), 359–371. https://doi.org/10. 1111/j.1751-9004.2011.00355.x
- Scheres, A., Milham, M. P., Knutson, B., & Castellanos, F. X. (2007). Ventral striatal hyporesponsiveness during reward anticipation in attention-deficit/ Hyperactivity disorder. *Biological Psychiatry*, 61(5), 720–724. https://doi.org/ 10.1016/j.biopsych.2006.04.042
- Shackman, J. E., Fatani, S., Camras, L. A., Berkowitz, M. J., Bachorowski, J.-A., & Pollak, S. D. (2010). Emotion expression among abusive mothers is associated with their children's emotion processing and problem behaviours. *Cognition & Emotion*, 24(8), 1421–1430. https://doi.org/10.1080/ 02699930903399376
- Sheridan, M. A., & McLaughlin, K. A. (2014). Dimensions of early experience and neural development: Deprivation and threat. *Trends in Cognitive Sciences*, 18(11), 580–585. https://doi.org/10.1016/j.tics.2014.09.001
- Sheridan, M. A., McLaughlin, K. A., Winter, W., Fox, N., Zeanah, C., & Nelson, C. A. (2018). Early deprivation disruption of associative learning is a

developmental pathway to depression and social problems. *Nature Communications*, 9(1), 2216. https://doi.org/10.1038/s41467-018-04381-8

- Shrout, P. E., & Bolger, N. (2002). Mediation in experimental and nonexperimental studies: New procedures and recommendations. *Psychological Methods*, 7(4), 422–445.
- Steinberg, A. M., Brymer, M. J., Decker, K. B., & Pynoos, R. S. (2004). The university of california at Los Angeles post-traumatic stress disorder reaction index. *Current Psychiatry Reports*, 6(2), 96–100. https://doi.org/10.1007/ s11920-004-0048-2
- Steinberg, A. M., Brymer, M. J., Kim, S., Briggs, E. C., Ippen, C. G., Ostrowski, S. A., Gully, K. J., & Pynoos, R. S. (2013). Psychometric properties of the UCLA PTSD reaction index: Part I. *Journal of Traumatic Stress*, 26(1), 1–9. https://doi.org/10.1002/jts.21780
- Straus, M. A., & Kantor, G. K. (2005). Definition and measurement of neglectful behavior: Some principles and guidelines. *Child Abuse & Neglect*, 29(1), 19–29. https://doi.org/10.1016/j.chiabu.2004.08.005
- Tingley, D., Yamamoto, T., Hirose, K., Keele, L., & Imai, K. (2014). Mediation: R package for Causal mediation analysis. *Journal of Statistical Software*, 59(1), Article-1. https://doi.org/10.18637/jss.v059.i05
- Totsika, V., & Sylva, K. (2004). The home observation for measurement of the environment revisited. *Child and Adolescent Mental Health*, *9*(1), 25–35. https://doi.org/10.1046/j.1475-357X.2003.00073.x

- van Hulst, B. M.van, Zeeuw, P.de, Lupas, K., Bos, D. J., Neggers, S. F. W., & Durston, S. (2015). Reward anticipation in ventral striatum and individual sensitivity to reward: A pilot study of a child-friendly fMRI task. PLOS ONE, 10(11), e0142413. https://doi.org/10.1371/journal.pone. 0142413
- Vrieze, E., Pizzagalli, D. A., Demyttenaere, K., Hompes, T., Sienaert, P., Boer, P.de, Schmidt, M., & Claes, S. (2013). Reduced reward learning predicts outcome in major depressive disorder. *Biological Psychiatry*, 73(7), 639–645. https://doi.org/10.1016/j.biopsych.2012.10.014
- Weissman, D. G., Rosen, M. L., Colich, N. L., Sambrook, K. A., Lengua, L. J., Sheridan, M. A., & McLaughlin, K. A. (2022). Exposure to violence as an environmental pathway linking low socioeconomic status with altered neural processing of threat and adolescent psychopathology. *Journal of Cognitive Neuroscience*, 34(10), 1–14. https://doi.org/10.1162/jocn_a_01825
- Wismer Fries, A. B., & Pollak, S. D. (2017). The role of learning in social development: Illustrations from neglected children. *Developmental Science*, 20(2), e12431. https://doi.org/10.1111/desc.12431
- Zhang, W.-N., Chang, S.-H., Guo, L.-Y., Zhang, K.-L., & Wang, J. (2013). The neural correlates of reward-related processing in major depressive disorder: A meta-analysis of functional magnetic resonance imaging studies. *Journal of Affective Disorders*, 151(2), 531–539. https://doi.org/ 10.1016/j.jad.2013.06.039