Using hypothetical product configurators to measure consumer preferences for nanoparticle size and concentration in sunscreens

Amanda S. Barnard¹, Jordan J. Louviere², Edward Wei³ and Leon Zadorin⁴

1 Head Molecular & Materials Modelling, Data61, CSIRO, Docklands, VIC 3008, Australia

- 2 Department of Marketing, UniSA Business School, University of South Australia, Adelaide SA 5001, Australia
- 3 Marketing Discipline Group, University of Technology, Sydney NSW 2007, Australia
- 4 Data Processors Pty Ltd, Pyrmont NSW 2009, Australia

Abstract

Although nanoparticles have been shown to have clear technological advantages, their use in some consumer products remains controversial, particularly where these products come in direct contact with our bodies. There has been much discussion about using metal oxide nanoparticles in sunscreens, and numerous technology assessments aimed at predicting the type, size and concentration of nanoparticles and surface treatments that will be best for consumers. Yet, the optimal configuration is ultimately the one that people actually want and are willing to pay for, but until now consumer preferences have not been included in model predictions. We describe and discuss a proof of concept study in which we design and implement a hypothetical sunscreen product configurator to predict how people tradeoff sun protection factor (SPF), product transparency and potential toxicity from reactive oxygen species (ROS) in configuring their most preferred sunscreen. We also show that preferred nanoparticle sizes and concentrations vary across demographic groups. Our results suggest that while consumers choose to reduce or eliminate potential toxicity when possible, they do not automatically sacrifice high SPF and product transparency to avoid the possibility of toxicity from ROS. We discuss some advantages of using product configurators to study potential product designs and suggest some future research possibilities.

Key words: demand for new products, optimizing product design, hypothetical product configurators, stated preference experiments, nanoparticle theory

1. Introduction

The purpose of this paper is to propose and apply a relatively new way to identify and measure a distribution of consumer preferences for new products and/or extensions to existing ones. In particular, we focus on a sample of individual consumers' optimal configurations of feature levels, subject to constraints, although one can use the approach we propose without imposing constraints. The approach we describe and discuss in this paper is called a Hypothetical Product Configurator (HPC) and we discuss it in detail later in the paper. The objective of the approach we propose is to provide as much information as possible about the likely distribution of optimal individual (or group) consumer preferences for

Received 2 July 2015 Revised 13 September 2016 Accepted 21 September 2016

Corresponding author J. J. Louviere Jordan.louviere@unisa.edu.au

Published by Cambridge University Press (© The Author(s) 2016 Distributed as Open Access under a CC-BY-NC-ND 4.0 license (http://creativecommons.org/ licenses/by-nc-nd/4.0/)

Des. Sci., vol. 2, e12 journals.cambridge.org/dsj DOI: 10.1017/dsj.2016.12





product configurations (i.e., product feature combinations) as early as possible in the product design and development process. We view our work as a pilot test and proof of concept that one can use HPCs for this purpose and obtain useful strategic and tactical insights that could lead to enhanced design outcomes. We focus our proof of concept test on sunscreens, which are a widely used product that faces the prospect of potential near- and longer-term formulation changes due to rapid changes in the science and technology of nanoparticles. We begin the paper by discussing current and possible future changes in nanoparticle science and technology associated with sunscreens and the issues that consumers face in choosing between competing products.

In recent years development of new nanotechnologies has been accompanied by several studies examining potential hazards, risks and environmental impacts of nanomaterials. They used a variety of experimental methods (e.g., Maynard et al. 2006) to study (a) potential hazards (e.g., Balbus et al. 2007; Seaton et al. 2010; Sayes, Reed & Warheit 2011), (b) appropriate exposure levels or 'dosimetry' (e.g., Tsuji et al. 2006; Maynard & Aitken 2007) and/or (c) the appropriateness of using existing methods to assess potential risks of engineered and adventitious products of nanotechnologies (e.g., SCENIHR 2005). In addition to cataloguing outcomes from different nanoparticle organism/environmental interactions, a variety of predictive models also were proposed, aimed at circumventing the need for numerous expensive and time consuming experiments. (e.g., Puzyn, Leszczynska & Leszczynski 2009; Barnard 2009a; Burello & Worth 2011; Puzyn et al. 2011). These studies received mixed reactions from factions in the scientific community, but were largely welcomed by broader society who often believe that knowledge about risks of nanoscale materials is insufficient to inform decisions about new and existing products.

Consumers make decisions about existing products containing nanomaterials all the time, whether they take information about risks into account or not. Thus, better information about the choices consumers are likely to make provided at early stages of product design and development can help to maximize the chance of eventual product successes and reduce the risks of public relations issues downstream. A good example of potential public relations issues involves using metal oxide nanoparticles in commercial sunscreens (e.g., Hanson, Gratton & Bardeen 2006; Monteiro Riviere et al. 2011), which includes titanium dioxide or zinc oxide (e.g., Tyner et al. 2009). These products recently have raised concerns because the photoactive nanoparticle surfaces produce reactive oxygen species (ROS) (e.g., Wiseman & Halliwell 1996; Serpone, Salinaro & Emeline 2001; Hirakawa, Yawata & Nosaka 2007); there also is evidence that ROS generated by nanoparticles in sunscreens used by workers played a role in unsightly hand and finger shaped defects on pre-painted steel roofing (e.g., Barker & Branch 2008). Although ex vivo testing indicates that nanoparticles remain on the surface of the skin and in the stratum corneum among keratinized cells (e.g., Kertesz, Szikszai & Kiss 2003-2004), this barrier is not impenetrable, and consumers remain concerned.

It may seem obvious that omitting nanoparticles from sunscreens would eliminate this threat, but including nanoparticles in sunscreens increases sun protection factors (SPFs) and can increase adoption of more powerful sunscreens by making them aesthetically appealing, which in turn can reduce risks of skin cancer. While one can make some predictions of 'numerically optimal' product

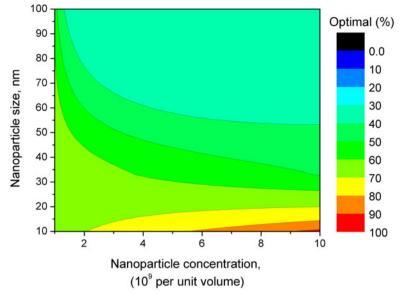


Figure 1. Physically optimal region.

configurations based on the underlying physicochemical system parameters (e.g., particle size and concentration), the product configuration that will have the greatest impact on public health is one that consumers actually want. Public participation and engagement plays an essential part in determining how serious these issues are in stakeholders' minds and whether media portrayals and/or government position statements accurately reflect the public's appetite for risk.

Studies and reports on societal impacts of nanotechnologies indicate that consumer decisions often are based on individual values and perceptions (e.g., Department of Industry, Innovation, Science, Research and Tertiary Education, Australian Government, 2012), so it is likely that attempts to predict the optimal sunscreen based exclusively on numerically optimizing the physicochemical properties of the nanoparticles will fail to identify socially acceptable configurations. Indeed it may be logical to assume that consumers want sunscreens that simultaneously are cheap, effective, safe and attractive; but if consumers cannot have all of these at once, how do they tradeoff these features? A recent study (Barnard 2010) predicted numerically optimal nanoparticle size and concentration using structure/property maps of SPF, degree of product transparency (aesthetics) and potential toxicity from ROS, but assumed all these factors were equally important (Figure 1). In reality they probably are not equally important (e.g., Australian Government Department of Industry, Innovation, Science, Research and Tertiary Education, 2012). Thus, product design and development methods and processes clearly could benefit from having access to reliable and accurate information about the likely tradeoffs and choices that consumers will make in advance.

Indeed, theory and methods are available to model and predict likely future demand and willingness to pay for new products and/or significant changes to existing products. One particular class of methods is widely used for this purpose, which are Discrete Choice Experiments (DCEs). DCEs rely on sophisticated multivariate experiments to vary product features and other potentially important

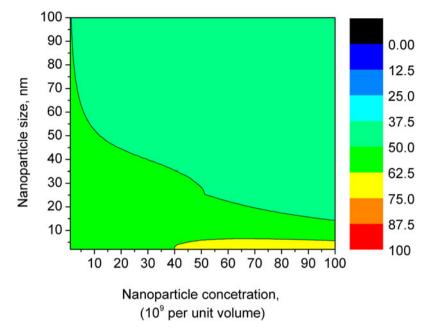


Figure 2. DCE preferences in optimal region.

aspects of choices, such as prices and messages. Each feature variant represents a product description (or 'offering') and the purpose of a DCE is to observe how consumer choices change as features and associated levels (values) vary. Choice data produced by DCEs allows analysts to estimate sophisticated probabilistic discrete choice models (DCMs) to predict how the probability of choosing various choice options of interest are likely to change as one varies features of one or more competing offerings (one option typically is 'non choice'). Predictive outputs of such models can be viewed as the mean preferences of one person who provides multiple observations of choices and/or the mean preferences of a group (e.g., a sample) of people who provide one or more choice observations (Lancaster 1966; McFadden 1974; Louviere & Woodworth 1983; Louviere, Hensher & Swait 2000; Street & Burgess 2007). Recent modelling innovations allow one to estimate discrete or continuous distributions of preferences using Classical or Bayesian estimation methods (see, e.g., McFadden & Train 2000; Magidson & Vermunt 2007); and in certain cases, one also can use these new estimation methods to estimate model parameters for single individuals (see also Frischknecht et al. 2014). DCMs do not predict the exact choice of a person or group; instead, they only predict the probability that various options will be chosen. DCEs and associated DCMs are widely used for new product demand forecasting, identifying attractive potential target groups, and where accurate cost data are available, estimating likely profitability.

Thus, it is fair to say that DCEs and associated DCMs currently are the 'gold standard' for new product demand forecasting. Consequently, we began our research to identify potentially optimal sunscreen designs (feature configurations) by designing and implementing a DCE (also called 'Case 3 Best-Worst Scaling': Louviere, Flynn & Marley 2015) and a parallel Case 2 Best-Worst Scaling experiment (Louviere *et al.* 2015). As shown in Figure 2, the DCE and associated

DCMs produced insufficient granularity about the distribution of preferences to allow us to reliably and accurately identify potentially desirable products in the feasible production space, despite estimating both continuous and discrete distributions of parameters to represent individual differences (McFadden & Train 2000; Magidson & Vermunt 2007; Fiebig *et al.* 2010). Nonetheless, it is worth noting that the vast majority of DCEs and associated DCMs can and do give sufficient granularity. Unfortunately, however, for whatever reasons, this is not always the case. In our case, the reason why the DCE produced insufficient granularity is that we could not impose suitable restrictions on the feature space to enable reliable and accurate parameter estimation due to the constraints posed by the underlying physical science, as we later explain. So, we do not mean to imply that all DCEs and DCMs give insufficient granularity to estimate distributions of preferred configurations, but in our case the sample size (N = 720) should have been sufficient to do so, yet we could not achieve it. As a result, we were led to try a different approach, namely a Hypothetical Product Configurator (HPC).

If properly designed and implemented, HPCs allow each person to directly choose a feature level combination (here, nanoparticle size and concentration) that yields a product (here, sunscreens) that optimizes their personal preferences (here, best meets their needs and reflects risk preferences). In many cases, researchers choose to constrain DCEs by designing them to create and offer only options that actually can be produced. However, it is important to note that one of the inventors of DCEs (i.e., Louviere & Woodworth 1983) notes that in the vast majority of DCE applications, consumers have no idea what can/cannot be produced. In such cases, imposing constraints can result in serious identification and efficiency limitations in a DCE design that will impact the models that can be estimated from it (see, e.g., Louviere 2013). In contrast, HPCs can be constrained by physical reality, such that participants only can choose products that actually can be produced. These constraints not only do not impact the outputs of the HPCs, they actually ensure these outputs satisfy the underlying product and design constraints (here, constraints associated with physical theory). HPCs are not new; they are widely used in IT and industry, where they play roles in 'Mass Customization' (e.g., Dellaert & Stremersch 2005; Franke, Schreier & Kaiser 2010).

We do not view HPCs as replacements for or competitors of DCEs; instead, we view them as highly complementary, each providing a different view of consumer preferences. So, despite the fact that in this application, they gave more detailed preference information than the DCEs we designed, this is not necessarily true in general. Thus, it is up to researchers to decide whether to use one or both and whether their different views of preferences are useful and in what ways they are useful. For example, one key advantage of DCEs has been that they allow one to forecast likely future choices in cases where product features (attributes) differ from the present (e.g., features have new values and/or new features are added). However, HPCs also can provide information about distributions of choices of such future offerings to the extent that the HPC incorporates new product features, values of such features or new values for existing features. Thus, HPCs can produce distributions of preferences for future features and/or feature levels that reflect actual physical and other constraints, such as prices and production/distribution costs. A second advantage of DCEs and DCMs has been the ability to calculate willingness to pay for new configurations, changes in feature values, etc. While we believe that this also is possible for HPCs, we do

not include this extra complication in our study as it is a pilot test and proof of concept. Nonetheless, we can say that we have in fact incorporated prices directly into several prior HPCs designed and applied by members of this research team, and prices are regularly incorporated in real product configurators, such as the one on the Dell Computer website.

In the following sections we introduce, discuss and apply a HPC to descriptions of sunscreens based on combinations of three features (SPF, transparency and potential toxicity from ROS). We note that most DCE applications involve more than three features; we simplified our HPC for this proof of concept test, but it is not a limitation of HPCs in general. In reality, there can be (and likely are) many more features/attributes associated with the properties of a sunscreen preparation (McCall 2011; Smijs & Pavel 2011). Indeed, the feature 'product transparency' that we studied is only one physical attribute that consumers may consider (in addition to, for example, texture and/or mode of application); and there are other possible sources of the feature 'potential toxicity' that may be due to sources other than generation of free radicals. As previously noted, whether nanoparticles in sunscreens are toxic remains a matter of much debate and study; and surveys indicate this can be a highly emotive issue, with consumer decisions not necessarily related to or swayed by the underlying science. (e.g., Australian Government Department of Industry, Innovation, Science, Research & Tertiary Education, 2012). A recent review of the underlying science can be found in Osmond & McCall (2010). As alluded to earlier, members of this research team have previously developed and applied much more complex HPCs with many more features for laptop computers, cell phones, websites and incentives to participate in surveys, to name only a few. So, we simplified the HPC in this study only for proof of concept purposes.

We now describe and discuss how we measured consumer preferences for different product configuration possibilities and linked them directly to nanoparticle sizes and concentrations that can produce these configurations. As we later discuss, the HPC is a tool to enable individual consumers to identify their preferred product based on logical, emotional and personal factors inherent in their decision processes. HPCs do not measure the impact of potential toxicity, only how people feel about it, and whether they would configure a product to avoid it if they could and/or how much of it they would accept or avoid to achieve certain levels of aesthetics (i.e., transparency). Thus, the HPC we introduce, discuss and apply is directly linked to the underlying physical theory (i.e., the materials science), which serves to directly constrain the preferences to the feasible production space.

2. Implementation and analysis methods

In principle, HPCs can be implemented with established survey methods, making their application intuitive and relatively simple. We use Barnard's (2010) results to justify the three physicochemical properties mentioned earlier (SFP, transparency and potential toxicity from ROS) as fundamental factors; and we designed and implemented an online web survey to obtain a sample of consumers' preferred product configurations. As part of this survey, participants were asked to read three different instructions to learn how to use the sunscreen HPC and how to configure their 'most preferred' product. We recruited survey respondents from the Pureprofile online webpanel, a large Australian research panel that recruits

and maintains approximately 600 000 households closely representative of the Australian population (we say 'closely' because some groups are under- or overrepresented, such as rural residents, the elderly and low incomes). We screened potential participants by whether or not they had used sunscreen products in the last 12 months. The survey was conducted in October 2010, and a total of 720 people participated. Demographic profiles for age, gender and location closely matched the population statistics from the Australian Bureau of Statistics (ABS). Excluding those screened out (i.e., did not use sunscreen in the last year), the completion rate was 81%.

The survey offered (i.e., displayed) two horizontal sliders to each participant that represented, respectively, 'Nanoparticle Size' and 'Number of Nanoparticles'. When participants moved the two horizontal sliders, three vertical sliders representing 'SPF', 'Relative Potential Toxicity' (assumed linearly dependent on ROS generation) and 'Aesthetics' changed in real time. Participants could not move the three vertical sliders directly; they changed only in response to the horizontal sliders that participants could manipulate. However, as these attributes are intrinsically linked (via nanoparticle size and concentration), all vertical sliders changed simultaneously, but not necessarily in the same direction. For example, depending on the nanoparticle size, reducing concentration reduces SPF (potentially undesirable) but can increase product transparency (potentially desirable). Participants made choices based on attributes represented by the vertical sliders, not product configurations produced by moving the horizontal sliders. A screenshot of the HPC screen is shown in Figure 3.

Awareness of SPF and potential toxicity have been studied in past surveys (e.g., Australian Government Department of Industry, Innovation, Science, Research & Tertiary Education, 2012). Product transparency is hard to convey to survey participants because the visual appearance of a sunscreen preparation depends on an individual's skin tone. So, visual appearance (not theoretical degree of transparency) is what consumers ultimately assess. To allow preference differences associated with differences in skin tones we developed 10 different renderings of forearms and elbows for each of six skin types, as shown in Figure 4. Early in the survey we asked participants to choose one skin tone from the display in Figure 4 that they thought most closely matched their own. The sunscreen HPC page displayed a skin tone that matched their earlier choice. In addition, two images showed the appearance of an arm covered by sunscreen that also changed in real time to match the levels of transparency a participant chose. Because this was a proof of concept test, we did not provide participants with descriptions and/or justifications of SPF and potential toxicity because consumers rarely research the meaning of scientific terms and/or measures described on product labels, and if they do this research does not necessarily drive their choice(s).

Survey participants could adjust the sliders as much as they wanted until they had their ideal combination, at which point they submitted their preferred nanoparticle size and concentration to be captured by the survey software. The degree of sensitivity in these outcome measures was limited only by participant dexterity. The data captured can be represented as a 3D model using a standard kernel density smoothing method applied to the collection of variable height impulses on a grid of rows and columns (x and y coordinates of the impulse, denoting nanoparticle concentration and nanoparticle size, respectively). Kernel density smoothing is discussed in many sources, such as Silverman (1981), so

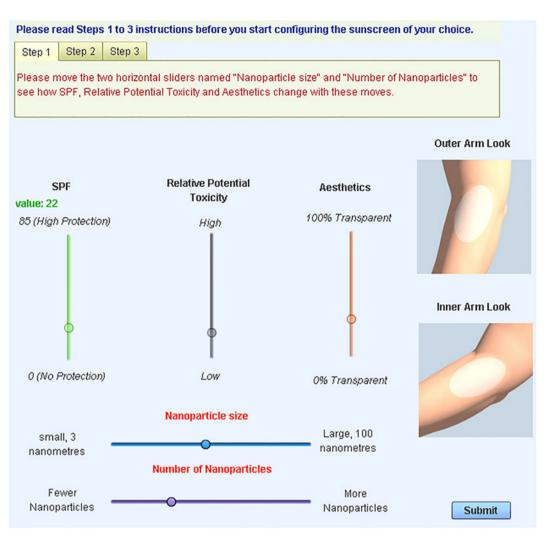


Figure 3. Screenshot of the hypothetical product configurator (HPC).

we do not go into detail about its use here to save space. The height, or *z* coordinate, of the impulse denotes the number of times the same configuration was chosen by the participants (Figure 5). We graph these choices on the same <size; concentration> manifold used in the physicochemical modeling (Barnard 2010) for the same <size; concentration> range.

One obvious feature in Figure 5 is the peak on the right side of the graph, indicating that the most preferred product configurations involve a high concentration of particles below ~ 10 nm in size. Small particle sizes were more likely to be chosen than larger, submicron particles, in sharp contrast to many assumptions in the media. However, substantial subgroups prefer sunscreens that contain larger particles (~ 30 nm to ~ 60 nm), and are willing to tradeoff a lower concentration to configure a product that meets their needs.

Aside from statistical variation in choice results, nanoparticles samples rarely are monodispersed (Li *et al.* 2006; Dinh *et al.* 2009); so there will naturally

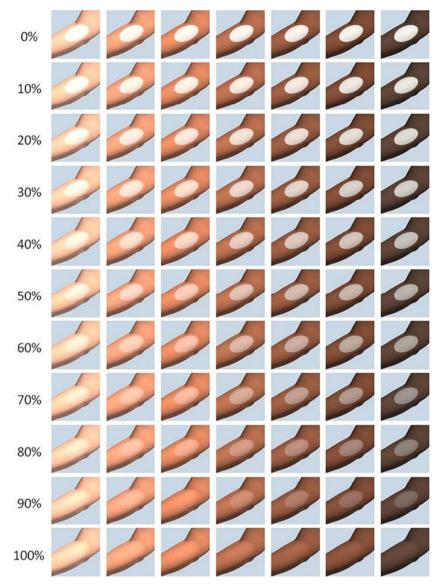


Figure 4. Renderings representing sunscreen transparency and visual appearance of consumers with different skin tones (Percentages in left column represent degrees of transparency).

be some polydispersivity in a sunscreen (Wokovich *et al.* 2009), even when efforts are made to reduce it (Nischwitz & Goenaga Infante 2012). In some cases the degree of sunscreen polydispersivity can be quite large (Samontha, Shiowatana & Siripinyanond 2011). Similarly, according to Regulators (e.g., Aust Dept of Health & Aging, Therapeutic Goods Admin: Aust regulatory guidelines for OTC medicines, 2003; U.S. Food & Drug Admin, Table A1, Appendix A, EPA/600/R09/057F), there is an allowable range of values of the concentration of nanoparticles in a sunscreen. So, although consumers may want

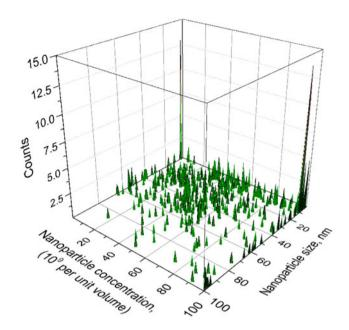


Figure 5. Raw data from the HPC (each spike represents one person's choice).

to choose a particular value, they actually could be offered any concentration in this acceptable range. Nanoparticle polydispersivity and allowable variations in concentrations provide a kernel (or cutoff) to our smoothing, with the individual choices being small overlapping areas in <size; concentration> space.

3. HPC results

The raw data in Figure 5 clearly indicate that no one product configuration can satisfy everyone. While a few configurations are chosen by more than one person, the optimal nanoparticle size and concentration is largely an individual choice. We display the kernel density smoothing results in Figure 6 over the same <size; concentration> range. This reveals several distinct groupings of raw data points, indicating that a number of people chose very similar configurations. In this way the sparse collection of individual choices becomes a distribution, and the collective behaviour of participants becomes as important as the individual choices themselves, indicating emergence of group behaviour (clusters of choices).

HPC results also allow one to study potential differences in size/concentration combinations for different demographic groups. For example, Figures 7(a) and 7(b) show results for male and female participants, respectively. Here, the gender differences may not be commercially important, as both display strong preferences for large concentrations of small (<10 nm) nanoparticles. Yet, translation into commercial outcomes is not a primary motivation of all public engagement, and this high degree of fidelity may prove valuable in other applications.

There also were somewhat larger differences associated with participant ages, and (to some extent) the climatic region where they lived (omitted). Figure 8(a) shows people aged 18 to 19 are more likely to prefer small nanoparticles, in

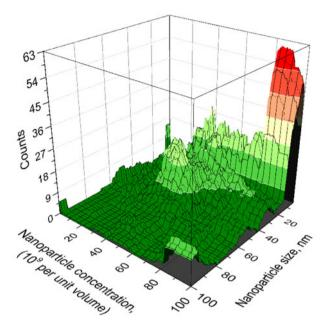


Figure 6. Preferred size and concentration of titania nanoparticles in sunscreens.

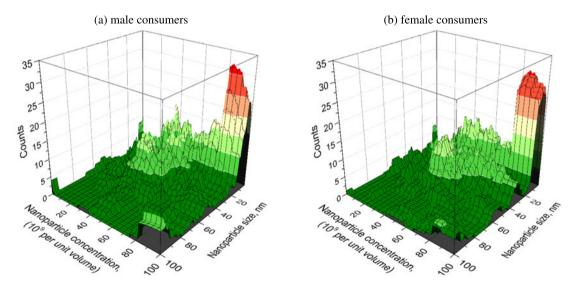


Figure 7. HPC-derived preferred size and concentration of titania nanoparticles in a sunscreen.

either large or moderate concentrations. Figure 8(b) shows people aged 30 to 34 also prefer small nanoparticles, but tend to avoid high concentrations. Finally, Figure 8(c) shows people aged 45 to 49 prefer moderate concentrations of nanoparticles; the bimodal distribution of sizes suggests two subgroups exist in this age range with different preferences.

The above demographic differences suggest that one may be able to profile individuals who participate in HPC tasks using demographics or answers to other

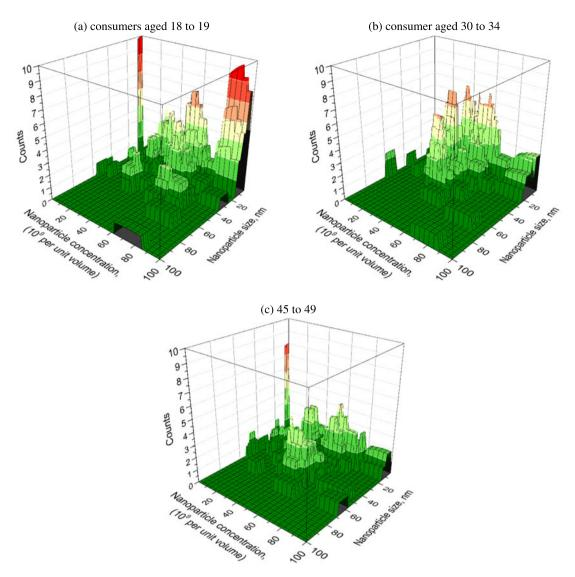


Figure 8. HPC produced preferred sizes and concentrations of titania nanoparticles in sunscreens for.

survey questions (e.g., attitudes, opinion, values, etc.). Similarly, the HPC results also suggest that one potentially can identify unobserved heterogeneity by using one or more taxonomic methods, such as cluster analysis, archetypal analysis (Cutler & Breiman 1994) or Latent Class (e.g., Magidson & Vermunt 2007) applied to the individual HPC configurations, and then using the individuals' answers to survey questions, sampling conditions or other between-subjects measures to explain differences in the resulting segments. For example, our results reveal an unusually high probability of a very low concentration of very small nanoparticles in Figures 8(a) and 8(c); it also is in Figure 6, but is more difficult to see. These peaks are not the result of group behaviour (choice clustering); instead they are directly related to many people choosing this configuration (see Figure 5). Yet, this nanoparticle size/concentration configuration makes no logical sense: the SPF is

low, the product is unattractively opaque, and the relative potential toxicity is no lower than many other regions in the configuration space. We suspect that this is a subset of outlier participants, who confirmed that they use sunscreens, but did not move the horizontal sliders for reasons known only to them. We need a more extensive study to understand this behaviour, but Figure 5 shows they are a very small fraction of the sample.

Before concluding, we note again that our results are derived from an HPC. In reality, manufacturers can treat nanoparticles used in sunscreens in many ways to mitigate hazards, and in fact there are many ways to pacify toxicity and/or quench ROS. Currently, many formulations encapsulate inorganic nanoparticles to achieve acceptable cosmetic results and coat them to preserve colloidal stability. Beyond this, actual risk issues are moderated by the exposure of each individual, and while one can provide recommendations, scientists, manufacturers and/or regulators have little control over this.

4. Conclusions

We introduced and discuss a hypothetical proof of concept study and pilot test of a Hypothetical Product Configurator used to obtain data about consumers' optimal combinations of nanoparticle sizes and concentrations. Naturally, we would require more data for a real public engagement or technology assessment study, but it is nonetheless worth noting that our HPC approach offers some advantages over simple methods like focus groups and surveys, or more advanced methods like DCEs (Louviere et al. 2000; Louviere et al. 2015: (1) an HPC can predict the expected behaviour of individuals or groups of individuals in particular contests, so to the extent that one can incorporate future contexts into an HPC, one can predict distributions and/or groupings of individual preferences and/or choices, and (2) a properly designed HPC will capture the fact that people have to tradeoff good and bad features of products; in our case, they had to tradeoff sunscreen transparency and SPF vs. potential toxicity to choose a compromise that best met their needs and preferences. Methods that ask people how they feel about one or more properties or features one-at-a-time inherently do not capture the fact that real products can have many features that can be (and often are) intrinsically linked. In such cases, changes in one feature can automatically change others, such that one particular feature rarely can be enhanced or reduced in isolation. In turn, this implies that understanding consumer perceptions and preferences for concentration/size combinations of nanoparticles in commercial products like sunscreens is necessarily more complex than suggested by widespread use of attitudinal surveys (e.g., Department of Industry, Innovation, Science, Research and Tertiary Education, Australian Government, 2012).

Although our proof of concept study is a modest step towards understanding and quantifying the complexity of designing and applying HPCs, our results suggest several interesting conclusions. For example, we show differences in ways that some demographic groups value transparency, SPF and potential toxicity; and some of these differences are inconsistent with what many vocal political, social and environmental groups claim. That is, taking everything into account, our sample had a surprisingly high tolerance for potential toxicity. It varies across demographics, but in general people do not seem to be as 'anti-nano' as some in the media suggest. Of course, we do not necessarily advocate using our results to draw conclusions about the use of nanoparticles in sunscreens, but we think that they

do show that consumers do not automatically sacrifice high SPF (protects against skin cancer) and product transparency (promotes adoption, consistent with public health) to avoid possible toxicity from ROS. Indeed, our results suggest this issue is complex even in a simple research setting like our HPC; so, it is likely to provide a rich area for further research.

Barnard (2009*b*) noted that issues relating to potential hazards in nanoscale materials are more than just multidisciplinary problems. They are multi-field problems; hence, the final, and arguably the best, result of our proof of concept study is a demonstration that the physical and social sciences can be integrated in meaningful ways. While such collaborations have scientific and technical challenges, one nonetheless can envisage many other potential HPC applications and ways to refine and expand the data processing and analysis using expertise from different academic disciplines. Moreover, we think HPCs could be used as part of (or even a proxy for) public engagement activities to ensure statistical validity and reduce problems associated with bipolar reactions from groups that may be over-represented in voluntary public forums. They also can be used to capture public perceptions or voice of the customer-type inputs traditionally done in other ways.

Acknowledgment

We would like to thank Richard Carson for useful discussions.

Author contributions

J.J.L. and A.S.B. conceived and designed the study. J.J.L. conceived and constructed the DCM and DCE strategies. J.J.L. and A.S.B. conceived and constructed the HPC strategies. E.W. and L.Z. implemented the DCE and HPC studies and assisted in analysing the results. J.J.L. and A.S.B. prepared the manuscript with input from E.W. and L.Z.

References

- Balbus, J. M., Maynard, A. D., Colvin, V. L., Castranova, V., Daston, G. P., Denison, R. A., Dreher, K. L., Goering, P. L., Goldberg, A. M. & Kulinowski, K. M. et al. 2007 Meeting report: hazard assessment for nanoparticles-report from an interdisciplinary workshop. *Environmental Health Perspectives* 115, 1654–1659.
- Barker, P. J. & Branch, A. 2008 The interaction of modern sunscreen formulations with surface coatings. *Progress in Organic Coatings* 62, 313–320.
- Barnard, A. S. 2009*a* How can *ab initio* simulations address risks in nanotech? *Nature Nanotechnology* **4**, 332–335.
- Barnard, A. S. 2009*b* Computational strategies for predicting the risks associated with nanotechnology. *Nanoscale* 1, 89–95.
- Barnard, A. S. 2010 One to one comparison of sunscreen efficacy, aesthetics and potential nanotoxicity. *Nature Nanotechnology* 5, 271–274.
- Burello, E. & Worth, A. 2011 Computational nanotoxicology: predicting toxicity of nanoparticles. *Nature Nanotechnology* 6, 138–139.
- Cutler, A. & Breiman, L. 1994 Archetypal analysis. Technometrics 36 (4), 338-347.

- Dellaert, G. C. & Stremersch, S. 2005 Marketing mass-customized products: striking a balance between utility and complexity benedict source. *Journal of Marketing Research* 42 (2), 219–227.
- Department of Industry, Innovation, Science, Research and Tertiary Education, Australian Government 2012 Study of public attitudes towards sunscreens with nano particles.
- Dinh, C. T., Nguyen, T. D., Kleitz, F. & Do, T. O. 2009 Shape controlled synthesis of highly crystalline titania nanocrystals. ACS Nano 3, 3737–3743.
- Fiebig, D. G., Keane, M. P., Louviere, J. J. & Wasi, N. 2010 The generalized multinomial logit model: accounting for scale and coefficient heterogeneity. *Marketing Science* 29 (3), 393–421.
- Franke, N., Schreier, M. & Kaiser, U. 2010 The 'I Designed It Myself' effect in mass customization. *Management Science* 56 (1), 125–140.
- Frischknecht, B. D., Eckert, C., Geweke, J. & Louviere, J. J. 2014 A simple method for estimating preference parameters for individuals. *International Journal of Research in Marketing* 31 (1), 35–48.
- Hanson, K. M., Gratton, E. & Bardeen, C. J. 2006 Sunscreen enhancement of UV-induced reactive oxygen species in the skin. *Free Radical Biology & Medicine* 41, 1205–1212.
- Hirakawa, T., Yawata, K. & Nosaka, Y. 2007 Photocatalytic reactivity for O_2 and OH_radical formation in anatase and rutile TiO2 suspension as the effect of H2O2 addition. *Applied Catalyst A: General* **325**, 105–111.
- Kertesz, Z. S., Szikszai, Z. & Kiss, A. Z. 2003–2004 Quality of skin as a barrier to ultrafine particles. Contribution of the IBA Group to the NANODERM EU5 Project.
- Lancaster, K. A. 1966 New approach to consumer theory. *Journal of Political Economy* 74, 132–157.
- Li, X. L., Peng, Q., Yi, J. X., Wang, X. & Li, Y. 2006 Near monodisperse TiO2 nanoparticles and nanorods. *Chemistry - A European Journal* 12, 2383–2391.
- Louviere, J. J. 2013 Modeling single individuals: the Journey from Psych Lab to the App Store. In *Choice Modelling: The State of the Art and the State of Practice* (ed. S. Hess & A. Daly). Chapter 1, Edward Elgar Publishers.
- Louviere, J. J., Flynn, T. & Marley, A. A. J. 2015 Best-Worst Scaling: Theory, Methods and Applications. Cambridge University Press.
- Louviere, J. J., Hensher, D. A. & Swait, J. 2000 Stated Choice Analysis: Methods and Analysis. Cambridge University Press.
- Louviere, J. J. & Woodworth, G. G. 1983 Design and analysis of simulated consumer choice or allocation experiments. *Journal of Marketing Research* 20, 350–367.
- Magidson, J. & Vermunt, J. K. 2007 Removing the scale factor confound in multinomial logit choice models to obtain better estimates of preference. *Sawtooth Software Conference Proceedings*. Sawtooth Software, Inc.
- Maynard, A. D. & Aitken, R. J. 2007 Assessing exposure to airborne nanomaterials: current abilities and future requirements. *Nanotoxicology* 1, 26–41.
- Maynard, A. D., Aitken, R. J., Butz, T., Colvin, V., Donaldson, K., Oberdorster, G., Philbert, M. A., Ryan, J., Seaton, A. & Stone, V. et al. 2006 Safe handling of nanotechnology. *Nature* 444, 267–269.
- McCall, M. J. 2011 Environmental, health and safety issues: nanoparticles in the real world. *Nature Nanotechnology* **6**, 613–614.

- McFadden, D. 1974 Conditional logit analysis of qualitative choice behavior. In *Frontiers in Econometrics* (ed. P. Zarembka), pp. 105–142. Academic Press.
- McFadden, D. & Train, K. 2000 Mixed MNL models for discrete response. *Journal of Applied Economics* 15, 447–470.
- Monteiro Riviere, N. A., Wiench, K., Landsiedel, R., Schulte, S., Inman, A. O. & Riviere, J. E. 2011 Safety evaluation of sunscreen formulations containing titanium dioxide and zinc oxide nanoparticles in UVB sunburned skin: an *in vitro* and *in vivo* study. *Toxicology Science* 123, 264–280.
- Nischwitz, V. & Goenaga Infante, H. 2012 Improved sample preparation and quality control for the characterisation of titanium dioxide nanoparticles in sunscreens using ow field ow fractionation online with inductively coupled plasma mass spectrometry. *Journal of Analytical Atomic Spectrometry* **27**, 1084–1092.
- Osmond, M. J. & McCall, M. J. 2010 Zinc oxide nanoparticles in modern sunscreens: an analysis of potential exposure and hazard. *Nanotoxicology* **4**, 15–41.
- Puzyn, T., Leszczynska, D. & Leszczynski, J. 2009 Toward the development of 'nanoQSARs': advances and challenges. Small 5, 2494–2509.
- Puzyn, T., Rasulev, B., Gajewicz, A., Hu, X., Dasari, T. P., Michalkova, A., Hwang, H. M., Toropov, A., Leszczynska, D. & Leszczynski, J. 2011 Using nanoQSAR to predict the cytotoxicity of metal oxide nanoparticles. *Nature Nanotechnolology* 6, 175–178.
- Samontha, A., Shiowatana, J. & Siripinyanond, A. 2011 Particle size characterization of titanium dioxide in sunscreen products using sedimentation field ow fractionation inductively coupled plasma mass spectrometry. *Analytical and Bioanalytical Chemistry* 399, 973–978.
- Sayes, C. M., Reed, K. L. & Warheit, D. B. 2011 Nanoparticle toxicology: measurements of pulmonary hazard effects following exposures to nanoparticles. *Methods in Molecular Biology* 726, 313–324.
- Scientific Committee on Emerging and Newly Identified Health Risks (SCENIHR), European Commission, Health & Consumer Protection Directorate General 2005 The appropriateness of existing methodologies to assess the potential risks associated with engineered and adventitious products of nanotechnologies.
- Seaton, A., Tran, L., Aitken, R. & Donaldson, K. 2010 Nanoparticles, human health hazard and regulation. *Journal of the Royal Society Interface* 7, S119–S129.
- Serpone, N., Salinaro, A. & Emeline, A. 2001 Deleterious effects of sunscreen titanium dioxide nanoparticles on DNA: efforts to limit DNA damage by particle surface modification. SPIE Proceedings 4258, 86–98.
- Silverman, B. W. 1981 Using kernel density estimates to investigate multimodality. *Journal of the Royal Statistical Society. Series B (Methodological)* 43 (1), 97–99.
- Smijs, T. G. & Pavel, S. 2011 Titanium dioxide and zinc oxide nanoparticles in sunscreens: focus on their safety and effectiveness. *Nanotechnology Science Applications* 4, 95–112.
- Street, D. J. & Burgess, L. 2007 The Construction of Optimal Stated Choice Experiments: Theory and Methods. (Wiley Series in Probability and Statistics, 647), Wiley.
- Therapeutic Good Administration (TGA) 2003 Australian regulatory guidelines for OTC medicines.
- Tsuji, J. S., Maynard, A. D., Howard, P. C., James, J. T., Lam, C. W., Warheit, D. B. & Santamaria, A. B. 2006 Research strategies for safety evaluation of nanomaterials. Part IV: risk assessment of nanoparticles. *Toxicology Science* 89, 42–50.

- Tyner, K. M., Wokovich, A. M., Doub, W. H., Buhse, L. F., Sung, L. P., Watson, S. S. & Sadrieh, N. 2009 Comparing methods for detecting and characterizing metal oxide nanoparticles in unmodified commercial sunscreens. *Nanomedicine* **4**, 145–159.
- U.S. Food and Drug Administration (FDA) Table A1, Appendix A, EPA/600/R09/057F.
- Wiseman, H. & Halliwell, B. 1996 Damage to DNA by reactive oxygen and nitrogen species: role in inflammatory disease and progression to cancer. *Biochemical Journal* 313, 17–29.
- Wokovich, A., Tyner, K., Doub, W., Sadrieh, N. & Buhse, L. F. 2009 Particle size determination of sunscreens formulated with various forms of titanium dioxide. *Drug Development & Industrial Pharmacy* 35, 1180–1189.