cambridge.org/hyg

Original Paper

Cite this article: Cooper LV, Kristiansen PA, Christensen H, Karachaliou A, Trotter C L (2019). Meningococcal carriage by age in the African meningitis belt: a systematic review and meta-analysis. *Epidemiology and Infection* **147**, e228, 1–9. https://doi.org/10.1017/S0950268819001134

Received: 10 February 2019 Revised: 13 May 2019 Accepted: 29 May 2019

Key words:

Infectious disease epidemiology; meningitisbacterial; meningococcal disease; metaanalysis; pharyngeal carriage

Author for correspondence: Laura V. Cooper, E-mail: lvc32@cam.ac.uk

© The Author(s) 2019. This is an Open Access article, distributed under the terms of the Creative Commons Attribution-NonCommercial-ShareAlike licence (http://creativecommons.org/licenses/by-nc-sa/4.0/), which permits non-commercial re-use, distribution, and reproduction in any medium, provided the same Creative Commons licence is included and the original work is properly cited. The written permission of Cambridge University Press must be obtained for commercial re-use.



Meningococcal carriage by age in the African meningitis belt: a systematic review and meta-analysis

L. V. Cooper¹, P. A. Kristiansen², H. Christensen³, A. Karachaliou¹ and C. L. Trotter¹

¹Disease Dynamics Unit, Department of Veterinary Medicine, University of Cambridge, Madingley Road, Cambridge CB3 0ES, England, UK; ²WHO Collaborating Center for Reference and Research on Meningococci, Norwegian Institute of Public Health, Oslo, Norway and ³Population Health Sciences, Bristol Medical School, University of Bristol, Oakfield House, Oakfield Grove, Bristol BS8 2BN, England, UK

Abstract

Meningococcal carriage dynamics drive patterns of invasive disease. The distribution of carriage by age has been well described in Europe, but not in the African meningitis belt, a region characterised by frequent epidemics of meningitis. We aimed to estimate the age-specific prevalence of meningococcal carriage by season in the African meningitis belt. We searched PubMed, Web of Science, the Cochrane Library and grey literature for papers reporting carriage of Neisseria meningitidis in defined age groups in the African meningitis belt. We used a mixed-effects logistic regression to model meningococcal carriage prevalence as a function of age, adjusting for season, location and year. Carriage prevalence increased from low prevalence in infants (0.595% in the rainy season, 95% CI 0.482-0.852%) to a broad peak at age 10 (1.94%, 95% CI 1.87-2.47%), then decreased in adolescence. The odds of carriage were significantly increased during the dry season (OR 1.5 95% CI 1.4-1.7) and during outbreaks (OR 6.7 95% CI 1.6-29). Meningococcal carriage in the African meningitis belt peaks at a younger age compared to Europe. This is consistent with contact studies in Africa, which show that children 10-14 years have the highest frequency of contacts. Targeting older children in Africa for conjugate vaccination may be effective in reducing meningococcal transmission.

Introduction

Most transmission of *Neisseria meningitidis* occurs amongst carriers; therefore vaccinating carriers is the only way to generate herd protection. Experience with conjugate vaccines has shown that with the correct age-specific strategy, such indirect effects make a profound contribution to disease control [1]. To this end, it is important to understand the distribution of meningococcal carriage to allow for efficient targeting of individuals who account for the most transmission. The age distribution of meningococcal carriers in industrialised countries has been described and synthesised; this showed that prevalence peaks around 19 years of age [2]. Patterns of carriage are however known to differ in the African meningitis belt, a region that experiences the highest burden of meningococcal disease in the world. Meningococcal carriage is a common occurrence compared to invasive disease, although the overall prevalence is highly variable, ranging from 0% to 30% [3,4]. Although the distribution of carriage prevalence by age also appears more variable in the African meningitis belt than in high-income countries, some studies have shown that carriage is most prevalent in children [3].

Studies of meningococcal carriage in the African meningitis belt have identified a number of risk factors apart from age. A multi-site cross-sectional study found increased odds of meningococcal carriage in rural areas vs. urban and higher prevalence in males [4]. Household crowding and pollution from tobacco and indoor kitchen facilities also increased the odds of carriage significantly [4]. The association between respiratory infection and meningococcal carriage remains unclear, but some studies indicate a positive relationship between carriage acquisition and symptoms of respiratory disease, like sore throat or rhinitis [5]. Localised epidemics of meningococcal meningitis occur frequently in the belt, but there is no clear relationship between epidemic status and the prevalence of carriage. One study found higher rates of serogroup W carriage in a district experiencing a group W epidemic compared to a neighbouring non-epidemic district, prompting speculation that it may be dominance of a strain rather than overall prevalence that links carriage and epidemics [6].

Season is an important risk factor for carriage in the African meningitis belt. Meningitis epidemics in the meningitis belt occur in the dry season and mathematical models of meningococcal transmission dynamics currently require substantial 'seasonal forcing' of transmission

to reproduce the observed patterns of disease [7]. One study found higher odds of carriage of capsular meningococci during the dry season; [4] this has not been demonstrated consistently but is compatible with the idea that the capsule protects the bacterium from drying during aerosol transmission. Carriage of unencapsulated strains does not appear to have any association with season [4].

Previous reviews of the literature on meningococcal carriage in Africa have not been systematic in nature and have not examined age-specific patterns in any quantitative way. The aim of this paper was to conduct a systematic literature review of meningococcal carriage prevalence by age and season in the African meningitis belt and to synthesise these data in order to inform future vaccination strategies.

Methods

Search and study selection

This paper was prepared in accordance with the meta-analysis of observational studies in epidemiology (MOOSE) and PRISMA guidelines [8,9]. The literature searches were performed by one author (LVC) in January 2017 and updated in September 2017. PubMed, Web of Science, the Cochrane Library and the grey literature were searched for papers reporting carriage of N. meningitidis in defined age groups in locations within the African meningitis belt, using the following search terms: '('Neisseria meningitidis' OR 'N meningitidis' OR meningitis OR meningococcal OR meningococci OR meningococcus OR meningitidis) AND (carriage OR carrier OR carriers) AND (Africa OR 'meningitis belt' OR Gambia OR Senegal OR Guinea-Bissau OR Mauritania OR Guinea OR Ghana OR 'Burkina Faso' OR 'Upper Volta' OR 'Cote d'Ivoire' OR 'Ivory Coast' OR Togo OR Benin OR Nigeria OR Niger OR Chad OR Tchad OR Cameroon OR 'Central African Republic' OR Sudan OR 'South Sudan' OR Eritrea OR Ethiopia OR Uganda OR Kenya OR 'Democratic Republic of Congo OR Zaire)'.

Studies were eligible for inclusion if they reported pharyngeal carriage of all meningococcal serogroups in defined age groups in generalisable populations in the African meningitis belt. Longitudinal, cross-sectional and serial cross-sectional study designs were included. Studies reporting carriage rates among household contacts of Hajjis or other known carriers were excluded. Studies in both English and French were included in the systematic review. Two studies in Russian were excluded because abstracts could not be obtained. The reference lists of included papers were hand-searched to identify any papers that were missed by the electronic search.

Data extraction and classification

We contacted authors for additional information if studies reported age groups wider than 10 years and the median age was not reported or if the time period of the study was not reported. Where carriage prevalence was reported in age groups of range 10 years or less, we used the midpoint age for analysis. For open-ended age groups, we calculated a midpoint with an upper age limit of 60 years. Using additional data from the African Meningococcal Carriage Consortium cross-sectional studies, we divided the oldest age group previously reported as 30 plus years into two groups, 30–44 years and 45 plus years.

For papers that included results from several populations or studies, data were extracted only for observations meeting the inclusion criteria. Extracted data included the study location, time period, design, any mention of an outbreak or epidemic of meningitis coinciding with the study period, whether the study occurred before or after the MenAfriVac mass campaigns in the study region, use of random sampling, laboratory used to culture the pharyngeal swabs, time between sampling and plating, age range of the individuals, median age of individuals in each age group, number of individuals swabbed and the number of individuals positive for capsulated meningococcal carriage. We excluded individuals carrying capsule-null isolates from our definition of capsulated meningococcal carriage but isolates characterised as non-determinate or non-groupable were included.

Studies were assigned to the dry or rainy season on the basis of the month in which the study took place, defining the dry season as December–June and the rainy season as July–November. Additional data from the studies by Kristiansen and colleagues in Burkina Faso and Ethiopia were used to divide prevalence estimates from these studies into dry and rainy season measures.

Studies were classified as having used random sampling if this was specifically reported; otherwise 'no' was recorded.

Data were extracted independently by LVC and AK and differences were checked by CLT.

Data analysis

For the meta-analysis, we excluded data from age bands wider than 20 years. For longitudinal studies, only the first observation in the time series was used to avoid over-representing a particular population in the meta-analysis.

A natural cubic spline (a piecewise cubic polynomial function with linear tails) was used to model group median age [2,10]. The basis matrix for the spline was generated using the 'ns()' function in the R core package 'splines'. Boundary knots (points in the spline below and above which the function is defined to be linear) were placed at 0 and 30 years because of the low density of sampling in older age groups. The number of internal knots was selected by comparing the AIC of models with two and three internal knots, placing knots at appropriate quantiles (inner tertiles for two knots, inner quartiles for three knots. Optimal placement of these knots was determined by evaluating the AIC of models with every possible combination of knots drawn from the set of ages equidistant from every consecutive observed age between 0 and 30 years. Internal knots placed at 9.25, 9.75 and 28.5 years of age gave the best model fit.

We modelled season and outbreak status as a three-tiered fixed effect and a nested interaction term of location and year of swabbing as random effects. We used fixed effects for factors that had a constant effect in all studies and random effects for factors for which only a subset of all possible levels had been observed. We tried using the physical laboratory as a proxy for differences in ambient temperature, growth medium, swab type and other unreported factors which might affect the likelihood of isolating meningococci from a sample, but this did not improve model fit. Other factors that were considered but did not improve model fit included mass group A conjugate vaccination, country, decade, latitude, time to plating and study.

We started with a simple logistic regression because this is the traditional model for analysing prevalence data. However, when we found that a low proportion of observations fell within the bootstrapped 95% CI, we investigated three additional models

which are commonly used to capture overdispersion: an observation-level random effects model, a beta-binomial or hierarchical model and a zero-inflated binomial model [11]. We found that the simple logistic regression captured more of the variability in the data than the observation-level random effects model and provided a better fit than the beta-binomial and zero-inflated binomial models, so we used a logistic structure for our final model.

All candidate models allow overall carriage prevalence to vary but constrain the distribution of prevalence by age to be the same across all years and locations.

Models were fit using the lme4, spaMM and glmmADMB packages in R [12-15]. To generate confidence intervals for the model predictions and random effects, 10 000 iterations of bootstrapping with replacement were performed and bias-corrected 95% confidence intervals were calculated [16]. Profile confidence intervals for fixed effects parameters were calculated using the lme4 package [12]. We assessed model fit by AIC and by performing leave-one-out cross-validation, whereby the model is refit on the full dataset excluding a single observation and this new model is used to predict prevalence in the excluded observation. This prediction is then compared to the true value. To check the results of the spline model, we identified the age group with the highest carriage prevalence for each study measuring carriage in more than one age group and performed a one-way proportion test between this peak value and prevalence in all other age groups. To adjust for repeated significance testing, we used an upper P-value cut-off of 0.0005, yielding an overall confidence

We checked our season definition against average monthly rainfall anomalies in each site using publicly available data from the National Oceanic and Atmospheric Administration (Fig. S1). In a sensitivity analysis, we excluded data from four sites with non-characteristic rainfall patterns. These sites all fell on the edges of the meningitis belt: Butajira, Ethiopia (2 subsites), Arba Minch, Ethiopia (4 sub-sites) and Kpalkpalgbeni, Bring-Ahafo District, Ghana.

For the visual presentation of the fixed-effects portion of the model, we adjusted the observed carriage prevalence ($P_{\rm observed}$) to account for the random effects in the full model as follows: $P_{\rm adjusted} = \exp(\log{(P_{\rm observed})} - \sigma_{\rm Location} - \sigma_{\rm Location}$, where $\sigma_{\rm Location}$ and $\sigma_{\rm Location}$ -year are the random effects intercept for location and year for a given observation.

To estimate the proportion of carriers that would be targeted in a mass vaccination campaign covering four age groups (0–15 years, 0–17 years, 0–19 years and 0–29 years) we assumed a population structure consistent with that of Niger in 2017 and used the fitted estimate of carriage prevalence for the rainy season (although results are consistent across seasons) [17]. We accounted for uncertainty in this estimate by simulating 100 000 draws from a uniform distribution with boundaries at the 2.5th and 97.5th percentile of the fitted prevalence, using these draws as the rates for a random binomial draw with population size corresponding to each single year age cohort in Niger 2017 and then taking the 2.5th and 97.5th percentiles of the proportion covered to yield a 95% confidence interval.

Assessment of study quality and heterogeneity

We assessed the role of study design by comparing a model with and without sampling procedure (random vs. non-random) and with and without time to plating of swabs as fixed-effect variables.

Role of the funding source

The sponsor of the study had no role in study design, data collection, data analysis, data interpretation, or writing of the report. The corresponding author had full access to all the data in the study and had final responsibility for the decision to submit for publication.

Results

We identified 23 relevant articles that reported unique studies of carriage by age in generalisable populations in the African meningitis belt representing eight countries: Burkina Faso, Chad, Ethiopia, Ghana, the Gambia, Mali, Nigeria and Niger. Eleven were cross-sectional studies; five serial cross-sectional, four longitudinal and three were vaccine trials (two polysaccharide and one conjugate vaccine). Twelve of 23 articles did not report randomisation in participant selection. Sixteen studies were eligible for inclusion in the meta-analysis (Table 1). Seven of these 16 did not report random sampling. Eighteen of 23 studies in the systematic review and 15 of 16 eligible for inclusion in the meta-analysis reported information on the serogroups or genogroups of the carriage isolates (Table 2). See Figure 1 and Tables S1 and S2 for further details of search and reasons for exclusion.

Systematic review

Longitudinal studies

Longitudinal studies reported high variation in carriage rates over time (1–35%), but no significant differences in carriage prevalence between age groups, probably because of smaller sample sizes [18–21]. Prevalence recorded around the time of meningococcal outbreaks was high in recent studies (2000s and 2010s), with two studies showing particularly high rates in ages 5–29 years (16–38%) [22–24]. Two early studies (1970s) of carriage during a single group A meningococcal outbreak found lower rates of carriage (2–5%) [25,26].

Studies of seasonal change

Most studies which specified months comprising the dry and rainy seasons placed the beginning of the dry season between November and January and the beginning of the rainy season between April and July. One study also included a Harmattan season (October-January) between the rainy and dry seasons [27]. Early studies documented the variability of carriage prevalence in the African meningitis belt but found little support for consistent differences in prevalence by season. A year-long study in Burkina Faso found a wide variation in carriage rates but no significant changes associated with the onset of the rainy season [21]. Two other studies found similarly variable results with no obvious seasonal patterns [27,28]. One study in rural northern Nigeria displayed remarkably stable prevalence over the year, with carriage ranging from 2.1% to 2.7% at four sampling intervals [28]. These early studies may have been limited by their relatively short duration or small sample sizes.

An 8-year longitudinal study of a cohort ($n \sim 300$) in Northern Ghana measured carriage twice annually, in April and November. Although this was not noted in associated publications, the average carriage rate in November (4.4%) was substantially lower than that in April (7.9%) [18]. This was the first study to produce evidence supporting the hypothesis that carriage prevalence increases during the dry season.

Table 1. Carriage studies included in meta-analysis. Summary of studies of meningococcal carriage by age in the African meningitis belt included in meta-analysis

Paper	Location	Study period	Study design	Study population	Ages
Burian <i>et al.</i> , 1974 [35]	Bamako, Mali	Jan–May 1970	Cross-sectional	School children, children seen at preventative care centers, contacts of cases	All ages
Blakebrough et al., 1980[25]	Malumfashi, Nigeria	Dec 1977 to Jun 1978	Cross-sectional	School children	5–10
Blakebrough et al., 1983[26]	Malumfashi, Nigeria	Jan–May 1978	Vaccine trial	School children (boys), both controls and polysaccharide vaccines	11-20
Leimkugel <i>et al.</i> , 2007[18]	Navrongo, Ghana	Apr 1998 to Nov 2005	Longitudinal	General	All ages
Amadou Hamidou et al., 2006[19]	Niamey, Niger	Feb-May 2003	Longitudinal	School children	7–16
Yaro <i>et al.</i> , 2007 [20]	Bobo-Dioulasso, Burkina Faso	Feb–Jun 2003	Longitudinal	General	4–29
Forgor <i>et al.</i> , 2005 [23] ^a	Kpalkpalgbeni, Ghana	Apr 2003 to Apr 2004	Serial cross-sectional	General	All ages
Mueller <i>et al.</i> , 2011[22]	Ouagadougou, Burkina Faso	Mar 2006	Cross-sectional	General	1-39
Trotter <i>et al.</i> , 2013 [36]	Bobo-Dioulasso, Burkina Faso	Mar 2008	Cross-sectional	General	0-59
Kristiansen <i>et al.</i> , 2011[29]	Bogodogo, Dande and Kaya, Burkina Faso	Feb-Nov 2009	Serial cross-sectional	General	1–29
Basta <i>et al.</i> , 2013 [37]	Bamako, Mali; Butajira, Ethiopia; Niakkar, Senegal; Say, Niger	Jun 2009 to Jan 2010	Cross-sectional	School children	5–15
MenAfriCar Consortium 2015 [4]	Bamako, Mali; Narena and Siby, Mali; Butajira, Ethiopia ^a ; Fatick, Senegal; Niakkar, Senegal; Kassena-Nankana, Ghana; Navrongo, Ghana; Konduga, Nigeria; Maiduguri, Nigeria; Mandelia, Chad; N'Djamena, Chad; Say, Niger; Yantala, Niger	Apr 2010 to Jul 2012	Serial cross-sectional	General	All ages
Kristiansen <i>et al.</i> , 2013[30]	Bogodogo, Dande and Kaya, Burkina Faso	Oct 2010 to Nov 2011	Serial cross-sectional	General	1–29
Kristiansen <i>et al.</i> , 2014[33]	Bogodogo, Dande and Kaya, Burkina Faso	Oct-Nov 2012	Cross-sectional	General	1-29
Manigart <i>et al.</i> , 2016[38]	Fajikunda, the Gambia	Jul 2013	Cross-sectional	General	10-18
Bårnes <i>et al.</i> , 2016 [39] ^a	Arba Minch, Ethiopia	Mar-Sep 2014	Cross-sectional	General	1-29

^aObservations excluded in sensitivity analysis-climactic outlier sites.

A multi-site serial cross-sectional study in Burkina Faso measuring carriage four times annually in 2009 and 2011 found significantly higher carriage prevalence in dry season surveys than in rainy [29,30]. Finally, a serial cross-sectional study across seven countries of the meningitis belt found significantly elevated odds of carriage during the dry season as compared with the rainy (adjusted OR, 1.54; 95% CI, 1.37–1.75) [4].

Laboratory methods

All studies relied on culture for the initial identification of meningococcal isolates. Between one and ten colonies were selected for further testing, most commonly serogrouping. Fourteen of 23 studies (all published after 2000) reported using molecular methods for confirmation and further characterisation of culture isolates.

Meta-analysis

Data from 16 papers, comprising 114 331 individual swabs, were available for quantitative data synthesis.

The four model variants tested did not vary greatly in their parameter estimates and goodness of fit (Table S3). We selected the simple logistic regression model because the greatest proportion of observations fell within the 95% confidence interval of bootstrapped predictions and the leave-one-out cross-validation

Table 2. Meningococcal serogroup distribution. Summary of the serogroup distribution of N. meningitidis isolated from carriers in the African meningitis belt

				Serogroup distribution				
Study	Year of data collection	Prevalence of carriage	А	С	W	Х	Υ	NG
Burian 1974[35]	1970	144/2569 (5.6%)	19%	1%		9%	4%	56%
Sanborn 1971[40] ^{a,d}	1971	179/311 (57.6%)	52%					
Blakebrough 1980[25] ^d	1977	7/130 (5.4%)	43%					
Blakebrough 1983[26] ^d	1978	4/168 (2.4%)	50%					
Leimkugel 2007[18]	1998	14/300 (4.7%)	57%		7%	0%	29%	7%
Raghunathan 2006[6] ^a	2002	203/899 (22.6%)	0%	1%	65%	6%		28%
Amadou-Hamidou 2006[19]	2003	38/287 (13.2%)	0%		34%		11%	55%
Forgor 2005[23] ^{b,d}	2003	48/299 (16.1%)			71%			
Yaro 2007[20]	2003	16/456 (3.5%)			50%	0%	0%	50%
Mueller 2011[22]	2006	129/615 (21%)	74%				26%	
Sié 2008[24] ^{a,d}	2006	24/180 (13%)	92%					
Trotter 2013[36]	2008	12/1037 (1.2%)			25%	8%	42%	25%
Kristiansen 2011[29]	2009	809/20 326 (4%)	10%	0%	9%	11%	56%	13%
Kristiansen 2013[30]	2010	1643/25 520 (6.4%)	0%	0%	6%	75%	13%	5%
MenAfriCar Consortium 2015[4] ^b	2010	896/48 405 (1.9%)	5%	3%	69%	2%	7%	11%
Kristiansen 2014[33]	2012	390/4964 (7.9%)	0%	6%	87%	8%	3%	2%
Manigart 2016[38] ^c	2013	33/999 (3.3%)	0%	6%	33%	0%	9%	30%
Bårnes 2016[39] ^b	2014	492/7479 (6.6%)	0%	1%	6%	14%	2%	76%
All meta-analysis	1970-2014	4703/114 331 (4.1%)	5%	1%	26%	31%	17%	17%
Pre-MenAfriVac	1970-2014	2637/73 202 (3.6%)	10%	2%	25%	9%	23%	27%
Post-MenAfriVac	2010-2012	2066/41 129 (5.0%)	<1%	<1%	27%	59%	9%	4%

^aExcluded from meta-analysis.

correlation was greatest for this model. This best-fitting model had season as a fixed effect and location and year as random effects.

The fixed effects parameters of the final model are shown in Table 3. The model suggests that meningococcal carriage prevalence in the African meningitis belt increases rapidly in childhood, peaks at 10 years of age (1.94% in the rainy season, 95% CI 1.87–2.47%) and gradually declines after this point (Fig. 2). In a country with the same population structure as Niger, our model estimates that 58% of carriers are under the age of 16 and 84% are under the age of 30 (Table 4). Odds of carriage were significantly increased for studies taking place during the dry season (1.5 95% CI 1.4–1.7) as compared with the rainy season and further increased for studies taking place during outbreaks (OR 6.7 95% CI 1.6–29), though the uncertainty in the latter estimate is high as limited data on carriage during outbreaks are available. No other risk factors were found to significantly impact the odds of carriage.

Predicted carriage prevalence by age is shown in Figure 2, incorporating only fixed effects.

One-way proportion testing between peak reported carriage prevalence and prevalence in all other age groups confirmed age-related trends, with four of 13 studies showing a peak in age groups containing 10 years of age (the peak age identified by the spline regression model) and the remaining nine showing

no significant difference between peak prevalence and the prevalence in the age group containing 10 years of age (Table S4).

Predicted carriage prevalence was not significantly different when excluding data from sites that were climactic outliers (Table 3, Figure S3).

Location and year contributed to substantial variation in overall carriage rates. Random effects intercepts are given in Tables S5 and S6. Figure S2 shows model predictions including random effects. The variance for the location-year interaction intercept was greater than that for the location intercept (1.02 vs. 0.55). Neither location nor year alone was a consistent determinant of the location-year intercept (Table S6).

Shown in Figure 3, leave-one-out cross-validation predicted values were moderately correlated with true values (Pearson's rho 0.89). However, the median percent error for non-zero values was substantial, 34%. The model performed poorly at predicting observations of 0% carriage. More than half of all observations were outside the 95% confidence intervals for the model predictions (64%).

Discussion

We found that meningococcal carriage rates in the African meningitis belt were significantly higher in individuals aged 5–19 than

^bClimactic outliers excluded from meta-analysis in sensitivity analysis.

^cTwo group E and five group B carriers also reported.

dPercentages do not sum to 100 because full serogroup data not reported.

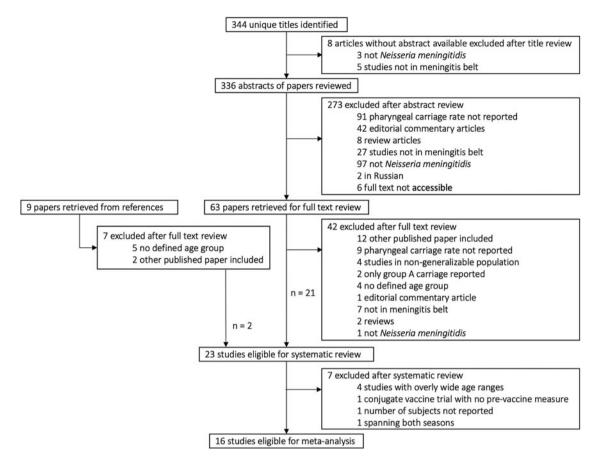


Fig. 1. Selection of studies on meningococcal carriage prevalence for systematic review and meta-analysis. For full details of all the papers that were reviewed, including reasons for exclusion, please contact the corresponding author.

Table 3. Fixed effects parameters. Predicted odds ratios and profile confidence intervals and median bootstrapped odds ratios and 95% bootstrapped confidence intervals for fixed effects parameters from fit on full dataset and on dataset excluding climactic outliers

	Full dataset		Excluding climactic outliers		
Factor	Odds ratio (95% profile CI)	Odds ratio (95% bootstrap CI)	Odds ratio (95% profile CI)	Odds ratio (95% bootstrap CI)	
Natural cubic spline of age					
Spline I	3.4 (2.9-4.1)	3.5 (2.5-4.6)	3.6 (3-4.4)	3.7 (2.6–4.9)	
Spline II	2 (1.6–2.4)	2 (1.5–2.9)	1.8 (1.4–2.2)	1.8 (1.3-2.6)	
Spline III	5.2 (3.7-7.2)	4.9 (3–9.6)	4.9 (3.5–7.1)	4.7 (2.8-9.7)	
Spline IV	0.79 (0.71–0.87)	0.79 (0.66-0.93)	0.7 (0.63–0.79)	0.71 (0.59-0.83)	
Season					
Rainy	1.0	1.0	1.0	1.0	
Dry	1.5 (1.4–1.7)	1.5 (1.3-1.8)	1.6 (1.5–1.8)	1.6 (1.3-1.9)	
Outbreak	6.7 (1.6–29)	7.9 (3.9-8.3)	4.9 (0.81–31)	5.7 (1.3-6.4)	

in age groups outside this range. A logistic regression showed that carriage prevalence increases from a minimum in infants to a broad peak in children centered at age 10 (1.94% in the rainy season, 95% CI 1.87–2.47%), then gradually decreases in later adolescence and adulthood. The trends in prevalence by age captured by the model are broadly consistent with contact studies in the

sub-Saharan Africa, which find the highest intensity of contacts in 5–15-year-olds, especially close physical contacts and contacts with individuals outside of the household [41]. In the context of future strategies for use of the pentavalent meningococcal conjugate vaccine, this work shows that a substantial proportion of meningococcal carriers could be targeted while lowering the

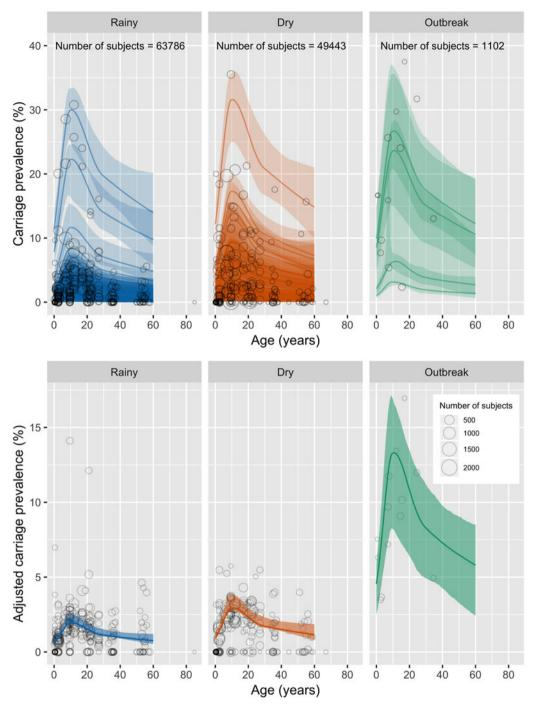


Fig. 2. Observed carriage prevalence measures and model predictions. Top panel: Circles show the data points included in the meta-analysis, with the larger circles representing a larger sample size. Solid line shows model predictions including random effects. Shaded ribbon shows 95% bias-corrected confidence intervals. Bottom panel: Circles show the data points included in the meta-analysis, with carriage prevalence adjusted for random effects intercept. Solid line shows model predictions excluding random effects. Shaded ribbon shows 95% bias-corrected confidence intervals. Dry season predictions are shown in red; rainy season in blue; outbreak in green.

upper threshold for vaccination from 29 years of age to 17 or 19 years of age. However, we note that 17% of carriers in the data that informed our model carried non-groupable strains, which would not be targeted by a pentavalent vaccine.

The dry season in the African meningitis belt is characterised by low humidity, high temperatures, increased wind speed and high levels of airborne dust. We found that the odds of carriage were significantly increased during the dry season and further increased during outbreaks, all of which occurred during the dry season. This is consistent with mathematical modelling which has shown that seasonal forcing in transmissibility of carriage is necessary to reproduce the extreme variability and scale of meningitis incidence characteristic of the African meningitis belt [7]. This finding is also consistent with in vivo studies in mice and in vitro studies of human neutrophils which have shown that exposure to dust is associated with

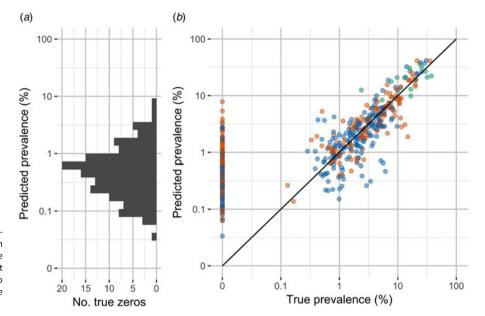


Fig. 3. Observed carriage prevalence and model predictions by leave-one-out cross-validation. (A) Distribution of model predictions for true zero observations. (B) True prevalence and prevalence predicted by leave-one-out cross-validation. Note the discontinuous scale to emphasise zero observations and the use of log scale for non-zero observations.

Table 4. Target age for vaccination. Proportion of carriers under 60 years of age directly targeted by vaccination of different age groups

Age group	Proportion of	Proportion of carriers (95% CI)		
Under 16 years	58%	(57–60%)		
Under 18 years	64%	(63-65%)		
Under 20 years	69%	(62-74%)		
Under 30 years	84%	(82-84%)		

reduced bacterial killing and increased bacterial load in the nasopharynx [31].

However, it is important to emphasise that the increased odds of carriage during the dry season and during outbreaks are not sufficient to fully account for the dramatic increase in disease incidence observed during these periods. There is evidence that individual susceptibility to invasive disease also increases during the dry season and during outbreaks [32].

Mass group A conjugate vaccination has no significant effect on overall carriage prevalence in the model. Serogroup A meningococci accounted for just 10% of all carriage isolates in prevaccine studies (Table 2), so it is not surprising that the model did not capture any change due to vaccine-related reductions in group A carriage. Carriage of group A meningococci did substantially decrease from 0.4% overall before mass campaigns to <0.005% overall after.

This model has some limitations. Cross-validation predictions are well correlated with true prevalence (Pearson's rho 0.89), but substantial variability in carriage prevalence remains unexplained, with fewer than half of observations falling within the 95% confidence intervals for model predictions.

The model is principally informed by two large serial cross-sectional studies carried out between 2009 and 2012, one based in Burkina Faso (50 810 subjects) [29,30,33] and the multicountry African Meningococcal Carriage Consortium study (48 405 subjects) [4]. These are both high-quality characteristic multisite studies, but this dependence may mean that our model is

more representative of recent epidemiological trends in the African meningitis belt.

Gender was not included in the model because this was not consistently reported, but the age distribution of carriage may be modified by gender because of differences in social behaviour [34]. A number of studies have also shown a higher prevalence of carriage in males overall, but this would not be expected to bias the results of this analysis unless the gender distribution of participants were substantially different between age groups [4,5].

Because of the sparseness of sampling in older age groups, a linear relationship between carriage prevalence and age above 30 years was assumed. As a result, carriage appears to decline steadily throughout middle and later adulthood. However, in reality, carriage may increase in the elderly as immunity wanes. Further study of this age group will be important as older people comprise an increasing proportion of the population in the African meningitis belt.

Despite these shortcomings, we conclude that older children in African meningitis tend to be the age group in which carriage is most prevalent. The odds of carriage are significantly higher during the dry season and during outbreaks and carriage of group A meningococci has substantially decreased in countries where mass MenAfriVac vaccination has been implemented. This meta-analysis may help to guide vaccination policy, both to maintain control of group A disease and in the implementation of affordable multivalent vaccines.

Supplementary material. The supplementary material for this article can be found at https://doi.org/10.1017/S0950268819001134

Author ORCIDs. (D) L. V. Cooper, 0000-0002-2942-3627.

Acknowledgements. We thank Nicole Basta, Judith Mueller, Ryan Novak, Gerd Pluschke and Pratima Raghunathan for further information on published work. We thank the MenAfriCar Consortium for providing additional unpublished data. We also thank Brian Greenwood for his thoughtful comments on the manuscript.

LVC was supported by a studentship from Trinity Hall, University of Cambridge. AK and CLT received salary support from the Vaccine Impact Modelling Consortium (www.vaccineimpact.org). The views expressed are those of the authors and not necessarily those of the Consortium or its funders. HC was supported by the NIHR Health Protection Research Unit in Evaluation of Interventions at University of Bristol. The views expressed are those of the author(s) and not necessarily those of the NHS, the NIHR, the Department of Health or Public Health England.

Conflict of interest. None.

References

- 1 Trotter CL and Maiden MCJ (2009) Meningococcal vaccines and herd immunity: lessons learned from serogroup C conjugate vaccination programs. Expert Review of Vaccines 8, 851–861.
- 2 Christensen H et al. (2010) Meningococcal carriage by age: a systematic review and meta-analysis. The Lancet Infectious Diseases 10, 853–861.
- 3 **Trotter CL and Greenwood BM** (2007) Meningococcal carriage in the African meningitis belt. *The Lancet Infectious Diseases* 7, 797–803.
- 4 MenAfriCar Consortium (2015) The diversity of meningococcal carriage across the African meningitis belt and the impact of vaccination With a group A meningococcal conjugate vaccine. *Journal of Infectious Diseases* 212, 1298–1307.
- 5 Mueller JE et al. (2008) Association of respiratory tract infection symptoms and air humidity with meningococcal carriage in Burkina Faso. Tropical Medicine and International Health 13, 1543–1552.
- 6 Raghunathan PL et al. (2006) Predictors of immunity after a major serogroup W-135 meningococcal disease epidemic, Burkina Faso, 2002. The Journal of Infectious Diseases 193, 607–616.
- 7 Irving TJ et al. (2012) Modelling meningococcal meningitis in the African meningitis belt. Epidemiology & Infection 140, 897–905.
- 8 Stroup DF et al. (2000) Meta-analysis of observational studies in epidemiology: a proposal for reporting. JAMA 283, 2008–2012.
- 9 Liberati A et al. (2009) The PRISMA statement for reporting systematic reviews and meta-analyses of studies that evaluate healthcare interventions: explanation and elaboration. BMJ (Clinical Research Ed.) British Medical Journal Publishing Group 339, b2700.
- 10 Marsh L and Cormier D (2002) Spline Regression Models. 2455 Teller Road, Thousand Oaks California 91320 United States of America: SAGE Publications, Inc.
- 11 Harrison XA (2015) A comparison of observation-level random effect and beta-binomial models for modelling overdispersion in binomial data in ecology evolution. *PeerJ PeerJ Inc.* 3, e1114.
- 12 Bates D et al. (2014) Fitting Linear Mixed-Effects Models using lme4. 2014; Published online: 23 June.
- 13 R Core Team (2017) R: A Language And Environment for Statistical Computing. Vienna, Austria: R Foundation for Statistical Computing.
- 14 Fournier DA et al. (2012) AD model builder: using automatic differentiation for statistical inference of highly parameterized complex nonlinear models. Optimization Methods and Software Taylor & Francis 27, 233–249.
- 15 Rousset F and Ferdy J-B (2014) Testing environmental and genetic effects in the presence of spatial autocorrelation. *Ecography* **37**(8), 781–790.
- 16 Efron B (1987) Better bootstrap confidence intervals. Journal of the American Statistical Association 82, 171–185.
- $17 \ \ \, \textbf{Population Division United Nations} \ (2015) \ \textit{World Population Prospects}.$
- 18 Leimkugel J et al. (2007) Clonal waves of Neisseria colonisation and disease in the African meningitis belt: eight- year longitudinal study in Northern Ghana. PLoS Medicine 4, e101.
- 19 Amadou Hamidou A et al. (2006) Prospective survey on carriage of Neisseria meningitidis and protective immunity to meningococci in schoolchildren in Niamey (Niger): focus on serogroup W135. Microbes and Infection 8, 2098–2104.
- 20 Yaro S et al. (2007) Meningococcal carriage and immunity in western Burkina Faso, 2003. Vaccine 25, 42–46.
- 21 Etienne J (1973) Portage rhinopharynge de meningocoques en Haute Volta. Table ronde sur; Published online: 1973.

22 Mueller JE et al. (2011) Study of a localized meningococcal meningitis epidemic in Burkina Faso: incidence, carriage, and immunity. Journal of Infectious Diseases 204, 1787–1795.

- 23 Forgor AA et al. (2005) Emergence of W135 meningococcal meningitis in Ghana. Tropical Medicine and International Health 10, 1229–1234.
- 24 Sié A et al. (2008) ST2859 serogroup A meningococcal meningitis outbreak in Nouna health district, Burkina Faso: a prospective study. *Tropical Medicine and International Health* 13, 861–868.
- 25 Blakebrough IS and Gilles HM (1980) The effect of rifampicin on meningococcal carriage in family contacts in northern Nigeria. *Journal of Infection* 2, 137–143.
- 26 Blakebrough IS et al. (1983) Failure of meningococcal vaccination to stop the transmission of meningococci in Nigerian schoolboys. Annals of tropical medicine and parasitology 77, 175–178.
- 27 Emele FE, Ahanotu CN and Anyiwo CE (1999) Nasopharyngeal carriage of meningococcus and meningococcal meningitis in Sokoto, Nigeria. *Acta Pædiatrica* 88, 265–269.
- 28 Blakebrough IS et al. (1982) The epidemiology of infections Due to Neisseria meningitidis and Neisseria lactamica in a Northern Nigerian community. Journal of Infectious Diseases 146, 626–637.
- 29 Kristiansen PA et al. (2011) Baseline meningococcal carriage in Burkina Faso before the Introduction of a meningococcal serogroup A conjugate vaccine. Clinical and Vaccine Immunology: CVI 18, 435–443.
- 30 Kristiansen PA et al. (2013) Impact of the serogroup a meningococcal conjugate vaccine, MenAfriVac, on carriage and herd immunity. Clinical Infectious Diseases 56, 354–363.
- 31 Jusot J-F et al. (2017) Airborne dust and high temperatures are risk factors for invasive bacterial disease. Journal of Allergy and Clinical Immunology 139, 977–986.e2.
- 32 Koutangni T, Boubacar Maïnassara H and Mueller JE (2015) Incidence, carriage and case-carrier ratios for meningococcal meningitis in the african meningitis belt: a systematic review and meta-analysis. *PLoS ONE* **10**(2). doi:10.1371/journal.pone.0116725.
- 33 Kristiansen PA et al. (2014) Persistent low carriage of serogroup A Neisseria meningitidis two years after mass vaccination with the meningo-coccal conjugate vaccine, MenAfriVac. BMC Infectious Diseases 14 Published online: 2014. http://dx.doi.org/10.1186/s12879-014-0663-4.
- 34 Hassan-King M et al. (1979) An epidemic of meningococcal infection at Zaria, Northern Nigeria. 3. meningococcal carriage. Transactions of the Royal Society of Tropical Medicine and Hygiene 73, 567–573.
- 35 **Burian V, Fofana Y and Sow O** (1974) Etude des Neisseria meningitidis isolés en République du Mali en 1970. *Bulletin of the World Health Organization* **51**, 495–500.
- 36 **Trotter CL** *et al.* (2013) Seroprevalence of bactericidal, Specific IgG antibodies and incidence of meningitis due to group A Neisseria meningitidis by Age in Burkina Faso 2008. *PLoS ONE* **8**, e55486.
- 37 **Basta NE** *et al.* (2013) Methods for Identifying Neisseria meningitidis Carriers: A Multi-Center Study in the African Meningitis Belt. *PLoS ONE* 8, e78336.
- 38 Manigart O *et al.* (2016) Alternative molecular methods for improved detection of meningococcal carriage and measurement of bacterial density. *Journal of Clinical Microbiology* **54**, 2743–2748.
- 39 Bårnes GK et al. (2016) Prevalence and epidemiology of meningococcal carriage in Southern Ethiopia prior to implementation of MenAfriVac, a conjugate vaccine. BMC Infectious Diseases 16(1). doi: http://dx.doi.org/ 10.1186/s12879-016-1975-3.
- 40 Sanborn WR (1971) Trial of a serogroup A meningococcus polysaccharide vaccine in Nigeria. Progress in immunobiological standardization 5, 497–505.
- 41 **le Polain de Waroux O** *et al.* (2018) Characteristics of human encounters and social mixing patterns relevant to infectious diseases spread by close contact: a survey in Southwest Uganda. *BMC Infectious Diseases* **18**(1). doi: http://dx.doi.org/10.1186/s12879-018-3073-1.