The Journal of Laryngology and Otology

EDITED BY
WALTER HOWARTH

WITH THE ASSISTANCE OF W. M. MOLLISON

Contents

Injuries of the Frontal and Ethmoidal Sinuses with Special Reference to Cerebrospinal Rhinorrhea and Aeroceles

HUGH CAIRNS

CLINICAL RECORD-

A CASE OF OTITIC HYDROCEPHALUS

W. H. BRADBEER and PAUL C. GIBSON

Societies' Proceedings-

ROYAL SOCIETY OF MEDICINE—SECTION OF LARYNGOLOGY THE SCOTTISH OTOLOGICAL AND LARYNGOLOGICAL SOCIETY

ABSTRACTS-

THE EAR
THE NOSE AND ACCESSORY
SINUSES

THE TONSIL AND PHARYNX
THE BRONCHUS
MISCELLANEOUS

GENERAL NOTES


London


Headley Brothers

109 Kingsway, W.C.2

Monthly, 4/- net post free

Annual Subscription, 40/- net





Œsophagoscope with detachable Suction Tube and Proximal Lighting as designed for V. E. Negus, M.S., F.R.C.S.

Obtainable in 4 sizes

MADE BY

The $G_{\text{enito.}}$ U_{rinary} Mfg. Co. Ltd.

282 DEVONSHIRE STREET, LONDON, W.1

Telephone: WELBECK 2835 (3 lines)

Telegrams: CYSTOSCOPE, WESDO, LONDON

GUY'S SILENT SUCTION APPARATUS

as made for

WM. MAYHEW MOLLISON, C.B.E., F.R.C.S.




"An efficient silent suction apparatus is essential in many throat investigations and operations and indeed is used for many operations on other parts of the body.

"The above illustration shows an Electric Suction Apparatus which can rightly claim to be more efficient than the apparatus generally in use. The suction is continuous and so powerful that clots of blood and the most tenacious mucus are quickly removed. The apparatus is quiet and can easily be moved about the operation theatre and from one theatre to another. It is possible to use it for intra-tracheal

insufflation at the same time as suction since the pump delivers sixty litres of air per minute. The valves in the cylinder head are strong and specially designed for silence in operation and the sump of the machine carries enough oil for six months' continuous use; this ensures efficiency with the minimum of attention. The entire unit is mounted in a robust mahogany case which is fitted with four rubber-tyred castors. On the side of the case two large screw necked bottles are mounted. These bottles are the commercial 'Kilner'

type and can therefore be replaced with the minimum of expense. Blood and other fluids are removed from the operating field by the suction plant and find their way into the big bottle. The second bottle is a safety trap in the unlikely event of the first bottle becoming full at a moment when it is inconvenient to change it.

"There are no resistances to regulate the speed and in order to use the apparatus it is only necessary to connect it to the main electrical supply." The makers are Down Bros., Ltd., London.



DOWN BROS., LTD.

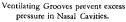
21 & 23 ST. THOMAS'S STREET, LONDON, S.E.1 (Opposite Guy's Hospital)

and at 22a CAVENDISH SQUARE, LONDON, W.

Telephone: MAYFAIR 0406

PRESCRIBE

DeVilbiss





No. 15 ATOMIZER

For more than 45 years the medical profession has recognized the value of the DeVilbiss No. 15 Atomizer for applying sprayed solutions in prescribed self-treat-

ment. The adjustable gold tip permits spraying in any direction, the vented nasal guard prevents excess pressure in the nasal cavities and the atomizer may be sterilized easily and rapidly by boiling or passing the tip through a flame. Dependable and certain in the hands of the patient, the DeVilbiss No. 15 applies the treatment you want gently and thoroughly—may we suggest that you mark "DeVilbiss Atomizer No. 15" on your prescription where its use is indicated.

AEROGRAPH Co. Ltd., 43 Holborn Viaduct, London, E.C.1. Sole distributors of DEVILBISS products in the United Kingdom. Telephone: Holborn 1257 and 1258

Adjustable gold tip for spraying in any direction.

CVS-86



THE NEW

OTO-MICROSCOPE

A Big Step Forward!

Specially suited for both Practising Surgeons and Research Workers

Printed description free

HAAG-STREIT, Bern, Seilerstrasse 9, Switzerland

For Advertisement space in this Journal apply to:

HEADLEY BROTHERS, 109 Kingsway, London, W.C.2

CENTRAL LONDON THROAT, NOSE AND EAR HOSPITAL GRAY'S INN ROAD

(Near King's Cross Stations)

DAILY CLINICS. LECTURES ON FRIDAYS, 4 p.m.

OVER 11,000 NEW PATIENTS YEARLY. 50,000 ATTENDANCES.

IN-PATIENT DEPARTMENT (Hospital and Recovery Home), 104 BEDS.

COURSES IN ANATOMY AND PHYSIOLOGY by the Teacher in Anatomy for Part I of the D.L.O. Examination, and CLINICAL COURSES by the Honorary Medical Staff for Part II of the Examination are given twice yearly.

COURSES IN METHODS OF EXAMINATION AND DIAGNOSIS at requent intervals.

SURGEONS

Mr. HAROLD KISCH

Mr. C. GILL-CAREY

Mr. Archer Ryland

Mr. J. D. McLAGGAN

Mr. F. W. WATKYN-THOMAS

Mr. W. A. MILL

ASSISTANT SURGEONS

Mr. A. Lowndes Yates, Mr. N. Asherson, Mr. W. G. Scott-Brown

CLINICAL ASSISTANTS

available for periods of three, six or twelve months.

The teaching provided covers all the requirements of students taking the D.L.O. (R.C.P.& S.Eng.)

Further particulars on application to

C. GILL-CAREY, F.R.C.S. Ed., Dean,

JOHN H. YOUNG, Secretary-Superintendent.

GOLDEN SQUARE THROAT, NOSE AND EAR HOSPITAL

Near Piccadilly Circus LONDON, W.1 Gerrard 4058

HONORARY MEDICAL STAFF

SURGEONS: Mr. Lionel Colledge; Mr. F. Cunliffe Ormerod; Mr. A. R. Dingley; Mr. Gilbert H. Howells; Mr. J. F. Simpson; Mr. S. A. Beards; Mr. J. C. Hogg.

ASSISTANT SURGEONS: Mr. J. Roydon Peacock; Mr. J. P. Monkhouse; Mr. Maxwell Ellis; Mr. G. Livingstone.

PHYSICIANS: Dr. C. E. Lakin; Dr. N. L. Rusby.

NEUROLOGIST: Dr. L. R. Yealland.

PATHOLOGIST: Dr. R. B. Hervey-Wyatt.
OPHTHALMOLOGIST: Mr. F. A. Williamson-Noble.
GENERAL SURGEON: Mr. J. B. Hunter.
DENTAL SURGEON: Mr. B. Mendleson.

DENTAL SURGEON; Mr. D. Menureson.

RADIOLOGIST: Dr. Hope.

ANÆSTHETISTS: Dr. G. I. Moriarty; Dr. A. W.

Matthew; Dr. S. Coffin; Dr. F. Longhurst;

Dr. D. Lewis; Dr. C. Hochschild; Dr. G. Edwards;

Dr. Blair Gould; Dr. Broad.

The Hospital has 100 beds for In-patients and an annual Out-patient attendance of over 60,000.

CLINICAL INSTRUCTION

Clinical instruction in the Diagnosis and Treatment of Diseases of the Ear, Nose, and Throat is given in the Out-patient Department from 2 to 5 p.m. daily, and on Tuesdays and Thursdays from 6 to 9 p.m. also. Major operations are performed every morning and afternoon, except Saturdays, in the In-patient Operating Theatres. Minor Operations are performed in the Out-patient Operating Theatre on three mornings a week. Practitioners and Medical Students are admitted to the practice of the Hospital as Post-Graduates.

Clinical Assistants, whose duty it is to assist the staff, are appointed as vacancies occur.

For further information apply to the Dean: GILBERT H. HOWELLS.

In addition to the General Wards, there are Semi-private Wards and 11 Private Rooms. The charge for a Private Room is 7 guineas a week, plus a fee for the surgeon.

Further particulars may be obtained from F. P. CARROLL, Secretary-Superintendent.

"EAST is EAST and WEST is WES



WEST is WEST"

but physicians everywhere know of the valuable qualities of

Antiphlogistine

BRAND DRESSING



Its stimulating effect on capillaries and tissue cells, its ability to encourage the fundamental healing processes, make it a valuable therapeutic aid in all climates and in all seasons.



Antiphlogistine Brand Dressing is easily available everywhere.



MADE IN ENGLAND

Generous clinical sample and descriptive literature free on request.

THE DENVER CHEMICAL MANUFACTURING CO.

12 CARLISLE ROAD, LONDON, N.W.9

Mail Your Order Now!

PROBLEMS OF THE DEAF

By MAX A. GOLDSTEIN, M.D., F.A.C.S.

610 Pages-273 Illustrations-Leather Bound

\$6.00 Postage prepaid

An unusual, authoritative and comprehensive volume of XIX chapters, covering every phase of work with the Deaf, Deafened and Speech Defective, by an otologist and teacher of 40 years' experience, including:

Chronological History of Deafness—Anatomy and Physiology—Mechanics of Speech—Speech Defects—Cerebral Localization—Hearing Tests—Methods of Instruction—The Acoustic Method—Training of Teachers—The Deaf Child—Hard-of-Hearing Child—Physician and Deaf Child—Parent of Deaf Child—Deafened Adult—Hearing Aids—Schools for the Deaf—Quacks and Quackeries—Research.

Published by THE LARYNGOSCOPE PRESS
4574 West Papin Street
ST. LOUIS, MO.

FOURTH EDITION.

FULLY REVISED.

Demy 8vo, 473 pp. 243 Text Illustrations and 21 plates (of which 8 are in colour). 20s. net, postage 6d.

DISEASES OF THE

NOSE, THROAT AND EAR

For Practitioners and Students

Edited by A. LOGAN TURNER, M.D., LL.D., F.R.C.S.E. Consulting Surgeon, Ear and Throat Department, Royal Infirmary, Edinburgh

With the collaboration of
J. S. Fraser, M.B., F.R.C.S.E., J. D. Lithgow, M.B., F.R.C.S.E., G. Ewart Martin, M.B., F.R.C.S.E.,
Douglas Guthrie, M.D., F.R.C.S.E., Charles E. Scott, M.B., F.R.C.S.E., and
John P. Stewart, M.D., F.R.C.S.E.

"There is no other book which includes laryngology and otology with such success. . . . The present edition should surpass the previous issues in popularity."—British Medical Journal.

Bristol: John Wright & Sons Ltd.

London: Simpkin Marshall Ltd.

ROGERS' STANDARD SPRAYS HAVE A WORLD-WIDE REPUTATION For Efficiency & Reliability They are made in many forms, scientifically designed for NASAL, PHARYNGEAL, POST-NASAL and LARYNGEAL TREATMENT Particulars gladity supplied on request Sole Manufacturer— FRANK A. ROGERS (LATE OF OXFORD ST. I Beaumont Street, London, W.1

The Journal of Laryngology and Otology

(Founded in 1887 by Morell Mackenzie and Norris Wolfenden)

EDITED BY

WALTER HOWARTH

ASSISTED BY
W. M. MOLLISON

- 1. Original Articles are accepted on the condition that they have not been published elsewhere.
- 2. Manuscripts should be typewritten, on one side only of the paper, and well spaced.
- 3. Galley proofs and engraver's proofs of illustrations are sent to the author. Corrections, which should be kept to a minimum, must be clearly marked and no additional matter added.
- 4. Orders for reprints should be sent when returning galley proofs, and for this purpose special forms are supplied, on which the price of the reprints is stated.
- 5. Authors of Original Communications on Oto-Laryngology in other Journals are invited to send a copy, or two reprints, to the *Journal of Laryngology*. If they are willing, at the same time, to submit their own abstract (in English, French, Italian, or German) it will be welcomed.
- 6. Editorial Communications may be addressed to The Editor, *Journal of Laryngology*, c/o Headley Brothers, 109 Kingsway, London, W.C.2.
- 7. The Annual Subscription commencing with the January issue is Two Pounds sterling, post free, and is payable in advance.
- 8. Single copies, both of the present and the previous series, are on sale at Four Shillings each.
- 9. All Subscriptions, advertising and business communications should be sent to the Publishers, HEADLEY BROTHERS, 109 Kingsway, London, W.C.2.

United States of America

Orders for this Journal may be sent either through a local bookseller, or to Messrs. G. E. Stechert & Co., 31-33 East 10th Street, New York, or may be sent direct to the Publishers, Headley Brothers, 109 Kingsway, London, W.C.2, England.

CONTENTS

	PAGE
Injuries of the Frontal and Ethmoidal Sinuses with Special	
REFERENCE TO CEREBROSPINAL RHINORRHŒA AND	
Aeroceles. Hugh Cairns (London)	589
Clinical Record	
A Case of Otitic Hydrocephalus. W. H. Bradbeer and	
Paul C. Gibson (Torquay)	624
Societies' Proceedings—	
Royal Society of Medicine—Section of Laryngology	626
The Scottish Otological and Laryngological Society	630
The Scottish Stological and Laryngological Society	030
Abstracts—	
The Ear	653
Deformities of the Stapes. L. Hörbst and G. Sauser; The Exciting Cause of Influenzal Middle-ear Inflammation. J. Hofhauser; Exostoses of the External Auditory Meatus as a factor predisposing to Lesions of the Tympanum. Ivan Syk; Auditory Nerve Section in Méniere's Disease. R. Rutherford; The Morphological Bases of the so-called "Functional Decrease" and Stimulation Phenomena of the Vestibular and Semicircular Canal Apparatus, in Inflammatory Disease of the Labyrinth. K. Wittmaack.	33
The Nose and Accessory Sinuses	655
A new Autoplastic Method for the Alae Nasi, I. T. Dorochenko; Treatment of Hay Fever by Intra Nasal Zinc Ionization. Lionel D. Bailey and Clive Shields.	
The Tonsil and Pharynx	656
Isolated Localized Amyloid Disease of one Tonsil. H. Chiari; The Mechanism of the Air Current Pressures in the Larynx in paralysis or absence of one Vocal Cord. A. Tobeck.	
The Bronchus	657
Carcinoma of the Bronchus in a boy aged 19. J. Gordon Hailwood.	0,
Miscellaneous	657
Hæmatogenous Tuberculosis in the Region of the Upper Respiratory and Food Tracts. E. Wessely; Another Dutch family with so-called Osler's Disease. Eelco Huizinga; Causal Treatment of Diphtheria Carriers. P. G. Gerlings; Nasopharyngeal Sepsis in 2,056 cases of Mental Disorder. T. C. Graves; Treatment of Carcinoma by Inserted Radium Plaques. H. S. Souttar; An Outbreak of milk-borne Scarlet Fever and Tonsillitis in Doncaster. R. Watson.	3,
GENERAL NOTES	660