

JFM RAPIDS journals.cambridge.org/rapids



A numerical approach for fluid deformable surfaces

S. Reuther¹, I. Nitschke¹ and A. Voigt^{1,2,3},†

(Received 20 March 2020; revised 29 May 2020; accepted 7 July 2020)

Fluid deformable surfaces show a solid–fluid duality which establishes a tight interplay between tangential flow and surface deformation. We derive the governing equations as a thin film limit and provide a general numerical approach for their solution. The simulation results demonstrate the rich dynamics resulting from this interplay, where, in the presence of curvature, any shape change is accompanied by a tangential flow and, vice versa, the surface deforms due to tangential flow. However, they also show that the only possible stable stationary state in the considered setting is a sphere with zero velocity.

Key words: membranes, thin films, computational methods

1. Introduction

Fluid deformable surfaces are ubiquitous interfaces in biology, playing an essential role in processes from the subcellular to the tissue scale. Examples are lipid bilayers, the cellular cortex or epithelia monolayers. They all can be considered as fluidic thin sheets. From a mechanical point of view, they are soft materials exhibiting a solid–fluid duality: while they store elastic energy when stretched or bent, as solid shells, under in-plane shear, they flow as viscous two-dimensional fluids. This duality has several consequences: it establishes a tight interplay between tangential flow and surface deformation. In the presence of curvature, any shape change is accompanied by a tangential flow and, vice versa, the surface deforms due to tangential flow. The dynamics of this interplay strongly depends on the relation between fluid- and solid-like properties of the thin sheets. The growing interest in these phenomena in biology is in contrast with the available tools to numerically solve the governing equations. Even for surface fluids on stationary surfaces, where the governing equations have been known since the pioneering work of

† Email address for correspondence: axel.voigt@tu-dresden.de

¹Department of Mathematics, Technische Universität Dresden, 01062 Dresden, Germany

²Center of Systems Biology Dresden (CSBD), Pfotenhauerstr. 108, 01307 Dresden, Germany

³Cluster of Excellence Physics of Life (PoL), Tatzberg 47/49, 01307 Dresden, Germany

Scriven (1960), numerical tools have only been developed recently (see Nitschke, Voigt & Wensch (2012), Gross & Atzberger (2018) for simply-connected surfaces and Nitschke, Praetorius & Voigt (2017), Reuther & Voigt (2018b), Fries (2018), Lederer, Lehrenfeld & Schöberl (2019) for general surfaces). The governing equations for fluid deformable surfaces have been more recently derived in a different context (see Arroyo & DeSimone (2009), Salbreux & Jülicher (2017), Miura (2018)), but have never been solved in a general setting. Recent approaches (Mietke, Jülicher & Sbalzarini 2019; Torres-Sanchez, Millan & Arroyo 2019; Sahu *et al.* 2020) are restricted to the Stokes limit, simply-connected surfaces or axisymmetric settings. We overcome these limitations and provide a general numerical approach for fluid deformable surfaces.

The motivation to consider fluid deformable surfaces without the surrounding bulk phases results from the theoretical interest to explore them without any additional influence and the limit of a large Saffman–Delbrück number. This number describes the relation between the viscosities of the surface and the typically less viscous bulk fluid and allows the decoupling of surface and bulk flows (Saffman & Delbrück 1975).

The paper is structured as follows. In § 2, we sketch the derivation of the governing equations as a thin film limit and compare them with existing models for special cases. Section 3 describes the numerical approach, which is based on evolution of geometric quantities and a generic finite element formulation for tensor-valued surface partial differential equations. Numerical examples demonstrating the tight interplay between tangential flow and surface deformation as well as convergence tests for the numerical approach are provided in § 4. Conclusions are drawn in § 5.

2. Mathematical modelling

We start from a slightly more general Navier–Stokes equation in the thin film $\Omega_{\xi}(t) = S(t) \times [-\xi/2, \xi/2] \subset \mathbb{R}^3$ with a regular evolving surface S(t), film thickness ξ and surface normal ν . In the Eulerian description, it reads

$$\partial_t V + \nabla_V V = \operatorname{div} \Sigma_P + \frac{1}{Re} \Delta V,$$
 (2.1)

$$\operatorname{div} V = 0, \tag{2.2}$$

with V velocity, ∇_V directional derivative, Re Reynolds number, $\Sigma_P = -P\pi - \phi v \otimes v$, where P is the pressure, $\pi = I - v \otimes v$ and ϕ is an additional variable. The choice of $\phi = P$ results in the usual pressure gradient term $\operatorname{div}\Sigma_P = -\nabla P$, which allows actions resulting from pressure differences in normal direction, whereas for $\phi = 0$ actions in normal direction resulting from pressure differences are omitted, leading to $\operatorname{div}\Sigma_P = -\pi \nabla P - P\mathcal{H}v$ with mean curvature $\mathcal{H} = \operatorname{tr}\mathcal{B}$ and $\mathcal{B} = -\nabla_{\mathcal{S}}v$, the Weingarten mapping with covariant derivative $\nabla_{\mathcal{S}}$. We consider a surface observer parametrization X and a thin film observer parametrization X_ξ for which the surface observer velocity reads $\partial_t X = \partial_t X_\xi|_{\mathcal{S}} = \mathcal{V}v$, with \mathcal{V} the normal velocity of the surface. This means that the surface observer velocity and the surface velocity $V|_{\mathcal{S}}$ differ by the surface tangential velocity v. This corresponds to an Eulerian description in the tangential space and a Lagrangian description in the normal direction. With slight modifications of the analysis in Nitschke, Reuther & Voigt (2019a), we obtain as the thin film limit $\xi \to 0$ the surface Navier–Stokes equations for tangential and normal components of the surface velocity

 $u = v + \mathcal{V}v$ and surface pressure p.

$$\pi_{\mathcal{S}}\partial_{t}\boldsymbol{v} + \nabla_{\boldsymbol{v}}\boldsymbol{v} - \mathcal{V}(\mathcal{B}\boldsymbol{v} + \nabla_{\mathcal{S}}\mathcal{V}) = -\nabla_{\mathcal{S}}p + \frac{1}{Re}(\boldsymbol{\Delta}^{B}\boldsymbol{v} + \mathcal{K}\boldsymbol{v} + \mathcal{H}\nabla_{\mathcal{S}}\mathcal{V} - \mathcal{V}\nabla_{\mathcal{S}}\mathcal{H} - 2\mathcal{B}\nabla_{\mathcal{S}}\mathcal{V}),$$
(2.3)

$$\operatorname{div}_{S} v = \mathcal{VH}, \tag{2.4}$$

$$\partial_t \mathcal{V} + 2\nabla_{\!\boldsymbol{v}} \mathcal{V} + \langle \mathcal{B} \boldsymbol{v}, \boldsymbol{v} \rangle_{\boldsymbol{g}} = -\partial_{\boldsymbol{v}} \phi |_{\mathcal{S}} - \mathcal{H}(p - \phi|_{\mathcal{S}}) + \frac{2}{Re} (\langle \mathcal{B}, \nabla_{\!\mathcal{S}} \boldsymbol{v} \rangle_{\boldsymbol{g}} - \mathcal{V} \|\mathcal{B}\|^2), \quad (2.5)$$

with $\pi_{\mathcal{S}}$ the surface projection, ∇_{v} the directional derivative, Δ^{B} the Bochner Laplacian, $\mathcal{K} = \det \mathcal{B}$ the Gaussian curvature and $\partial_{v}\phi|_{\mathcal{S}}$ the normal derivative of ϕ in the thin film evaluated on the surface \mathcal{S} . The time derivative $\partial_{t}v$ needs to be interpreted through an extension of v off the surface. Note that the left-hand sides of (2.3) and (2.5) are the tangential and normal components of the material derivatives. Equations (2.3) and (2.4) are independent of ϕ . For given \mathcal{V} , these equations have also been previously derived by various approaches (see Arroyo & DeSimone (2009) (with corrected acceleration term Yavari, Ozakin & Sadik 2016) and Koba, Liu & Giga (2017), Jankuhn, Olshanskii & Reusken (2018), Miura (2018), Nitschke *et al.* (2019a)). For $\phi = 0$, also (2.5) is the same as the equation derived in Koba *et al.* (2017), Jankuhn *et al.* (2018). The surface Navier–Stokes equations (2.3)–(2.5) nicely show the tight coupling between v and \mathcal{V} in the presence of curvature. Most prominently, (2.4) forces any shape change to be accompanied by a tangent flow and the rate-of-deformation tensor $\mathbf{d} = (\nabla_{\mathcal{S}}v + (\nabla_{\mathcal{S}}v)^T)/2 - \mathcal{VB}$, with

$$2\operatorname{div}_{\mathcal{S}}\boldsymbol{d} = \boldsymbol{\Delta}^{B}\boldsymbol{v} + \mathcal{K}\boldsymbol{v} + \nabla_{\mathcal{S}}(\mathcal{V}\mathcal{H}) - 2\operatorname{div}_{\mathcal{S}}(\mathcal{V}\mathcal{B})$$
$$= \boldsymbol{\Delta}^{B}\boldsymbol{v} + \mathcal{K}\boldsymbol{v} + \mathcal{H}\nabla_{\mathcal{S}}\mathcal{V} - \mathcal{V}\nabla_{\mathcal{S}}\mathcal{H} - 2\mathcal{B}\nabla_{\mathcal{S}}\mathcal{V}, \tag{2.6}$$

in (2.3) and (2.5) forces the surface to deform due to tangential flows. However, additional coupling terms are also present in the inertial terms.

Equations (2.3)–(2.5) assume fluid-like behaviour in tangential and normal directions and can also be written in a more compact formulation for u. For $\phi = 0$, it reads

$$\partial_t \boldsymbol{u} + \nabla_{\!\boldsymbol{u}} \boldsymbol{u} = -\nabla_{\!\boldsymbol{S}} p + \frac{2}{R_{\!\boldsymbol{\rho}}} \mathrm{div}_{\!\boldsymbol{S}} \boldsymbol{d} + p \mathcal{H} \boldsymbol{v},$$
 (2.7)

$$\operatorname{div}_{\mathcal{S}} \boldsymbol{u} = 0 \tag{2.8}$$

(see Jankuhn *et al.* (2018)). However, this formulation hides the tight interplay between tangential and normal velocity components and is thus less suited to explore the resulting phenomena. Numerical approaches for (2.3)–(2.5) or (2.7) and (2.8) only exist for special cases. Most work, including also numerical analysis, is concerned with the Stokes limit on stationary surfaces $\mathcal{V}=0$ (see e.g. Olshanskii *et al.* (2018), Reusken (2020)). For the surface Navier–Stokes equations in this situation see, for example, Nitschke *et al.* (2012), Reuther & Voigt (2018b), Fries (2018) and for their extension to evolving surfaces with prescribed \mathcal{V} see Reuther & Voigt (2015), Reuther & Voigt (2018a), Nitschke *et al.* (2019a). The Stokes limit of (2.3)–(2.5) or (2.7) and (2.8) corresponds to the classical model of Scriven (1960) and resamples, if coupled with bulk flow, with the Boussinesq–Scriven boundary condition in multiphase flow problems (see e.g. Barrett, Garcke & Nürnberg (2015a,b)).

We are only concerned with surface phenomena but are interested in an extended model, which in addition accounts for solid-like properties in normal direction. Such solid-fluid

duality of fluid deformable surfaces is considered by supplementing the evolution equations with the contribution from a Helfrich energy $(1/Be) \int_{\mathcal{S}} (\mathcal{H} - \mathcal{H}_0)^2 \, d\mathcal{S}$ to account for bending forces (Helfrich 1973), with Be the bending capillary number and \mathcal{H}_0 the spontaneous curvature. We will here only consider the case $\mathcal{H}_0 = 0$. Within the Stokes limit, the resulting equations have been derived in Arroyo & DeSimone (2009), Salbreux & Jülicher (2017), Torres-Sanchez *et al.* (2019) and are numerically solved for simply-connected and axisymmetric surfaces in Torres-Sanchez *et al.* (2019) and Arroyo & DeSimone (2009), Mietke *et al.* (2019), respectively. Barrett *et al.* (2015*a,b*) consider these equations coupled with bulk flow. We will consider the full surface Navier–Stokes equations and provide a numerical approach for general surfaces (not necessarily simply-connected). Equations (2.3) and (2.4) are not affected by the considered extensions but (2.5) changes for $\phi = 0$ to

$$\partial_{t} \mathcal{V} + 2\nabla_{v} \mathcal{V} + \langle \mathcal{B}v, v \rangle_{g} = -p\mathcal{H} + \frac{2}{Re} (\langle \mathcal{B}, \nabla_{\mathcal{S}}v \rangle_{g} - \mathcal{V} ||\mathcal{B}||^{2})$$

$$+ \frac{1}{Be} \left(-\Delta_{\mathcal{S}} \mathcal{H} - \frac{1}{2} \mathcal{H}^{3} + 2\mathcal{H} \mathcal{K} \right), \qquad (2.9)$$

with $\Delta_{\mathcal{S}}$ Laplace-Beltrami operator.

3. Numerical approach

To numerically solve (2.3), (2.4) and (2.9), we consider a semi-implicit Euler time stepping scheme, a Chorin-like projection approach for (2.3) and (2.4), similar to Reuther & Voigt (2018b), Nitschke *et al.* (2019a), evolution of geometric quantities and the generic finite element approach proposed in Nestler, Nitschke & Voigt (2019). The latter is based on a reformulation of all operators and quantities in Cartesian coordinates and penalization of normal components. Other applications of this approach can be found in, for example, Nestler *et al.* (2018), Jankuhn *et al.* (2018), Olshanskii *et al.* (2018), Nitschke *et al.* (2018), Groß *et al.* (2018), Hansbo, Larson & Larsson (2020) for stationary and Nitschke, Reuther & Voigt (2019b) for evolving surfaces.

3.1. Time discretization

Let $0 = t^0 < t^1 < t^2 < \cdots$ be a partition of the time with time step width $\tau^m := t^m - t^{m-1}$. Each variable/quantity with a superscript index m corresponds to the respective variable/quantity at time t^m . The overall algorithm for (2.3), (2.4) and (2.9) reads as follows: for $m = 1, 2, \ldots$ do

(i) Move the geometry according to $\partial_t X = \mathcal{V} \mathbf{v}$, which reads in the time-discrete setting

$$X^{m} = X^{m-1} + \tau^{m} \mathcal{V}^{m-1} \mathbf{v}^{m-1}, \tag{3.1}$$

with the parametrization of the initial geometry X^0 and corresponding initial normal vector \mathbf{v}^0 .

(ii) Update the normal vector according to $\partial_t \mathbf{v} = -\nabla_S \mathcal{V}$ (see Huisken (1984), Kovacs, Li & Lubich (2019)). This reads in the time-discrete setting

$$\mathbf{v}^m = \mathbf{v}^{m-1} - \tau^m \nabla_{\mathcal{S}} \mathcal{V}^{m-1}. \tag{3.2}$$

A numerical approach for fluid deformable surfaces

- (iii) Update all other geometric quantities, e.g. the mean curvature \mathcal{H}^m , the Gaussian curvature \mathcal{K}^m , the projection $\pi^m_{\mathcal{S}}$ and the shape operator \mathcal{B}^m , by computing derivatives of the normal vector \mathbf{v}^m . For convergence tests of this approach, we refer to Nitschke *et al.* (2019*b*).
- (iv) Solve for normal velocity \mathcal{V}^m , intermediate tangential velocity \mathbf{v}^* and pressure p^m

$$\boldsymbol{d}_{\boldsymbol{v}}^{*} + \nabla_{\boldsymbol{v}^{*}} \boldsymbol{v}^{*} - \mathcal{V}^{m} \mathcal{B}^{m} \boldsymbol{v}^{*} = \frac{1}{Re} (\boldsymbol{\Delta}^{B} \boldsymbol{v}^{*} + \mathcal{K}^{m} \boldsymbol{v}^{*}) + \boldsymbol{f}^{m}, \tag{3.4}$$

$$-\tau^m \Delta_{\mathcal{S}} p^m = -\text{div}_{\mathcal{S}} v^* + \mathcal{V}^m \mathcal{H}^m, \tag{3.5}$$

with discrete time-derivatives $d_{\mathcal{V}}^m = (1/\tau^m)(\mathcal{V}^m - \mathcal{V}^{m-1})$ and $d_{\mathbf{v}}^* = (1/\tau^m)\pi_{\mathcal{S}}^m(\mathbf{v}^* - \mathbf{v}^{m-1})$ and coupling terms $g^m = -p^m\mathcal{H}^m + (2/Re)\langle\mathcal{B}^m, \nabla_{\mathcal{S}}\mathbf{v}^m\rangle_g + (1/Re)(-\Delta_{\mathcal{S}}\mathcal{H}^m - (\mathcal{H}^m)^3/2 + 2\mathcal{H}^m\mathcal{K}^m) - \langle\mathcal{B}^m\mathbf{v}^m, \mathbf{v}^m\rangle_g$, and $f^m = (1/Re)(\mathcal{H}^m\nabla_{\mathcal{S}}\mathcal{V}^m - \mathcal{V}^m\nabla_{\mathcal{S}}\mathcal{H}^m - 2\mathcal{B}^m\nabla_{\mathcal{S}}\mathcal{V}^m) + \mathcal{V}^m\nabla_{\mathcal{S}}\mathcal{V}^m$. We linearize all nonlinear terms in p^m , \mathcal{V}^m and \mathbf{v}^* around the solutions at t^{m-1} , e.g. $\langle \mathcal{B}^m\mathbf{v}^m, \mathbf{v}^m\rangle_g = \langle \mathcal{B}^m\mathbf{v}^m, \mathbf{v}^{m-1}\rangle_g + \langle \mathcal{B}^m\mathbf{v}^{m-1}, \mathbf{v}^m\rangle_g - \langle \mathcal{B}^m\mathbf{v}^{m-1}, \mathbf{v}^{m-1}\rangle_g$, and the tangential velocity \mathbf{v}^m follows from (3.6)

(v) Update tangential velocity v^m

$$\mathbf{v}^m = \mathbf{v}^* - \tau^m \nabla_{\!S} p^m. \tag{3.6}$$

3.2. Space discretization

The remaining step is to discretize (3.3)–(3.5) from the above algorithm in space by using either the generic surface finite element method for tensor-valued surface partial differential equations (PDEs) proposed in Nestler *et al.* (2019) or the surface finite element method for scalar-valued surface PDEs from Dziuk & Elliott (2013). Let $S_h = S_h(t)|_{t=t^m}$ be an interpolation of the surface $S = S(t)|_{t=t^m}$ at time t^m such that $S_h := \bigcup_{T \in \mathcal{T}} T$, where T denotes a conforming triangulation. Furthermore, the finite element space is introduced as $V(S_h) := \{v \in C^0(S_h) : v|_T \in \mathcal{P}^1(T), \forall v \in T\}$ with $C^k(S_h)$ the space of k-times continuously differentiable functions on S_h and $\mathcal{P}^l(T)$ polynomials of degree l on the triangle $T \in \mathcal{T}$. We use the finite element space $V(S_h)$ twice as trial and as test space and additionally introduce the L_2 inner product on S_h , as $(a, b) := \int_{S_h} \langle a, b \rangle dS$. Thus, the finite element approximations of (3.3)–(3.5) read: find $V^m \in V(S_h)$, $v^m \in V(S_h)^3$ and $p^m \in V(S_h)$ such that $\forall \alpha \in V(S_h)$, $\alpha \in V(S_h)^3$ and $\beta \in V(S_h)$

$$(d_{\mathcal{V}}^{m}, \alpha) + 2(\nabla_{v^{m}}\mathcal{V}^{m}, \alpha) = -\frac{2}{Re} \left(\|\mathcal{B}^{m}\|^{2} \mathcal{V}^{m} + g^{m} + \frac{\omega_{a}}{A_{0}^{2}} (A^{m} - A_{0}) \mathcal{H}^{m}, \alpha \right) + (D(\nabla_{\mathcal{S}}\mathcal{V}^{m-1} - \nabla_{\mathcal{S}}\mathcal{V}^{m}), \nabla_{\mathcal{S}}\alpha),$$
(3.7)

$$(\boldsymbol{d}_{\boldsymbol{v}}^{*},\boldsymbol{\alpha}) + (\nabla_{\boldsymbol{v}^{*}}\boldsymbol{v}^{*},\boldsymbol{\alpha}) - (\mathcal{V}^{m}\boldsymbol{\mathcal{B}}^{m}\boldsymbol{v}^{*},\boldsymbol{\alpha}) = -\frac{1}{Re}(\nabla_{\mathcal{S}}\boldsymbol{v}^{*},\nabla_{\mathcal{S}}\boldsymbol{\alpha}) + \frac{1}{Re}(\mathcal{K}^{m}\boldsymbol{v}^{*},\boldsymbol{\alpha}),$$
$$+ (f^{m} + \omega_{t}(\boldsymbol{v}^{*} \cdot \boldsymbol{v}^{m})\boldsymbol{v}^{m},\boldsymbol{\alpha}), \tag{3.8}$$

$$\tau^{m}(\nabla_{S}p^{m}, \nabla_{S}\beta) = (\mathbf{v}^{\star}, \nabla_{S}\beta) + (\mathcal{V}^{m}\mathcal{H}^{m}, \beta). \tag{3.9}$$

Equation (3.7) is stabilized by artificial diffusion with coefficient D, following ideas of Smereka (2003) for surface diffusion. As in Nitschke et~al.~(2019b), an additional term for global surface area conservation is included with a penalty parameter $\omega_a > 0$, initial surface area A_0 and actual surface area A^m . In (3.8), we have used the same symbols for the extended tangential velocity field $\mathbf{v} = (\mathbf{v}_x e^x, \mathbf{v}_y e^y, \mathbf{v}_z e^z)$ and the extended operators (see Reuther & Voigt (2018b)). We further use $\operatorname{div}_S \mathbf{v} = \nabla \cdot \mathbf{v} - \mathbf{v} \cdot (\nabla \mathbf{v} \cdot \mathbf{v})$ and introduce the additional term $(\omega_t(\mathbf{v}^* \cdot \mathbf{v}^m)\mathbf{v}^m, \boldsymbol{\alpha})$, with $\omega_t > 0$, to penalize normal components of the extended tangential velocity. For convergence studies in ω_t , we refer to Nestler et~al. (2018). The resulting equations for the components \mathbf{v}_x^* , \mathbf{v}_y^* and \mathbf{v}_z^* are solved by surface finite elements. From these fields, \mathbf{v}^m can be computed. For more details, especially for evaluating the local inner products in the L_2 inner products for the extended tangential velocity, we refer to Nestler et~al.~(2019). All equations are solved using the adaptive finite element toolbox AMDiS (Vey & Voigt 2007; Witkowski et~al.~2015). The software is open-source and the source-code used to produce the following simulation results is provided in Reuther (2020).

4. Simulation results

All examples are chosen to demonstrate the tight coupling between v and \mathcal{V} in the presence of curvature. The first considers a perturbed sphere with zero velocity as the initial condition. The Helfrich term induces a normal velocity, which generates tangential flow. The final configuration is a sphere with zero velocity. The second example considers a rotating Killing vector field on a sphere as the initial condition. The tangential flow induces a normal velocity and with it dissipation. The final configuration is again a sphere with zero velocity. We compare the dynamics of both examples with respect to Reynolds number Re and bending capillary number Be. We further consider convergence studies in mesh size h and time step width τ . Besides several coarse-grained measures, such as energy components and eccentricity, (2.4) is used for convergence studies. It provides a severe measure for the accuracy of the algorithm, as it is never used in the approach and contains the tangential and normal parts of the velocity, v and v, and the geometric quantity v. In the following simulations, we use v = 62.5, v = 1 × 10⁵ and v = 1 × 10³. We further use an analytic form for v and have chosen the examples such that mesh distortions do not alter the simulations' results. More extreme examples will require a redistribution of mesh points (see e.g. Mikula v =

4.1. Relaxation of perturbed sphere

Let $X_S(\phi,\theta)$ be the standard parametrization of the unit sphere with standard parametrization angles ϕ , θ . We use the parametrization $X(\phi,\theta)=r(\phi,\theta)X_S(\phi,\theta)$ with a space-dependent radius $r(\phi,\theta)=1+r_0\cos(\phi)\sin(3\theta)$. Figure 1 shows the evolution for $r_0=0.4$ and zero initial velocity. The dynamics of the induced tangential flow field and shape changes are clearly visible. The correspondence between v and V is further highlighted in kinetic energy plots, with a strong increase in normal kinetic energy and an induced but delayed response of the tangent kinetic energy at the beginning. The later relaxation towards a sphere corresponds to a more intermediate coupling. The results correspond to Re=1 and Re=2, and the simulations are performed with $Re=4.68\times 10^{-2}$ and $Re=4.9\times 10^{-3}$. The dependency on Re(Re=2) and Re=1 is considered in figure 2. The strongest oscillations are observed for large Re=1 and Re=1

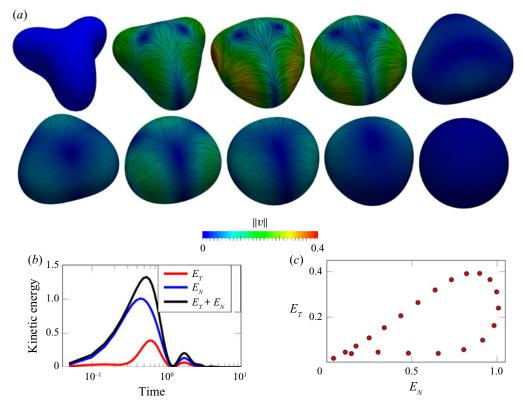


FIGURE 1. (a) Relaxation of a perturbed sphere for t = 0, 0.25, 0.5, 0.75, 1, 1.25, 1.75, 2, 2.5, 7.5 (left to right, top to bottom); the tangential flow field is visualized by line integral convolution (LIC). Tangent, normal and overall kinetic energy $E_T := (\int_{\mathcal{S}} \langle \mathbf{v}, \mathbf{v} \rangle \, d\mathcal{S})/2$, $E_N := (\int_{\mathcal{S}} \mathcal{V}^2 \, d\mathcal{S})/2$ and $E_T + E_N$, respectively, against time t(b) and tangent kinetic energy E_T against normal kinetic energy $E_N(c)$.

However, also for small *Re*, the dynamics significantly differs from pure Helfrich flow, which is shown for comparison.

4.2. Killing vector field

The initial tangential velocity on the unit sphere is given by the Killing vector field $\mathbf{v}|_{t=0} = (-z,0,x)^T$ with $X = (x,y,z)^T \in \mathcal{S}$. The tangential velocity induces deformations towards ellipsoidal-like shapes. Due to the induced normal velocity, energy dissipates. Theoretically, a force balance with the bending forces of the Helfrich energy can be established. Using the axisymmetric setting, an ordinary differential equation for these meta-stable states can be derived. However, these states can never be reached during evolution. The shape instead overshoots, oscillates and further dissipates energy, which decreases the driving force and leads to a relaxation back to a sphere with zero tangential velocity (see figure 3). The results correspond to Re = 1 and Re = 2, and the simulations are performed with $Re = 4.68 \times 10^{-2}$ and $Re = 4.9 \times 10^{-3}$. Convergence studies with respect to Re = 1 and Re = 1 and

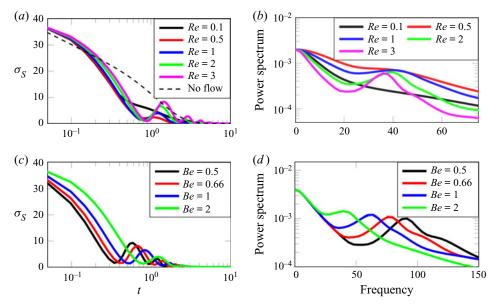


FIGURE 2. Deviation from a sphere σ_S against time t for different Reynolds numbers Re(a,b) and Bending capillary numbers Be(c,d) for the perturbed sphere simulation (a,c) and power spectrum of the normalized deviation from a sphere $\sigma_S/\langle \sigma_S \rangle$ (b,d) with $\langle \sigma_S \rangle$ the time average of σ_S . Pure Helfrich flow is shown for comparison as a dashed line and is indicated as 'no flow'.

Be (Re = 1) is shown in figure 4, again with $h = 4.68 \times 10^{-2}$ and $\tau = 4.9 \times 10^{-3}$. The results are similar to figure 2.

5. Conclusion

With the considered thin film limit, we have provided a new approach to derive the governing equations of fluid deformable surfaces. They consider fluid-like behaviour in the tangential and normal directions beyond the Stokes limit and are supplemented by a Helfrich energy to model solid-like (bending) behaviour in the normal direction. The splitting of the surface velocity into tangential and normal components shows their tight interplay with geometric quantities of the surface. This is known for the rate-of-deformation tensor. However, additional coupling terms are also present in the inertial terms. The considered numerical approach to solve these equations, which combines evolution of geometric quantities with surface finite elements and a general finite element method for tangential tensor-valued surface partial differential equations, is applicable to general surfaces (not restricted to simply-connected surfaces) and shows reasonable convergence properties with respect to mesh size h (second-order) and time step width τ (first-order). The computational examples are chosen to demonstrate the coupling between tangential and normal velocities, where in the presence of curvature any shape change is accompanied by a tangential flow and, vice versa, the surface deforms due to tangential flow. The dynamics of the relaxation strongly depends on the fluid and solid properties. However, the simulations also show that Killing vector fields are only possible as meta-stable states, in situations where the viscous force is balanced by the bending force.

A numerical approach for fluid deformable surfaces

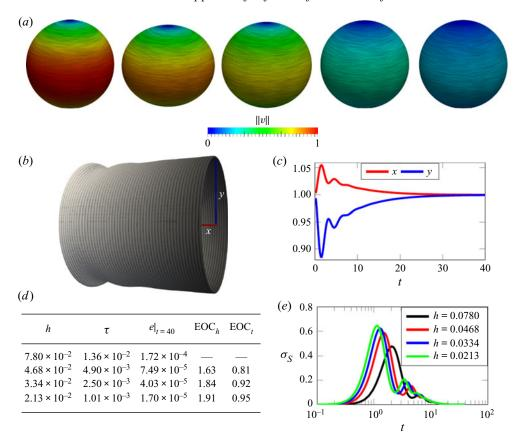


FIGURE 3. (a) Relaxation of Killing vector field for t=0, 1.5, 3.5, 15, 20 (left to right); the tangential flow field is visualized by LIC. (b,c) Contour plot of the sliced geometry in the time interval [0, 10] with ascending grey scale indicating increasing time (b) and plot of the x-/y-coordinate of the geometry against time t(c). (d,e) Experimental order of convergence (EOC) for different mesh sizes h and time step widths τ with a constant ratio h^2/τ and the measure of the error $e := \| \operatorname{div}_S v - \mathcal{VH} \|_2$ (d). Deviation from a sphere σ_S against time t with $\sigma_S := \int_{\mathcal{S}} (\mathcal{H} - \mathcal{H}_S)^2 \, \mathrm{d}\mathcal{S}$ and \mathcal{H}_S the mean curvature of a sphere with equal surface area for different mesh sizes h(e).

The only possible stable stationary state in the considered setting is a sphere with zero velocity.

The computational examples can provide benchmark problems for other numerical approaches, which can be extended to the considered model, e.g. Nitschke *et al.* (2017), Olshanskii *et al.* (2018), Torres-Sanchez, Santos-Olivan & Arroyo (2020), Lederer *et al.* (2019). They also form the basis for more complex models, which include coupling with concentration fields for proteins and dependency of \mathcal{H}_0 on concentration in lipid bilayers, or coupling with liquid crystal theory as in Nitschke *et al.* (2019a) for Erickson-Leslie type models or with Landau-de Gennes theory on surfaces (Nitschke *et al.* 2019b) for Beris-Edwards type models, which also can be extended by active contributions to model, e.g. phenomena as considered in Keber *et al.* (2014). However, any quantitative comparison in these applications will require to also consider the surrounding bulk phases, as, for example, considered in Barrett *et al.* (2015a), Barrett *et al.* (2015b), or at least

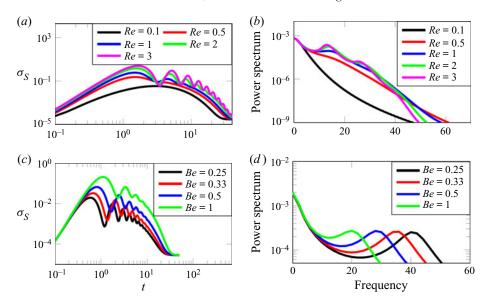


FIGURE 4. Deviation from a sphere σ_S against time t for different Reynolds numbers Re(a,b) and Bending capillary numbers Be(c,d) for the Killing vector field relaxation (a,c) and power spectrum of the normalized deviation from a sphere $\sigma_S/\langle \sigma_S \rangle$ (b,d) with $\langle \sigma_S \rangle$ the time average of σ_S .

a constraint for the enclosed volume. Even if the approach is applicable for general surfaces, it cannot handle topological changes. This would require a reformulation of the equations using an implicit description, e.g. the diffuse interface approach (Rätz & Voigt 2006).

Acknowledgements

A.V. was supported by DFG through FOR3013. We further acknowledge computing resources provided by JSC within HDR06 and ZIH at TU Dresden.

Declaration of interests

The authors report no conflict of interest.

References

ARROYO, M. & DESIMONE, A. 2009 Relaxation dynamics of fluid membranes. *Phys. Rev.* E **79**, 031915. BARRETT, J. W., GARCKE, H. & NÜRNBERG, R. 2015*a* Numerical computations of the dynamics of fluidic membranes and vesicles. *Phys. Rev.* E **92**, 052704.

BARRETT, J. W., GARCKE, H. & NÜRNBERG, R. 2015b Stable numerical approximation of two-phase flow with a Boussinesq–Scriven surface fluid. *Commun. Math. Sci.* 13, 1829–1874.

DZIUK, G. & ELLIOTT, C. M. 2013 Finite element methods for surface PDEs. *Acta Numerica* 22, 289–396. FRIES, T.-P. 2018 Higher-order surface FEM for incompressible Navier–Stokes flows on manifolds. *Intl J. Numer. Meth. Fluids* 88, 55–78.

GROSS, B. & ATZBERGER, P. J. 2018 Hydrodynamic flows on curved surfaces: spectral numerical methods for radial manifold shapes. *J. Comput. Phys.* **371**, 663–689.

A numerical approach for fluid deformable surfaces

- GROSS, S., JANKUHN, T., OLSHANSKII, M. A. & REUSKEN, A. 2018 A trace finite element method for vector-Laplacians on surfaces. *SIAM J. Numer. Anal.* **56**, 2406–2429.
- HANSBO, P., LARSON, M. G. & LARSSON, K. 2020 Analysis of finite element methods for vector Laplacians on surfaces. IMA J. Numer. Anal. 40, 1652–1701.
- HELFRICH, W. 1973 Elastic properties of lipid bilayers theory and possible experiments. *Z. Naturforsch.* **28 c**, 693–703.
- HUISKEN, G. 1984 Flow by mean curvature of convex surfaces into spheres. J. Diff. Geometry 20, 237-266.
- JANKUHN, T., OLSHANSKII, M. A. & REUSKEN, A. 2018 Incompressible fluid problems on embedded surfaces: Modeling and variational formulations. *Interf. Free Bound.* **20**, 353–377.
- KEBER, F. C., LOISEAU, E., SANCHEZ, T., DECAMP, S. J., GIOMI, L., BOWICK, M. J., MARCHETTI, M. C., DOGIC, Z. & BAUSCH, A. R. 2014 Topology and dynamics of active nematic vesicles. *Science* 345, 1135–1139.
- KOBA, H., LIU, C. & GIGA, Y. 2017 Energetic variational approaches for incompressible fluid systems on an evolving surface. *Q. Appl. Maths* **75**, 359–389.
- KOVACS, B., LI, B. & LUBICH, C. 2019 A convergent evolving finite element algorithm for mean curvature flow of closed surfaces. *Numer. Maths* **143**, 797–853.
- LEDERER, P. L., LEHRENFELD, C. & SCHÖBERL, J. 2019 Divergence-free tangential finite element methods for incompressible flows on surfaces. arXiv.1909.06229.
- MIETKE, A., JÜLICHER, F. & SBALZARINI, I. F. 2019 Self-organized shape dynamics of active surfaces. *Proc. Natl Acad. Sci. (USA)* **116**, 29–34.
- MIKULA, K., REMESIKOVA, M., SARKOCI, P. & SEVCOVIC, D. 2014 Manifold evolution with tangential redistribution of points. *SIAM J. Sci. Comp.* **36**, A1384–A1414.
- MIURA, T.-H. 2018 On singular limit equations for incompressible fluids in moving thin domains. *Q. Appl. Maths* **76**, 215–251.
- NESTLER, M., NITSCHKE, I., PRAETORIUS, S. & VOIGT, A. 2018 Orientational order on surfaces: The coupling of topology, geometry, and dynamics. *J. Nonlin. Sci.* **28** (1), 147–191.
- NESTLER, M., NITSCHKE, I. & VOIGT, A. 2019 A finite element approach for vector- and tensor-valued surface PDEs. *J. Comput. Phys.* **389**, 48–61.
- NITSCHKE, I., NESTLER, M., PRAETORIUS, S., LÖWEN, H. & VOIGT, A. 2018 Nematic liquid crystals on curved surfaces a thin film limit. *Proc. R. Soc. Lond.* A **474**, 20170686.
- NITSCHKE, I., PRAETORIUS, S. & VOIGT, A. 2017 Discrete exterior calculus (DEC) for the surface Navier-Stokes equation. In *Transport Processes at Fluidic Interfaces*, pp. 176–196. Birkhäuser.
- NITSCHKE, I., REUTHER, S. & VOIGT, A. 2019a Hydrodynamic interactions in polar liquid crystals on evolving surfaces. *Phys. Rev. Fluids* 4, 044002.
- NITSCHKE, I., REUTHER, S. & VOIGT, A. 2019b Liquid crystals and deformable surfaces. arXiv.1911.11859.
- NITSCHKE, I., VOIGT, A. & WENSCH, J. 2012 A finite element approach to incompressible two-phase flow on manifolds. *J. Fluid Mech.* **708**, 418–438.
- OLSHANSKII, M. A., QUAINI, A., REUSKEN, A. & YUSHUTIN, V. 2018 A finite element method for the surface Stokes problem. *SIAM J. Sci. Comp.* **40**, A2492–A2518.
- RÄTZ, A. & VOIGT, A. 2006 PDE's on surfaces diffuse interface approach. Commun. Math. Sci. 4, 575–590.
- REUSKEN, A. 2020 Stream function formulation of surface stokes equations. *IMA J. Numer. Anal.* 40, 109–139.
- REUTHER, S. 2020 Source-code p. DOI:10.5281/zenodo.3858041.
- REUTHER, S. & VOIGT, A. 2015 The interplay of curvature and vortices in flow on curved surfaces. Multiscale Model. Sim. 13, 632–643.
- REUTHER, S. & VOIGT, A. 2018a Erratum: The interplay of curvature and vortices in flow on curved surfaces. *Multiscale Model. Sim.* 16, 1448–1453.
- REUTHER, S. & VOIGT, A. 2018b Solving the incompressible surface Navier–Stokes equation by surface finite elements. *Phys. Fluids* **30**, 012107.
- SAFFMAN, P. G. & DELBRÜCK, M. 1975 Brownian motion in biological membranes. *Proc. Natl Acad. Sci. USA* **72**, 3111–3113.

S. Reuther, I. Nitschke and A. Voigt

- SAHU, A., OMAR, Y. A. D., SAUER, R. A. & MANDADAPU, K. K. 2020 Arbitrary Lagrangian-Eulerian finite element method for curved and deforming surfaces. I. General theory and application to fluid interfaces. J. Comput. Phys. 407, 109253.
- SALBREUX, G. & JÜLICHER, F. 2017 Mechanics of active surfaces. Phys. Rev. E 96, 032404.
- SCRIVEN, L. E. 1960 Dynamics of a fluid interface equation of motion for Newtonian surface fluids. Chem. Engng Sci. 12 (2), 98–108.
- SMEREKA, P. 2003 Semi-implicit level set methods for curvature and surface diffusion motion. *J. Sci. Comput.* 19, 439–456.
- TORRES-SANCHEZ, A., MILLAN, D. & ARROYO, M. 2019 Modelling fluid deformable surfaces with an emphasis on biological interfaces. *J. Fluid Mech.* 872, 218–271.
- TORRES-SANCHEZ, A., SANTOS-OLIVAN, D. & ARROYO, M. 2020 Approximation of tensor fields on surfaces of arbitrary topology based on local Monge parametrizations. *J. Comput. Phys.* 405, 100168
- VEY, S. & VOIGT, A. 2007 AMDiS: adaptive multidimensional simulations. *Comput. Vis. Sci.* **10** (1), 57–67.
- WITKOWSKI, T., LING, S., PRAETORIUS, S. & VOIGT, A. 2015 Software concepts and numerical algorithms for a scalable adaptive parallel finite element method. *Adv. Comput. Math.* 41 (6), 1145–1177.
- YAVARI, A., OZAKIN, A. & SADIK, S. 2016 Nonlinear elasticity in a deforming ambient space. *J. Nonlinear Sci.* 26, 1651–1692.