

ARTICLE

Twelve Votes for an Exit: Compromise and Responsiveness in the Brexit Process

Marco Giuliani*



Department of Social and Political Sciences, Università degli studi di Milano, Milan, Italy *Corresponding author. Email: marco.giuliani@unimi.it

(Received 4 May 2021; revised 23 October 2021; accepted 29 October 2021; first published online 27 December 2021)

Abstract

Brexit has been at the centre of the last two British elections and the past legislative term. The UK's exit from the European Union was characterized by a series of parliamentary setbacks, with several government defeats, continuous rebellions and cross-party agreements made to secure control of the agenda. In the research reported in this article, we analyse the parliamentary Brexit process through careful examination of the 12 indicative votes held in Westminster in 2019 to find an alternative solution to Theresa May's exit agreement. We map the choices of each MP along two relevant dimensions, connecting them to the socioeconomic structure of their constituencies as well as to the preferences expressed in the 2016 Brexit referendum. Moreover, we associate these parliamentary behaviours - and thus MPs' attitudes towards compromise and responsiveness - to the gains and losses experienced during the subsequent 2019 general election.

Keywords: Brexit; legislative behaviour; electoral behaviour; responsiveness; compromise

The Brexit legislative process generated the most hectic parliamentary phases in the recent history of UK politics. In contrast to its tradition of solidity, the executive suffered several cabinet resignations, was defeated in a series of consecutive divisions, experienced a record number of rebellions among its backbenchers and lost control of the agenda.

Shortly after Prime Minister Theresa May lost the second meaningful vote on her European Union (Withdrawal) Act and was compelled to ask for an extension of the initial deadline of Article 50 of the EU Treaty, she had to give way to the House of Commons in trying to find an alternative solution to the Brexit conundrum. The government lost by a substantial margin a vote on the so-called Letwin amendment, named after a senior Conservative MP, which gave the legislature precedence over the executive in discussing and voting on its own motions regarding Brexit.

This interference was potentially much more invasive than previous instances of parliamentary scrutiny of the withdrawal process (Lynch et al. 2019; Thomson and

® The Author(s), 2021. Published by Cambridge University Press on behalf of Government and Opposition Limited. This is an Open Access article, distributed under the terms of the Creative Commons Attribution licence (https://creativecommons.org/licenses/by/4.0/), which permits unrestricted re-use, distribution, and reproduction in any medium, provided the original work is properly cited.

Yong 2019). The prime minister, on announcing the opposition of her government to the Letwin amendment, said that parliamentary control of House business 'would set an unwelcome precedent, which would overturn the balance between our democratic institutions' (Hansard 2019a: 25 March, col. 24). However, three of her ministers resigned to vote in favour, together with another 27 Conservative backbenchers and a more compact opposition, with only eight Labour MPs supporting May's position. This opened the possibility of holding a series of eight indicative votes on 27 March 2019 in the House of Commons and then another four indicative votes a few days later.¹

These 12 divisions can shed some interesting light on the political dynamics of a traditional Westminster democracy when its cornerstone, the cabinet, loses its grip on the legislature and on the structure of the party government. What guides the choices of the MPs in those circumstances? If their representation duties are no longer filtered by their party membership, how do they fulfil them? How do they 'act for' those who elected them, balancing the diverse roles associated with the possible interpretation of their mandate (Pitkin 1967)?

In answering these questions, this article is structured as follows. First, we illustrate the content of the motions put to a division and describe the results of those votes. Next, we discuss some theoretical assumptions regarding the voting behaviour of MPs in those circumstances, especially considering their responsiveness to their electorates, and derive some testable hypotheses. We then reconstruct the political space that characterized the House of Commons during those 12 indicative votes and test those expectations. In the conclusion, we verify the possible electoral consequences of those behaviours in the subsequent 2019 general election and discuss the prospects for British politics.

Theory: responsive or compromising

Democracies are classed as such because they respond to the preferences of their citizens. Hence, we expect the voting behaviour of MPs in the House of Commons to reflect the preferences of their principals. However, there are two problems with applying that expectation directly to the parliamentary Brexit process. The first has to do with the fact that this type of vote was clearly exceptional in this institutional context, while the second concerns the multiplicity of non-overlapping principals.

Typically, the responsiveness of Westminster democracies depends on the fact that, as a consequence of competition along a single dimension in a two-party system, the position of the cabinet overlaps with that of the median voter (Golder and Lloyd 2014). In this context, and due to the chain of delegation of a well-enforced party government (Strøm 2006), 'most cutting lines will split governing members against opposition members' (Hix and Noury 2015: 252). However, this did not happen during the Brexit process, as testified by the large number of rebels on both sides.²

Over the years, the extent of the integration of the UK within the European Union had been a highly problematic and divisive issue (Hobolt 2016; Thompson 2021). It introduced a second cross-cutting cleavage in British politics that made the entire representation process extremely complicated. Moreover, it was a polarizing issue, making it harder to find a median solution. Finally, the

fact that the government party was split over the EU (Heppell et al. 2017; Lynch and Whitaker 2017) prevented the usual aggregation of preferences in the context of a well-functioning party government.

The second problem has to do with the existence of multiple principals or, from a different perspective, of different styles and foci of representation (Eulau et al. 1959). MPs may interpret their representative role with different degrees of freedom, acting more as delegates or as trustees, and thinking more at a local level or a larger national public. According to Heinz Eulau et al. (1959), 'politicos' are exactly those who seek to reconcile those opposite role orientations, responding to a range of potentially contrasting demands. In a Westminster democracy, this outcome is generally favoured by the typical dynamics of party government that help pragmatically solve the contradiction between local and general interests, between being an ambassador of the constituency and being a representative of the nation (Burke 1999).

Nonetheless, Brexit also put this cornerstone of British politics under pressure, with several MPs from opposite sides of the House confronted by a real dilemma regarding whom they should represent, and how they should interpret that mandate. In announcing his vote against the prime minister's agreement, Sir William Cash ordered the potentially divergent principals by quoting another prime minister: 'As Churchill once said, and as I was reminded at the time of Maastricht by my constituents, we should put our country first, our constituency second, and our party third' (Hansard 2019b: 15 January, col. 1050). Another Conservative MP, Justine Greening, agreed that 'Brexit is not about party politics'; she eventually voted against her frontbenchers but recognized the problems that she faced in representing the preferences of her electorate:

All of us are genuinely asking ourselves how we can represent our communities and do what is in the best interest of this country. ... I represent many Remainers in my constituency who think that if we are still following so many rules, we should be around the table setting them. I also represent the many Brexiteers in my community, and they simply do not believe that this is the Brexit they felt they were voting for. (Hansard 2019b: 15 January, col. 1067)

Labour MPs had similar problems, as acknowledged explicitly by Adrian Baley:

I represent a constituency that voted 70% Brexit, and I am a Remainer. I do not pretend that that is a comfortable position to be in. I voted to trigger article 50 because I felt that I had to honour the referendum result, and I have been lobbied heavily to say that, as a representative, I should do what my constituency wanted. (Hansard 2019b: 15 January, col. 1099)

Resul Umit and Katrin Auel (2020: 2) find confirmation of these contrasting perspectives in their analyses of legislative speeches in the aftermath of the Brexit referendum. They recognize that 'where there is no consensus among their principals over a policy, MPs cannot avoid defying one or more of these principals with their vote in parliament. As a result, they become dissenters by default – irrespective of their own preferences'. As Conservative MP Simon Hoare put it, 'I do not

possess the judgment of Solomon. None of us does. All I can do is assure [my constituents] that I am trying to do my best for them and for our country. I am conscious that in so doing I will not please everyone, but I do not think that that is the purpose of politics' (Hansard 2019b: 15 January, col. 1107).

MPs have their own ideological preferences, which may or may not overlap with those of the party to which they belong (Krehbiel 1993), and the way in which they campaigned for the 2016 referendum can represent a proxy of the preferences guiding their legislative behaviour (Aidt et al. 2021). However, it is unlikely that MPs simply followed their idiosyncratic understanding of the Brexit issue or, better, that their position was not framed by the way in which they perceived their role as parliamentarians (Trumm et al. 2020). There are a set of factors that the literature identifies as capable of framing the way in which an MP understands her or his role as an agent (Blomgren and Rozenberg 2012; Moore 2018). We summarize them in three main categories: political, socioeconomic and institutional factors.

The most evident political factor that affects voting behaviours in a parliamentary democracy is party membership, especially when it is enforced by whipping practices. However, Theresa May's agreement was voted down in the House of Commons three times, despite pressure by the government to support it, and 'Brexit caused a wedge in party politics' (Intal and Yasseri 2021). Indicative votes usually enjoy wider margins of freedom, and the Conservative Party actually did not put forward any directives on these votes, not least because it was also the most divided party in terms of motion proposals. However, opposition parties such as Labour and the Scottish National Party (SNP) whipped on, or more informally supported, some of the motions put to a division. Philip Cowley and Mark Stuart (1997) convincingly demonstrated that party divides matter, even in the case of free votes, and a fortiori, we expect such divides to explain a nonmarginal share of voting behaviour in the discussion of the alternatives to the government's exit agreement.

If, because of the exceptionality of the situation, parties might not represent the primary force shaping parliamentary behaviours, constituencies can be considered the genuine principals. In fact, during the debates on the Brexit agreement, constituencies were invoked by many MPs to justify their voting decisions, despite the contradictory beliefs held by the public on the specific form that the exit should take (Vasilopoulou and Talving 2018). The relationship between a representative and his or her electoral constituency is certainly bidirectional. MPs are chosen because they somehow reflect the preferences of their constituency, and once in office they contribute to shaping those preferences, particularly in regard to individual issues or decisions. This was in fact the case with the Brexit referendum, so MPs often cited their election in a Brexit or Remain district to explain their position during the parliamentary divisions. Indeed, when MPs defy a publicly expressed preference, such as the referendum result, they feel compelled to explain at length the reasons for their lack of compliance (Umit and Auel 2020).

However, many districts were extremely divided at the time of the referendum; approximately one-quarter of the electorate did not turn out to the polls. Demographic change (an important divide in this circumstance) had already shifted the electoral base by the time of the votes three years later, and new information as well as the details of the negotiated exit agreement could have changed

voter opinions (Hobolt et al. 2020). For all these reasons, MPs might still have sought to pursue their constituencies' interests but at the same time felt that the result of the referendum in their district could not be considered a reliable signal in this regard (Auel and Umit 2020).

Such interests are probably shaped by the underlying socioeconomic structure of districts. First, socioeconomic divides typically define the electoral geography of a country, especially in settings characterized by a relatively homogeneous political culture such as the UK. Second, preferences on leaving or remaining in the European Union have been convincingly connected to socioeconomic cleavages (Carreras et al. 2019; Colantone and Stanig 2018; Evans and Menon 2017; Watson 2018). We can thus expect that constituencies' preferences and interests, either as expressed during the referendum or in relation to the deeper structure of the respective constituencies, affected MPs' voting behaviour in some way.

Personal beliefs can enter the equation when representatives feel that they have a clear point to make or a superior collective interest to serve. This condition applies perfectly to the context of the Brexit indicative votes, when the traditional shortcuts of Westminster politics proved unable to force a solution, and when the outcome clearly had to do with contrasting interpretations of the common good of the country. Political autonomy may concern individual characteristics, such as age, education or gender (Heppell et al. 2017), but it most likely reflects some institutionally derived trait, such as parliamentary seniority, margin of election or ministerial career (Aidt et al. 2021; Benedetto and Hix 2007). We expect these factors to have a conditional impact on voting behaviour during the indicative votes.

Eight opportunities, plus another four

Indicative votes are designed to assess whether there is any policy solution that commands a majority in parliament. They mark the failure of the cabinet to provide a viable course of action and constitute a litmus test of the parliament's capacity to reaffirm its centrality. As such, indicative votes are not frequent in a Westminster democracy like the United Kingdom, and they often do not prove particularly effective. Theresa May herself was understandably doubtful in this regard: 'I must confess that I am sceptical about such a process of indicative votes. When we have tried this kind of thing in the past, it has produced contradictory outcomes or no outcome at all' (Hansard 2019a: 25 March, col. 24).

Having obtained control of the agenda, MPs presented to the speaker 16 different motions representing a broad spectrum of alternatives, ranging from an exit without a deal to the revocation of Article 50. Details of these proposals, together with those presented for the second round of indicative votes on 1 April, are presented in Table 1.

Column 1 in Table 1 states the title of the proposal, followed by its first proponent and party group; columns 4 and 5 list the other parties and the total number of MPs who signed the motion; column 6 shows the effective number of parties that tabled the proposal, as a measure of cross-partisanship; finally, columns 7 and 8 give the number of MPs who voted against and in favour if the motion was put to a division.

In selecting the proposals for the debate, Speaker John Bercow balanced both their party origins and the representation of the entire range of opinions. At the

Table 1. Motions Tabled for the First and Second Round of Indicative Votes

Motion	MP	Party	Other parties	N	ENP	Noes	Ayes
A. Constitutional and accountable government	Cash W.	Con		32	1.0		
B. No deal	Baron J.	Con		4	1.0	400	160
C. Unilateral right of exit from backstop	Baron J.	Con		6	1.0		
D. Common market 2.0	Boles N.	Con	Lab – LD	35	2.0	283	188
E. Respect the referendum result	Quince W.	Con	DUP – Lab	94	1.2		
F. Participation in a customs union	Snell G.	Lab		11	1.0		
G. Revocation instead of no deal	MacNeil A.	SNP	Con – Lab – PC	28	2.8		
H. EFTA and EEA	Eustice G.	Con		15	1.0	377	65
I. Consent of devolved institutions	Blackford I.	SNP		34	1.0		
J. Customs union	Clarke K.	Con	Lab	20	1.7	272	264
K. Labour's alternative plan	Corbyn J.	Lab		15	1.0	307	237
L. Revocation to avoid no deal	Cherry J.	SNP	Con – Lab – LD – PC	38	3.7	293	184
M. Confirmatory public vote	Beckett M.	Lab	Con – Green – LD – PC – SNP	118	1.7	295	268
N. Malthouse compromise plan A	Morgan N.	Con	DUP – Lab	11	1.5		
O. Contingent preferential arrangements	Fysh M.	Con		18	1.0	422	139
P. Contingent reciprocal arrangements	Fysh M.	Con		20	1.0		
A2. Unilateral right of exit from backstop	Baron J.	Con		16	1.0		
B2. No deal in the absence of a withdrawal agreement	Baron J.	Con		10	1.0		
C2. Customs Union	Clarke K.	Con	Lab – LD	43	1.5	276	273
D2. Common Market 2.0	Boles N.	Con	Lab – LD – PC – SNP	38	2.3	282	261

Table 1. (Continued.)

Motion	MP	Party	Other parties	N	ENP	Noes	Ayes
E2. Confirmatory public vote	Kyle P.	Lab	Con - Green - LD - PC - SNP	103	1.7	292	280
F2. Public vote to prevent no deal	Jones G.	Lab	Con	2	2.0		
G2. Parliamentary Supremacy	Cherry J.	SNP	Con – Green – Lab – LD – PC	68	2.8	292	191
H. EFTA and EEA	Eustice G.	Con		16	1.0		

Note: Bold indicates motions that were put to a division. Con = Conservative Party; Lab = Labour Party; LD = Liberal Democrats; SNP = Scottish National Party; PC = Plaid Cymru; DUP = Democratic Unionist Party.

same time, since the only chance of reaching a majority in support of any solution was to gain bipartisan support, Bercow implicitly privileged motions that had been signed by MPs belonging to different parties. The mean effective number of signatory parties is 1.6 for the eight selected motions, with an average of 33 MPs who signed them, compared to just 1.3 signatories with an average of 20 advocates for the eight non-selected alternatives. The choice was even more evident in the second round of indicative votes, when all four of the selected proposals had signatories belonging to between three and six different parties, while the four that were discarded were mostly single-party motions.

Oliver Letwin anticipated the need for cross-partisanship in the debate during which the legislature managed to modify the cabinet's business motion, noting that 'one thing we will all have to do is seek compromise. We almost know that if we all vote for our first preference, we will never get to a majority solution' (Hansard 2019a: 25 March, col. 82). His suggestion was not entirely disregarded by his colleagues. Almost three-quarters of the House voted for at least two different alternatives, with more than 28% voting for four or more proposals and a record case of one MP supporting all the solutions apart from the no-deal exit and the minimalist preferential agreements option. However, this effort was not enough. All eight motions were voted down in the House of Commons on 27 April, indirectly confirming the scepticism of the prime minister. Limited crossparty trust was the first cause of this failure, as shown by the data reported in Table A.1 in the Online Appendix.

As the speaker said, it was 'not utterly astonish[ing] that after one day's debate, no agreement [was] reached' (Hansard 2019a: 27 March, col. 462). The procedure adopted in fact favoured tactical voting, especially among those who backed a soft solution to the issue. Some MPs preferred not to support proposals that they probably considered better than a hard Brexit or May's deal, to increase the probability of a better relative positioning of their preferred option. This was anticipated by the father of the House, Kenneth Clarke, who suggested before the first round of indicative votes that 'the single transferable vote is the best way to steer people to one conclusion. It will force compromise, except from those who will vote only for their first preference' (Hansard 2019a: 27 March, col. 83). MP Margaret Beckett, who herself advanced one of the most supported motions, hoped to have an ordinal ballot at least in the second round, expecting that 'we would first let 1,000 flowers bloom and see where we went ... and that then we would seek to proceed to see whether ranking things in an order of importance made a difference' (Hansard 2019a: 27 March, col. 462).

However, this outcome did not materialize, and parallel independent votes prevented parliament from obtaining anything different from the results of the first round of indicative votes also in the second round. The cross-party proposal of a confirmatory referendum obtained the highest amount of support, but it was the motion of the father of the House in favour of a customs union that came closest to success, falling short of a majority by just three votes. Clarke bitterly commented,

I have got a damn sight nearer to a majority in this House than anybody else has so far Three votes is quite near. We cannot go on with everybody voting against every proposition. The difficulty is that there are people who want a

people's vote who would not vote for my motion because they thought they were going to get a people's vote. There were people – the Scottish nationalists – who wanted common market 2.0, so would not vote for my motion. All of them had nothing against mine. If they continue to carry on like that, they will fail We would lose more than we would gain. Those Members should accept that they do not have a majority yet for the people's vote and vote for something that they have no objection to as a fall-back position. That is politics. (Hansard 2019a: 27 March, col. 881)

Clarke addressed his criticisms mostly to the opposite side of the House, while Conservative Nick Boles, the proponent of the common market 2.0 motion, pointed the finger at his fellow party colleagues, eventually opting to resign from the Conservative parliamentary party: 'I have given everything to an attempt to find a compromise that can take this country out of the European Union while maintaining our economic strength and our political cohesion. I accept that I have failed. I have failed chiefly because my party refuses to compromise. I regret, therefore, to announce that I can no longer sit for this party' (Hansard 2019a: 27 March, col. 880).

The map of parliamentary behaviour

The primary data that we used to identify patterns of parliamentary voting behaviours were the division records for the 12 indicative votes collected online for each MP in the House of Commons Hansard.³ An aye was coded with '1', a no with '-1' and abstentions or absences with 0. Assigning a nil to the last option is common practice in the literature on parliamentary voting whenever abstention is a feasible and meaningful alternative. This was certainly the case with the indicative votes that we analysed, keeping in mind that even ministers took part in the divisions.⁴

Since we wanted to explore different voting patterns, instead of the reaction to any single exit option, we proceeded by identifying the latent dimensions framing the behaviour of MPs in the 12 divisions. Given the restricted and implicitly ordinal nature of our data, we ran a factor analysis based on a polychoric correlation matrix. Retaining the factors with eigenvalues larger than 1, we were left with just two dimensions explaining more than 90% of the variation in voting behaviour. We plotted the respective factor scores of each MP on the map reported in Figure 1, where different markers are used to identify party membership.⁵

The political space of a Westminster democracy should be characterized by a single government-opposition divide (Hix and Noury 2015). The fact that we needed two dimensions to characterize the behaviour of MPs already shows how Brexit – and more generally all issues connected to the European Union (Wheatley 2019) – involved a more complex and variegated environment. We further discuss the possible reading of MPs' behaviour as the effect of a single curvilinear space, together with its consequences for our overall interpretation, in the Online Appendix. More importantly, several MPs on both sides joined the opposite party or, rather, decided to compromise and voted in favour of more than one proposal, so that there was a visible blurring of the party line, and cross-cluster

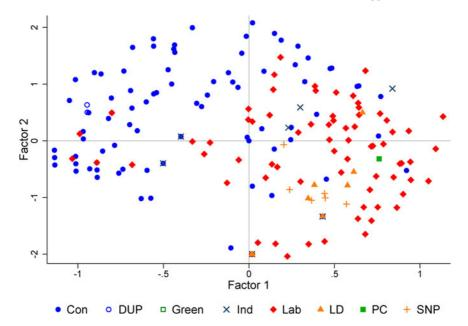


Figure 1. Map of MPs on the Indicative Votes

interaction was obvious and apparent (Intal and Yasseri 2021). From a different perspective, although some parties also whipped their MPs on selected indicative votes, there was no homogeneous party behaviour, with unusually low indices of agreement.⁶

As with any spatial representation of voting behaviours, the plotted coordinates are open to interpretation. The first dimension, on the x-axis in the map, reflects the different exit preferences and explains more than 78% of MP behaviour. On the left-hand side of the continuum are supporters of a hard Brexit, while on the right-hand side are those who preferred to reconsider the original choice with a second referendum or accept a softer departure. This first factor is also systematically associated with the number of ayes in the 12 votes (see Online Appendix), implicitly suggesting a more favourable disposition towards compromise.

The chart visually confirms what the agreement indices already suggested – that is, that this dimension does not capture the typical government–opposition divide. Despite the Labour Party whipping for some of the softer options, some of its MPs appear on the left part of the map, while a substantial portion of Conservative MPs are on the opposite side. This interpretation is further confirmed in the Online Appendix by Figure A.5, which shows how this dimension is also partially correlated with the degree of flexibility exhibited during the divisions. The left side of the same map is in fact occupied by those who rigidly voted against all options or exclusively for their absolute first preference, while the right side is occupied by those who chose to compromise – that is, who voted in favour of a larger set of alternatives.

The interpretation of the second dimension, explaining an additional 13% of voting behaviour, is less straightforward. After a first exploration, we found that

larger values of this second factor were also systematically associated with the support of Theresa May's exit agreement, with MPs characterized by different attitudes to the EU yet backing the prime minister's willingness to deliver Brexit. Among them, for example, were the Conservative members Nick Boles and George Eustice, both also advocates of alternative projects voted in the indicative divisions, the Labour MP Ian Austin and the independent representative (originally Liberal-Democrat) Stephen Lloyd. As in the case of the previous dimension, this divide does not perfectly respect the government-opposition cleavage, although meaningful votes were most divisive for the Conservative Party.

Thus, in regard to the positions on the map, starting from the bottom-left part of the plot and moving clockwise, we encounter the following:

- Tory MPs close to the European Research Group, headed by Jacob Rees-Mogg, together with most Democratic Unionist Party (DUP) members and some Labour Brexiteers like Graham Stringer and Kate Hoey, all opposing May's agreement as well as any soft exit option or possibility of a second referendum;
- Eurosceptics preferring (or accepting) a no-deal, and yet not opposing, if not
 explicitly supporting, the prime minister's plan to deliver Brexit: among them,
 several government members and opposition MPs such as John Mann and
 Kevin Barron, who, like the colleagues of the previous group, rebelled twice
 against the party whip on a confirmatory public vote;
- Conservative and Labour Party supporters of Theresa May's agreement such as Conservative Oliver Letwin and Labour Ian Austin who, for different reasons, disregarded their respective parties' instructions and ended the legislative term as independent MPs;
- Negotiating MPs such as the father of the House, Kenneth Clark, who voted
 in favour of seven of the motions put forward in the 12 indicative votes and
 loyally supported the government's agreement but later had the whip
 removed by Boris Johnson; Labour MPs who opposed Theresa May and
 were open to a wide range of solutions, including soft exit options like common market 2.0 and more radical ones like the whipped confirmative second
 referendum;
- The majority of SNP MPs, together with some Liberal Democrats, who voted down Theresa May and supported only a more limited range of alternatives to her agreement;
- Conservative Remainers such as Heidi Allen and Anna Soubry, who left their
 party to first join the Independent group and then founded the new Change
 UK parliamentary group.

Covariates and expectations

As stated in the theoretical section, we expected to find some systematic pattern associated with the location of each MP along the two dimensions of the map. If the traditional government–opposition divide cannot explain those placements exhaustively, it does not mean that parties are irrelevant. Partisanship was a necessary control variable precisely because we also expected something else to contribute to MP behaviour.

To check for the influence of the socioeconomic structure of the constituency, we referred to 2011 census data. The fact that our source of information dated back to five years before the Brexit referendum and eight years before the divisions that we examined was a great advantage. On the one hand, statistically speaking, these data helped avoid any risk of backward causation. On the other hand, more substantially, they made us less susceptible to short-term explanations and allowed us to establish a link with the representation of long-lasting features of MPs' electoral districts.

We retrieved data connected to the typical political geography of the United Kingdom, considering issues – such as national identity, migration and so-called 'left behind' groups – that have been widely regarded as associated with Brexit and electoral behaviour (Boyle et al. 2018; Johnston et al. 2018). We considered demographic characteristics such as the population density, urban structure and age profile of the district, focusing on the share of people aged between 15 and 24; identity-connected characteristics such as being born in the UK or declaring oneself to be Christian; economic characteristics such as the share of people working in the manufacturing sector, holding a routine occupation or living in a deprived household; and educational characteristics such as the share of people with a university degree.

Our expectation was that even after we controlled for partisanship, these variables would affect MP behaviour. More specifically, we expected MPs elected in urban, younger, less deprived and comparatively more educated districts to ask for a confirmatory referendum or opt for softer exit options – those represented in the right-hand part of the graph with positive scores on the first dimension. Conversely, we expected MPs elected in less cosmopolitan districts, with higher shares of voters holding manufacturing and routine occupations, with larger Christian population shares, to advocate in favour of a harder Brexit. It was less clear whether to expect any relationship with support for Theresa May's agreement, our second dimension, and we left the issue for empirical investigation.

Alternatively, the most evident expression of the specific preferences of a constituency, often mentioned in parliamentary speeches, is the district result of the Brexit referendum. Chris Hanretty (2017) estimated the share of voters who opted for Leave in England, Scotland and Wales, remedying the fact that local counting areas did not correspond to the electoral districts. We complemented these data with the results for Northern Ireland, which are directly available at the constituency level. Our expectation was obviously that the larger the share of Leavers, the more likely an MP is to be placed on the left-hand side of the map. A slightly less precise and less demanding index is to consider simply whether the Leave option prevailed in the constituency, thus reducing the original share of voters to a much simpler dummy variable.

Once again, our expectations about the relationship with the second dimension were uncertain. On the one hand, May's agreement could have been seen as the most feasible way to deliver Brexit – that is, to fulfil the expectations of constituencies that voted to leave. On the other hand, May's solution could have been seen as insufficient or the prime minister herself not entirely capable of delivering Brexit, especially if we consider her defeat in the 2017 general election. Again, we leave the relationship between the vertical location on the map and the preferences in the referendum to the empirical exploration.

Two conditional factors could partially mitigate the relationship posited above. The first has to do with the electoral confidence of representatives. The wider their electoral winning margins, the more they could diverge from the specific preferences of their principals on the Brexit issue. The second factor is related to MP seniority. Senior representatives are no less tied to their constituencies, but their authority and long-lasting relationship with the electorate could grant them a greater degree of freedom (Aidt et al. 2021), so that we might expect them to have positions both more extreme and more moderate than those predicted by their constituencies.

Results and some further consequences

In Figure 2, we report the standardized coefficients and 95% confidence intervals for the aforementioned series of regression models, all having the party membership of each MP as a control variable and robust standard errors. On the left-hand side, we evaluate the determinants of the scores on the first dimension of the previous map, while on the right-hand side we compare the corresponding values for the second dimension.

Interestingly, regressing the two dimensions on the same set of covariates produces perfectly symmetrical signs in the coefficients, though those in the left-hand panel have much smaller confidence intervals that reflect more robust evidence and a much larger explained variance (on average 72%, compared to only 10% for the models on the second dimension).

Our data confirmed the contrast between younger, educated and relatively more affluent constituencies, and – to use the now popular image – left-behind and more traditional districts shaken by globalization on the other (Colantone and Stanig 2018). These results corroborate the expectations we had regarding the MPs' position on the first dimension, as well as the significance of the integration–demarcation conflict structure, with its twofold economic and cultural logic (Grande and Kriesi 2012). At the same time, they suggest that the socioeconomic structure of the district seems to be associated, though less robustly, also with MPs' attitudes to the prime minister's effort to deliver Brexit.

Highly significant is also the more proximate effect of the referendum results on MP behaviour. Interestingly, it is not just the black-and-white impact of a Leave or Remain result that matters; it is also the degree of the respective victories that has a proportionate influence on the more or less radical positions advocated by constituencies' representatives, and on the support given to the original exit agreement in the three meaningful votes.

Focusing solely on the models with larger explanatory potential and robust evidence – those regarding the first dimension – we evaluated the confounding effect of parliamentary seniority and electoral uncertainty in two different ways: by conducting a heteroskedastic regression, with the variation around the mean modelled by the year of an MP's first election and the electoral margin, and by interacting the two factors with the share of Leave voters. We report the full results in the Online Appendix, although what we found confirms that senior representatives enjoy greater behavioural freedom, acting more as trustees than as delegates. Furthermore, the influence of the constituents' Brexit preferences decreases, and eventually stops being relevant, the larger an MP's electoral margin against the closest contender in the preceding 2017 election (see

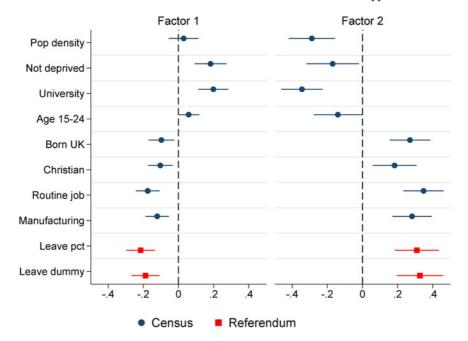


Figure 2. Regression Coefficients of Census and Referendum Data with 95% Confidence Intervals

Figure 3). The likelihood of a re-election is confirmed to be another factor favouring free agency.

To come full circle, we needed to complete the final step of our analysis. Since the 2019 general election was called because of the Brexit saga, and de facto closed it, what were its consequences for the positions advocated during the 12 divisions under consideration (Axe-Browne and Hansen 2021)? The election was an undisputed success for Boris Johnson's strategy and a landslide victory for the Conservative Party, with 'Brexit fundamentally reshap[ing] the nature of electoral competition' (Prosser 2021: 10). It also demonstrated the diverse capacities of the two major parties to adapt to the changing post-referendum political environment (Hayton 2021). Our data enabled us to take a closer look at this issue from the perspective of the relationship between each representative and his or her constituency.

Since we confirmed that the behaviour of MPs was systematically linked to the exit preferences of their constituencies, were there any consequences for having somehow betrayed them or for having taken a more compromising attitude during the indicative votes? While the former question can also be answered simultaneously for all legislators, testing the hypothetical impact of non-responsiveness on support for the 2017 district incumbent, the effect of compromising behaviour needs to be checked separately for each party. Because only two parliamentary groups satisfied the minimum number of observations required for a statistical analysis, we restricted this latter investigation to the two major parties.

Compromise was effectively captured by the first dimension of the map of MPs' behaviour, whereas we measured the lack of responsiveness by taking advantage of

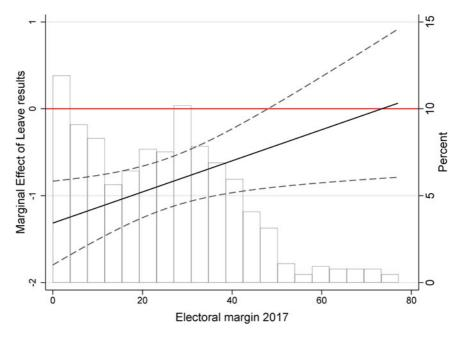


Figure 3. Marginal Impact of the Share of Leave Votes on MPs' Scores on the First Dimension at Different Degree of Electoral Certainty (Winning Margin in 2017), with 95% Confidence Intervals

the residuals of the regression model plotted in Figure 3. The larger the residuals – that is, the less our main covariates (including partisanship and referendum results) are able to explain the representative behaviour – the more the constituency's preferences were somehow 'betrayed'. We then regressed the 2019 district results of the incumbents on our measures of responsiveness and compromise using a set of control variables: the estimated proportion of Leave votes, to keep the original exit preferences of each constituency constant; the electoral margin in the previous election, to capture any strategic incentives for MPs in districts with slim majorities; and the change in turnout at the district level, to evaluate the potentially mobilizing/demobilizing effect on the electorate of the lack of responsiveness or willingness to compromise displayed by MP behaviour (Cutts et al. 2020).

According to Model 1 presented in Table 2, a lack of responsiveness on Brexit was systematically sanctioned among all MPs in the 2019 general election. A set of post-estimation diagnostics confirm the absence of omitted variables and the correctness of the model specification. The effect is confirmed also in Models 2 and 3, limiting the analyses to the subsets of Conservative and Labour groups, with the cost of non-responsiveness being larger for the latter. The negative effect of the 'betrayal' was counterbalanced by the Leave preferences in the Conservative districts, while it was reinforced by that same factor in Labour constituencies. Interestingly, all other things being equal, increasing turnout depressed support for the incumbent party in Conservative districts while boosting it in Labour districts, whereas electoral uncertainty played a role only in the former ones.

	(1)	(2)	(3)	(4)	(5)
	Delta party votes	Delta Conservative votes	Delta Labour votes	Delta Conservative votes	Delta Labour votes
Non-responsiveness	-4.78*** (0.93)	-1.37*** (0.36)	-1.98** (0.99)		
First dimension				-0.38* (0.23)	2.08*** (0.70)
Leave vote	-3.24 (2.62)	42.68*** (1.85)	-24.93*** (2.47)	43.69*** (1.83)	-23.33*** (2.54)
Margin 2017	-0.03** (0.01)	-0.13*** (0.01)	-0.02 (0.02)	-0.14*** (0.01)	-0.02 (0.02)
Change turnout	-0.04 (0.22)	-0.23** (0.10)	0.25** (0.10)	-0.21** (0.10)	0.25** (0.10)
Constant	6.26*** (1.54)	-18.03*** (1.05)	5.48*** (1.48)	-19.34*** (0.97)	2.71 (1.72)
Party-fixed effects	✓				
R ²	0.62	0.81	0.43	0.81	0.44
Observations	634	316	254	316	254

Table 2. The Electoral Costs of Non-Responsiveness and Compromise

Notes: Robust standard errors in parentheses; *** p < 0.01, ** p < 0.05, * p < 0.1.

Regarding the cost of compromise, Models 4 and 5, the party differences are also striking. For a Labour MP, to embrace several alternatives was coherent with the party line, even though not all of the options were whipped by party leader Jeremy Corbyn, so that voting in favour of multiple exit options was eventually positively welcomed by the respective constituencies. With a weaker statistical significance, the opposite occurred for Conservative MPs, for whom supporting multiple options proved electorally detrimental (Alexandre-Collier 2020). 12

Conclusion

The Brexit parliamentary process, with its government defeats, backbencher rebellions and cross-party bargaining, has been rather unusual for a Westminster democracy. Even in that extraordinary period, MPs did not act randomly on the basis of some inexplicit personal belief. They interpreted their role as representatives reflecting the structural features of the district in which they were elected, and the more proximate preferences expressed by their constituencies during the Brexit referendum.

Recalling the categories proposed by Eulau et al. (1959), many MPs acted as 'politicos', behaving as local delegates when their choices reflected the results of the referendum, but also as local trustees when they further interpreted what should be in the interest of their constituents. Some senior representatives, or MPs elected in safe districts, allowed themselves to shift the focus of their representative role towards a larger public, choosing to distance themselves from the pressures and needs expressed

by their electoral districts, in the name of some superior interest of the country. We further demonstrated how the positions that MPs advocated were later connected to their electoral performance in the 2019 general election with, *ceteris paribus*, less responsive legislators on the crucial Brexit issue being punished in the ballot.

The fact that political divides did not follow the usual government-opposition pattern throughout these events was certainly not indicative of a weakness in the British political system. In fact, the good news is that the legislators mostly remained responsive to their constituencies, even when they decided not to follow the party whip and compromised with MPs from the other side of the House. On average, they remained faithful to their main electoral principals, trying to accommodate their preferences within a party government framework, something that confirms previous findings by Hanretty et al. (2017).

The fact that MPs refrained from following the norms of the usual adversarial disciplined politics does not entail that they massively adopted the more cooperative style that has sometimes been invoked as a solution to the Brexit stalemate. The failure of the 12 indicative votes clearly indicates a lack of familiarity with those cooperative dynamics, starting from the choice of voting procedures. It is probably fair to say that if the parties had more experience with consensual practices – that is, if they had been more used to compromising to avoid the worst outcomes – the story might have had a different outcome.

There is no obvious counterfactual, and it is still unclear if this unusual period will have political aftershocks or if Johnson's landslide victory will complete the restoration of more traditional Westminster dynamics (Baldini et al. 2021; Giuliani 2021). The swift parliamentary approval of the exit agreement immediately at the beginning of the new legislative term seems consistent with the second hypothesis, and yet the fact that MPs' behaviour can be explained by structural features of their constituencies measured almost a decade earlier suggests a more cautious position may be warranted. Indeed, we agree with those who see Brexit not as a hiccup in the normal dynamics of a majoritarian democracy, but as 'the expression of conflicts which have been building in the electorate for decades' (Sobolewska and Ford 2020: 1), and the choices of the representatives during the indicative votes reconnect them better to those deeper multifaceted issues revealed by the exit process.

If this interpretation is correct, a more cooperative approach may even be useful for a resolute prime minister like Boris Johnson, and for British politics at large (Richardson 2018). In fact, the head of government did not unilaterally cut the Gordian knot of the deal between the United Kingdom and its former EU counterparts in December 2020, as he did internally one year previously by calling a snap election. The agreement required some give and take and a compromising attitude: the same kind of attitude that, since then, has been required for its implementation, whether it be on fishery issues, diplomatic representation, vaccine export or the revision of the Northern Ireland protocol. Moreover, the constitutional tensions exposed during the process have not been cancelled by the 2019 election results (Blick and Salter 2021); in this regard too a less assertive and adversarial policymaking style could help.

Acknowledgements. I would like to thank the editors and the three referees of the journal for their useful and accurate comments. I presented a first analysis of Brexit divisions in the 2019 annual conference of the Italian Political Science Association, and the suggestions received on that occasion helped me to better reframe my argument.

Notes

- 1 Indicative votes are votes on non-binding resolutions that can be proposed by MPs or the government to ascertain the preferences of the parliament on certain issues. Apart from Brexit, they have been also notoriously used in Westminster to test alternative reform hypotheses of the House of Lords in 2003 and 2007 (McLean et al. 2003).
- 2 Hix and Noury (2015) recognize that 'non-whipped' votes could be the exception to this rule. In fact, while the government whipped against the Letwin amendment, which allowed the indicative votes, it did not on the divisions themselves, although they were clearly alternatives to the original exit agreement proposed by the prime minister. However, Giuliani (2021) shows that the European issue has systematically favoured the emergence of revolts in Westminster, even after controlling for free votes.
- 3 Adding the three meaningful votes, or even all 84 divisions held on Brexit-related issues during the year 2019 (under Theresa May and Boris Johnson as prime ministers) would not produce a substantially different map of parliamentary behaviours, with two main dimensions explaining most of the variation. The list with all the divisions and the corresponding map are reported in the Online Appendix. The data set used for all analyses can be retrieved at https://doi.org/10.7910/DVN/B1PD6X.
- 4 It should be further remembered that MPs voted using a single ballot paper on which all options were listed, so that abstaining on some of the alternatives was a deliberate choice. Whether that choice signalled indifference towards the alternative or was the result of tactical considerations does not affect our analysis of the political space.
- 5 In the Online Appendix we include multiple different versions of the same map for descriptive purposes.
- 6 The index of agreement measures the degree of voting cohesion among the members of a parliamentary group and ranges from 0 to 1. It takes into account not only the ayes and noes, like the Rice index, but also the decision not to vote. The formula of the index, together with its application to the indicative votes, is reported in Table A.2 in the Online Appendix.
- 7 Cabinet members were requested to abstain on indicative votes. For this reason, and differently from other government ministers, their position overlaps entirely with that of Prime Minister Theresa May, perfectly at the centre of the plot.
- 8 The fact that cabinet members are located in the midpoint of the graph only reinforces that interpretation, since their position should have moderated the discovered association, which is robust also to the control of party-fixed effects.
- **9** Census data at the constituency level were retrieved from Pippa Norris's website at www.pippanorris.com/data. Because of some discrepancies among the questions asked in England, Wales, Scotland and Northern Ireland, and in spite of our effort to complement and reconstruct comparable data, the number of observations may vary across variables.
- 10 For ease of representation we have standardized the coefficients following Gelman (2008). Due to the overlap of their explanatory potential, we have not run a fully saturated model to avoid biased results.
- 11 Partisanship and referendum results may be also considered to embody the tension between a representative and a direct model of democracy.
- 12 Some Conservatives, like Oliver Letwin and Kenneth Clarke, who were expelled from the parliamentary group in September 2019 for having favoured a bill preventing a no-deal exit, and Heidi Allen, who crossed the floor even before those events, decided not to stand in the 2019 election. In the Online Appendix we show that, on average, their substitutes, presumably more intransigent and loyal to Boris Johnson than their predecessors, suffered more severe vote drains than in similarly compromising Conservative-led districts.

References

Aidt T et al. (2021) The Meaningful Votes: Voting on Brexit in the British House of Commons. Public Choice 186(3-4), 587-617. https://doi.org/10.1007/s11127-019-00762-9.

- Alexandre-Collier A (2020) From Rebellion to Extinction: Where Have All the Tory Remainer MPs Gone? Political Quarterly 91(1), 24–30. https://doi.org/10.1111/1467-923X.12824.
- Auel K and Umit R (2020) Who's the Boss? An Analysis of the Vote on the 'European Union (Notice of Withdrawal) Bill' in the House of Commons. *Journal of Contemporary European Studies*, published early online, September. https://doi.org/10.1080/14782804.2020.1815679.
- Axe-Browne A and Hansen ME (2021) Still Dividing the Electorate? Brexit and Voter Evaluation of Candidates. *Journal of Elections, Public Opinion and Parties* 31(2), 220–242. https://doi.org/10.1080/17457289.2019.1711097.
- Baldini G et al. (2021) Back to the Westminster Model? The Brexit Process and the UK Political System. International Political Science Review, published early online, January. https://doi.org/10.1177/0192512120967375.
- Benedetto G and Hix S (2007) The Rejected, the Ejected, and the Dejected: Explaining Government Rebels in the 2001–2005 British House of Commons. *Comparative Political Studies* **40**(7), 755–781. https://doi.org/10.1177/0010414006299095.
- Blick A and Salter B (2021) Divided Culture and Constitutional Tensions: Brexit and the Collision of Direct and Representative Democracy. Parliamentary Affairs 74(3), 617–638. https://doi.org/10.1093/pa/gsz049.
- Blomgren M and Rozenberg O (eds) (2012) Parliamentary Roles in Modern Legislatures. London: Routledge. Boyle M et al. (2018) Introducing 'Brexit Geographies': Five Provocations. Space and Polity 22(2), 97–110. https://doi.org/10.1080/13562576.2018.1552750.
- Burke E (1999) Select Works of Edmund Burke: Vol. 4 [1774]. Indianapolis: Liberty Fund.
- Carreras M et al. (2019) Long-Term Economic Distress, Cultural Backlash, and Support for Brexit. Comparative Political Studies 52(9), 1396–1424. https://doi.org/10.1177/0010414019830714.
- Colantone I and Stanig P (2018) Global Competition and Brexit. American Political Science Review 112(2), 201–218. https://doi.org/10.1017/S0003055417000685.
- Cowley P and Stuart M (1997) Sodomy, Slaughter, Sunday Shopping and Seatbelts: Free Votes in the House of Commons, 1979 to 1996. Party Politics 3(1), 119–130. https://doi.org/10.1177% 2F1354068897003001006.
- Cutts D et al. (2020) Brexit, the 2019 General Election and the Realignment of British Politics. Political Quarterly 91(1), 8–23. https://doi.org/10.1111/1467-923X.12815.
- Eulau H et al. (1959) The Role of the Representative: Some Empirical Observations on the Theory of Edmund Burke. *American Political Science Review* 53(3), 742–756. https://doi.org/10.2307/1951941.
- Evans G and Menon A (2017) Brexit and British Politics. Cambridge: Polity Press.
- Gelman A (2008) Scaling Regression Inputs by Dividing by Two Standard Deviations. Statistics in Medicine 27(15), 2865–2873. https://doi.org/10.1002/sim.3107.
- Giuliani M (2021) Westminster as Usual? Three Interpretations for the UK Democracy. Government and Opposition: An International Journal of Comparative Politics, published early online, June. https://doi. org/10.1017/gov.2021.20.
- Golder M and Lloyd G (2014) Re-evaluating the Relationship between Electoral Rules and Ideological Congruence. European Journal of Political Research 53(1), 200–212. https://doi.org/10.1111/1475-6765.12031.
- Grande E and Kriesi H (2012) The Transformative Power of Globalization and the Structure of Political Conflict in Western Europe. In Kriesi H et al. (eds), Political Conflict in Western Europe. Cambridge: Cambridge University Press, pp. 3–35.
- Hanretty C (2017) Areal Interpolation and the UK's Referendum on EU Membership. Journal of Elections, Public Opinion and Parties 27(4), 466–483. https://doi.org/10.1080/17457289.2017.1287081.
- Hanretty C et al. (2017) Dyadic Representation in a Westminster System. Legislative Studies Quarterly 42(2), 235–267. https://doi.org/10.1111/lsq.12148.
- Hansard (2019a) Parliamentary Debates. HC Deb, vol. 657, 25 March-6 April. www.parliament.uk/globalassets/documents/publications-records/house-of-commons-publications/bv_commons_vol_657.pdf.
- Hansard (2019b) Parliamentary Debates. HC Deb, vol. 652, 7–19 January. www.parliament.uk/globalas-sets/documents/publications-records/house-of-commons-publications/bv_commons_vol_652.pdf.
- Hayton R (2021) Brexit and Party Change: The Conservatives and Labour at Westminster. *International Political Science Review*, published early online, April. https://doi.org/10.1177/01925121211003787.
- Heppell T et al. (2017) The United Kingdom Referendum on European Union Membership: The Voting of Conservative Parliamentarians. Journal of Common Market Studies 55(4), 762–778. https://doi.org/10. 1111/jcms.12529.

- Hix S and Noury A (2015) Government–Opposition or Left–Right? The Institutional Determinants of Voting in Legislatures. *Political Science Research and Methods* 4(2), 249–273. https://doi.org/10.1017/psrm.2015.9.
- Hobolt SB (2016) The Brexit Vote: A Divided Nation, a Divided Continent. Journal of European Public Policy 23(9), 1259–1277. https://doi.org/10.1080/13501763.2016.1225785.
- Hobolt SB et al. (2020) Policy Preferences and Policy Legitimacy After Referendums: Evidence from the Brexit Negotiations. *Political Behavior*, published early online, August. https://doi.org/10.1007/s11109-020-09639-w.
- Intal C and Yasseri T (2021) Dissent and Rebellion in the House of Commons: A Social Network Analysis of Brexit-Related Divisions in the 57th Parliament. Applied Network Science 6(36), 1–12. https://doi.org/10.1007/s41109-021-00379-2.
- Johnston R et al. (2018) Geographies of Brexit and Its Aftermath: Voting in England at the 2016 Referendum and the 2017 General Election. Space and Polity 22(2), 162–187. https://doi.org/10.1080/ 13562576.2018.1486349.
- Krehbiel K (1993) Where's the Party? British Journal of Political Science 23(2), 235–266. https://doi.org/10.1017/S0007123400009741.
- Lynch P and Whitaker R (2017) All Brexiteers Now? Brexit, the Conservatives and Party Change. British Politics 13(1), 31–47. https://doi.org/10.1057/s41293-017-0064-6.
- **Lynch P et al.** (2019) Brexit and the UK Parliament: Challenges and Opportunities. In Christiansen T and Fromage D (eds), *Brexit and Democracy: The Role of Parliaments in the UK and the European Union*. Basingstoke: Palgrave, pp. 51–79.
- McLean I et al. (2003) None of the Above: The UK House of Commons Votes on Reforming the House of Lords, February 2003. *Political Quarterly* 74(3), 298–310. https://doi.org/10.1111/1467-923X.00539.
- Moore L (2018) Policy, Office and Votes: Conservative MPs and the Brexit Referendum. *Parliamentary Affairs* 71(1), 1–27. https://doi.org/10.1093/pa/gsx010.
- Pitkin HF (1967) The Concept of Representation. Berkeley: University of California Press.
- Prosser C (2021) The End of the EU Affair: The UK General Election of 2019. West European Politics 44(2), 450–461. https://doi.org/10.1080/01402382.2020.1773640.
- Richardson J (2018) British Policy-Making and the Need for a Post-Brexit Policy Style. London: Palgrave. Sobolewska M and Ford R (2020) Brexitland: Identity, Diversity and the Reshaping of British Politics. Cambridge: Cambridge University Press.
- Strøm K (2006) Parliamentary Democracy and Delegation. In Strøm K et al. (eds), *Delegation and Accountability in Parliamentary Democracies*. Oxford: Oxford University Press, pp. 55–106.
- **Thompson H** (2021) The European Geopolitical Space and the Long Path to Brexit. Government and Opposition: An International Journal of Comparative Politics **56**(3), 385–404. https://doi.org/10.1017/gov.2021.1.
- **Thomson L and Yong B** (2019) What Do We Mean by Parliamentary Scrutiny of Brexit? A View from the House of Commons. In Christiansen T and Fromage D (eds), *Brexit and Democracy: The Role of Parliaments in the UK and the European Union*. Basingstoke: Palgrave, pp. 29–49.
- Trumm S et al. (2020) The 2016 EU Referendum: Explaining Support for Brexit Among Would-Be British MPs. Political Studies 68(4), 819–836. https://doi.org/10.1177/0032321720904935.
- Umit R and Auel K (2020) Divergent Preferences and Legislative Speeches on Brexit. Journal of Elections, Public Opinion and Parties 30(2), 202–220. https://doi.org/10.1080/17457289.2019.1604529.
- Vasilopoulou S and Talving L (2018) British Public Opinion on Brexit: Controversies and Contradictions. European Political Science 18(1), 134–142. https://doi.org/10.1057/s41304-018-0156-9.
- Watson M (2018) Brexit, the Left Behind and the Let Down: The Political Abstraction of 'The Economy' and the UK's EU Referendum. British Politics 13(1), 17–30. https://doi.org/10.1057/s41293-017-0062-8.
- Wheatley J (2019) The Changing Shape of Politics: Rethinking Left and Right in a New Britain. London: Palgrave.

Cite this article: Giuliani M (2023). Twelve Votes for an Exit: Compromise and Responsiveness in the Brexit Process. Government and Opposition: An International Journal of Comparative Politics 58, 682–701. https://doi.org/10.1017/gov.2021.61