Adolescent-onset psychosis: prevalence, needs and service provision

LEONIE BOEING, VAL MURRAY, ANTHONY PELOSI, ROBERT McCABE, DOUGLAS BLACKWOOD and ROBERT WRATE

Background Little is known of the epidemiology and care needs of people with adolescent-onset psychosis.

Aims To examine prevalence and the cross-sectional disability, needs and service provision for adolescent-onset psychosis in areas of central Scotland with a total population of I.75 million.

Method We identified and contacted 103 young people using an opt-out research design. Fifty-three participants and their carers and keyworkers were interviewed using a modified version of the Cardinal Needs Schedule.

Results The 3-year prevalence was 5.9 per 100 000 general population. Twentyone (20%) adolescents were not in contact with mental health services; 80% of first admissions were to adult acute psychiatric wards. Those interviewed had high levels of morbidity: 29 (55%) had serious to pervasive impairment of functioning; there were relatively high levels of side-effects, negative symptoms, anxiety, occupational, friendship and family difficulties. Care provision was better for 'clinical' than for 'social' domains; 20% had five or more unmet needs; 17% had at least one intractable problem.

Conclusions This low-prevalence disorder requires an assertive multiagency approach in the context of a national planning framework.

Declaration of interest None. Funding detailed in Acknowledgements.

Psychotic disorders in adolescence have widespread effects on functioning and are often associated with premorbid vulnerabilities (Hollis, 2003), behavioural problems, specific learning difficulties (Nicolson et al, 2000; Remschmidt, 2001) and substance misuse (Hambrecht & Hafner, 2000). Individual development may be severely affected, with long-term implications for social inclusion and personal and economic independence. Studies of adults with psychosis indicate that assertive multidisciplinary intervention early in the course of illness may improve outcome (Birchwood et al, 2000). Current policy recommends action against social exclusion and the introduction of early intervention teams for people with psychosis aged 14–35 years (Department of Health, 2000; Clinical Standards Board for Scotland, 2001: National Institute for Clinical Excellence, 2002; Social Exclusion Unit, 2004). We report here for the first time cross-sectional clinical and social outcomes and service provision for a representative group with adolescent-onset psychosis who have received their care from mainstream mental health services. The participants included people who were no longer in touch with mental health services. Information such as this is essential to guide the planning of developmentally appropriate services.

METHOD

The study received approval from the multicentre and local research ethics committees, the Information and Statistics Division of National Health Service (NHS) Scotland and local healthcare managers.

Study area and population

The investigation was carried out in the socio-economically diverse areas of Edinburgh, the Lothians, Lanarkshire and south Glasgow, covering a population in 2001 of 1750 000, about a third of the population of

Scotland. Approximately 200 000 adolescents were at risk of having psychosis during the study period 1 September 1998 to 31 August 2001 (Compton, 2001). Young people were eligible if at any time prior to their 18th birthday they had been in contact with mental health services for a psychotic illness, including those who had subsequently lost contact with services. Those with an ICD-10 diagnosis of schizophrenia, schizotypal and delusional disorders, and all psychosis subgroups from mood disorders and disorders due to psychoactive substance misuse were included (World Health Organization, 1992). Those with psychosis of organic aetiology were excluded, as were those with comorbid learning disability, because many of the instruments had not been validated in this population.

Identification of participants

Potential candidates for the study were identified from three separate sources: routinely collected admission and discharge data from the Information and Statistics Division of the Scottish Executive; local hospital case registers; and clinicians in child and adolescent and adult mental health services. Any suggestion of psychosis led to further consideration for inclusion. Case records were examined by one of two clinical researchers, each of whom had several years' experience working with young people with psychosis, and ICD-10 diagnoses based on case-note review were generated using the Operational Criteria Checklist (OPCRIT; Craddock et al, 1996), a valid and reliable research instrument that offers an efficient alternative to more lengthy diagnostic procedures. Interrater reliability ratings for this study were very good across 18 sets of case notes (κ =0.83 for diagnostic categories; κ =1.0 for psychosis v. no psychosis). Information relating to first service contacts, sociodemographic factors and substance misuse were also taken from the case notes. In two cases a clear history of psychosis was evident from information provided by the clinician identifying the cases, but access to case notes to allow formal OPCRIT confirmation of this was denied by the responsible medical officers. These two cases were included in the prevalence figure but excluded from subsequent analysis.

Recruitment for interview

Attempts were made to approach all suitable candidates for interview unless vetoed

by key healthcare professionals. Ethical permission was obtained for an opt-out research design as a low response rate was anticipated. This allowed the research team to approach the young people directly (by letter, telephone or home visit) to ascertain whether they wished to take part in the study if no reply to the initial contact letter had been received within 2 weeks. Interviews were conducted by either of the two researchers, except in the few cases where there were safety concerns. Eight joint interviews were performed for the purposes of calculating interrater reliability ($\kappa > 0.7$ for clinical rating scales, with one exception: for anxiety, $\kappa=0.5$). The ratings of cardinal problems and needs were made by the primary researcher (L.B.) with consensus decisions with V.M. and A.P. in several cases where there was uncertainty.

Interview procedure

The Cardinal Needs Schedule (Marshall et al, 1995), a modified version of the Medical Research Council Needs Assessment Schedule, was specifically adapted for this study. This enabled a detailed ageappropriate assessment of current disability and need in adolescents with psychotic illnesses using interview information from participants, their carers and keyworkers. Keyworkers were the professionals currently most closely involved in the provision of care for the participant, or the most recently involved professional if the young person was no longer in contact with services. The validated research outcome measures listed below were incorporated in the schedule to determine whether problems were present in 11 clinical and 10 social domains of functioning (see Table 4):

- (a) Manchester Scale (Krawiecka et al, 1977): this is a 14-item research clinician-rated scale measuring psychosis (hallucinations, delusions, incoherence of thought), depression, anxiety and suicidal ideation during the past week. Ratings of moderate to severe are considered pathological. In addition, side-effects (modified to include profiles of the newer antipsychotics) are rated as not present, mild (very little/little) or marked (quite a lot/very much).
- (b) Altman Self-Rating Mania Scale (Altman et *al*, 1997): a five-item self-report scale (scored 0-4) rating manic symptoms during the past week. A

- total score of 6 or more is indicative of mania.
- (c) Scale for the Assessment of Negative Symptoms (Andreasen, 1989): this scale consists of five sub-scales comprising 24 items rated by carer and observation at interview, for negative symptoms during the past month. Higher scores indicate greater deficit.
- (d) Social Dysfunction and Aggression Scale (Wistedt *et al*, 1990): an 11-item carer- or keyworker-rated scale for behaviour during the past month. An item scored 'moderate' or above indicates an episode of aggression.
- (e) Drake Substance Misuse Scales (Drake et al, 1990): five-point scale rated from all sources for alcohol and illicit drug use during the past 6 months. Ratings of misuse and dependence indicate difficulties.
- (f) Goodyer Friendship Questionnaire (Meltzer et al, 2000): a seven-item self-report scale for friendships during the past month. Total scores 0-2 indicate severe lack of friendships; 3-4, moderate lack; 5 or over, little or no lack.
- (g) General Functioning Scale Family Assessment Device (Byles *et al*, 1988): a 12-item scale rated separately by participants and carers for family functioning during the past month. Cumulative scores of 2.00 or over indicate unhealthy family functioning.

According to domain-specific criteria, an assessment was made as to whether an 'objective problem' was present. These became 'cardinal problems' (a problem requiring action) if one or more of the following criteria were met:

- (a) the patient is willing to accept help for the problem (the cooperation criterion);
- (b) people caring for the patient are experiencing considerable anxiety, annoyance or inconvenience as a result of the problem (the carer stress criterion);
- (c) the nature and severity of the problem are such that the health or safety of the patient or others is at risk (the severity criterion).

Criteria for deciding on the presence or absence of a cardinal problem are not applied uniformly for each domain of functioning. For example, people who could not use community facilities such as shops or public transport would not have a cardinal problem in this area if they did not want help. On the other hand, dangerous or destructive behaviour becomes a cardinal problem on the basis of severity, so that people who are behaving dangerously should receive an intervention even if they would not choose it. Each cardinal problem is examined with respect to the interventions that have already been offered and the current circumstances of the individual young person (Fig. 1). The cardinal problem is then rated as one of the following:

- (a) a suspended need (a cardinal problem that is currently being addressed by appropriate interventions);
- (b) a persistent problem despite interventions (all appropriate interventions have been tried but the cardinal problem persists);
- (c) a need (a suitable intervention exists but has not been given a recent adequate trial).

The Global Assessment of Functioning, an integral part of the American Psychiatric Association's *Diagnostic and Statistical Manual of Mental Disorders*, was used to supplement information about overall levels of functioning (American Psychiatric Association, 1994).

RESULTS

Prevalence and diagnosis

Seventy-four males and 29 females met the inclusion criteria. The 3-year prevalence was 5.9 per 100 000 general population and approximately 50 per 100 000 adolescents at risk. The ICD-10 diagnoses generated with OPCRIT for 101 of the 103 people identified were as follows: schizophrenia 66 (65%), schizoaffective disorder 11 (11%), bipolar disorder with psychotic symptoms 3 (3%), other psychotic disorders 21 (21%). Eleven of the young people were of non-European ethnic origin.

History of mental health problems and service contacts

Details of the onset of psychosis and contact with the mental health services are shown in Table 1 for the 101 people for whom we had access to case notes. Twenty-seven individuals had a history of harmful use of alcohol, and 47 harmful illicit drug use as rated from case notes, including 26 who misused both drugs and alcohol. Since becoming unwell 86 had

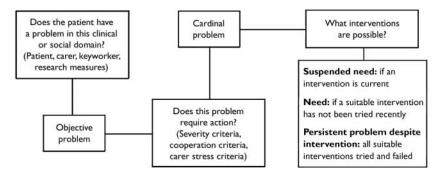


Fig. 1 Cardinal Needs Schedule protocol for establishing needs (Murray *et al.*, 1996), with permission of the BMJ Publishing Group.

Table I Onset of psychosis and contact with mental health services (n=101)

	Mean	Range
Onset of psychosis and contact with mental health service	s	
Age at onset of psychosis, years	16.0	10.2-17.9
Age at inclusion in study, years	18.9	13.5–21.6
Time from onset to inclusion in study, years	2.9	0.5-6.8
Time as in-patient (0-8 admissions), days	84	0–170 I
Current contact with services		
Age of participants, years		
Child and adolescent services ($n=26$)	17.4	13.5-19.7
Adult services (n=54)	19.4	16.5–21.6
No contact (n=21)	19.2	15.9–21.3

received in-patient care; only 20% of first admissions were to specialist adolescent facilities. At the time of follow-up 6 of the total group were in secure psychiatric units, 2 were in prison and 14 were detained under the Mental Health (Scotland) Act 1984

Recruitment for interview

Consent to participate in the interview could not be sought from 25 (24%) of the 103 identified young people for the following reasons: their mental health (n=8) or physical health (n=1) was too poor; the person had left Scotland (n=5); permission to examine case records and to approach the person was denied (n=2); there was exceptional delay in obtaining permission from the general practitioner to approach the young person (n=1); we could not locate the person despite extensive searches including contacting previous social workers or general practitioners and visiting the last known address (n=5); when finally located (name on house door, spoke to other resident in household, etc.) the person could not be met to discuss the study,

despite at least five attempts (n=3). Of the remaining 78 young people, 53 gave permission for interview contact. In 44 cases both the young person and the carer were interviewed, in 5 cases only the young person, and in 4 cases only the carer was interviewed. Some additional information was provided by three keyworkers if the young person was an in-patient and there was no carer available. Carers were invariably parents.

There was no statistically significant difference between those from whom consent for interview could not be sought (n=25) and those who were available in regard to type of service currently received (child and adolescent v. adult), current status under the Mental Health (Scotland) Act 1984, gender, ethnicity, substance misuse from case notes, length of followup and diagnostic grouping. Those for whom consent could not be sought were significantly more likely to be out of contact with the mental health service (Pearson's $\chi^2 = 4.96$, P = 0.04) and have a shorter duration of untreated psychosis (Kruskal-Wallis X=4.29, P=0.04). There

 Table 2
 Socio-demographic characteristics

 of interviewed sample

	n (%)
Accommodation	
Parental home	38 (72)
Supported accommodation	3 (6)
Own tenancy	5 (9)
Medium- or long-term in-patient	5 (9)
Homeless (hostel, sleeping rough,	2 (4)
in prison)	
Current employment/education/occup	ation
School	7 (13)
Higher education (college/	10 (19)
university)	
Unskilled work	5 (9)
Skilled work (part-time)	I (2)
Mental health day facility	17 (32)
None	14 (26)
No qualification (\geqslant 16 years, $n=49$)	I4 (29)

was no significant difference between those who gave consent (n=53) and those who did not (n=25) as regards current status under the Mental Health (Scotland) Act 1984, whether currently in contact with the mental health services, type of service currently received, gender, ethnicity, substance misuse, length of follow-up and diagnostic grouping. Those who did consent to interview had a significantly longer duration of untreated psychosis (Kruskal–Wallis X=4.36, P=0.04).

Characteristics

Socio-demographic features of interviewees

Table 2 shows the current socio-demographic circumstances of the participants interviewed (n=53). Thirty-eight (78%) of the 49 participants aged 16 years or over were claiming benefits: disability living allowance (n=23), incapacity benefit (n=12), severe disability allowance (n=3), income support (n=16) and other benefits (n=3).

Clinical features

Clinical findings from the outcome scales are detailed in Table 3. Using the Friendship Questionnaire, 40 (82%) reported a moderate to severe lack of friendships, including 7 who had 'no friends'. Thirty-five (71%) participants said they were 'not very happy' or 'unhappy' with their friendships.

 Table 3
 Clinical findings in interviewed

 participants

n (%) 53)
53)
-
15 (28)
9 (17)
19 (36)
10 (19)
ere (n=49)
16 (33)
9 (18)
23 (47)
7 (14)
2 (4)
ymptoms
))
18 (36)
9 (18)
22 (44)
19 (38)
5 (10)
le
)
6 (13)
5 (10)
4 (7.5)
5 (9.4)
6 (11.3)

Twenty-three (43%) had 'unhealthy' family functioning (rating >200 on the General Functioning Scale of the Family Assessment Device).

Medication and side-effects

Forty-two (86%) of those interviewed were currently taking medication for their mental health: 32 were taking newer anti-psychotics – most commonly olanzapine (n=9), clozapine (n=8), quetiapine (n=5) and risperidone (n=5) – and 10 were taking older antipsychotics, including chlor-promazine (n=5) and depot preparations

(n=4). Six participants were taking antidepressants, 10 mood stabilisers and 4 benzo-diazepines. Twenty-seven (55%) were taking more than one psychotropic medication, of whom 9 were taking oral medication to counteract side-effects (e.g. procyclidine, hyoscine, thyroxine and lactulose). Thirty-six (86%) of those taking medication reported current drug side-effects; 18 (43%) reported either at least one marked side-effect or more than four mild side-effects. Figure 2 shows the side-effects most commonly experienced.

Summary of service provision during the past year

After contact with psychiatric staff, primary care consultations constituted the most frequently attended service during the previous year (Fig. 3). Eighteen participants had consulted their general practice for mental health issues and 16 for physical health concerns. Nineteen had contact with the social work department (mostly for issues relating to their mental health, including assistance with housing and benefits). Thirteen had attended accident and emergency departments (four for their mental health, including treatment of self-harm). Details of unmet need in relation to service provision are set out in Table 4.

Needs assessment

Table 4 shows the symptoms and disabilities reflected as objective problems. Every participant had at least two objective problems, with a mean of 8.3 (range 2–18, 95% CI 7.2–9.4). All but three participants had cardinal problems, with a mean of 7.0

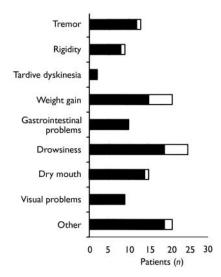


Fig. 2 Medication side-effects (*n*=42): ☐ marked; ■ mild.

per person (range 0–16, 95% CI 5.9–8.1). Cardinal problems were rated according to the interventions offered and circumstances of the young person. The levels of suspended needs (mean 4.5 per person, range 0–13, 95% CI 3.5–5.4) represent the number of cardinal problems appropriately addressed. Six participants also had one persistent problem despite intervention (PPDI), one had two PPDIs, and another two participants had three PPDIs.

Across all the domains the mean number of unmet needs was 2.3 (range 0-8, 95% CI 1.6-2.9); a fifth of participants had five or more unmet needs. Thirty-one per cent had had all their needs met. Within the clinical domains, relatively few unmet needs were observed for psychotic or

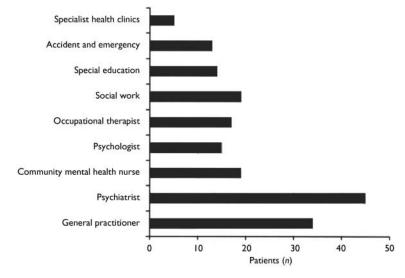


Fig. 3 Contact with health services during the past year (n=49).

continued overleaf)

 Table 4
 Developmental Needs Schedule: detailed summary of findings (n=53)

	Objective	Cardinal problem	Suspended need	<u> </u>		Description of intervention required (for young person, unless specified) to fulfil need'
Clinical domain						
Psychosis	8	71	15	0	7	l $ imes$ trial of alternative antipsychotic, psychological therapy
						I × CPN, clinical psychology
Anxiety/mood	30	30	26	0	4	l $ imes$ clinical psychology, cognitive–behavioural therapy
						3 imesanxiety management skills training
Side-effects (on medication $n=45$)	39	39	34	7	m	2 imestrial of alternative antipsychotic medication
						1 × psychiatric assessment
Organic problem	0	0	0	0	0	
Physical problem	13	13	80	_	4	4 imes review by suitably qualified specialist or GP
Underactivity (negative symptoms)	23	22	17	0	Ŋ	l $ imes$ social stimulation programme
						$2 \times ext{support/coping advice for carer}$
						l $ imes$ support/coping advice for young person
						l $ imes$ domiciliary social stimulation programme
Dangerous/destructive behaviour (self/others)	20	6	17	0	7	I × assessment of risk
						l $ imes$ psychiatric assessment
Socially inappropriate behaviour	13	6	9	0	m	l $ imes$ coping advice and skills training
						I × psychiatric assessment
						l $ imes$ domicilary coping skills training
Illicit drug use	17	13	9	_	9	$2 \times$ community supervision
						l $ imes$ secure placement with detoxification
						I imes coping advice
						$2 \times education/advice$
Alcohol misuse	01	0	m	_	9	l $ imes$ community supervision
						2 imes coping advice
						$2 \times education$ and advice
						l $ imes$ secure placement including detoxification
Knowledge of mental health and treatment	36	36	17	_	<u>&</u>	$8 imes \mathbf{psychoeducation}$ for young person and carer
						5 imes psychoeducation for young person
						5 imes psychoeducation for carer

Table 4 (continued)

Domain	Objective problem	Cardinal problem	Suspended need	PPDI	Need	Description of intervention required (for young person, unless specified) to fulfil need
Social domains						
Transport/amenities	23	77	<u>4</u>	0	∞	7 imes coping advice
						I imes insufficient information to rate
Education attendance (registered in education $n \! = \! I7)$	6	m	2	0	-	l $ imes$ coping advice/support
Educational performance	61	6	4	0	72	5 imes adult education classes
Keeping occupied	40	35	23	-	=	$3 \times structured$ daytime activity
						4 imes advice regarding leisure activity
						1 imes community social activity
						2 imes advice regarding accessing work/education
						I imes direct support
Hygiene/dressing	01	∞	7	0	-	1 imes need for prompting about personal hygiene
Domestic skills (> 16 years living	7	9	-	0	Ŋ	$2 \times$ remedial training
away from home $n=11$)						$2 \times$ family advice and support
						l $ imes$ domiciliary support/coping advice
Family relationships	34	76	9	4	9	12 imes family assessment
						1 imes supportive counselling and advice
						3 imes regular promotion of coping strategies
Friendships	32	9	6	-	9	1 imes social skills training
						$2 \times psychiatric$ day unit
						$3 \times befriender$
Living situation	22	71	15	-	5	2 imes social work input
						$3 \times$ home visit by keyworker
Money/own affairs (> 16 years $n=49$)	24	1	9	-	0	2 imes advice and support for carers
						6 imes advice about benefits and budgeting
						$2 \times \text{direct support}$

CPN, community psychiatric nurse; GP, general practitioner; PPDI, persistent problem despite intervention.

1. After rating the presence of a need in each domain the researchers select the most appropriate intervention to be offered to address this need. Only one intervention is chosen although there may be several that have not previously been offered.

anxiety/mood symptoms, dangerous/ destructive behaviour, socially inappropriate behaviour and side-effects. Four participants had unmet needs in regard to underactivity (reflecting negative symptoms) and physical problems, and six had unmet needs for illicit drug use and alcohol misuse. However, psychoeducational needs (knowledge about mental health and treatment issues) were unmet for 18 (33%) participants. In comparison, needs associated with social domains were quite frequently unmet: for supporting family relationships (n=16), keeping occupied (n=11) and managing money/own affairs (n=10).

DISCUSSION

This study describes in detail for the first time the disabilities, needs and service provision for a representative group of young people with early-onset psychosis presenting to mainstream mental health services (Rabinowitz et al, 2003). Those detained under the Mental Health (Scotland) Act 1984 and representatives of all diagnostic subgroups of psychosis, including substance misuse, were included. Previous studies have found high levels of disability especially in those with schizophrenia (Hollis, 2000). Even within this diagnostically heterogeneous group we found persistent difficulties with symptoms and social functioning, with over half of the young people showing serious to pervasive levels of impairment on the Global Assessment of Functioning despite the early stage of their illness. Friends have a crucial role in supporting teenagers with mental health problems (Mental Health Foundation, 2001). Eighty-two per cent of our sample described difficulties with friendships compared with 6% in a non-clinical sample aged 11-15 years rated using the Friendship Questionnaire (Meltzer et al, 2000).

Prevalence

We studied a third of the total population of Scotland, who received services from different NHS trusts, education and social work departments. The 3-year prevalence of early-onset psychosis of approximately 50 per 100 000 of the at-risk population indicates a rare disorder, with only a small number of cases occurring in each local area. Differences in methodology and inclusion criteria make comparison with other studies problematic; however, Gillberg *et al*

(1986) found a mean yearly prevalence for 13- to 19-year-olds hospitalised with psychosis of 7.7 per 10 000. In a Scottish sample in the 1980s the annual incidence of schizophrenia in the age-group 15–19 years was found to be 1.0 in males and 0.5 in females per 10 000 (Takei *et al.*, 1996).

Needs assessment

Using a modified version of the Cardinal Needs Schedule we were able to make a detailed and age-appropriate assessment of patients' problems and the work being done to address these. Possible interventions were selected from the evidence base and good practice guidelines for care (Department of Health, 2000; American Association of Child and Adolescent Psychiatry, 2001; Clinical Standards Board for Scotland, 2001) rather than from the services available in each local area. High levels of suspended needs represent considerable levels of appropriate input, and effective interventions may mean that previous difficulties are no longer rated as current problems; underrecording of the services provided is therefore inevitable. However, for a minority of the sample we found serious failures of care, with unmet need identified in several domains. There was greater unmet need in regard to psychological and social components of disability compared with 'medical' aspects. Murray et al (1996) found similar results using the Cardinal Needs Schedule in a community prevalence study of people aged 18-65 years with psychosis, as did Macpherson et al (2003) in a similar adult sample assessed using the Camberwell Assessment of Needs Short Appraisal Schedule. This is in spite of the well-established contribution of psychoeducation and psychological treatment methods (Birchwood et al, 2000; American Association of Child and Adolescent Psychiatry, 2001) and government recommendations regarding access to employment and education for those with disability (Department of Health, 2000; National Institute for Clinical Excellence, 2002; Special Educational Needs and Disability Act 2001; Great Britain Parliament House of Commons Work and Pensions Committee, 2003). We found high levels of difficulties with family functioning: 43% v. 19% in a non-clinical population measured using the General Functioning Scale of the Family Assessment Device (Byles et al, 1988). It is disappointing therefore to note the particularly high levels of unmet need in

the domain of family relationships, given the relatively robust evidence base for family interventions early in the course of psychotic illnesses (Pilling *et al*, 2002). Also, many young people and their carers and keyworkers described frustration at the lack of resources for keeping young people with severe mental illness occupied during the day.

Access to in-patient care

This study has confirmed the widely held clinical impression that there is an important gap in adolescent in-patient care provision; 80% of first admissions were to adult wards, almost identical to the Swedish levels of 83% in the 1970s (Gillberg et al, 1986). Although methodological differences make direct comparison problematic, it is noteworthy that the National In-patient Child and Adolescent Psychiatry Study (O'Herlihy et al, 2001) found that 4.6 per 100 000 persons aged 18 years and under from all diagnostic groups were admitted to adult general psychiatry wards in England and Wales; the most common reasons for such admissions were non-availability of an appropriate facility or the appropriate facility either being full or not accepting the patient. Adult psychiatric units are unacceptable for the care of young adolescents, their admittance to such units being at odds with good practice (Department of Health, 1998; Mental Welfare Commission for Scotland, 2001; Mental Health (Care and Treatment) (Scotland) Act 2003) and involving risks to health and safety because of current staffing levels and patient mix (Royal College of Psychiatrists, 1999). Transitional arrangements between age-demarcated services are required to provide age-appropriate care.

Medication and side-effects

Although most young people in our sample were being treated with newer antipsychotics in accordance with treatment guidelines, there were high levels of side-effects. This supports the importance of baseline assessments prior to initiating treatment and further study to refine the use of antipsychotic medications in children and adolescents (Bryden *et al*, 2001).

Recruitment and engagement

The response rate of 53% makes these results tentative; however, the opt-out research design allowed inclusion of some

participants no longer in contact with the mental health services and those who were more difficult to engage, making the findings more representative of a complete clinical sample. The difficulties experienced in recruitment for the interview phase of the study, despite the active role of interagency workers known to the young people concerned, give a valuable insight into the need for assertive follow-up focusing on working alliances with service users and their families (Rose, 2001). This is resourceintensive but must be sustained in spite of competing demands to assist large numbers of patients with less severe conditions (Murray et al, 1996). A prospective study of an incidence sample, although expensive, would provide valuable information on the continuity and disruption of service provision.

Implications of the study

Our findings set challenges for both service planners and providers who have responsibility for the professional care for this vulnerable group. This study shows that the reality of community care for many young people with psychotic illnesses falls short of guidelines for standards of provision (Department of Health, 1998, 2000; Clinical Standards Board for Scotland, 2001; National Institute for Clinical Excellence, 2002; Social Exclusion Unit, 2004). There is also substantial underprovision of adequate in-patient facilities for this group of patients, including secure beds. Routine systematic needs assessment would inform service planning and assist with individual care plans. The low prevalence and complexity of needs support recommendations for a national planning framework integrating care across primary care, child and adolescent and adult mental health services, social work, education and the voluntary sector.

ACKNOWLEDGEMENTS

We thank the service users, clinicians and administrative staff who supported the study; Ann Maguire and Hester McQueen for their assistance with the identification of participants, work on the adaptation of the Cardinal Needs Schedule and data collection; the Project Steering Group consisting of Andrew Gumley, Fiona Laing, Janette Gardner and Donald Morris; Christopher Gillberg, Peter Craig, Janet Hanley, Dave Will, Ian Goodyer, Howard Meltzer, Janette Henderson and Margaret Van Beck; the Edinburgh branch of the National Schizophrenia Fellowship, the Edinburgh Wellcome Trust Clinical Research Facility and The Health Foundation

LEONIE BOEING, MRCPsych, Young People's Unit, Royal Edinburgh Hospital, Edinburgh; VAL MURRAY, MRCPsych, Gartnavel Royal Hospital, Glasgow; ANTHONY PELOSI, FRCPsych, Hairmyres Hospital, East Kilbride; ROBERT McCABE, MRCPsych, South Glasgow Adolescent and Family Psychiatry Service, Glasgow; DOUGLAS BLACKWOOD, FRCPsych, School of Molecular and Clinical Medicine, University of Edinburgh; ROBERT WRATE, FRCPsych, Young People's Unit, Royal Edinburgh Hospital, Edinburgh, UK

Correspondence: Dr Leonie Boeing, Young People's Unit, Royal Edinburgh Hospital, Tipperlinn Road, Edinburgh EHIO 5HF, UK. Email: leonie.boeing@lpct.scot.nhs.uk

(First received 13 May 2004, final revision 14 July 2005, accepted 22 July 2005)

London. V.M. was supported by the John, Alfred, Margaret and Stewart Sim Fellowship. The study was funded by the Chief Scientist Office of the Scottish Executive.

REFERENCES

Altman, E. G., Hedeker, D., Peterson, J. L., et al (1997) The Altman Self-Rating Mania Scale. *Biological Psychiatry*, 42, 948–955.

American Association of Child and Adolescent Psychiatry (2001) Practice parameters for the assessment and treatment of children and adolescents with schizophrenia. *Journal of the American Academy of Child and Adolescent Psychiatry*, **40** (suppl. 7), 4S–23S.

American Psychiatric Association (1994) Diagnostic and Statistical Manual of Mental Disorders (4th edn) (DSM-IV). APA.

Andreasen, N. C. (1989) The Scale for the Assessment of Negative Symptoms (SANS): conceptual and theoretical foundations. *British Journal of Psychiatry*, **155** (suppl. 7), 49–52.

Birchwood, M., Fowler, D. & Jackson, C. (2000) Early Intervention in Psychosis: A Guide to Concepts, Evidence and Interventions. John Wiley & Sons.

Bryden, K. E., Carrey, N. J. & Kutcher, S. P. (2001) Update and recommendations for the use of antipsychotics in early onset psychoses. *Journal of Child and Adolescent Psychopharmacology*, 11, 113–130.

Byles, J., Byrne, C., Boyle, M. H., et al (1988) Ontario Child Health Study: reliability and validity of the General Functioning Scale of the McMaster Family Assessment Device. Family Process, 27, 97–104.

Clinical Standards Board for Scotland (2001) Clinical Standards for the Treatment of Schizophrenia. CSBS.

Compton, G. (2001) 1999 Small Area Population Estimates Scotland (Occasional paper no. 3). General Register Office for Scotland.

Craddock, M., Asherson, P., Owen, M. J., et al (1996) Concurrent validity of the OPCRIT diagnostic system. Comparison of OPCRIT diagnoses with consensus best-estimate lifetime diagnoses. British Journal of Psychiatry, 169, 58–63.

Department of Health (1998) Modernising Health and Social Services: National Priorities Guidance 1999/00–2001/02. Department of Health.

Department of Health (2000) The NHS Plan. The Mental Health Implementation Guide. Department of Health

Drake, R. E., Osher, F. C., Noordsy, D. L., et al (1990) Diagnosis of alcohol use disorders in schizophrenia. Schizophrenia Bulletin, 16, 57–67.

General Register Office for Scotland (2000) Crown copyright.

Gillberg, C., Wahlstrom, J., Forsman, A., et al (1986) Teenage psychosis — epidemiology, classification and reduced optimality in the pre-, peri- and neonatal periods. Journal of Child Psychology and Psychiatry, 27, 87–98

Great Britain Parliament House of Commons
Work and Pensions Committee (2003) Employment
for All: Interim Report. HC 401. Fourth Report of Session
2002–2003. Vol. I, Report of Proceedings of the Committee.
TSO (The Stationery Office).

Hambrecht, M. & Hafner, H. (2000) Cannabis, vulnerability, and the onset of schizophrenia: an epidemiological perspective. *Australian and New Zealand Journal of Psychiatry*, **34**, 468–475.

Hollis, C. (2000) Adult outcomes of child and adolescent-onset schizophrenia: diagnostic stability and predictive validity. *American Journal of Psychiatry*, **157**, 1652–1659.

Hollis, C. (2003) Developmental precursors of childand adolescent-onset schizophrenia and affective psychoses: diagnostic specificity and continuity with symptom dimensions. *British Journal of Psychiatry*, **182**, 37–44.

Krawiecka, M., Goldberg, D. & Vaughan, M. (1977) A standardised psychiatric assessment scale for rating chronic psychotic patients. *Acta Psychiatrica Scandinavica*. **55**. 299–308.

Macpherson, R., Varah, M., Summerfield, L., et al (2003) Staff and patient assessments of need in an epidemiologically representative sample of patients with psychosis — staff and patient assessments of need. Social Psychiatry and Psychiatric Epidemiology, 38, 662–667.

Marshall, M., Hogg, L., Lockwood, A., et al (1995) The cardinal needs schedule: a modified version of the MRC needs for care schedule. *Psychological Medicine*, **25**, 605–617.

Meltzer, H., Gatard, R., Goodman, R., et al (2000)The Mental Health of Children and Adolescents in Great Britain. Office for National Statistics.

Mental Health Foundation (2001) Is Anybody There? Mental Health Foundation Report on Mental Health and Friendship. MHF.

Mental Welfare Commission for Scotland (2001) Annual Report 2000–2001. MWC.

Murray, V., Walker, H. W., Mitchell, C., et al (1996) Needs for care from a demand led community psychiatric service: a study of patients with major mental illness. *BMJ*, **312**, 1582–1586.

National Institute for Clinical Excellence (2002)
Schizophrenia: Core Interventions in the Treatment and
Management of Schizophrenia in Primary and Secondary
Care NICF

Nicolson, R., Lenane, M., Singaracharlu, S., et al (2000) Premorbid speech and language impairments in

childhood-onset schizophrenia: association with risk factors. *American Journal of Psychiatry*, **157**, 794–800.

O'Herlihy, A., Worrall, A., Banerjee, S., et al (2001)National In-Patient Child and Adolescent Psychiatry Study (NICAPS). Royal College of Psychiatrists' Research Unit.

Pilling, S., Bebbington, P., Kuipers, E., et al (2002) Psychological treatments in schizophrenia: I. Meta-analysis of family intervention and cognitive behavioural therapy. *Psychological Medicine*, **32**, 763–782.

Rabinowitz, J., Bromet, E. J. & Davidson, M. (2003) Are patients enrolled in first episode psychosis drug trials representative of patients treated in routine clinical practice? *Schizophrenia Research*, **61**, 149–155.

Remschmidt, H. (2001) *Schizophrenia in Children and Adolescents.* Cambridge University Press.

Rose, D. (2001) User Voices: The Perspectives of Mental Health Service Users on Community and Hospital Care. Sainsbury Centre for Mental Health.

Royal College of Psychiatrists (1999) Guidance on Staffing of Child and Adolescent In-Patient Psychiatry Units (Council Report CR76). Royal College of Psychiatrists.

Social Exclusion Unit (2004) *Mental Health and Social Exclusion.* Office of the Deputy Prime Minister.

Takei, N., Lewis, G., Sham, P. C., et al (1996) Age period—cohort analysis of the incidence of schizophrenia in Scotland. *Psychological Medicine*, **26**, 963—973.

Wistedt, B., Rasmussen, A., Pedersen, L., et al (1990) The development of an observer-scale for measuring social dysfunction and aggression. *Pharmacopsychiatry*, **23**, 249–252.

World Health Organization (1992) Tenth Revision of the International Classification of Diseases and Related Health Problems (ICD–10).WHO.