# www.cambridge.org/wat

#### **Overview Review**

Cite this article: Holman IP and Knox JW (2023). Research and policy priorities to address drought and irrigation water resource risks in temperate agriculture. Cambridge Prisms: Water, 1, e7, 1-15 https://doi.org/10.1017/wat.2023.7

Received: 20 March 2023 Revised: 24 July 2023 Accepted: 10 August 2023

#### **Kevwords:**

adaptation; farming; food systems; irrigation;

#### **Corresponding author:**

Ian P. Holman; Email: i.holman@cranfield.ac.uk

© The Author(s), 2023. Published by Cambridge University Press. This is an Open Access article, distributed under the terms of the Creative Commons Attribution licence (http:// creativecommons.org/licenses/by/4.0), which permits unrestricted re-use, distribution and reproduction, provided the original article is properly cited.





# Research and policy priorities to address drought and irrigation water resource risks in temperate agriculture

Ian P. Holman and Jerry W. Knox 🕩



Centre for Water, Environment and Development, Cranfield University, Bedford, UK

#### **Abstract**

Droughts are a major global natural hazard, creating negative environmental and socioeconomic impacts across a broad spectrum of sectors. However, agriculture is often the first sector to be impacted due to prolonged rainfall shortages reducing available soil moisture reserves with negative consequences for both rainfed and irrigated food crop production and for livestock. In the UK, recent droughts in 2018 and 2022 have highlighted the vulnerability of the agricultural and horticultural sectors since most production is rainfed and entirely dependent on the capricious nature of summer rainfall. Surprisingly, despite recognition of the agronomic and economic risks, there remains a paucity of evidence on the multi-scalar impacts of drought, including the impacts on crop yields and quality, the financial implications for farming and the consequences for fresh produce supply chains. Drawing on published grey and science literature, this review provides a comprehensive synthesis of drought impacts on U.K. agriculture, including characterisation of the sensitivity of the main sub-sectors to different types of drought, a critique of the short-term coping responses and longer-term strategies and identification of the main knowledge gaps which need to be addressed through a concerted effort of research and development to inform future policies focussing on climate change risk assessment for agriculture. Although the review focuses predominantly on U.K. evidence, the insights and findings are relevant to understanding drought impacts and risk management strategies in other temperate and humid regions where agriculture is a fundamentally important component of the economy.

## Impact statement

The significant financial and societal impacts of drought events on agriculture are not solely limited to arid and semi-arid regions, but increasingly occur in more temperate and humid regions. This review characterises the sensitivity of the main agricultural and horticultural farming sectors, focussing on the UK, to different types of drought, considering both impacts and the short- to long-term responses, to draw out the salient knowledge gaps to inform future research priorities, data needs, and practitioner and policy priorities. Despite recognition of the agronomic and socio-economic risks, there remains poor quantitative and empirical explanatory evidence of the multi-scalar impacts of drought, ranging from the impacts on production (yields and quality) to the financial implications for farm businesses, and the consequences for fresh produce supply chains and consumers. Drought impacts are exacerbated by highly competitive financial environments that drive farm business decision-making strategies to increase the economic efficiency of production to the detriment of system redundancy, diversity and resilience to drought. In humid-temperate climates, increasing drought risk carries costs that in most years do not return financial benefits. Enablers such as enhancing social capital and collaboration, therefore, need to be better understood. The reactive responses of most farmers to drought are partly due to a lack of information on expected changes in environmental conditions. There remain key knowledge gaps regarding the forecast lead times and reliability of drought monitoring and early warning (MEW) systems that are required to influence business decisions in such variable climate regimes. Finally, future changes in agroeconomic policy, dietary and market needs, climate and water resources availability and regulation will profoundly change the spatial nature and composition of agricultural and horticultural production. Agricultural futures that are co-developed with representatives from across the primary production and food supply chain sectors are needed to inform future research needs and policy priorities to support sustainable agricultural transformation.

### Introduction

Agriculture is often cited as one of the most drought-sensitive economic sectors (e.g., Wilhite, 2007), with crop failure, reduced yields, livestock loss and reduced fertility, soil degradation and agricultural abandonment being widely reported, particularly in arid and semi-arid climates (Howitt et al., 2014; FAO, 2017). However, such drought impacts are not only limited to arid and semi-arid regions (e.g., Azadi et al., 2018; Kuwayama et al., 2019), but increasingly occur in more temperate and humid regions where droughts have not been previously posed a major risk to agricultural production and food security (Europe: Bachmair et al., 2015; UK: Rey et al., 2017; Parsons et al., 2019).

Wilhite and Glantz (1985) classified the many definitions of drought at the time into four basic approaches with three being considered as a 'physical' phenomenon (meteorological, agricultural and hydrological) and one as a socio-economic phenomenon (e.g., where reduced water availability leads to a reduction in hydroelectric power generation). Whilst the term 'agricultural drought', which refers to the impacts of low rainfall levels leading to low soil moisture content, is often used to mean 'drought affecting agriculture' much research has sought to find relationships between indicators of meteorological drought (prolonged periods of low rainfall) and agricultural impacts such as crop yield deviations (e.g., Bachmair et al., 2018; Vergni et al., 2021), qualitative impact reports (e.g., Stagge et al., 2015; Parsons et al., 2019) or remotely sensed vegetation indices (e.g., Bachmair et al., 2018; Xu et al., 2018). However, the spatial differences in correlation and the most influential drought indicators and accumulation periods (e.g., Stagge et al., 2015; Parsons et al., 2019) are indicative of an uncharacterised spatially varying drought sensitivity within agriculture which may be a consequence of different farming systems and their ability or willingness to invest in adaptation, irrigation utilisation, or adaptive capacity and its dependence on business scale.

Farming systems in the UK are highly diverse in terms of specialism (livestock to mixed to arable); management intensity (extensive upland to intensive lowland farms); water-dependency (rainfed to irrigated); environmental conditions (outdoor farming to protected cropping in polytunnels and glasshouses; outdoor and indoor livestock); business size (small family farms to large agribusinesses) and so forth. The UK has also experienced a number of significant droughts over the last five decades including 1975-1976 (Dornkamp et al., 1980), 1988-1992 (Bryant et al., 1994), 1995-1997 (POST, 1995), 2003 (Marsh, 2006), 2004–2006, 2010–2012, 2018 (Turner et al., 2021) and 2022. Studies have evaluated U.K. drought impacts and responses in agriculture but these have tended to be either generalised (e.g., Parsons et al., 2019; Holman et al., 2021) or focused on specific sub-sectors, for example, irrigated agriculture (Hess and Knox, 2013; Rey et al., 2017) and outdoor livestock (Salmoral et al., 2020). There remains a need to better understand how drought affects the sector and its different key farming systems.

Consequently, this review, focussing on the dominant agricultural and horticultural production systems within the UK, aims to characterise their sensitivity to the different types of drought, considering both impacts and responses, to draw out the key knowledge gaps from both research and policy perspectives. Although focussing on the UK, the insights and recommendations are directly relevant to informing drought risk management in other temperate and humid regions.

## Overview of U.K. agriculture and horticulture

Agriculture, as measured by the utilised agricultural area (UAA), covers 71% or 17.2 million hectares of the UK, with 6.1 million hectares being croppable (Defra, 2021) and 99% being rainfed (Hess et al., 2020). The significant spatial variability in the U.K.'s

agroclimate, topography and soils has resulted in multiple different outdoor and protected farming systems resulting in large regional differences in the distribution of crops and livestock (Figure 1) and in the spatial distribution of different agricultural sub-sectors including livestock, arable (cereals), outdoor field scale horticulture and indoor (protected) horticulture (Figure 2). For example, the milder, wetter maritime-influenced areas (SW and NW England, Wales and Northern Ireland) support near three quarters (74%) of the dairy industry which relies extensively on good grassland production for forage, in contrast to the colder and wetter upland areas of Wales that contain almost 30% of the U.K. sheep and lamb herds. The drier Eastern and Midlands regions are dominated by combinable cropping with arable and high-value field vegetable production. In SE England, due to the continental climatic influence, nearly 40% of both orchard fruits (e.g., apples and pears) and small fruits (e.g., strawberries) are concentrated.

# Drought impacts and adaptation in arable and livestock farming

Arable and livestock systems that rely on rainfall are the two dominant farming systems in the UK, but the climate means that they tend to be the most extensive farming types in the south/east and west/north of the U.K., respectively Figure 2). There are much fewer drought studies related to livestock systems in the UK compared to crop-based systems, despite international understanding of the impacts of high temperatures and drought on grass yield and quality (e.g., Sheaffer et al., 1992); animal productivity (quality and quantity of meat, milk, wool) and livestock fertility and health, particularly in cows (e.g., De Rensis and Scaramuzzi, 2003; Alves et al., 2013).

# **Meteorological drought**

Wreford and Topp (2020) suggested that rainwater harvesting (RWH) and storage, which is sensitive to meteorological drought, may be used in some livestock farms but there were no cited studies.

# Agricultural (soil moisture) drought impacts

All rainfed agricultural systems in the UK are sensitive to the impacts of soil moisture drought as there is little opportunity for reactive adaptation (Rial-Lovera et al., 2017). However, the impacts on productivity (yield and quality: Knox et al., 2010; Keay et al., 2014) differ between individual drought events (depending on the timing, duration and severity), between individual crop types (including fodder crops), target markets (whether crops are destined for processing or pre-pack [fresh]) and between crop and grass varieties (due to differences in drought tolerance).

Wheat is less sensitive to drought than barley but has greater sensitivity than rye and triticale (Cho et al., 2012). Although most wheat is cultivated under rainfed conditions, around 25% (Foulkes et al., 2001a) of the U.K. wheat crop is grown on shallow or sandy soils which are easily droughted. Yield losses from drought can range between 2 and 4.5 t/ha (Foulkes et al., 2001b), with modelled historic yield losses for *cv*. Claire near Cambridge due to key drought events ranging from 15% in 1943 to 29% in 1976 and 38% in 1921 (Clarke et al., 2021). The importance of cultivar and drought timing was shown in a lysimeter study by Dickin and Wright (2008), who found that yields were reduced by drought from growth stage (GS) 61 by 17% (*cv*. Xi-19) to 24% (*cv*. Deben), whereas drought from GS 45 reduced yields from *cv*. Claire by 53%.

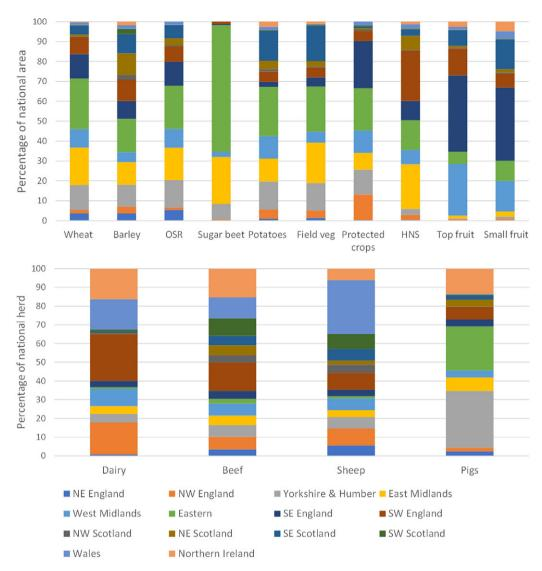


Figure 1. Regional percentages of key cropped areas and livestock numbers in the UK in 2021 (adapted from Scottish Government, 2021; Welsh Government, 2021; DAERA, 2022; Defra, 2022). (Regions shown in ESM1) NB: OSR, oilseed rape; HNS, hardy nursery stock.

Within crops, genetic improvements due to crop breeding coupled with changes in agronomy also makes estimating yield loss to drought problematic when separating natural variability from drought response (Talbot, 1984; MacKay et al., 2011). Mechler et al. (2010) suggested that decreasing deviations from a 5-year moving average of yield during drought years in oilseed rape, unlike barley, was evidence of adaptation but may have reflected the most severe (1976) drought being at the beginning of the time series.

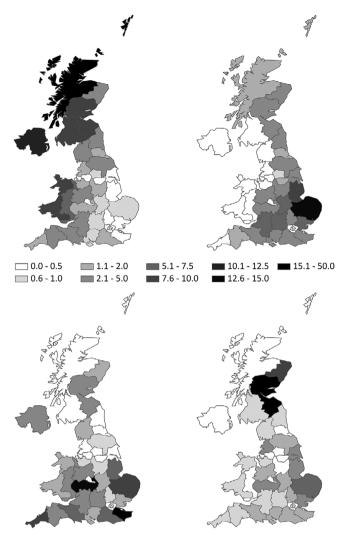
Notwithstanding impacts on yield, food crops have minimum quality assurance standards that are required for their target market and drought during key growth phases may adversely affect the post-harvest quality, shelf life (OECD, 2018; UK Flour Millers, 2023) and thus price. However, there are very few studies that have assessed drought impacts on crop quality (e.g., Rey et al., 2016).

The majority of studies investigating drought impacts in U.K. outdoor livestock systems have assessed the impacts of soil moisture drought on fodder and forage crops. Perennial ryegrass (*Lolium perenne* L.) is the most important grass species in Britain, being a major constituent of both permanent and temporary grassland but is drought sensitive (Lambert et al., 2020). Grass growth during the 1976 drought was negligible in the south of England with

many areas completely desiccated and animals needing supplementary feeding (Roy et al., 1978). Lee et al. (2019) found that drought caused a reduction in productivity in perennial ryegrass, but there was substantial variation between varieties (up to 82%), with the optimal variety changing depending on drought severity. Grass yields in dry years can be increased through inclusion of other grasses (Lambert et al., 2020) and legumes (Kuchenmeister et al., 2013). Forage maize (*Zea mays L.*) is an increasingly important fodder crop for intensive production systems, which requires 300–400 mm from May to October in southern England (Bunting, 1978) and is reported to have medium—high sensitivity to drought (Brouwer and Heibloem, 1986) but a good yield response to irrigation (Klocke et al., 2007, 2014).

3

Agricultural practices can also increase the drought sensitivity of grassland, with reductions in soil water retention in improved grassland compared to neighbouring semi-natural grassland being ascribed to soil compaction (Wallace and Chappell, 2020), which is common in some grassland systems (Palmer and Smith, 2013). Irrigation is currently not commonly used in grassland systems in the UK to reduce drought sensitivity (Wreford and Topp, 2020), but the impacts of drought on permanent pasture in Wallace and



**Figure 2.** Spatial distribution of main farming systems in the UK based on Eurostat (2016) data, expressed as regional percentage of national farm numbers of a given farm type, for (upper left) specialised livestock farms (dairy, beef and lamb, pigs and poultry), (upper right) specialist cereal farms, (lower left) specialist outdoor horticulture (vegetables and fruit) and (lower right) specialist indoor horticulture. (Source: Office for National Statistics licensed under the Open Government Licence v.3.0; Contains OS data © Crown copyright and database right 2023)

Chappell (2020) were offset by the addition of moisture from summer slurry applications which enabled continued sward growth and reduced sward damage. Future changes in climate with increased aridity and drought risk will inevitably change land suitability for some crops (Daccache et al., 2012) and the economic viability of irrigation for crops that were previously rainfed including grassland and cereals.

Surprisingly, there are very few studies that have investigated the indirect impacts of drought on U.K. livestock and meat and milk production. Salmoral et al. (2020), combining analysis of U.K. national farmers magazines with farmer interviews in Derbyshire, showed that the reported impacts of drought were overwhelmingly negative and spanned pasture growth and reduced yields, feed and bedding availability, animal growth and welfare, milk production, financial performance and farmer wellbeing. Wreford and Adger (2010) analysed the deviation from the 5-year moving average around historic drought years in U.K. cattle, sheep, pig and poultry production, and showed that sheep and cattle production tended to both increase and decrease

whilst pig and poultry production mostly decreased. However, they recognised that their method could not absolutely separate the effects of drought, policy changes and farmer responses. Mechler et al. (2010) similarly found livestock production to have a varying response to drought/heat wave years over time and that it was difficult to separate the effects of weather on livestock production from policy and/or other shocks. Similarly, in their study of heat stress impacts on milk yields, Dunn et al. (2014) concluded that their observed changes could be the combined effects of reduced pasture quality due to drought associated with the hot weather and heat stress in the animals.

## **Hydrological drought impacts**

Livestock farms require access to reliable supplies of water as animals need a regular daily water supply to regulate body temperature and maintain organ functions (Ward and McHague, 2007). Drinking water for livestock is the largest agricultural use of water accounting for 41% of total use or 75 million m³, with a further 13 million m³ used for washing down (Defra, 2011). Consequently, they can be highly reliant on private boreholes and small water sources such as drainage channels, streams and springs to provide drinking water for cattle and sheep (Hess and Sutcliffe, 2018; Salmoral et al., 2020) and to form 'wet fences' to control livestock movement (Holman et al., 2019).

In 1975, a set of designations for agricultural land use were developed to support special measures to assist farming in areas where local geographical conditions were particularly challenging. Within this designation, less favoured areas for agriculture include 'severely disadvantaged' and 'disadvantaged areas' and represent (mainly upland) areas where the natural characteristics including geology, altitude and climate make it difficult for farmers to compete. The proportion of farms abstracting water direct from surface water is significantly higher in farms in hill farming and mountainous areas (about 53% in 'disadvantaged areas' and about 69% in 'severely disadvantaged areas') compared to lowland farms (about 25%) (Defra, 2017), although no volumes were recorded. Consequently, such 'less favoured areas' grazing livestock farms used the lowest percentage of mains water of all farm types (Defra, 2017). Given that between 25 and 39% of sheep, beef cows and other cattle have access to watercourses (Defra, 2011), the drying up of such small water sources during droughts leads to significant livestock risks and costs to provide vital alternative water supplies. Riley et al. (2018) considered that the high connectivity of small water bodies with their surrounding environment makes them particularly vulnerable to having highly modified discharge as a consequence of agricultural and forestry drainage, with implications for flood and drought control further downstream but make no mention of the associated hydrological drought risk to livestock-based agriculture. Consequently, the financial implications of the short-term failure of small water supplies during a hydrological drought, particularly in upland areas which could lead to a reduction in herd size through slaughter or sale of stock (Hess and Sutcliffe, 2018), are unknown.

# **Drought responses**

Research in the UK has shown similarities in reported drought responses within outdoor livestock farming at national and local scales that are largely reactive, crisis-driven and contribute to the hidden personal burden of extreme events on farmers (Salmoral et al., 2020). The main farm-level coping strategies reported from the 2018 drought were: (1) management of available grazing and

feed; (2) selling livestock to reduce feed demands and improve cash flow and (3) purchase of additional feed (Salmoral et al., 2020). Additional short-term measures included government derogations or temporary prescription adjustments (TPAs) to relax certain regulations on farming activity; and private sector actions including flexible loan agreements from financial institutions; and modifications to retailers' and processors' contractual terms and specifications of livestock products (Salmoral et al., 2020). Feed purchases in 2018 were affected by socio-economic drought impacts as fodder import subsidies in the Republic of Ireland increased competition for domestic feed (Byrne, 2018).

Wreford and Topp (2020) identify many longer-term adaptation options to variable precipitation and water availability for the livestock sector. For example, drought impacts may be reduced by introducing drought tolerant species (e.g., Neal et al., 2009; Marshall et al., 2016), incorporating legume and herb forage species that provide greater nutrition into pastoral systems (e.g., Kemp et al., 2010) or general species diversification (Kirwan et al., 2007), but consideration needs to be given to growth patterns and production trade-offs (Lee et al., 2013; Wreford and Topp, 2020). However, there is scant evidence of increased drought resilience resulting from adaptation within the outdoor livestock sector (Wreford and Adger, 2010; Salmoral et al., 2020). The majority of farmers interviewed by Salmoral et al. (2020) reported no measures being implemented or considered to reduce the impact of future droughts. Wreford and Adger. (2010) suggested declining production impacts of recurring U.K. droughts were indicative of evidence of adaptation within pigs and poultry production, although the national scale of analysis does not allow for the differing regional nature of the droughts or balance of indoor versus outdoor production systems. Wreford and Adger (2010) did not look at dairy production due to the impacts of changing policy on production.

#### **Protected cropping**

Protected cropping (Figure 2) can include both edible and nonedible produce and relates to crops which are grown under polythene or glass. The area of protected cropping under glasshouses and polytunnels (including Spanish polytunnels) has increased greatly in recent years, particularly in the soft fruit sector. In the last Glasshouse Survey (Defra, 2007), a fifth (22%) of the total protected area was under polythene but this is expected to have increased significantly in both area and proportion since. There are currently around 800 ha of protected fresh vegetables, worth £374 M, and 3,000 ha of glasshouse crops (Defra, 2021). However, an unknown proportion of the 12,000 ha of plant and flower production, worth £1,137 M, and 10,000 ha of soft fruit worth £629 M (Defra, 2021), is grown under protection. However, 81% of hardy nursey stock growers used irrigation, based on the 2005 irrigation survey (Knox et al., 2010). Earlier estimates of the proportion of strawberries (the main soft fruit) grown under polytunnels include grower estimates of at least 70% (Evans, 2013); whilst Calleja et al. (2012) estimated that 81.3% of the strawberry crop on 'large farm enterprises' was grown under polytunnels in 2009. Defra (2011) estimated that  $9 \pm 2\%$  of farms use rainwater storage, but no indication of use is provided, although irrigation using collected rainwater was estimated at 442,000 m<sup>3</sup> in 2010. Mains water supply, which makes up about 1% of total irrigation water for agriculture, is mostly used on protected edibles cropping to ensure reliability of supply and to minimise risks associated with low microbiological water quality (Hess et al., 2020).

# Impacts of drought

Salad crops are increasingly grown hydroponically using artificial substrates (coir) or by nutrient film technique (NFT), whilst the U.K. soft fruit and ornamental horticultural industry are increasingly using container grown systems, including bags, buckets, troughs and modules (Atwood, 2013). The underlying drought sensitivity of protected cropping stems from their complete reliability on irrigation and, particularly in container or pot-based production, the smaller soil volumes available for water storage mean the production process is particularly susceptible to shortterm drought stress (Lea-Cox et al., 2001). These are also all highvalue sectors that are entirely reliant on irrigation to maintain yields and quality (Rey et al., 2017). Increasing pressures to reduce the volumes of water used due to rising costs for mains water, reduced availability of water in some catchments and changes to abstraction licencing combined with concerns regarding runoff and enhanced downstream flood risk (Entec, 2006; Centre for Rural Research, 2008), has led to growing interest in switching to RWH as an alternative source of supply. This can be as a sole water source, or in combination with surface water abstraction, groundwater abstraction or mains water supplies (Dunn and Adlam, 2019).

Protected cropping can therefore potentially be vulnerable to meteorological drought when rainfall supplies (frequency and amount) are insufficient for RWH to meet irrigation needs; and hydrological drought if abstraction licences are constrained through abstraction restrictions and unable to meet irrigation need. Although crops grown under protection and container-grown crops have an exemption from the Water Resources Act (1991) Section 57 emergency drought restriction on surface water abstraction (AHDB, 2022), abstraction licences for irrigation of protected cropping can be subject to so-called Hands-off Flow (HoF) conditions. However, due to the high financial value of protected crops (Rey et al., 2017) and their very high sensitivity to water stress, such businesses are likely to have back-up from groundwater and/or mains water. There is also a statutory exemption from Drought Order restrictions for irrigating plants that are grown or kept for sale for commercial use using mains water, reducing the likelihood of supply restrictions. Consequently, the direct impacts of drought are likely to be felt through reduced product quality and increased production costs, but there is little science or industry published information on drought impacts on this sub-sector.

# Responses to drought

The protected cropping sector is entirely dependent on irrigation and therefore most vulnerable to hydrological droughts and the consequences of partial or total restrictions on direct abstraction, due to declining river levels and low flows. As a response to the increasing likelihood of drought-imposed abstraction restrictions, many businesses have invested in alternate sources of supply to spread the risk and reduce their system vulnerability. These include investing in on-farm storage reservoirs as an insurance policy to buffer peak irrigation demand periods when abstraction could be restricted. RWH is also increasing in popularity (Environment Agency, 2009), with runoff from polytunnels and glasshouses being diverted into farm reservoirs. Because many soft fruit businesses have recognised the potential resource and drought response benefits of RWH but have lacked access to drought risk-based tools to inform their investment decision making, Holman et al. (2022) developed a nationally-applicable tool to evaluate the hydrological

viability and reservoir storage requirements for RWH for soft fruit, ornamentals and salad crops growers.

# **Outdoor irrigated cropping**

Unlike many cereal crops which are milled or processed prior to sale, the value of fresh produce is strongly determined by visual aspects and buyer protocols which define stringent requirements relating to colour, size, shape and skin finish (Hingley et al., 2006; OECD, 2018). Consequently, controlling soil moisture through supplemental irrigation becomes critical for growing high quality, high-value fresh produce in drier regions of the country (Figure 2), and for meeting the consistent supplies of produce demanded by the retailers. Irrigation was second largest user of water in agriculture accounting for 38% of the total volume used or 70 million m³ (Defra, 2011), although this volumetric demand varies significantly from year-to-year, both spatially and temporally, with recent estimates for 'dry year' irrigation demand in Eastern England being 140,000,000 m³ (Knox et al., 2018). Main crop potatoes and

vegetables for human consumption dominate the irrigated area (38% and 25%, respectively) and volumes applied for irrigation (48% and 26%) in 2010 (Defra, 2011). U.K. potato and outdoor vegetable production were estimated to be worth £820 M and £1,320 M, respectively, in 2020 (Defra, 2021), although not all production is irrigated. High-value irrigated vegetable cropping typically abstracts 160,000,000 m³ in a dry year (Weatherhead et al., 2015) with half the total irrigated area and 57% of the total volume of water applied concentrated in the EA Anglian region (corresponding approximately to Eastern region in Table 1).

# Impacts of hydrological drought

The emphasis of retailers' on quality standards within the fresh produce supply chain has resulted in supplementary irrigation becoming an essential component of production for quality assurance and to ensure the viability and profitability of key crops, including potatoes, field-scale vegetables and orchard fruit, in some regions (Vicario et al., 2023). Rey et al. (2016) estimated that the

Table 1. Sensitivity of farm types to different types of drought (adapted from Holman et al., 2019)

	Sensitive to:				
Farm type	Meteorological drought	Soil moisture (agricultural) drought	Hydrological drought	Socio-economic drought	Supporting references
Outdoor livestock	<ul> <li>Local sensitivity if rainwater harvest- ing is employed</li> </ul>	<ul> <li>Lack of feed/fodder production</li> <li>Increased supplementary feeding</li> <li>Use of stored feed/fodder reserves</li> <li>Increased costs</li> <li>Reduced livestock productivity</li> </ul>	<ul> <li>Failure of springs and streams to support stock watering; abstractions for washing, cooling, etc.</li> <li>Increased labour for stock watering</li> <li>Drainage ditches failing to function as 'wet' fences</li> </ul>	<ul> <li>Lack of availability of fodder supplies due to increased competition</li> <li>Increase costs</li> </ul>	Mechler et al., 2010; Dunn et al., 2014; Hess and Sutcliffe, 2018; Riley et al., 2018; Holman et al., 2019; Lee et al., 2020; Salmoral et al., 2020; Wreford and Topp, 2020
Arable (rainfed)	X	<ul> <li>Generally educed crop yields</li> <li>Differences between crop cultivars, between soils and between regions</li> <li>Limited information on crop quality impacts</li> </ul>	х	X	Foulkes et al., 2001a,b; Knox et al., 2010; Cho et al., 2012; Keay et al., 2014; Rey et al., 2016
Arable and horticulture (irrigated)	X	<ul> <li>Unacceptable soil moisture deficits develop if annual licenced irrigation volume or reservoir storage is insufficient</li> <li>Reduced crop quality and yield</li> </ul>	<ul> <li>Restrictions on direct abstraction, but can be reduced by on-farm res- ervoirs</li> <li>Increased pumping costs</li> <li>Reduced crop quality and yield</li> </ul>	<ul> <li>Lack of second hand irrigation equipment and limited sup- plies of new equipment due to national and international competition</li> </ul>	Farmers Union (NFU), 2019
Protected cropping	If reliant on rainwater harvesting	<ul> <li>Completely reliant on irrigation</li> </ul>	<ul> <li>Where reliant on direct abstraction or mains water, although exemptions on some restrictions exist</li> <li>Reduced product quality</li> <li>Increased production costs (especially if mains water used)</li> </ul>	X	Lea-Cox et al., 2001; Rey et al., 2017; Dunn and Adlam, 2019

on-farm net financial benefits of irrigation for these outdoor crops that would be lost in a 'design' dry year if irrigation in England Wales were banned were around £204 million, reflecting the cropspecific loss of quality and yield benefits. Anglian Water and the University of Cambridge (2013) reported that drought in 2011 led to an estimated 15% reduction in potato yield.

However, abstraction of water for agricultural irrigation has the lowest priority for water allocation in the UK under drought conditions to protect public water supplies and the environment (Salmoral et al., 2019). Salmoral et al. (2019) probabilistically estimated the national- and regional-scale economic impacts arising from mandatory abstraction restrictions (Section 57 restrictions) within drought management plans (taking account of catchment-specific river flows and irrigated crop areas). However, these estimates did not reflect the impacts arising from any irrigation constraints which would have been imposed by HoF conditions which are stated on many abstraction licences.

# Responses to drought

Agriculture's low priority for water during drought partly reflects perceptions that the financial value of water use in agriculture and horticulture is relatively low compared to other sectors despite high financial benefits per unit of water applied for some crops (Rey et al., 2016), and that there is scope to increase the 'efficiency of use' of agricultural irrigation during drought conditions (Knox et al., 2020). Whilst irrigating at night to reduce evaporation losses was the most common short-term coping strategy identified by Rey et al. (2017), changing irrigation schedules to either reduce irrigation depth over the full area or reduce the area irrigated were also common strategies (Knox et al., 2000), both of which lead to (uncertain) yield and quality penalties. Socio-economic drought impacts also hindered responses in 2018, when hiring or buying additional irrigation equipment was challenging due to a lack of equipment on the second-hand market and limited supplies of new irrigation equipment being imported due to the wider European drought (National Farmers Union (NFU), 2019).

In common with many other countries, the allocation of water for agricultural irrigation remains economically sub-optimal. The lack of regulatory flexibility to overcome the historic limitations of licence allocations (e.g., those awarded on a first come, first served basis) means that many irrigation licences have allocated water that is rarely or sometimes never abstracted (often referred to as 'sleeper' licences), even in drought years (Chengot et al., 2021); whilst other abstraction licences are often fully utilised and businesses have unmet demand. Multiple bureaucratic, regulatory, financial and timing constraints on water trading and contract options (Rey, 2015; Rey et al., 2019) limits their utility to address this mismatch in the UK.

Longer-term actions reported in Rey et al. (2017) included the development of a farm drought management plan to inform drought responses (76% of respondents), investment in alternative water resources and more efficient irrigation infrastructure (43%) and modification of crop choice and planting programmes (18%). There has also been major investment in on-farm storage reservoirs to synchronise the timing of abstraction with water availability (harvesting high flows) rather than irrigation need (National Farmers Union (NFU), 2015; Rey et al., 2017), which may partly explain the perceived improvements in drought resilience within irrigated growers in easter England (Rey et al., 2017).

#### Discussion

Given the complexity of the U.K. agricultural and horticultural sector, it is apparent from the review of evidence that sub-sectors have differing sensitivity to the different types of droughts, from meteorological drought to socio-economic drought (Table 1). Drought impacts on agriculture develop over multiple timescales and can persist, materialise or be realised long after rain has returned and the drought has been considered to have ended (Parry et al., 2016). Such delayed impacts range from reduced crop yields and/or quality at harvest; shortages of stored fodder and bedding in the following winter; difficulty in filling on-farm water storage reservoirs affecting irrigation supply in the following growing season; to reduced livestock fertility affecting births in the following year; to economic impacts on business profitability and viability (Figure 3). Drought impacts can also be cumulative and often have unexpected 'knock-on' (i.e., secondary and tertiary) impacts that are difficult to track.

Because of these lags between the termination of a given drought event and some of the adverse consequences for farms and businesses, drought impacts in agriculture may be ignored, or forgotten, both by society and government (Holman et al., 2021). However, the large economic damages associated with drought events, whether in the UK (e.g., Salmoral et al., 2019), Spain (Perez and Barreiro-Hurle, 2009), Australia (Wittwer and Waschik, 2021) or the USA (Ziolkowska, 2016) are expected to increase in both magnitude and frequency under a changing climate (Naumann et al., 2021), emphasising the urgency to better understand and respond to drought in agriculture and horticulture. However, there are important uncertainties in our understanding, many of which will be shared with other humid-temperate climates. The key issues to emerge from this review relate to (i) the need to better understand the impacts arising from past droughts; (ii) assess the barriers and enablers for improving drought resilience, (iii) evaluate the potential of drought monitoring and early warning (MEW) systems and (iv) develop future scenarios and trends to forecast agricultural water demand.

## **Understanding past and current impacts**

Despite agriculture's widely acknowledged sensitivity to drought, there remains poor quantitative and empirical evidence of the impact of drought on U.K. farming. This includes understanding drought impacts on production (yields and, especially, quality) of crops, livestock and livestock outputs through to the financial costs to farm businesses, the supply chain and consumers. Consequently, there is a lack of baseline evidence to underpin operational and regulatory decisions and to demonstrate the need to pro-actively support agriculture and food supply chains to become more drought resilient (Table 2). This partly contributes to the largely reactive, short-term responses from regulators, farmers and the food industry that are seen during each drought event.

The impacts of each drought are different due to the interaction of drought event characteristics (location and spatial extent; duration, timing and severity) with agriculture and horticulture's drought vulnerability which differs regionally, between farming systems and between farms due to different soils, soil condition (Table 2: Q1), water sources (Q2), farming systems (crops or livestock) and target markets. Modelling assessments provide simplified insights into potential cropspecific yield losses due to drought but, for example, only one wheat cultivar on the U.K. recommended list to growers had

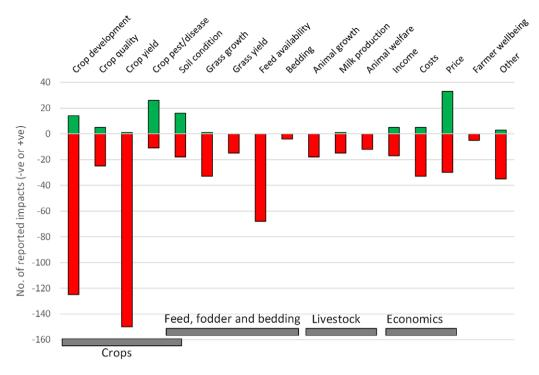


Figure 3. Negative (red) and positive (green) drought impacts reported in Farmers Weekly and Farmers Guardian trade magazines in 2018 (adapted from Holman et al., 2021).

been calibrated in the widely used Sirius wheat model (Clarke et al., 2021) that was estimated to be grown on 2% of the total U.K. wheat area.

The complex inter- and intra-farm differences mean that understanding the financial impacts of drought is challenging as multiple effects make up the aggregate drought impact, including drought-induced changes in productivity, disease burden, input costs and output prices (Salmoral et al., 2020; Clarke et al., 2021). All of these can change positively or negatively as a consequence of a drought, leading to a spatially complex mix of winners and losers at all scales. For example, crop yields can be adversely impacted by soil moisture stress or be increased due to higher radiation levels where soil moisture stress is low due to soil type, marginal climatic areas or due to irrigation. Consequently, regional droughts do not clearly affect national yields (Clarke et al., 2021) but often have significant regional economic damages and local impacts.

There are few robust assessments of the regional or national impacts of drought on crop production (Q3 and Q5) and financial damages in the UK due to lack of up-to-date data on, for example, polytunnels areas (Q3), water sources (Q4 and Q6), on-farm reservoirs (Q5 and Q9), irrigated crop areas (Q7) and irrigation application methods and scheduling approaches (Q8). It is difficult to separate out the impacts of soil moisture drought from restrictions on irrigation abstractions during a hydrological drought, but dry weather between 2010 and 2012 was estimated to have caused losses of £400 million to U.K. agriculture (Anglian Water, University of Cambridge, 2013) with losses in 2012 valued at £72 million to irrigated potato production in England (Akande et al., 2013). Knox et al. (2000), Rey et al. (2016) and Salmoral et al. (2019) have all assessed the potential financial impacts of restrictions on irrigation abstraction, based on integrating the severity and timing of restrictions, irrigated cropping, crop prices and the crop-specific yield and crop quality benefits arising from supplemental irrigation that would be lost. However, irrigated areas had to be derived by applying regional crop-specific irrigated percentages from earlier (2005 and 2010) irrigation surveys to crop maps (Q7), whilst the latter component of the methods were based on Morris et al. (1997) which may no longer adequately reflect more recent irrigation benefits. Given that the environmental benefits of such mandatory abstraction restrictions have yet to be determined, there is an urgent need for an evidence-based justification for restrictions on agriculture and horticulture (Q12).

Outdoor vegetable growers typically maintain a buffer or 'headroom' (Q15) between the expected dry-year irrigation need of their cropping plan assumed to be based on the 16th driest year in 20 (Weatherhead et al., 2002) (Q10) and their water resources allocation (licenced volume). This aims to reduce the likelihood that a volumetric shortage during a drought will reduce their output of marketable produce and/or lead to financial loss. Consequently, most irrigation abstraction licences are not fully used in most years, leading to a perception of an inefficient allocation of water. However, there are other legitimate agronomic and economic reasons for maintaining a reasonable level of licence 'headroom', even in dry years, which needs to be understood (Q11). Otherwise there is a risk that reducing licence volumes to reduce (apparent) headroom will lead to reduced crop production and/or increased risk of financial penalties to growers and increased costs through the food supply chain during drought.

Not all hydrological drought impacts on irrigated agriculture and horticulture arise from abstraction restrictions imposed through regulatory drought plans as required under the Water Industry Act (1991) or from Section 57 restrictions. The inability to meet crop irrigation needs in a given year can also arise from the irrigation need being greater than the 'design' dry-year need, HoF conditions stipulated within abstraction licence conditions, insufficient capacity in the irrigation system design (in pumping, conveyance and application) to meet peak irrigation need and insufficient reservoir storage. The relative significance of each of these potential constraints is uncertain (Q10).

**Table 2.** Identified key knowledge gaps for understanding drought impacts within selected farming systems

Farming system	Knowledge gap	
Outdoor livestock	Q1: What is the frequency and severity of soil compaction, given it reduces soil water holding capacity and sensitivity to meteorological drought?	
	Q2: How resilient are small upland and lowland waterways to hydrological drought? Enabling better understanding of hydrological drought impacts in grassland areas; and potential stresses on rural mains water supplies?	
Protected cropping	Q3: What is the current area and spatial extent of polytunnels, given that 100% of crop water need is met by irrigation? Permanent and seasonal polytunnels (as opposed to glasshouses) widely associated with the production of soft fruit and ornamentals are not captured by many national mapping products or government surveys	
	Q4: What sources of water does protected cropping use, and what proportion is met from rainwater harvesting?	
	Q5: How common are on-farm reservoirs within the protected cropping sector, where are they located and what is their capacity?	
	Q6: What are the trends in the use of mains water in protected cropping?	
Irrigated agriculture	Q7: What are the areas and geographical distribution of supplementary irrigated annual crops? There are no robust high-resolution datasets of the area and distribution of individual irrigated annual crop types that receive supplementary irrigation. GIS derived land-cover products do not separate rainfed from irrigated crops.	
	Q8: What are the proportions of the different application methods and scheduling approaches being used within irrigated agriculture and horticulture? Methods have evolved but the most up-to-date results are from the detailed water module within the 2009/10 Farm Business Survey (FBS) and the last (2010) Irrigation Survey published by Defra (2011).	
	Q9: What is the extent of on-farm reservoirs and total storage capacity? Whilst there are data on storage licence limits, the relationship between this and reservoir capacity is unknown.	
	Q10: Are businesses still designing irrigation schemes and reservoirs based on an 80% probability of non-exceedance or are they assuming more stringent design criteria to cope with a change climate?	
	Q11: What are the reasons (and their relative importance) for maintaining licenced headroom and its annual variability beyond weather? That is, as a safety net for dry years; having insufficient irrigated land; rotational limits of irrigated crops; or for land tenure (land rented out to larger irrigators)	
	Q12: What are the economic and environmental costs and benefits of mandatory abstraction restrictions (e.g., so-called Section 57 restrictions in England) to provide an evidence-based justification for restrictions on agriculture and horticulture	

#### **Understanding drought responses**

Increasing the resilience of agricultural systems to drought can be achieved by farmers reducing the probability of the drought event, increasing the robustness of the system to drought or facilitating recovery (Hess et al., 2020). Probability can be reduced by lowercost options such as improving the water holding capacity of soils (soil moisture drought), increasing organic matter content, tied

ridging or by mulching or higher capital investments such as reservoir storage (hydrological drought). However, large scale investments can lock growers into their existing production system leading to limited scope and reduced flexibility to change planting programmes. Robustness is generally achieved through building diversity (having access to different water sources; growing a wider range of crops; being able to substitute grazing for conserved fodder (Salmoral et al., 2020) and/or redundancy (e.g., having underutilised grazing: Salmoral et al. (2020); spare irrigation equipment, licence headroom). However, there is a tendency to reduce diversity and redundancy, as (1) market pressures drive increased economic efficiency, economies of scale and reduced marginal costs of production (Abson et al., 2013); (2) regulatory pressures are moving towards reducing headroom and (3) both diversity and redundancy have opportunity costs (Abson et al., 2013) that, unless outweighed by the avoided penalties of infrequent droughts, lead to the 'spare' resources being utilised. This situation has been reported in South Africa where investments intended to build drought resilience have instead led to business expansion with resources underpinning increased irrigated production (Lankford et al., 2023). Consequently, the highly competitive financial environments facing most farmers has a tendency to lead to farm business decision-making strategies that increase the economic efficiency of production to the detriment of system redundancy, diversity and resilience to drought (Hess et al., 2020) (Table 3: Q18). This leads to a trade-off between the high expected gross margins (a common indicator of the economic performance of farm enterprises) of specialised production systems and the expected variance of those margins as a consequence of variability in environmental, economic and policy perturbations (Abson et al., 2013). Consequently the current and future land use choices are, and will be, influenced by the risk to returns preferences of individual farmers (Di Falco and Chavas, 2006; Baumgärtner and Quaas, 2010) and their perceptions of drought risk.

Although there is an unknown potential for short-term 'no- or low regret reductions in irrigation abstraction during drought events

Table 3. Key knowledge gaps regarding agricultural responses to drought

	Farming system	Knowledge gaps	
	Irrigated cropping	Q13: What is the potential for 'no- or low regret' reductions in irrigation abstraction during drought events?	
		Q14: What are the enablers and barriers for investment in more efficient irrigation application systems and scheduling systems including precision irrigation?	
		Q15: What is an appropriate level of current dry-year licenced headroom to provide resilience for future droughts?	
		Q16: What are the barriers and enablers to establishing additional water abstractor groups, where should they be located, and what additional roles might they play in resolving local (catchment) agricultural water management issues?	
		Q17: What is the potential of secondary water markets and water sharing to allow agriculture to make better use of its allocated water? More flexible and collaborative approaches to irrigation abstraction have the potential to enable better water efficiency but the implications of regulatory barriers and abstraction restrictions are not sufficiently understood	
		Q18: How do retailer contracts limit (or enable) responses to hydrological drought and change the financial consequences of abstraction restrictions?	

(Q13), increasing resilience to drought carries costs, including capital investment costs (e.g., farm reservoir construction), operational costs (e.g., soil management) and/or profit-foregone (e.g., reduced cropped areas), so that there will not be financial benefits of change in all years. Consequently, different typologies of farms will have different constraints and risk appetite which need to be better understood (Q14) – farms with limited financial capacity to adapt may be more likely to adopt practices that save money in all years (Rial-Lovera et al., 2017); whilst capital intensive production systems may select risk averse options that minimise regret (Knox et al., 2010).

Increasing social capital has also been shown as a low-cost means of enhancing drought resilience (Holman et al., 2021). As there are many farms, both large and small, dependent on supplemental irrigation, irrigators arguably need to have a more coordinated and coherent voice at the local level. This can be facilitated by the formation of water abstractor groups (WAGs) (Whaley and Weatherhead, 2015a) that fosters trust between farmers and between farmers and the regulator (Whaley and Weatherhead, 2015b), increased negotiating power (Leathes et al., 2008) and increased adaptive capacity through improved social networks and knowledge exchange (Holman and Trawick, 2011). However, despite the acknowledged benefits of WAGS, there remain only a limited active number (Whaley and Weatherhead, 2015c) mainly in Eastern England, although recent droughts in 2018 and 2022 have refocused attention on their potential role in building social capital and local resilience to droughts and water scarcity (Q16).

Collaboration also has the potential to deliver further benefits in irrigated agriculture through facilitating the collaborative management of licenced water resources (Whaley and Weatherhead, 2015b) through water trading (Rey et al., 2019), secondary water markets (Rey, 2015) and water sharing (Haro-Monteagudo et al., 2019; Chengot et al., 2021) to support more efficient water allocation (Q17). Chengot et al. (2021) showed that water sharing could potentially significantly reduce irrigation deficits during drought across a group of abstractors in an Eastern England catchment within the pre-existing abstraction licence and HoF constraints that prevent environmental degradation. However, there remains a lack of understanding around the potential operationalisation (Q17) and need for near real-time hydrological data to support practical implementation of such approaches (Rey et al., 2021).

Understanding these drought responses across and within different sub-sectors remains challenging. A number of knowledge gaps, particularly in the context of promoting collaborative water management, still need to be addressed through future research efforts (Table 3).

# **Drought forecasting**

The reactive responses of most U.K. farmers to drought (Rey et al., 2017; Salmoral et al., 2020) is partly due to a lack of reliable information on the state and expected changes in environmental conditions. Drought MEW systems offer the promise of enabling appropriate and timely management actions (Hannaford et al., 2019) (Table 4: Q19). They typically use drought severity indicators (WMO and GWP, 2016) to monitor the changing status of rainfall, river flows, groundwater levels, and other hydrometeorological variables, relative to historical conditions, rather than impact indicators (Bachmair et al., 2016).

Key questions relating to MEWS implementation in agriculture are given in Table 4 and the design criteria for a useful MEW for agriculture are summarised below:

Table 4. Key knowledge gaps related to MEW systems for agriculture

#### **Key questions**

Q19: What evidence is there internationally, that farmers have modified their decisions (if at all) based on currently available MEW outputs?

Q20: What drought or drought impact indicators are meaningful to the agricultural and horticultural sector?

Q21: What MEW lead times are needed to inform decisions in different agricultural and horticultural sub-sectors?

Q22: What forecast reliability is needed to provide the business confidence to implement pro-active drought responses?

- Choice of indicators: It is unclear whether standardised indicators (such as the SPI used in the UK Water Resources<sup>1</sup> portal), quantitative multivariate composite indicators as recommended by Hannaford et al. (2019) or impact indicators (Clarke et al., 2021) will have resonance and uptake within the diverse agricultural and horticultural industry (Q20). Clarke et al. (2021) reported that the correlation between SPI and SPEI with simulated yield loss were similar, suggesting that SPI may be suitable for U.K. drought monitoring for wheat. However, evapotranspiration rates are expected to increase due to climate change, so that SPEI may be more appropriate for longer-term use (Haro-Monteagudo et al., 2017). Reinforcing this, Parsons et al. (2019) found that a generalised linear model using SPEI-6 gave better results against reported impact data. Standardised indicators cannot be interpreted reliably at a national scale in a country with as much regional variation in climate and agricultural practice as the UK. The same value of SPEI in different locations corresponds to very different soil moisture deficits and growing conditions (and thus soil moisture drought severity), but Parsons et al. (2019) found that this did not fully explain observed regional differences in reported drought impacts. They reported that such standardised indicators would need to be calibrated on a regional (or smaller) scale to be used with confidence as an indicator of agricultural drought within a MEW system. Future research may also benefit from the increased availability of high resolution multispectral remote sensed imagery (e.g., Sentinel 2) coupled with spatial soil moisture sensing networks, both in situ and from the cosmic ray (COSMOS) monitoring network (https://cosmos.ceh.ac.uk/) to derive improved composite based drought indicators.
- Forecast lead times: A business-appropriate forecast lead time is needed to enable farmers to take pre-emptive action to minimise the financial impact of drought (Q21). However, these lead times are likely to be different in different agricultural production systems, for example, informing buying in additional livestock feed during the early stages of a drought compared to changing the crops or varieties selected for planting programmes.
- Forecast reliability: Given the reliability of forecasts with sufficient lead-time to inform decisions and the relative infrequency of drought risk, farmers are reluctant to make changes that they know will lead to reduced returns if a drought does not occur (Rial-Lovera et al., 2017; Hess and Sutcliffe, 2018) (Q21 and Q22). Over 76% of potato growers reported by Vicario et al. (2023) had forward contracts for between 50 and 100% of their potato crops, with over 50% of contracts specifying financial

<sup>&</sup>lt;sup>1</sup>https://eip.ceh.ac.uk/hydrology/water-resources.

penalties if the grower were unable to fully deliver due to a water-related issue.

## **Understanding future trends**

Following a long period of increasing abstraction, Weatherhead et al. (2015) reported that the volume of water abstracted for irrigation was declining by -1.4%/year between 1990 and 2010 after allowing for annual weather variability, partly reflecting increased yields and hence decreasing crop areas, increased efficiency, better irrigation scheduling and reduced water availability and reliability. However, it is questionable to project such past national (and regional) trends forward due to potential future changes in agroeconomic policy, market needs, shocks (Table 5: Q25), agroclimate variability and change, and resources availability (Knox et al., 2018). Agricultural water demand forecasting is essential to informing future policy and strategies (e.g., Knox et al., 2013; Weatherhead et al., 2015). There have been numerous published studies of the impacts of climate change on irrigated agriculture including the implications for (unconstrained) irrigation needs of currently irrigated crops (e.g., Weatherhead and Knox, 1999; Daccache et al., 2011) and potential changes in the spatial distribution of irrigation demand due to changing land suitability (e.g., Daccache et al., 2012). However, there are multiple barriers (Knox et al., 2010) to transformational changes in farming and food systems, such as movements in key commodity production areas in the UK, in response to more extreme conditions (Folke et al., 2010; Rickards and Howden, 2012).

Supermarkets have increasingly dominated the U.K. grocery market so that their focus on product specification (aesthetics, size and quality standards) has driven supplemental irrigation practice and investment (Knox and Hess, 2018; Sutcliffe et al., 2021; Vicario et al., 2023). Widespread use of irrigation depends on the profitability of irrigation, which in turn depends considerably on the price differentials offered for quality produce in the market. The combination of the challenges of meeting product specifications within forward contracts during drought years (Vicario et al., 2023); price competition with discounting supermarkets and the reducing profitability of fresh produce coupled with major water regulatory reforms may lead to some major changes in market preference (pre-pack vs. processing) and irrigation practice (Q18).

There is much less understanding of the increased future water requirements for currently rainfed crops and livestock systems (Q23 and Q24). The main adaptations to drought within rainfed cropping include earlier planting, selection of more drought tolerant crops and varieties cultivars, changed cultivation practices, and

Table 5. Key knowledge gaps related to future trends

#### Question

Q23: Under what conditions (climate, soil, prices, etc.) is investment in irrigation in currently rainfed livestock farms likely to be profitable, exerting potential new agricultural pressures on water resources?

Q24: Under what future conditions (climate, soil, prices, etc.) is investment in irrigation in currently rainfed arable and general farming farms likely to be profitable, exerting potential new agricultural pressures on water resources?

Q25: What are the implications of socio-economic change and shocks (such as Brexit, the Ukraine war, future trends in crop prices, changing crop markets, etc.) for the migration of production and changing spatial and volumetric needs for irrigation?

increasing soil organic matter (Rial-Lovera et al., 2017). As proactive measures, they cannot reduce impacts once a drought has started, unlike supplemental irrigation. Irrigation of wheat in the UK has traditionally been considered uneconomic, but increases in world wheat prices, increased drought frequency and the impacts of climate change are likely to make the financial benefits stronger (El Chami et al., 2015) (Q24). Similarly, given observed drought impacts on maize yields in 2018 and the rapid expansion of anaerobic digestion plants, supplemental irrigation of maize may become more widespread (Knox and Hess, 2019) particularly in regions where water resources are constrained and smaller irrigation applications deliver alternative sources of income.

Irrigation is currently not commonly used in livestock systems in the UK. Future changes in drought and/or climate that reduce growing season rainfall will reduce the quantity and quality of grass forage produced and may (where abstraction water is available) increase the adoption of supplemental irrigation in intensive grassland systems (Wreford and Topp, 2020) (Q23) to reduce the need for supplementary feeding (Roy et al., 1978).

However, for most currently rainfed crops and on most soils, supplementary irrigation will not be needed in most years. Consequently, there is a need to better understand the regions and conditions in which rainfed farms would invest in supplementary irrigation (leading to increased demand for irrigation abstraction) (Q23), the situations within which irrigated farms would increase irrigation of the currently rainfed crops in their rotations (leading to increased usage of their volumetric limits) (Q24) and the potential for socio-economic change and shocks to change the spatial patterns of production and volumetric needs for irrigation (Q25).

# Food system vulnerability to international drought and water scarcity

The UK relies extensively on fresh fruit and vegetable imports mainly from arid and semi-arid countries where there is already severe pressure on freshwater resources but where increasing drought risks pose a major threat to our food system. Three quarters (76%) of the freshwater consumed in the supply of fresh fruit and vegetables to the UK is withdrawn overseas, with our supply chain being particularly vulnerable to climate (drought) and water-related risks in seven 'hotspot' countries (Hess and Sutcliffe, 2018). Collectively, these account for >90% of the blue water scarcity footprint associated with the import of fresh fruit and vegetables, including Spain (46%), Egypt (15%), South Africa (11%), Chile (6%), Morocco (6%), Israel (5%) and Peru (2%) (Hess and Sutcliffe, 2018). For all these countries, drought is a major agricultural production risk, and with a changing climate with increased aridity this only exacerbate the current situation.

Whilst significant attention has been given to addressing the on-farm impacts of drought including adaptation options and responses, there remains a gap in understanding how different components of export orientated food supply chains are impacted by drought including their options to build resilience not only within the specific components (packing, processing, distribution) but also more generally to the food system per se. Recent research by Rey Vicario et al. (2022) focusing on potato supply chain showed it has increased its resilience to such weather extremes by retailers and packers having a wider geographical spread of supply, increasing their reliance on forward contracts, and favouring farm businesses that have water security (e.g., reservoirs). However, their analysis also showed that these resilience-building strategies were measures that were largely intended to reduce their own business

drought and water scarcity risks rather than considering the consequences within other parts of the fresh produce supply chain. A more integrated approach to drought resilience that facilitates both horizontal and vertical collaboration and importantly trust between the different system components was recommended (Vicario et al., 2023).

#### **Conclusions**

This review has shown that the sensitivity of farming to drought differs between agricultural and horticultural sub-sectors, due to their reliance on different sources of water to sustain production. Consequently, agricultural and horticultural sub-sectors are variably affected by meteorological, soil moisture, hydrological and socio-economic drought - hence the term 'agricultural drought' when referring to high soil moisture deficits grossly over-simplifies the drought challenges facing the sector. Drought impacts manifest themselves in many different ways over a range of timescales and geographies, including through changes in productivity, quality, livestock welfare, business profitability and farmer wellbeing. Due to the resulting spatial complexity and major economic damages, there is an urgency to improve the granular understanding of drought impacts and the barriers and enablers of both reactive and pro-active drought responses. This includes understanding the minimum performance requirements for drought MEW systems, including the lead times and reliability needed to give business decision confidence in different agricultural sub-sectors. However, drought risk management responses need to increasingly recognise that drought interacts within an agricultural industry that is constantly evolving in response to a complex mix of agronomic, market, regulatory and financial externalities.

**Open peer review.** To view the open peer review materials for this article, please visit http://doi.org/10.1017/wat.2023.7.

**Supplementary material.** The supplementary material for this article can be found at https://doi.org/10.1017/wat.2023.7.

**Data availability statement.** No new data were created or analysed in this study. Data sharing is not applicable to this article.

**Acknowledgements.** We acknowledge the support of Stuart Neil, Andy Beverton and Glenn Watts at the Environment Agency.

**Author contribution.** I.P.H.: Funding acquisition, project administration, conceptualization; writing – original draft. J.W.K.: Writing – review and editing.

**Financial support.** This work was supported by the Environment Agency (Grant No. SC220025).

**Competing interest.** The authors declare no competing interest exists.

**Ethics standard.** The activity was approved by the Cranfield University Research Ethics System (CURES) – reference CURES/17922/2023.

# References

- **Abson DJ, Fraser EDG and Benton TG** (2013) Landscape diversity and the resilience of agricultural returns: A portfolio analysis of land-use patterns and economic returns from lowland agriculture. *Agriculture and Food Security* **2**, 2.
- AHDB (2022) Protecting the Water Supply for Your Crops. Available at https://ahdb.org.uk/knowledge-library/protecting-the-water-supply-for-your-crops (accessed 06 March 2023).
- Akande K, Hussain S, Knox J, Hess T, Hooftman D, Stratford C, Schafer S, Acreman M and Edwards F (2013) The Impacts of Drought in England. R&

- D Technical Report WT0987/TR. Department for Environment, Food and Rural Affairs Water Availability Division, London.
- Alves MF, Gonçalves RF, Pavão DL, Palazzi EG, Souza F, Queiróz RKR and de Achilles MA (2013) Effect of heat stress on the maturation, fertilization and development rates of in vitro produced bovine embryos. *Open Journal of Animal Sciences* 3(3), 174–178.
- Anglian Water, University of Cambridge (2013) Water, Water Everywhere? Encouraging Collaborating and Building Partnerships. Institute for Sustainable Leadership, University of Cambridge, Cambridge. Available at https://www.cisl.cam.ac.uk/business-action/business-nature/natural-capital-impact-group/pdfs/water-water-everywhere-scroll.pdf (accessed 24 August 2023).
- Atwood J (2013) Water Harvesting and Recycling in Soft Fruit. Available at https://horticulture.ahdb.org.uk/knowledge-library/water-harvesting-andrecycling-in-soft-fruit (accessed 06 March 2023).
- Azadi H, Keramati P, Taheri F, Rafiaani P, Teklemariam D, Gebrehiwot K, Hosseininia G, Van Passel S, Lebailly P and Witlox F (2018) Agricultural land conversion: Reviewing drought impacts and coping strategies. *International Journal of Disaster Risk Reduction* 31, 184–195. https://doi.org/10.1016/j.ijdrr.2018.05.003.
- Bachmair S, Kohn I and Stahl K (2015) Exploring the link between drought indicators and impacts. Natural Hazards and Earth System Science 15(6), 1381–1397. https://doi.org/10.5194/nhess-15-1381-2015.
- Bachmair S, Stahl S, Collins K, Hannaford J, Acreman M, Svoboda M, Knutson C, Smith KH, Wall N, Fuchs B, Crossman ND and Overton IC (2016) Drought indicators revisited: The need for a wider consideration of environment and society. Wiley Interdisciplinary Reviews: Water 3, 516–536. https://doi.org/10.1002/wat2.1154.
- Bachmair S, Tanguy M, Hannaford J and Stahl K (2018) How well do meteorological indicators represent agricultural and forest drought across Europe? Environmental Research Letters 13(3), 034042. https://doi.org/ 10.1088/1748-9326/aaafda.
- Baumgärtner S and Quaas MF (2010) Managing increasing environmental risks through agrobiodiversity and agrienvironmental policies. *Agricultural Economics* 41, 483–496. https://doi.org/10.1111/j.1574-0862.2010.00460.x.
- **Brouwer C and Heibloem M** (1986) Irrigation Water Management: Irrigation Water Needs. FAO Training Manual No. 3. Rome: FAO.
- Bryant SJ, Arnell NW and Law FM (1994) The 1988–92 drought in its historical perspective. *Water and Environment Journal* **8**, 39–51.
- Bunting ES (1978) Maize in Europe. In Bunting ES, Pin BF, Phipps RH, Wilkinson JM and Gunn RE (eds), *Forage Maize*. London: Agricultural Research Council, pp. 16–21.
- Byrne J (2018) Ireland Importing Fodder to Tackle Crisis. Available at https://www.feednavigator.com/Article/2018/04/09/Ireland-importing-fodder-to-tackle-crisis (accessed 06 March 2023).
- Calleja E, Ilbery B and Mills P (2012) Agricultural change and the rise of the British strawberry industry, 1920–2009. *Journal of Rural Studies* 28, 603–611.
- Centre for Rural Research (2008) Polytunnels and Rural Communities. Report for the Commission for Rural Communities. Available at https://eprints.worc.ac.uk/7363/1/Polytunnels%20Report%20Final%2031-03-08.pdf (accessed 06 March 2023).
- Chengot R, Knox JW and Holman IP (2021) Evaluating the feasibility of water sharing as a drought risk management tool for irrigated agriculture. Sustainability 13, 1456. https://doi.org/10.3390/su13031456.
- Cho K, Falloon P, Gornall J, Betts R and Clark R (2012) Winter wheat yields in the UK: Uncertainties in climate and management impacts. *Climate Research* 54, 49–68.
- Clarke D, Hess TM, Haro-Monteagudo D, Semenov MA and Knox JW (2021) Assessing future drought risks and wheat yield losses in England. Agricultural and Forest Meteorology 297, 108248.
- Daccache A, Keay C, Jones RJA, Weatherhead EK, Stalham MA and Knox JW (2012) Climate change and land suitability for potato production in England and Wales: Impacts and adaptation. *Journal of Agricultural Science* 150(2), 161–177.
- Daccache A, Weatherhead EK, Stalham MA and Knox JW (2011) Impacts of climate change on irrigated potato production in a humid climate. Agricultural and Forest Meteorology 151, 1641–1653.
- DAERA (2022) Agricultural Census in Northern Ireland 2021. Available from https://www.daera-ni.gov.uk/publications/agricultural-census-northern-ire land-2021 (accessed 23 August 2023).

De Rensis F and Scaramuzzi RJ (2003) Heat stress and seasonal effects on reproduction in the dairy cow – A review. *Theriogenology* **60**(6), 1139–1151.

- Defra (2007) Glasshouse Survey England. Available at https://www.data.go v.uk/dataset/0b0a26bc-236d-471b-86c9-47557c32077f/glasshouse-surveyengland (accessed 06 March 2023).
- Defra (2011) Water Usage in Agriculture and Horticulture: Results from the Farm Business Survey 2009/10 and the Irrigation Survey 2010. Available at https://webarchive.nationalarchives.gov.uk/ukgwa/20130123162956/http:/www.defra.gov.uk/statistics/files/defra-stats-foodfarm-farmmanage-fbs-waterusage20110609.pdf (accessed 06 March 2023).
- Defra (2017) Water Usage on Farms: Results from the Farm Business Survey, England 2015/16. Available at https://assets.publishing.service.gov.uk/government/uploads/system/uploads/attachment\_data/file/587296/fbs-water use-statsnotice-31jan16.pdf (accessed 06 March 2023).
- Defra (2021) Agriculture in the United Kingdom 2021. Available at https://www.gov.uk/government/statistics/agriculture-in-the-united-kingdom-2021 (accessed 06 March 2023).
- **Defra** (2022) Structure of the Agricultural Industry in England and the UK at June: Regional. Available at https://www.gov.uk/government/statistical-data-sets/structure-of-the-agricultural-industry-in-england-and-the-uk-at-june (accessed 06 March 2023).
- Di Falco S and Chavas JP (2006) Crop genetic diversity, farm productivity and the management of environmental risk in rainfed agriculture. European Review of Agricultural Economics 33, 289–314. https://doi.org/10.1093/eurrag/jbl016.
- Dickin E and Wright D (2008) The effects of winter waterlogging and summer drought on the growth and yield of winter wheat (*Triticum aestivum L.*). European Journal of Agronomy 28, 234–244.
- Dornkamp JC, Gregory KJ and Burn AS (1980) Atlas of Drought in Britain 1975–76. London: Institute of British Geographers.
- Dunn N and Adlam J (2019) Establishing a Resilient Water Supply. AHDB Factsheet 06/19, Agriculture and Horticulture Development Board, Kenilworth, UK.
- Dunn RJH, Mead NE, Willett KM and Parker DE (2014) Analysis of heat stress in {UK} dairy cattle and impact on milk yields. *Environmental Research Letters* 9(6), 64006.
- El Chami D, Knox JW, Daccache A and Weatherhead EK (2015) The economics of irrigating wheat in a humid climate A study in the east of England. *Agricultural Systems* 133, 97–108.
- Entec (2006) An Investigation into Polytunnel Development in AONBs and National Parks. Report for the Countryside Agency. Available at http:// www.polytunnelcontrol.org.uk/Polytunnels\_Final\_Report\_Jan\_06\_with\_ Appendix\_C\_inserted.pdf (accessed 06 March 2023).
- **Environment Agency** (2009) *Rainwater Harvesting: An on-Farm Guide.* Bristol: Environment Agency.
- Evans N (2013) Strawberry fields forever? Conflict over neo-productivist Spanish polytunnel technology in British agriculture. *Land Use Policy* 35, 61–72.
- Folke, C, Carpenter, SR, Walker, B, Scheffer, M, Chapin, T, Rockstrom, J (2010) Resilience thinking: integrating resilience, adaptability & transformability. Ecol. Soc. 15 (4), 9.
- Food and Agriculture Organization (FAO) (2017) Droughts and Agriculture. Rome: Food and Agriculture Organization. Available at http://www.fao.org/3/a-i7378e.pdf (accessed 06 March 2023).
- Foulkes MJ, Scott RK and Sylvester-Bradley R (2001b) The ability of wheat cultivars to withstand drought in UK conditions: Formation of grain yield. *Journal of Agricultural Science, Cambridge* 137, 153–169.
- Foulkes MJ, Sylvester-Bradley R and Scott RK (2001a) The ability of wheat cultivars to withstand drought in UK conditions: Resource capture. *Journal of Agricultural Science, Cambridge* 137, 1–16.
- Hannaford J, Collins K, Haines S and Barker LJ (2019) Enhancing drought monitoring and early warning for the United Kingdom through stakeholder Coinquiries. Weather Climate and Society 11(1), 49–63. https://doi.org/ 10.1175/WCAS-D-18-0042.1.
- Haro-Monteagudo D, Daccache A and Knox JW (2017) Exploring the utility of drought and water scarcity indicators to assess climate risks to agricultural productivity in a humid climate. *Hydrology Research* 49(2), 539–551. https://doi.org/10.2166/nh.2017.010.

Haro-Monteagudo D, Knox JW and Holman IP (2019) D-risk: A decision-support webtool for improving drought risk management in irrigated agriculture. Computers and Electronics in Agriculture 162, 855–858.

- Hess T, Knox J, Holman I and Sutcliffe C (2020) Resilience of primary food production to a changing climate: On-farm responses to water-related risks. Water 12, 2155. https://doi.org/10.3390/w12082155.
- Hess T and Sutcliffe C (2018) The exposure of a fresh fruit and vegetable supply chain to global water-related risks. Water International 43(6), 746–761.
- Hess TM and Knox JW (2013) Water savings in irrigated agriculture: A framework for assessing technology and management options to reduce water losses. Outlook on Agriculture 42(2), 85–91. https://doi.org/10.5367/oa.2013.0130.
- Hingley M, Lindgreen A and Casswell B (2006) Supplier-retailer relationships in the UK fresh produce supply chain. *Journal of International Food & Agribusiness Marketing* 18, 49–86. https://doi.org/10.1300/J047v18n01\_04.
- Holman I, Knox J, Hess T, McEwen L, Salmoral G, Rey D, Hannaford J, Grove I, Thompson J, Quinn N (2019) Coping with Drought and Water Scarcity: Lessons for the Agricultural Sector. https://doi.org/10.17862/cranfield.rd.16810828.v2.
- Holman I, Knox J, Panigrahi N, Hess T (2022) National Rainwater Harvesting (RWH) Tool for Horticultural Production in Polytunnels and Glasshouses: User Guidance Manual. Cranfield University, Cranfield. Available at https://www.d-risk.eu/index.php?params=rwhtool (accessed 24 August 2023).
- Holman IP, Hess TM, Rey D and Knox JW (2021) A multi-level framework for adaptation to drought within temperate agriculture. Frontiers in Environmental Science 8, 589871. https://doi.org/10.3389/fenvs.2020.589871.
- Holman IP and Trawick P (2011) Developing adaptive capacity within ground-water abstraction management systems. *Journal of Environmental Management* 92(6), 1542–1549. https://doi.org/10.1016/j.jenvman.2011.01.008.
- Howitt RE, Medellin-Azuara J, MacEwan D, Lund JR and Sumner DA (2014) Economic Analysis of the 2014 Drought for California Agriculture. Davis, CA: Center for Watershed Sciences, University of California, p. 20. Available at https://www.circleofblue.org/wp-content/uploads/2014/07/Economic\_ Impact\_of\_the\_2014\_California\_Water\_Drought\_0.pdf (accessed 05 March 2023).
- Keay CA, Jones RJA, Hannam JA and Barrie IA (2014) The implications of a changing climate on agricultural land classification in England and Wales. The Journal of Agricultural Science 152, 23–37.
- Kemp D, Kenyon R and Morris ST (2010) The use of legume and herb forage species to create high performance pastures for sheep and cattle grazing systems. Revista Brasileira de Zootecnia 39, 169–174.
- Kirwan L, Luscher A, Sebastia MT, Finn JA, Collins RP, Porqueddu C, Helgadottir A, Baadshaug OH, Brophy C, Coran C, Dalmannsdóttir S, Delgado I, Elgersma A, Fothergill M, Frankow-Lindberg BE, Golinski P, Grieu P, Gustavsson AM, Höglind M, Huguenin-Elie O, Iliadis C, Jørgensen M, Kadziuliene Z, Karyotis T, Lunnan T, Malengier M, Maltoni S, Meyer V, Nyfeler D, Nykanen-Kurki P, Parente J, Smit HJ, Thumm U and Connolly J (2007) Evenness drives consistent diversity effects in intensive grassland systems across 28 European sites. Journal of Ecology 95(3), 530–539. https://doi.org/10.1111/j.1365-2745.2007.01225.x.
- Klocke NL, Currie RS, Kisekka I and Stone LR (2014) Corn and grain sorghum response to limited irrigation, drought, and hail. Applied Engineering in Agriculture 30(6), 915–924.
- Klocke NL, Payero JO and Schneekloth JP (2007) Long-term response of corn to limited irrigation and crop rotation. *Transactions of the ASABE* 50(6), 2117–2124.
- Knox J and Hess T (2018) Advances in irrigation management and technology in potato cultivation: Experiences from a humid climate. In Wale S (ed.), Achieving Sustainable Cultivation of Potatoes, Volume 2. London: Burleigh Dodds Science Publishing, pp. 69–88. https://doi.org/10.19103/as 2017 0031 05
- Knox J, Morris J and Hess T (2010) Identifying future risks to UK agricultural crop production: Putting climate change in context. *Outlook on Agriculture* 39, 249–256.
- Knox J, Morris J, Weatherhead EK and Turner AP (2000) Mapping the financial benefits of sprinkler irrigation and potential financial impact of restrictions on abstraction: A case-study in Anglian region. *Journal of Envir*onmental Management 58, 45–59.

- Knox JW, Daccache A, Weatherhead EK, Groves S and Hulin A (2013)

  Assessment of the Impacts of Climate Change and Changes in Land Use on

  Future Water Requirement and Availability for Farming, and Opportunities

  for Adaptation(FFG1129): (Phase I) Final Report. Defra, London.
- Knox JW, Haro-Monteagudo HTM and Morris J (2018) Identifying trade-offs and reconciling competing demands for water: Integrating agriculture into a robust decision-making framework. *Earth's Future* 6(10), 1457–1470.
- Knox JW and Hess TM (2019) High Level Review of the Optimum Water Use Methodology for Agriculture Following the 2018 Drought in England. Cranfield University Technical Briefing Note for the Environment Agency. Available at https://dspace.lib.cranfield.ac.uk/handle/1826/14122 (accessed 24 August 2023).
- Knox JW, Kay MG, Hess TM and Holman IP (2020) The challenges of developing an irrigation strategy for UK agriculture and horticulture in 2020: Industry and research priorities. CAB Reviews 15, 050.
- Kuchenmeister K, Kuchenmeister F, Kayser M, Wrage-Monnig N and Isselstein J (2013) Influence of drought stress on nutritive value of perennial forage legumes. *International Journal of Plant Production* 7(4), 693–710.
- Kuwayama Y, Thompson A, Bernkopf R, Zaitchik B and Vail P (2019) Estimating the impact of drought on agriculture using the US drought monitor. American Journal of Agricultural Economics 101(1), 193–210. https://doi.org/10.1093/ajae/aay037.
- Lambert R, Van der Veeren B, Decamps C, Cremer S, De Toffoli M and Javaux M (2020) Forage production and drought: Developing solutions for Wallonia. Fourrages 244, 31–376.
- Lankford B, Pringle C, McCosh J, Shabalala M, Hess TM and Knox JW (2023) Irrigation area, efficiency and water storage mediate the drought resilience of irrigated agriculture in a semi-arid catchment. Science of the Total Environment 859, 160263.
- **Lea-Cox JD**, **Ross DS and Teffeau KM** (2001) A water and nutrient management process for container nursery and greenhouse production systems in Maryland. *Journal of Environmental Horticulture* **19**, 230–236.
- Leathes W, Knox JW, Kay M, Trawick P and Rodriguez-Diaz JA (2008) Developing UK farmers' institutional capacity to defend their water rights and effectively manage limited water resources. *Irrigation and Drainage* 57, 322–331.
- Lee JM, Clark AJ and Roche JR (2013) Climate change effects and adaptation options for temperate pasture-based dairy farming systems: A review. Grass and Forage Science 68(4), 485–503.
- Lee MA, Howard-Andrews V and Chester M (2019) Resistance of multiple diploid and tetraploid perennial ryegrass (*Lolium perenne L.*) varieties to three projected drought scenarios for the UK in 2080. Agronomy-Basel 9(3), 159. https://doi.org/10.3390/agronomy9030159.
- Mackay I, Horwell A, Garner J, White J, McKee J and Philpott H (2011) Reanalyses of the historical series of UK variety trails to quantify the contributions of genetic and environmental factors to trends and variability in yield over time. *Theoretical Applied Genetics* 122, 225–238. https://doi.org/10.1007/s00122-010-1438-y.
- Marsh TJ (2006) The UK drought of 2003: A hydrological review. Weather 59 (8), 224–230.
- Marshall AH, Collins RP, Humphreys MW and Scullion J (2016) A new emphasis on root traits for perennial grass and legume varieties with environmental and ecological benefits. Food and Energy Security 5(1), 26–39.
- Mechler R, Hochrainer S, Aaheim A, Salen H and Wreford A (2010) Modelling economic impacts and adaptation to extreme events: Insights from European case studies. *Mitigation and Adaptation Strategies for Global Change* 15(7), 737–762. https://doi.org/10.1007/s11027-010-9249-7.
- Morris J, Weatherhead EK, Mills J, Dunderdale JAL, Hess TM, Gowing DJG, Sanders CL, Knox JW (1997) Spray Irrigation Cost Benefit Study. Final Report to the Environment Agency. Cranfield University, Bedford.
- National Farmers Union (NFU) (2015) Water Availability in a Changing Climate: A Survey of Irrigated Crop Growers in the River Lark & Wissey Catchments. National Farmers Union. Available at https://www.nfuonline.com/wissey-and-lark-water-use-report-may-15/ (accessed 24 July 2023).
- National Farmers Union (NFU) (2019) Why Potato Growers Need to be Better Prepared for Drought. Available at https://www.fwi.co.uk/arable/crop-man agement/irrigation/why-potato-growers-need-to-be-better-prepared-for-drought (accessed 06 March 2023).

- Naumann G, Cammalleri C, Mentaschi L and Feyen L (2021) Increased economic drought impacts in Europe with anthropogenic warming. *Nature Climate Change* 11(6), 485–491. https://doi.org/10.1038/s41558-021-01044-3.
- Neal JS, Fulkerson WJ, Lawrie R and Barchia IM (2009) Difference in yield and persistence among perennial foliages used by the dairy industry under optimum and deficit irrigation. Crop & Pasture Science 60, 1071–1087.
- OECD (2018) OECD Fruit and Vegetables Standards. Available at https://www.oecd.org/agriculture/fruit-vegetables/ (accessed 06 March 2023).
- Palmer RC and Smith RP (2013) Soil structural degradation in SW England and its impact on surface-water runoff generation. Soil Use and Management 29, 567–575.
- Parry S, Wilby RL, Prudhomme C and Wood PJ (2016) A systematic assessment of drought termination in the United Kingdom. *Hydrology and Earth System Sciences* 20(1), 4265–4281. https://doi.org/10.5194/hess-20-4265-2016.
- Parsons D, Rey D, Tanguy T and Holman IP (2019) Regional variations in the link between drought indices and reported agricultural impacts of drought. Agricultural Systems 173, 119–129.
- Perez LPY and Barreiro-Hurle J (2009) Assessing the socio-economic impacts of drought in the Ebro River basin. Spanish Journal of Agricultural Research 7 (2), 269–280.
- POST (1995) The 1995 Drought. POST Technical Report 71. Parliamentary Office of Science and Technology, London. Available at https://www.parliament.uk/globalassets/documents/post/pn071.pdf (accessed 07 March 2023).
- Rey D (2015) Water option contracts for reducing water supply risks. *Outlook* on Agriculture 44, 5–9.
- Rey D, Holman I and Knox J (2021) Towards the Operationalization of Water Sharing for Irrigation in England. Project Report, Cranfield University. Available at http://dspace.lib.cranfield.ac.uk/handle/1826/17290 (accessed 06 March 2023).
- Rey D, Holman IP, Daccache A, Morris J, Weatherhead EK and Knox JW (2016) Modelling and mapping the economic value of supplemental irrigation in a humid climate. *Agricultural Water Management* 173, 13–22.
- Rey D, Holman IP and Knox JW (2017) Developing drought resilience in irrigated agriculture in the face of increasing water scarcity. Regional Environmental Change 17(5), 1527–1540.
- Rey D, Pérez-Blanco CD, Escriva-Bou A, Girard C and Veldkamp TIE (2019)
  Role of economic instruments in water allocation reform: Lessons from
  Europe. International Journal of Water Resources Development 35, 206–239.
- Rial-Lovera K, Davies WP and Cannon ND (2017) Implications of climate change predictions for UK cropping and prospects for possible mitigation: A review of challenges and potential responses. *Journal of the Science of Food* and Agriculture 97, 17–32.
- Rickards L, Howden SM (2012). Transformational adaptation: agriculture and climate change. Crop and Pasture Science 63(3): 240–250. https://doi.org/ 10.1071/CP11172.
- Riley WD, Potter ECE, Biggs J, Collins AL, Jarvie HP, Jones JI, Kelly-Quinn M, Ormerod SJ, Sear DA, Wilby RL, Broadmeadow S, Brown CD, Chanin P, Copp GH, Cowx IG, Grogan A, Hornby DD, Huggett D, Kelly MG, Naura M, Newman JR and Siriwardena GM (2018) Small water bodies in Great Britain and Ireland: Ecosystem function, human-generated degradation, and options for restorative action. Science of the Total Environment 645, 1598–1616.
- Roy MG, Hough MN and Starr JR (1978) Some agricultural effects of the drought of 1975–76 in the United Kingdom. *Weather* 33(2), 64–74.
- Salmoral G, Ababio B and Holman I (2020) Drought impacts, coping responses and adaptation in the UK outdoor livestock sector: Insights to increase drought resilience. *Land* 9(6), 202.
- Salmoral G, Rey D, Rudd A, de Margon P and Holman IP (2019) A probabilistic risk assessment of the national economic impacts of regulatory drought management on irrigated agriculture. Earth's Future 7(2), 178–196. https://doi.org/10.1029/2018EF001092.
- Scottish Government (2021) Agricultural Census June 2021 Tables. Available at https://www.gov.scot/publications/results-scottish-agricultural-census-june-2021/documents/ (accessed 07 March 2023).
- **Sheaffer CC, Peterson PR, Hall MH and Stordahl JB** (1992) Drought effects on yield and quality of perennial grasses in the North Central United States. *Journal of Production Agriculture* **5**(4), 556–561.

Stagge JH, Kohn I, Tallaksen LM and Stahl K (2015) Modeling drought impact occurrence based on meteorological drought indices in Europe. *Journal of Hydrology* 530, 37–50. https://doi.org/10.1016/j.jhydrol.2015.09.039.

- Sutcliffe C, Knox J and Hess T (2021) Managing irrigation under pressure: How supply chain demands and environmental objectives drive imbalance in agricultural resilience to water shortages. Agricultural Water Management 243, 106484. https://doi.org/10.1016/j.agwat.2020.106484.
- Talbot M (1984) Yield variability of crop varieties in the UK. Journal of Agricultural Science 102, 315–321.
- Turner S, Barker LJ, Hannaford J, Muchan K, Parry S and Sefton C (2021) The 2018/2019 drought in the UK: A hydrological appraisal. Weather 76(8), 248–253.
- UK Flour Millers (2023) Wheat Testing at Mill Intake. Available at https://www.ukflourmillers.org/wheattestingatmillintake (accessed 06 March 2023).
- Vergni L, Vinci A and Todisco F (2021) Effectiveness of the new standardized deficit distance index and other meteorological indices in the assessment of agricultural drought impacts in Central Italy. *Journal of Hydrology* 603B, 126986. https://doi.org/10.1016/j.jhydrol.2021.126986.
- Vicario DR, Holman I, Sutcliffe C and Hess T (2023) Synergies and trade-offs in drought resilience within a multi-level UK food supply chain. *Regional Environmental Change* 23, 55. https://doi.org/10.1007/s10113-023-02046-x.
- Wallace EE and Chappell NA (2020) A statistical comparison of spatiotemporal surface moisture patterns beneath a semi-natural grassland and permanent pasture: From drought to saturation. *Hydrological Processes* 34 (13), 3000–3020. https://doi.org/10.1002/hyp.13774.
- Ward D and McHague K (2007) Water Requirements of Livestock. Factsheet 07–023. Ontario Ministry of Agriculture, Food and Rural Affairs.
- Weatherhead EK, Knox J, Hess T and Daccache A (2015) Exploring irrigation futures: Developments in demand forecasting. *Outlook on Agriculture* 44(2), 119–126.
- Weatherhead EK and Knox JW (1999) Predicting and mapping the future demand for irrigation water in Englandand Wales. Agricultural Water Management 43, 203–218.
- Weatherhead EK, Knox JW, Twite CL and Morris J (2002) Optimum Use of Water for Industry and Agriculture, Phase III Technical Report. Part B Agricultural Component. EA Water Resources R&D Project W6–056/TR.
- Welsh Government (2021) Survey of Agriculture and Horticulture: June 2021.

  Available at https://www.gov.wales/survey-agriculture-and-horticulture-june-2021 (accessed 07 March 2023).

- Whaley L and Weatherhead EK (2015a) Power-sharing in the English low-lands? The political economy of farmer participation and cooperation in water governance. *Water Alternatives* 8(1), 820–843.
- Whaley L and Weatherhead EK (2015b) Competition, conflict, and compromise: Three discourses used by irrigators in England and their implications for the co-management of water resources. Water Alternatives 8(1), 800–819.
- Whaley L and Weatherhead EK (2015c) Using the politicized institutional analysis and development framework to analyze (adaptive) comanagement: Farming and water resources in England. *Ecology and Society* **20**(3), 43. https://doi.org/10.5751/ES-07769-200343.
- Wilhite D (2007) Preparedness and coping strategies for agricultural drought risk management: Recent progress and trends. In Sivakumar MVK and Motha RP (eds), Managing Weather and Climate Risks in Agriculture. New York: Springer, pp. 21–38.
- Wilhite DA and Glantz MH (1985) Understanding the drought phenomenon: The role of definitions. *Water International* **10**(3), 111–120.
- Wittwer G and Waschik R (2021) Estimating the economic impacts of the 2017–2019 drought and 2019–2020 bushfires on regional NSW and the rest of Australia. *Australian Journal of Agricultural and Resource Economics* **65** (4), 918–936. https://doi.org/10.1111/1467-8489.12441.
- WMO and GWP (2016) Handbook of Drought Indicators and Indices: Integrated Drought Management Programme (IDMP), Integrated Drought Management Tools and Guidelines Series 2. WMO/TD-1173. Available at <a href="https://www.droughtmanagement.info/find/guidelines-tools/handbook-drought-indicators-and-indices/">https://www.droughtmanagement.info/find/guidelines-tools/handbook-drought-indicators-and-indices/</a> (accessed 06 March 2023).
- Wreford A and Adger WN (2010) Adaptation in agriculture: Historic effects of heat waves and droughts on UK agriculture. *International Journal of Agricultural Sustainability* 8(4), 278–289. https://doi.org/10.3763/ijas.2010.0482.
- Wreford A and Topp CFE (2020) Impacts of climate change on livestock and possible adaptations: A case study of the United Kingdom. Agricultural Systems 178, 102737. https://doi.org/10.1016/j.agsy.2019.102737.
- Xu HJ, Wang XP, Zhao CY and Yang XM (2018) Diverse responses of vegetation growth to meteorological drought across climate zones and land biomes in northern China from 1981 to 2014. Agricultural and Forest Meteorology 262, 1–13. https://doi.org/10.1016/j.agrformet.2018.06.027.
- Ziolkowska JR (2016) Socio-economic implications of drought in the agricultural sector and the state economy. *Economies* 4(3), 19. https://doi.org/10.3390/economies4030019.