Host galaxies and large-scale structures of active galactic nuclei

Ryan C. Hickox 1 , Stephanie M. LaMassa 2 , John D. Silverman 3 and Alexander Kolodzig 4

¹Department of Physics and Astronomy, Dartmouth College, 6127 Wilder Laboratory, Hanover, NH 03755, USA

email: ryan.c.hickox@dartmouth.edu

²NASA Goddard Space Flight Center, Code 662, Greenbelt, MD 20771, USA ³Kavli Institute for the Physics and Mathematics of the Universe (WPI), The University of Tokyo Institutes for Advanced Study, The University of Tokyo, Kashiwa, Chiba 277-8583, Japan

⁴Kavli Institute for Astronomy and Astrophysics (KIAA), Peking University, 100871 Beijing, China

Abstract. Our understanding of the cosmic evolution of supermassive black holes (SMBHs) has been revolutionized by the advent of large multiwavelength extragalactic surveys, which have enabled detailed statistical studies of the host galaxies and large-scale structures of active galactic nuclei (AGN). We give an overview of some recent results on SMBH evolution, including the connection between AGN activity and star formation in galaxies, the role of galaxy mergers in fueling AGN activity, the nature of luminous obscured AGN, and the connection between AGN and their host dark matter halos. We conclude by looking to the future of large-scale extragalactic X-ray and spectroscopic surveys.

Keywords. (galaxies:) quasars: general, galaxies: Seyfert, surveys, X-rays: galaxies, (cosmology:) large-scale structure of universe

1. Introduction

The past two decades have seen great progress in understanding the growth and evolution of supermassive black holes (SMBHs) over cosmic time (for one of several recent reviews see Alexander & Hickox 2012). It is now well-established that SMBHs obtain the bulk of their mass through accretion of matter, observable as active galactic nuclei (AGN), and that there are connections between the cosmic growth of SMBHs and that of their host galaxies, due to common evolution histories or to feedback processes that link the growth of SMBHs to the state of gas and star formation in their host systems (see Fabian 2012 and Kormendy & Ho 2013 for recent reviews).

Recently, large multiwavelength extragalactic surveys have enabled breakthroughs in understanding the AGN-galaxy connection through detailed statistical studies of the host galaxies and large-scale structures of AGN. The resulting insights into SMBH evolution are analogous to the understanding of galaxies that emerged from the large redshift surveys in the 2000's (e.g., Strateva et al. 2001; Zehavi et al. 2005; Blanton 2006; Coil et al. 2006). Particularly valuable observational resources have been the Chandra X-ray Observatory (Tananbaum et al. 2014) and XMM-Newton (Jansen et al. 2001), for performing deep X-ray surveys detecting large numbers of AGN to high redshift; the Herschel Space Observatory (Pilbratt et al. 2010) to constrain star formation rates (SFRs) in AGN host galaxies; the Spitzer Space Telescope (Werner et al. 2004) and Wide-Field Infrared Survey Explorer (WISE; Wright et al. 2010) for identifying large numbers of luminous, obscured

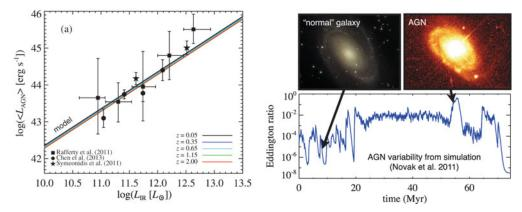


Figure 1. Left: The observed correlation between SFR (as measured by far-IR luminosity) in star-forming galaxies and the average AGN luminosity (see Hickox et al. 2014 for references). Colored lines show the linear relationship assumed in the model of (Hickox et al. 2014). Right: Illustration of AGN variability. The bottom panel shows the Eddington ratio versus time for the simulation of Novak et al. (2011). Image credits, from left: M81: Wikimedia Commons; PG 0052+251: J. Bahcall (IAS, Princeton), M. Disney (Univ. of Wales), NASA/ESA.

quasars; the *Nuclear Spectroscopic Telescopic Array* (*NuSTAR* Harrison *et al.* 2013) for studying the high-energy emission from heavily obscured AGN; and extensive follow-up of AGN with ground-based multi-object spectrographs.

In this Proceedings, we begin with an overview of recent progress on the connection between AGN activity and star formation (SF) in galaxies. We then discuss the link between AGN activity and galaxy mergers, highlight observational studies of the luminous, obscured AGN that may represent an important phase in the evolution of massive galaxies, and discuss the utility of AGN clustering measurements in understanding the connection between AGN and their host dark matter (DM) halos. Finally, we look toward the future of statistical studies of AGN host galaxies and structures with the next generation of very large X-ray and spectroscopic surveys.

2. The AGN star-formation connection

There is compelling indirect evidence for a global connection between AGN activity and SF in galaxies, from the tight correlation between SMBH masses and galaxy properties (e.g., McConnell & Ma 2013; Kormendy & Ho 2013) and the similar cosmic evolutionary histories of these two processes (e.g., Merloni & Heinz 2013; Kormendy & Ho 2013). We can now probe this connection directly by observing the SF properties of AGN host galaxies. One useful observational tool is the distribution of galaxy colors and luminosities (e.g., Strateva et al. 2001; Blanton 2006), which clearly separates galaxies into two populations: blue, star-forming, relatively low-mass galaxies, and red, passive, higher-mass systems. When we locate AGN host galaxies (out to redshifts $z \sim 1$) in color-luminosity space, we find that the hosts of radiatively efficient, rapidly growing SMBHs (identified as AGN based on X-ray, infrared, or optical line emission) are predominantly located among the star-forming systems (e.g., Nandra et al. 2007; Hickox et al. 2009; Goulding et al. 2014; Mendez et al. 2015). There is a preference for more luminous AGN to be found in the more massive, redder end of the star-forming galaxy population (e.g., Schawinski et al. 2009, 2010b), perhaps connected to the higher Eddington limit associated with their more massive SMBHs (e.g., Aird et al. 2012; Trump et al. 2015).

We can further study the host galaxies of mechanically-dominated AGN identified by radio synchrotron emission from relativistic jets. In contrast to the radiatively-efficient AGN, radio AGN are found predominantly in massive, passive galaxies, generally avoiding the star-forming systems (e.g., Hickox et al. 2009; Goulding et al. 2014; Mendez et al. 2015). (Note that AGN with radio jets and high-excitation emission lines are generally found among the star-forming galaxies; Smolčić 2009.) These results point toward a general picture in which rapidly-growing, radiatively-efficient AGN are found in star-forming galaxies, fueled by the supply of cold gas that also produces the SF, while mechanically-dominated, slowly growing black holes are found in passive galaxies, producing the feedback required to stop cooling of hot gas in their massive halos (e.g., Bower et al. 2006; Croton et al. 2006).

Recent studies have built on this work by taking advantage of *Herschel* for reliable measures of SFR in AGN host galaxies based on far-IR emission, where there is little contamination from the AGN (e.g., Mullaney *et al.* 2011a). These results have shown that when averaging over the full star-forming galaxy population, the average SMBH growth is correlated with SFR (e.g., Mullaney *et al.* 2012), with a linear relationship between SFR and average accretion rate (e.g., Chen *et al.* 2013, Figure 1). However, the picture becomes more complicated when looking at *individual* AGN. The colors, SFRs, spatial clustering, and merger rates of AGN hosts are essentially indistinguishable from typical star-forming galaxies of similar mass (e.g., Cardamone *et al.* 2010; Xue *et al.* 2010; Mullaney *et al.* 2011b; Cisternas *et al.* 2011; Treister *et al.* 2012; Mendez *et al.* 2015). The average SFR of AGN host galaxies depends strongly on redshift similarly to inactive galaxies, but shows little if any dependence on AGN luminosity (e.g., Shao *et al.* 2010; Rosario *et al.* 2012; Stanley *et al.* 2015).

We therefore are presented with a puzzle in which there is a strong global correlation between SF and AGN activity, but the links are weak if non-existent for individual sources. This raises the question: "why are only a fraction of star-forming galaxies observed as AGN?" The answer appears to lie in the stochastic variability of AGN. Simulations (e.g., Novak et al. 2011; Gabor & Bournaud 2013) and observations of AGN light echoes (e.g. Schawinski et al. 2010a; Keel et al. 2015) suggest that AGN accretion can vary over many orders of magnitude on timescales of 1 Myr or less, much shorter than the typical evolution timescale for galaxies. We might therefore think of all star-forming galaxies as hosting an AGN, when averaged over > 100 Myr timescales. Hickox et al. (2014) presented a simple analytic model for the AGN population based on a direct connection between SMBH accretion and star formation and including stochastic variability. This simple model is able to reproduce the observed relationships between AGN luminosity, SFR, and merger rates, as well as the general evolution of the AGN luminosity function. Other recent simulations have found similar results (e.g., Thacker et al. 2014; Volonteri et al. 2015), highlighting the need for future studies to not simply compare AGN host galaxies with their inactive counterparts, but to measure the distribution of AGN accretion rates as a function of host galaxy properties.

Given the clear connection between SMBH growth and SF, an important question arises regarding the nature of AGN feedback, and whether in some cases the AGN can shut down star formation by heating or removing the gas supply (see Fabian 2012 for a review). Some simulations show that outflows from radiatively efficient AGN can have a strong effect on galaxy-scale gas (e.g., Di Matteo et al. 2005; Booth & Schaye 2011), but other models of AGN in disk galaxies show a limited impact of the AGN on the star-forming disk (Gabor & Bournaud 2014). Some theoretical studies also indicate that AGN activity can trigger SF through positive feedback (e.g., Zubovas et al. 2013; Nayakshin 2013). Observationally, AGN radiation can ionize gas in the galaxy out to large scales

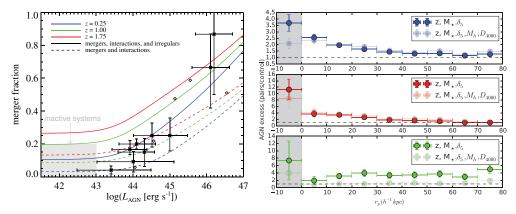


Figure 2. Left: Relationship between the fraction of AGN in mergers and AGN luminosity taken from the compilation of Treister et al. (2012). The gray shaded area indicates the typical range of merger fractions for inactive galaxies in the control samples studied by Cisternas et al. (2011) and Kocevski et al. (2012). The colored curves show the predictions of the Hickox et al. (2014) model assuming a correlation between merger fraction and $L_{\rm IR}$ determined by Kartaltepe et al. (2012). Right: The fraction of AGN in galaxy pairs and post-mergers (shown in the grey area at left) relative to matched control galaxies versus projected separation. Optically selected, mid-IR selected and radio selected are shown in the top, middle and bottom panels respectively. All three samples show an elevated AGN fraction over the control galaxies; the optical and mid-IR AGN shown an increasing enhancement in AGN activity with decreasing pair separation.

(e.g., Hainline et al. 2013, 2014), and outflows clearly drive out large quantities of ionized and molecular gas in some systems (e.g., Harrison et al. 2014; Feruglio et al. 2015). There are systems in which powerful outflows appear to be driven by compact starbursts rather than AGN (e.g., Diamond-Stanic et al. 2012; Geach et al. 2014). Together, these results point toward a complex relationship between AGN activity and star formation, and understanding the details of this connection is the focus of a great deal of ongoing research.

3. Fueling of AGN by galaxy mergers

An important aspect of the connection between SMBHs and galaxies has been the role of galaxy mergers in fueling AGN activity. This has long been a matter of debate, with some studies showing a clear link between AGN activity and mergers (e.g., Bahcall et al. 1997; Urrutia et al. 2008; Koss et al. 2010; Glikman et al. 2015), while other studies show effectively no difference in the merger rates between AGN and inactive galaxies (e.g., Grogin et al. 2005; Gabor et al. 2009; Cisternas et al. 2011; Kocevski et al. 2012; Mechtley et al. 2015). Treister et al. (2012) suggested that these differences can be reconciled when considering AGN as a function of luminosity, with powerful quasars commonly found in mergers, while less luminous AGN have merger rates of 20% or less, similar to "normal" galaxies (Figure 2, left). While this work necessarily relies on heterogeneous definitions of "mergers", the results are broadly suggestive of a trend with AGN luminosity.

A powerful way to test the merger-AGN connection is by directly tracing AGN activity along the merger sequence, using kinematic pairs of galaxies. Kinematic pairs are well-known to show an enhancement of SFR that increases with decreasing separation (e.g., Ellison *et al.* 2008; Woods *et al.* 2010; Kampczyk *et al.* 2013). The incidence of AGN activity shows very similar behavior (Figure 2, *right*), for AGN identified from optical emission lines (Ellison *et al.* 2015), X-ray luminosity (Silverman *et al.* 2011), or

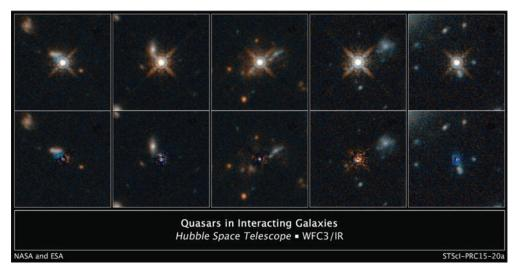


Figure 3. Hubble Space Telescope WFC3 images of red QSOs, described in Glikman et al. (2015), showing the observed images (top) and the residuals after subtracting smooth quasar and galaxy models (bottom). The majority of the red QSOs show disturbances characteristic of major mergers. (Image credit: E. Glikman/NASA)

mid-infrared (IR) colors (Satyapal et al. 2014). Radio-loud AGN with low-excitation optical spectra are also more common in galaxy pairs, however in constrast to the radiatively-efficient AGN, this enhancement does not depend on separation (Ellison et al. 2015), suggesting that fueling is not directly related to galaxy interactions. To probe the end stages of the merger sequence, one can search for galaxies with double nuclei through careful analysis of optical images. These double nuclei show a clear enhancement in the frequency of X-ray AGN (Lackner et al. 2014), further supporting a connection between AGN and mergers.

Despite these clear connections between AGN and mergers, a statistical analysis of the AGN population suggests that mergers are associated with only only a minority (\sim 20%) of the total AGN activity (Lackner *et al.* 2014). In general, SMBH growth may simply trace the availability of cold gas, so that most AGN are found in normal star-forming galaxies, but the probability of finding an AGN is enhanced in mergers just as is observed for SF. Thus it may be possible to reconcile apparently contradictory observations with a picture in which SMBH growth is connected to galaxy interactions, but due to stochastic variability, an excess in the fraction of mergers is only detectable for the most luminous AGN (Hickox *et al.* 2014, Figure 2, *right*).

4. Obscured AGN and the evolutionary sequence

In studying the population of luminous AGN fueled by major mergers, it is common to invoke an *evolutionary sequence* in which the merger produces a powerful, dust obscured starburst, followed by a period of powerful obscured AGN activity and finally by an unobscured quasar (e.g., Sanders *et al.* 1988; Hopkins *et al.* 2008). In this scenario, obscured quasars represent an important phase in the life of massive galaxies. With sensitive mid-IR observations from *Spitzer* and *WISE*, we have now identified large numbers of luminous obscured quasars with little or no rest-frame optical emission directly visible from the nucleus (e.g., Hickox *et al.* 2007; Stern *et al.* 2012; Assef *et al.* 2013, 2015). X-ray observations (particularly with *NuSTAR*) suggest these obscured quasars are

heavily buried or even Compton-thick (e.g., Stern *et al.* 2014; Lansbury *et al.* 2014, 2015), and *Herschel* observations suggest that these sources are associated with enhanced star formation (Chen *et al.* 2015).

In addition to these heavily buried quasars, it is particularly interesting to study quasars that are *emerging* from the dust. These show intermediate levels of dust extinction, and so are detectable as luminous broad-line AGN but with significant reddening of their optical and UV emission. Samples of these "red QSOs" have been identified using near-IR observations in concert with the radio (e.g., Glikman *et al.* 2007, 2012, 2013), mid-IR (e.g., Banerji *et al.* 2012, 2013, 2015), and X-rays (e.g., Brusa *et al.* 2005, 2010). These sources tend to be among the most luminous quasars known (Glikman *et al.* 2012; Banerji *et al.* 2015), are characteristically found in ongoing major mergers (e.g., Urrutia *et al.* 2008; Glikman *et al.* 2015, Figure 3), and often show powerful outflows (Brusa *et al.* 2015a,b; Perna *et al.* 2015a,b). These characteristics are consistent with their identification as a population in transition between a deeply buried, luminous AGN and an unobscured quasar phase.

Because this transitional phase is short-lived and therefore rare, identifying a large sample of reddened QSOs requires the large volumes probed by wide-area surveys. X-ray observations are particularly powerful for detecting these AGN, and an excellent resource is the X-ray data set in the SDSS Stripe 82 region (LaMassa et al. 2013, 2016a). The X-ray surveys in Stripe 82 combine archival data with dedicated XMM-Newton pointings, and contain over 6000 sources over an area of more than 31 deg². The vast majority of these sources have multiwavelength counterparts, and $\approx 30\%$ have spectroscopic redshifts. Using this large data set, samples of candidate red QSOs have been identified based on optical, near-IR, and mid-IR properties (e.g., LaMassa et al. 2016b). Near-IR spectroscopic surveys of these targets are currently underway (LaMassa et al. 2016, in prep), and will provide a valuable data set for studying this interesting phase in the evolution of massive galaxies.

5. AGN clustering and dark matter halos

Another valuable technique for studying the evolution of SMBHs is to connect AGN populations to their parent dark matter halos via measurements of spatial clustering (see Cappelluti et al. 2012 for a comprehensive review of X-ray AGN clustering). The growth of DM halos is well understood from simulations and analytic theory (e.g., Sheth et al. 2001; Tinker et al. 2008), so knowledge of how AGN populate DM halos provides a powerful constraint on models of galaxy formation (e.g., Fanidakis et al. 2013). Measurements of the linear clustering amplitude of optical quasars have shown that they are found in halos of constant mass $10^{12}-10^{13}~M_{\odot}$ at all redshifts (e.g., Croom et al. 2005; Myers et al. 2007, Figure 4). Halos of this mass have the highest ratios of stellar mass to dark matter mass (e.g., Moster et al. 2010) and are also the sites of powerful, dust-obscured high-redshift starbursts (submillimeter galaxies; Hickox et al. 2012). This suggests that the maximum BH growth occurs in the same systems in which SF is the most efficient. In contrast, slowly-growing, mechanically-dominated AGN are found in halos of mass $> 10^{13} M_{\odot}$ (e.g., Hickox et al. 2009; Mendez et al. 2015, Figure 4), for which virial temperatures of the intergalactic gas are higher, star formation rates are lower, and mechanical energy input is required to offset cooling in the centers of the halos that would produce further star formation (e.g., Bower et al. 2006; Croton et al. 2006).

Spatial clustering also provides an independent test of quasar evolutionary models by comparing the halo masses of obscured and unobscured sources. In the simplest "unified

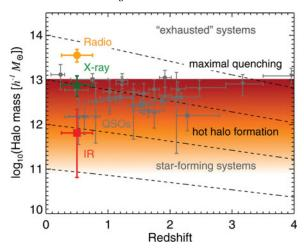


Figure 4. Illustration of the evolution of dark matter halo mass versus redshift for AGN populations (Alexander & Hickox 2012). Lines show the evolution of halo mass with redshift for individual halos. Highlighted is the region of maximum "quenching", in which halos transition from having large reservoirs of cold gas to being dominated by virialized hot atmospheres. The gray points show halo masses of optically-bright quasars derived from autocorrelation measurements (see Alexander & Hickox 2012 for references). The colored points show the halo masses for radio, X-ray, and infrared-selected AGN at $z \sim 0.5$ (Hickox $et\ al.\ 2009$).

scenario" in which AGN obscuration is due only to orientation (e.g., Netzer 2015), one would expect no difference in halo mass. However in evolutionary scenarios in which obscured quasars evolve into unobscured sources, the halo masses of the two types of quasars can differ. The clustering of obscured quasars identified with *Spitzer* and *WISE* suggests that they reside in higher mass halos than similar unobscured quasars (e.g., Hickox et al. 2011; Donoso et al. 2014; DiPompeo et al. 2014, 2015a). However, measurements of X-ray selected AGN indicate higher clustering for unobscured sources (Allevato et al. 2014), and other studies of lower-luminosity IR-selected AGN show no such dependence (Mendez et al. 2015). A new, independent tool for studying quasar clustering comes from the cross-correlation of quasar positions with lensing maps derived from the cosmic microwave background (e.g., Sherwin et al. 2012; Geach et al. 2013); these analyses appear to confirm higher host halo masses for obscured quasars (DiPompeo et al. 2015b,a). However, these lensing and clustering results still have relatively large uncertainties, motivating higher-precision measurements in the future. The relationship between clustering and obscuration thus remains an interesting open question.

Recent studies have begun to explore not only the mass of the DM halos that host AGN, but how AGN are distributed within those halos. This work uses the halo occupation distribution (HOD) formalism, which has proven successful for studying the clustering of galaxies (e.g., Berlind & Weinberg 2002; Zehavi et al. 2011). Pioneering studies of the AGN HOD confirm that AGN are found in halos with average masses $10^{12}-10^{13}$ M_{\odot} , but suggest that the host halos can span a wide range in mass (e.g., Miyaji et al. 2011; Krumpe et al. 2012; Richardson et al. 2013; Shen et al. 2013). HOD analyses of clustering (Starikova et al. 2011; Richardson et al. 2012, 2013; Shen et al. 2013) and direct measurements of AGN occupation in groups (Allevato et al. 2012; Silverman et al. 2014) also indicate that central galaxies are more likely to host an AGN, although some clustering studies are consistent with a large number of satellites (e.g., Miyaji et al. 2011; Krumpe et al. 2015). There are further some hints that the number of AGN in satellites rises slowly or even decreases at large halo mass (e.g., Khabiboulline et al. 2014; Krumpe

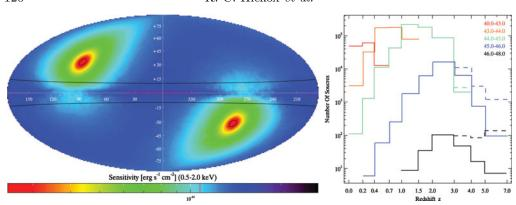


Figure 5. Left: Estimated four-year soft (0.5–2 keV) band sensitivity eRASS in Galactic coordinates (Kolodzig *et al.* 2013b). Right: Predicted numbers of AGN detected in the soft band by eRASS as a function of redshift, in five bins of X-ray luminosity, for an area of 14,000 deg², or approximately the coverage of SDSS (Kolodzig *et al.* 2013b).

et al. 2015), in contrast with the behavior of inactive galaxies, which may provide an important clue to the process of AGN fueling. While AGN HOD studies are currently challenging due to small size of AGN samples and thus limited statistical power, they represent the first step in understanding the complete connection between AGN activity and host DM structures, and provide strong motivation for future generations of large extragalactic surveys that can identify and characterize large numbers of AGN.

6. The future of large AGN surveys

In the coming years, a number of large-scale surveys over a wide area will dramatically expand the samples of AGN. Wide-area X-ray surveys can efficiently and unambiguously identify AGN with limited contamination from host galaxies, and even relatively short exposures with current observatories can produce large AGN samples comprising thousands of sources, as evidenced by the the wide-area Chandra XBoötes (Murray et al. 2005; Kenter et al. 2005), and XMM-XXL (Pierre & XXL Consortium 2014), and XMM Stripe 82X (LaMassa et al. 2016b) surveys. The next generation wide-area X-ray survey will be the eRosita All Sky Survey (eRASS), to be carried out by the eROSITA instrument aboard the Spectrum-Roentgen-Gamma spacecraft (Predehl et al. 2007; Merloni et al. 2012; Figure 5). eRASS is expected to detect $\sim 3 \times 10^6$ AGN over 34,000 deg² with a median redshift $z \sim 1$ and $> 10^4$ AGN at z > 3, increasing the known samples of X-ray AGN by more than an order of magnitude (Kolodzig et al. 2013b). This sample will enable precision studies of the AGN luminosity function and clustering, using photometric redshifts from wide-field imaging surveys and spectroscopic redshifts from the SPIDERS project (part of SDSS-III Eisenstein et al. 2011, covering >50,000 eRASS AGN) and subsequently from the 4 metre Multi-Object Spectroscopic Telescope (4MOST; de Jong et al. 2014, covering $\sim 700,000$ eRASS AGN). These samples are large enough to enable high-precision (signal-to-noise ratio >10) measurements of AGN clustering amplitude in redshift and luminosity. With sufficiently large numbers of accurate redshifts, eRASS will also enable the first measurement with X-ray AGN of baryon acoustic oscillations (Kolodzig et al. 2013a; Hütsi et al. 2014).

Beyond eROSITA, SDSS-III, and 4MOST, future wide-field survey instruments include the Athena X-ray mission (Barcons *et al.* 2015), the Euclid (Laureijs *et al.* 2012) and WFIRST (Content *et al.* 2013) optical and near-IR satellite missions, as well as the Sub-

aru Prime Focus Spectrograph, which will carry out a wide, deep near-IR spectroscopic survey of galaxies and will target $\sim 50,000$ quasars at high redshifts up to $z\sim 7$ (Takada et al. 2014). Together, these observatories will dramatically expand the known samples of AGN over a wide range in redshift and luminosity, and will enable statistical studies of AGN, their host galaxies, and their large scale structures that will further enhance our understanding of the growth of supermassive black holes over cosmic time.

Acknowledgements

R.C.H. acknowledges support from an Alfred P. Sloan Research Fellowship, a Dartmouth Class of 1962 Faculty Fellowship, the National Science Foundation via grant numbers 1211096 and 1515364, and NASA through ADAP award NNX12AE38G. We are grateful to the organizers for an enjoyable and stimulating Focus Meeting and the IAU for organizing an excellent General Assembly.

References

Aird, J., et al. 2012, ApJ, 746, 90

Alexander, D. M. & Hickox, R. C. 2012, New A Rev., 56, 93

Allevato, V., et al. 2014, ApJ, 796, 4

Allevato, V., et al. 2012, ApJ, 758, 47

Assef, R. J., et al. 2015, ApJ, 804, 27

Assef, R. J., et al. 2013, ApJ, 772, 26

Bahcall, J. N., et al. 1997, ApJ, 479, 642

Banerji, M., et al. 2015, MNRAS, 447, 3368

Banerji, M., et al. 2012, MNRAS, 427, 2275

Banerji, M., et al. 2013, MNRAS, 429, L55

Barcons, X., et al. 2015, Journal of Physics Conference Series, 610, 012008

Berlind, A. A. & Weinberg, D. H. 2002, ApJ, 575, 587

Blanton, M. R. 2006, ApJ, 648, 268

Booth, C. M. & Schaye, J. 2011, MNRAS, 413, 1158

Bower, R. G., et al. 2006, MNRAS, 370, 645

Brusa, M., et al. 2015a, MNRAS, 446, 2394

Brusa, M., et al. 2010, ApJ, 716, 348

Brusa, M., et al. 2005, A&A, 432, 69

Brusa, M., et al. 2015b, A&A, 578, A11

Cappelluti, N., Allevato, V., & Finoguenov, A. 2012, Advances in Astronomy, 2012

Cardamone, C. N., et al. 2010, ApJ, 721, L38

Chen, C.-T. J., et al. 2013, ApJ, 773, 3

Chen, C.-T. J., et al. 2015, ApJ, 802, 50

Cisternas, M., et al. 2011, ApJ, 726, 57

Coil, A. L., et al. 2006, ApJ, 644, 671

Content, D., et al. 2013, in SPIE Conference Series, Vol. 8860

Croom, S. M., et al. 2005, MNRAS, 356, 415

Croton, D. J., et al. 2006, MNRAS, 365, 11

de Jong, R. S., et al. 2014, in SPIE Conference Series, Vol. 9147

Di Matteo, T., Springel, V., & Hernquist, L. 2005, Nature, 433, 604

Diamond-Stanic, A. M., et al. 2012, ApJ, 755, L26

DiPompeo, M. A., et al. 2015a, MNRAS

DiPompeo, M. A., et al. 2014, MNRAS, 442, 3443

DiPompeo, M. A., et al. 2015b, MNRAS, 446, 3492

Donoso, E., et al. 2014, ApJ, 789, 44

Eisenstein, D. J., et al. 2011, AJ, 142, 72

Ellison, S. L., Patton, D. R., & Hickox, R. C. 2015, MNRAS, 451, L35

Ellison, S. L., et al. 2008, AJ, 135, 1877

Fabian, A. C. 2012, ARA&A, 50, 455

Fanidakis, N., et al. 2013, MNRAS, 435, 679

Feruglio, C., et al. 2015, A&A, 583, A99

Gabor, J. M. & Bournaud, F. 2013, MNRAS, 434, 606

—. 2014, MNRAS, 441, 1615

Gabor, J. M., et al. 2009, ApJ, 691, 705

Geach, J. E., et al. 2013, ApJ, 776, L41

Geach, J. E., et al. 2014, Nature, 516, 68

Glikman, E., et al. 2007, ApJ, 667, 673

Glikman, E., et al. 2015, ApJ, 806, 218

Glikman, E., et al. 2012, ApJ, 757, 51

Glikman, E., et al. 2013, ApJ, 778, 127

Goulding, A. D., et al. 2014, ApJ, 783, 40

Grogin, N. A., et al. 2005, ApJ, 627, L97

Hainline, K. N., et al. 2013, ApJ, 774, 145

Hainline, K. N., et al. 2014, ApJ, 787, 65

Harrison, C. M., et al. 2014, MNRAS, 441, 3306

Harrison, F. A., et al. 2013, ApJ, 770, 103

Hickox, R. C., et al. 2007, ApJ, 671, 1365

Hickox, R. C., et al. 2009, ApJ, 696, 891

Hickox, R. C., et al. 2014, ApJ, 782, 9

Hickox, R. C., et al. 2011, ApJ, 731, 117

Hickox, R. C., et al. 2012, MNRAS, 421, 284

Hopkins, P. F., et al. 2008, ApJS, 175, 356

Hütsi, G., et al. 2014, A&A, 572, A28

Jansen, F., et al. 2001, A&A, 365, L1

Kampczyk, P., et al. 2013, ApJ, 762, 43

Kartaltepe, J. S., et al. 2012, ApJ, 757, 23

Keel, W. C., et al. 2015, AJ, 149, 155

Kenter, A., et al. 2005, ApJS, 161, 9

Khabiboulline, E. T., et al. 2014, ApJ, 795, 62

Kocevski, D. D., et al. 2012, ApJ, 744, 148

Kolodzig, A., et al. 2013a, A&A, 558, A90

Kolodzig, A., et al. 2013b, A&A, 558, A89

Kormendy, J. & Ho, L. C. 2013, ARA&A, 51, 511

Koss, M., et al. 2010, ApJ, 716, L125

Krumpe, M., et al. 2012, ApJ, 746, 1

Krumpe, M., et al. 2015, ApJ, 815, 21

Lackner, C. N., et al. 2014, AJ, 148, 137

LaMassa, S. M., et al. 2016a, ApJ, 817, 172L

LaMassa, S. M., et al. 2016b, ApJ, 818, 88L

LaMassa, S. M., et al. 2013, MNRAS, 436, 3581

Lansbury, G. B., et al. 2014, ApJ, 785, 17

Lansbury, G. B., et al. 2015, ApJ, 809, 115

Laureijs, R., et al. 2012, in SPIE Conference Series, Vol. 8442

McConnell, N. J. & Ma, C.-P. 2013, ApJ, 764, 184

Mechtley, M., et al. 2015, ArXiv e-prints

Mendez, A. J., et al. 2015, ApJ submitted (arXiv:1504.06284)

Merloni, A., Heinz, et al. 2013, Evolution of Active Galactic Nuclei, ed. T. D. Oswalt & W. C. Keel, 503

Merloni, A., et al. 2012, eROSITA Science Book: Mapping the Structure of the Energetic Universe (arXiv:1209.3114)

Miyaji, T., et al. 2011, ApJ, 726, 83

Moster, B. P., et al. 2010, ApJ, 710, 903

Mullaney, J. R., et al. 2011a, MNRAS, 414, 1082

Mullaney, J. R., et al. 2012, ApJ, 753, L30

Mullaney, J. R., et al. 2011b, MNRAS, 1756

Murray, S. S., et al. 2005, ApJS, 161, 1

Myers, A. D., et al. 2007, ApJ, 658, 85

Nandra, K., et al. 2007, ApJ, 660, L11

Nayakshin, S. 2013, MNRAS

Netzer, H. 2015, ARA&A, 53, 365

Novak, G. S., Ostriker, J. P., & Ciotti, L. 2011, ApJ, 737, 26

Perna, M., et al. 2015a, A&A, 574, A82

Perna, M., et al. 2015b, A&A, 583, A72

Pierre, M. & XXL Consortium. 2014, in The X-ray Universe 2014, 17

Pilbratt, G. L., et al. 2010, A&A, 518, L1

Predehl, P., et al. 2007, in Proceedings of the SPIE, Volume 6686, pp. 668617-9

Richardson, J., et al. 2013, ApJ, 774, 143

Richardson, J., et al. 2012, ApJ, 755, 30

Rosario, D. J., et al. 2012, A&A, 545, A45

Sanders, D. B., et al. 1988, ApJ, 325, 74

Satyapal, S., et al. 2014, MNRAS, 441, 1297

Schawinski, K., et al. 2010a, ApJ, 724, L30

Schawinski, K., et al. 2010b, ApJ, 711, 284

Schawinski, K., et al. 2009, ApJ, 692, L19

Shao, L., et al. 2010, A&A, 518, L26+

Shen, Y., et al. 2013, ApJ, 778, 98

Sherwin, B. D., et al. 2012, Phys. Rev. D, 86, 083006

Sheth, R. K., Mo, H. J., & Tormen, G. 2001, MNRAS, 323, 1

Silverman, J. D., et al. 2011, ApJ, 743, 2

Silverman, J. D., et al. 2014, ApJ, 780, 67

Smolčić, V. 2009, ApJ, 699, L43

Stanley, F., et al. 2015, MNRAS, 453, 591

Starikova, S., et al. 2011, ApJ, 741, 15

Stern, D., et al. 2012, ApJ, 753, 30

Stern, D., et al. 2014, ApJ, 794, 102

Strateva, I., et al. 2001, AJ, 122, 1861

Takada, M., et al. 2014, PASJ, 66, 1

Tananbaum, H., et al. 2014, Reports on Progress in Physics, 77, 066902

Thacker, R. J., et al. 2014, MNRAS, 443, 1125

Tinker, J., et al. 2008, ApJ, 688, 709

Treister, E., et al. 2012, ApJ, 758, L39

Trump, J. R., et al. 2015, ApJ, 811, 26

Urrutia, T., Lacy, M., & Becker, R. H. 2008, ApJ, 674, 80

Volonteri, M., et al. 2015, MNRAS, 452, L6

Werner, M. W., et al. 2004, ApJS, 154, 1

Woods, D. F., et al. 2010, AJ, 139, 1857

Wright, E. L., et al. 2010, AJ, 140, 1868

Xue, Y. Q., et al. 2010, ApJ, 720, 368

Zehavi, I., et al. 2011, ApJ, 736, 59

Zehavi, I., et al. 2005, ApJ, 630, 1

Zubovas, K., et al. 2013, MNRAS, 433, 3079