

Genetic interactions with stressful environments in depression and addiction

CLINICAL REFLECTION

Margit Burmeister

& Srijan Sen

SUMMARY

Stress is the most important proximal precipitant of depression, yet most large genome-wide association studies (GWAS) do not include stress as a variable. Here, we review how gene × environment (G × E) interaction might impede the discovery of genetic factors, discuss two examples of G×E interaction in depression and addiction, studies incorporating high-stress environments, as well as upcoming waves of genome-wide environment interaction studies (GWEIS). We discuss recent studies which have shown that genetic distributions can be affected by social factors such as migrations and socioeconomic background. These distinctions are not just academic but have practical consequences. Owing to interaction with the environment, genetic predispositions to depression should not be viewed as unmodifiable destiny. Patients may genetically differ not just in their response to drugs, as in the now well-recognised field of pharmacogenetics, but also in how they react to stressful environments and how they are affected by behavioural therapies.

KEYWORDS

Standard deviation; standard error; confidence interval; descriptive statistics; inference.

Nearly all first depressive episodes are triggered by a stressful life event (e.g. death of a loved one, divorce, job loss) or a stressful period of life (e.g. starting college, medical internship, military deployment). We have long known the propensity of individuals with high genetic liability, as measured by family history, to become depressed in response to stress, indicating the presence of gene \times environment (G \times E) interaction in depression (Kendler 2004). However, until recently, advancement on our knowledge about the nature of these G \times E interactions had stalled.

Specifically, after many smaller genome-wide association studies (GWAS) with no or few significant findings, recent GWAS of depression have utilised very large samples to identify a growing number of associated loci, with a recent meta-

analysis finding 178 depression-associated loci in a sample of >1 million participants (Levey 2020). This progress opens the door to gaining insights into $G \times E$ interactions in depression but requires different study designs and approaches to maximise understanding.

Two major forms of G × E interaction: diathesis–stress and differential susceptibility

How genes and environment interact can be simple or complex (Haldane 1938). Figure 1 illustrates additive effects and the simplest two ways of $G \times E$ interaction (diathesis—stress and differential susceptibility).

In the diathesis–stress model (Fig. 1(b)), the vulnerability or risk allele increases the likelihood of an environmental stressor leading to the outcome (such as depression), whereas the resilience allele leaves the individual unaffected. Such risk alleles should be identifiable by traditional GWAS with a large enough sample, even if the environment is not known. These vulnerability alleles are, however, more easily detectable in studies in which all participants are exposed to the risk environment, such as post-traumatic stress disorder (PTSD) studies where all participants were deployed in military action, addiction studies in which all family members are from families who drink or smoke, or special studies of stress-induced depression such as the Intern Health Study (Sen 2010) or studies of depression after childbirth or major medical stressors such as mastectomy or myocardial infarction.

In the differential susceptibility model (Belsky 2009) (Fig. 1(c)), individuals differ in 'plasticity', and positive and negative environments can have opposite effects – people without the plasticity allele are less affected by the environment, whereas those with the plasticity allele are at higher risk in the negative environment but also benefit more from the positive environment. GWAS in this scenario are predicted to give no or contradictory findings, as results depend on the environment – a study among people who do not drink or who live under low

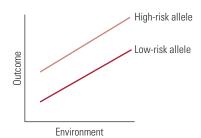
Margit Burmeister, PhD, is Associate Chair and tenured Professor of Computational Medicine & Bioinformatics and a Research Professor in the Michigan Neuroscience Institute, University of Michigan, Ann Arbor, MI, USA. She also holds appointments as Professor of Psychiatry and Professor of Human Genetics. She received her doctorate from the Ruprecht Karl University of Heidelberg in Germany for work at the European Molecular Biology Laboratory. She trained as a postdoctoral fellow at the University of California in San Francisco. She has held visiting Professorships at the Max Planck Institute for Molecular Genetics in Berlin, Shanghai Jiao Tong University, China, the Weizmann Institute of Science. Israel, the University of Heidelberg and the Chinese University of Hong Kong in Shenzhen, China, Srijan Sen, MD, PhD, is Director of the University of Michigan Depression Center and the Frances and Kenneth Eisenberg Professor of Depression and Neurosciences in the Department for Psychiatry, University of Michigan, Ann Arbor, MI, USA. He is also Associate Vice President for Health Sciences, Research Professor of the Michigan Neuroscience Institute and Professor for Computational Medicine & Bioinformatics at the University of Michigan, He received his MD and PhD at the University of Michigan and trained as resident in psychiatry at Yale University

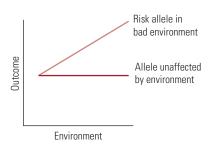
Correspondence Margit Burmeister. Email: margit@umich.edu

First received 7 Nov 2020 Final revision 11 Feb 2021 Accepted 14 Feb 2021

Copyright and usage

© The Author(s), 2021. Published by Cambridge University Press on behalf of the Royal College of Psychiatrists. This is an Open Access article, distributed under the terms of the Creative Commons Attribution licence (http://creativecommons.org/licenses/by/4.0/), which permits unrestricted re-use, distribution, and reproduction in any medium, provided the original work is properly cited.





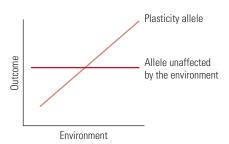


FIG 1 Gene × environment associations. (a) gene and environment effects (additive, no interaction). (b) Diathesis-stress (risk factor). (c) Differential susceptibility (plasticity).

stress may give opposite findings from a study performed in an environment with high alcohol use or high stress, and large meta-analyses that mix all types of environment are not likely to yield any significant findings. The association of the serotonin transporter promoter polymorphism with depression in the presence of stress may be a case in point, as the risk variant under stress is also more protective in a beneficial environment (van IJzendoorn 2012), and meta-analyses have come to contradictory conclusions (Karg 2011; Culverhouse 2018).

From a translational perspective, if genetic risk is primarily due to plasticity factors, it suggests that individuals at high genetic risk might also disproportionately benefit more from behavioural or environmental interventions (Belsky 2009).

An illustrative example is the study of single-nucleotide polymorphisms (SNPs) in the nicotinic acetylcholine receptor 5 that had long been associated with number of cigarettes smoked (Li 2009). A recent study (Taylor 2014) investigated the effect of this locus on weight (body mass index, BMI). As expected from the effect of smoking in reducing body weight, the study found that the risk haplotype (the minor allele) was associated with reduced BMI in current smokers. However, against expectations, the authors found that people who had never smoked showed an increase in BMI for the same allele (Fig. 2).

To see even a nominally significant effect of the locus on BMI without stratifying by smoking status – as is common in GWAS of BMI – would require a sample of >750 000 participants. In fact, GWAS of obesity/BMI/weight have not identified this locus (Locke 2015; Yengo 2018). Further, one would expect contradictory results if a study were performed in populations with low versus high prevalence of smoking. Hence, future genetic studies of BMI should consider smoking status.

High stress paradigms: physician stress, childbirth and PTSD

One way to overcome the challenge of detecting the effect of genetic alleles on the trait is to sample at one extreme of the environment (Kendler 2006).

For major depressive disorder (MDD), it is clear that stress is a major trigger, hence one currently used paradigm to study factors involved in depression is to use a population under high stress. Examples are the first year of medical residency, as in the Intern Health Study (Sen 2010), military deployment of veterans (Nievergelt 2019) or the specific stressor of childbirth as a trigger of post-partum depression (Bauer 2019). In the Intern Health Study, we found that polygenic risk scores from large case-control GWAS in MDD could predict risk but were particularly strong in predicting resilience to MDD under this stress (Fang 2020). Such studies do not study the interaction per se, but use of a high-stress paradigm favours identification of genetic factors that act in the presence of stress, regardless of whether they are vulnerability or plasticity factors. Such studies where one stressor is consistently present may be helpful to identify both genetic and environmental resilience factors (Kim-Cohen 2012), a topic of great interest in positive psychology and of clinical relevance.

FKBP5 and GABRA2: two examples of working G × E models

Historical candidate genes of stress and depression in general have not fared well (Border 2019), but

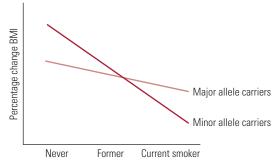


FIG 2 Association between body mass index (BMI) and smoking status in people with single-nucleotide polymorphisms (SNPs) in the nicotinic acetylcholine receptor 5. BMI, body mass index; major allele, the most common allele for the SNP; minor allele, the second most common allele for the SNP. Drawn using data from Taylor et al (2014).

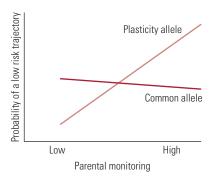


FIG 4 Probability of externalising behaviour depending on parental monitoring style in people with the plasticity allele of *GABRA2* compared with those with the common (typical) allele. After Trucco et al (2016).

the following two examples seem to have survived the test of time.

FKBP5, encoding FK506-binding protein 51

Stress activates the hypothalamic-pituitary-adrenal (HPA) axis, which in turn stimulates glucocorticoids. These bind to glucocorticoid receptors, which activates a number of genes, including FKBP5 (which encodes the FK506-binding protein 51 (FKBP51)), that then dampen the HPA axis (Matosin 2018; Menke 2019). FKBP51 is a co-chaperone of the glucocorticoid receptor. Its gene, FKBP5, is activated by the glucocorticoid receptor. This activation is dampened by methylation (Fig. 3). The rarer T allele of one SNP in the enhancer of FKBP5 increases the binding of the transcriptional machinery and hence increases the glucocorticoid-receptor mediated HPA dysregulation of the stress response and increases risk for MDD in those subjected to childhood trauma

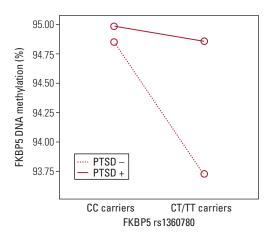


FIG 3 Association between methylation of *FKBP5* and symptoms of post-traumatic stress disorder (PTSD) in people with the risk allele (T) of *FKBP5* compared with those with the common (typical) allele (C). Redrawn with permission from Kang et al (2019).

(Matosin 2018), and for PTSD (Fig. 3, Kang et al, 2019). The mechanism appears to be that the C allele can be methylated, e.g. by a stressful experience such as PTSD, leading to a dampened HPA axis response, whereas the risk T allele cannot be methylated and its carriers are less buffered against the traumatic experience.

GABRA2, encoding the α_2 subunit of the GABA_A receptor

The GABRA2 gene evolved as a candidate risk variant from linkage studies (Long 1998; Edenberg 2004), and meta-analyses confirmed its association with alcoholism (Zintzaras 2012; Li 2014), which we showed was in part mediated through impulsivity (Villafuerte 2012, 2013). Although GABRA2 appeared as a traditional risk vulnerability factor in the original studies, which were based in families with high levels of alcoholism, our studies show that the GABRA2 'risk' haplotype is best understood as a plasticity allele, as individuals with the plasticity allele are more influenced by parents (Trucco 2016) or by peers (Villafuerte 2014; Trucco 2017), in both a negative and a positive manner (Fig. 4). A recent study of 11 000 individuals confirmed GABRA2 as a genetic plasticity factor with regard to behavioural outcomes (Schlomer 2020), whereas GWAS of alcoholism or alcohol intake (Gelernter 2019; Kranzler 2019) did not identify GABRA2 as a risk variant. The molecular mechanism is still not understood as the plasticity allele of GABRA2 is a haplotype involving >200 SNPs (Enoch 2008), none of them known to be functional.

From large GWAS hits to polygenic effects

GWAS, as successful as they have been in identifying thousands of risk variants (Mills 2019), have one huge disadvantage: by testing millions of SNPs, the number of statistical tests is large, and therefore a P-value of 5×10^{-8} , correcting for 1 million independent tests, is considered the statistical threshold of significance. That means that the number of samples to find a significant hit is extremely large (in the hundreds of thousands) to identify >100 genome-wide significant hits, which usually explain only a few per cent of the risk. There is a linear relationship between significant loci and sample size, suggesting that many more potential hits can be found (Visscher 2012).

Polygenic risk scores (PRS) have started to overcome this dilemma (Wray 2007). A PRS is calculated from a large GWAS on all or a subset of SNPs (e.g. the top 1% or top 10%). After accounting for the first 5–10 principal components, all selected SNPs are weighted by effect size on the trait of

interest, accounting for the direction of the effect. In this manner, a participant in a new study not overlapping the original GWAS can be assigned a single PRS, and where the score falls within the spectrum of the group, that indicates the degree to which they are at risk. For example, in the Intern Health Study, we found that medical interns in the lowest 5% of PRS were highly significantly protected from depression during the internship year, whereas those in the top 5% were at significantly higher risk, but the difference between the top 5%, top 30% and average PRS was small (Fang 2020), indicating that in a high-stress environment, genetic differences of resilience are more prominent.

Moving from candidate genes to GWEIS

Given the tentative evidence from a few candidate genes for plasticity in interaction with the environment, the field is now moving to genome-wide interaction studies, originally called gene-environmentwide interaction studies (GEWIS) (Thomas 2010) but now more commonly known as genome-wide environment interaction studies (GWEIS). A recent GWEIS considering the interaction between depression and life stress in two UK population-based cohorts (Generation Scotland and the UK biobank) has not, however, yielded genomewide significant SNPs, although gene-specific assessment put some candidate genes into prominence (Arnau-Soler 2019). As with $G \times E$ studies of candidate genes, whether asking about significant life events in the past 6 months is the best way of measuring stress in such large data-sets remains to be seen. In our opinion, we can have more confidence in stress measured during combat than in stress that happens to be reported at the time of recruitment in such a large population-wide dataset across many age groups and life risks.

Not all environment is purely environmental, and not all genetics is genetic!

The possibility to now perform genetic analysis using polygenic risk scores (PRS) on large samples has opened a new field, studying the influence of genes on continuous traits (e.g. educational achievement; Selzam 2017) that are known to have many socioeconomic influences. Such genetic studies are highly controversial. Since 'risk of' a continuous trait such as educational achievement is meaningless, it is more appropriate to use the broader term polygenic score (PGS) (also called the genomewide polygenic score, GPS).

We think of genetic factors as clearly distinct from environmental factors. However, when it comes to behaviour, the lines are not distinct. For lifestyle choices and many other environmental factors, genetics may contribute predictors of behaviours and propensities to certain behaviours that may usually be seen as environmental: the propensity for smoking clearly has genetic contributions, 'accident-proneness' in children may be linked to personality traits of 'sensation seeking' or low 'harm avoidance', and two well-recognised 'environmental' factors contributing to depression, experience of childhood trauma and life stressors (Kendler 1998), actually have a genetic propensity.

On the other hand, although overall population effects are usually accounted for by removing the effects of the first principal components when calculating PGS, some social factors may remain. So when the PGS for educational attainment explains 8% of a 16-year-old's test score (Selzam 2017), this does not necessarily mean that 8% of the score is predicted genetically. For example, socioeconomic background and local migrations may reflect long-standing biases in society of how people migrated and which schools they can attend (Abdellaoui 2019).

This new field of social genomics (Adam 2019) will be go back to old controversies of nature versus nurture with new insights. By placing as much attention on analysing the environment as the millions of genetic alleles, a better recognition of G×E interactions will bring both genetic and sociological advances. Personalised medicine when it comes to depression may not be limited to 'which drug works best' for a given patient, but will include recognition that some patients may respond differently to various types of behavioural therapy. Especially when it comes to behaviour, our genetic background does not determine our destiny; but rather, our destiny is plastic, and modifying it may involve optimising environments according to our genetic background.

Author contributions

M.B. wrote the first draft and designed Figs 1, 2 and 4. S.S. extensively edited the manuscript.

Funding

S.S. gratefully acknowledges funding from the National Institute of Mental Health (grant MH101459).

Declaration of interest

None.

References

*Particularly important references.

*Abdellaoui A, Hugh-Jones D, Yengo L, et al (2019) Genetic correlates of social stratification in Great Britain. *Nature Human Behaviour*, 3: 1332–42.

Adam D (2019) The promise and peril of the new science of social genomics. *Nature*, **574**: 618–20.

*Arnau-Soler A, Macdonald-Dunlop E, Adams MJ, et al (2019) Genomewide by environment interaction studies of depressive symptoms and psychosocial stress in UK Biobank and Generation Scotland. *Translational Psychiatry*, 9: 14.

Bauer AE, Liu X, Byrne EM, et al (2019) Genetic risk scores for major psychiatric disorders and the risk of postpartum psychiatric disorders. *Translational Psychiatry*, **9**: 288.

*Belsky J, Pluess M (2009) Beyond diathesis stress: differential susceptibility to environmental influences. *Psychological Bulletin*, **135**: 885–908.

*Border R, Johnson EC, Evans LM, et al (2019) No support for historical candidate gene or candidate gene-by-interaction hypotheses for major depression across multiple large samples. *American Journal of Psychiatry*, **176**: 376–87.

Culverhouse RC, Saccone NL, Horton AC, et al (2018) Collaborative metaanalysis finds no evidence of a strong interaction between stress and 5-HTTLPR genotype contributing to the development of depression. *Molecular Psychiatry*, **23**: 133–42.

Edenberg HJ, Dick DM, Xuei X, et al (2004) Variations in *GABRA2*, encoding the alpha 2 subunit of the GABA(A) receptor, are associated with alcohol dependence and with brain oscillations. *American Journal of Human Genetics*. **74**: 705–14.

Enoch MA (2008) The role of $GABA_A$ receptors in the development of alcoholism. *Pharmacology Biochemistry and Behavior*, **90**: 95–104.

*Fang Y, Scott L, Song P, et al (2020) Genomic prediction of depression risk and resilience under stress. *Nature Human Behaviour*, 4: 111–8.

Gelernter J, Sun N, Polimanti R, et al (2019) Genome-wide association study of maximum habitual alcohol intake in >140 000 U.S. European and African American veterans yields novel risk loci. *Biological Psychiatry*, **86**: 365–76.

Haldane JBS (1938) $\it Heredity \ and \ Politics.$ G. Allen & Unwin.

Kang JI, Kim TY, Choi JH, et al (2019) Allele-specific DNA methylation level of FKBP5 is associated with post-traumatic stress disorder. *Psychoneuroendocrinology*, **103**: 1–7.

*Karg K, Burmeister M, Shedden K, et al (2011) The serotonin transporter promoter variant (5-HTTLPR), stress, and depression meta-analysis revisited: evidence of genetic moderation. *Archives of General Psychiatry*, **68**: 444–54.

Kendler KS (1998) Anna-Monika-Prize paper. Major depression and the environment: a psychiatric genetic perspective. *Pharmacopsychiatry*, **31**: 5–9.

Kendler KS, Kuhn J, Prescott CA (2004) The interrelationship of neuroticism, sex, and stressful life events in the prediction of episodes of major depression. *American Journal of Psychiatry*, **161**: 631–6.

Kendler KS, Gardner CO, Prescott CA (2006) Toward a comprehensive developmental model for major depression in men. *American Journal of Psychiatry*, **163**: 115–24.

Kim-Cohen J, Turkewitz R (2012) Resilience and measured gene-environment interactions. *Development and Psychopathology*, **24**: 1297–306.

Kranzler HR, Zhou H, Kember RL, et al (2019) Genome-wide association study of alcohol consumption and use disorder in 274 424 individuals from multiple populations. *Nature Communications*, **10**: 1499.

*Levey DF, Stein MB, Wendt FR, et al (2020) GWAS of depression phenotypes in the Million Veteran Program and meta-analysis in more than 1.2 million participants yields 178 independent risk loci. *MedRxiv* [Preprint]. Available from: https://doi.org/10.1101/2020.05.18.20100685.

Li MD, Burmeister M (2009) New insights into the genetics of addiction. *Nature Reviews Genetics*, **10**: 225–31.

Li D, Sulovari A, Cheng C, et al (2014) Association of gamma-aminobutyric acid A receptor α_2 gene (*GABRA2*) with alcohol use disorder. Neuropsychopharmacology, **39**: 907–18.

Locke AE, Kahali B, Berndt SI, et al (2015) Genetic studies of body mass index yield new insights for obesity biology. *Nature*, **518**: 197–206.

Long JC, Knowler WC, Hanson RL, et al (1998) Evidence for genetic linkage to alcohol dependence on chromosomes 4 and 11 from an autosome-wide scan in an American Indian population. *American Journal of Medical Genetics*. **81**: 216–21.

Matosin N, Halldorsdottir T, Binder EB (2018) Understanding the molecular mechanisms underpinning gene by environment interactions in psychiatric disorders: the FKBP5 model. *Biological Psychiatry*, **83**: 821–30.

Menke A (2019) Is the HPA axis as target for depression outdated, or is there a new hope? *Frontiers in Psychiatry*, **10**: 101.

*Mills MC, Rahal C (2019) A scientometric review of genome-wide association studies. *Communications Biology*, **2**: 9.

Nievergelt CM, Maihofer AX, Klengel T, et al (2019) International metaanalysis of PTSD genome-wide association studies identifies sex- and ancestry-specific genetic risk loci. *Nature Communications.* **10**: 4558.

Schlomer GL, Cleveland HH, Feinberg ME, et al (2020) Longitudinal links between adolescent and peer conduct problems and moderation by a sensitivity genetic index. *Journal of Research on Adolescence* [Epub ahead of print] 31 Oct. Available from: https://doi.org/10.1111/jora.12592.

Selzam S, Krapohl E, Von Stumm S, et al (2017) Predicting educational achievement from DNA. *Molecular Psychiatry*, 22: 267–72.

*Sen S, Kranzler HR, Krystal JH, et al (2010) A prospective cohort study investigating factors associated with depression during medical internship. *Archives of General Psychiatry*, **67**: 557–65.

Taylor AE, Morris RW, Fluharty ME, et al (2014) Stratification by smoking status reveals an association of CHRNA5-A3-B4 genotype with body mass index in never smokers. *PLoS Genetics*, **10**: e1004799.

*Thomas D (2010) Gene—environment-wide association studies: emerging approaches. *Nature Reviews Genetics*. 11: 259–72.

Trucco EM, Villafuerte S, Heitzeg MM, et al (2016) Susceptibility effects of GABA receptor subunit alpha-2 (*GABRA2*) variants and parental monitoring on externalizing behavior trajectories: risk and protection conveyed by the minor allele. *Development and Psychopathology*, **28**: 15–26.

Trucco EM, Villafuerte S, Burmeister M, et al (2017) Beyond risk: prospective effects of GABA receptor subunit alpha-2 (*GABRA2*) × positive peer involvement on adolescent behavior. *Development and Psychopathology*, 29: 711–24.

van IJzendoorn MH, Belsky J, Bakermans-Kranenburg MJ (2012) Serotonin transporter genotype 5HTTLPR as a marker of differential susceptibility? A meta-analysis of child and adolescent gene-by-environment studies. *Translational Psychiatry*, 2: e147.

Villafuerte S, Heitzeg MM, Foley S, et al (2012) Impulsiveness and insula activation during reward anticipation are associated with genetic variants in *GABRA2* in a family sample enriched for alcoholism. *Molecular Psychiatry*, 17: 511–9.

Villafuerte S, Strumba V, Stoltenberg SF, et al (2013) Impulsiveness mediates the association between *GABRA2* SNPs and lifetime alcohol problems. *Genes, Brain and Behavior*, 12: 525–31.

Villafuerte S, Trucco EM, Heitzeg MM, et al (2014) Genetic variation in *GABRA2* moderates peer influence on externalizing behavior in adolescents. *Brain and Behavior*, **4**: 833–40.

Visscher PM, Brown MA, McCarthy MI, et al (2012) Five years of GWAS discovery. *American Journal of Human Genetics*, **90**: 7–24.

*Wray NR, Goddard ME, Visscher PM (2007) Prediction of individual genetic risk to disease from genome-wide association studies. *Genome Research*, 17: 1520–8.

Yengo L, Sidorenko J, Kemper KE (2018) Meta-analysis of genome-wide association studies for height and body mass index in approximately 700000 individuals of European ancestry. *Human Molecular Genetics*, **27**: 3641–9.

Zintzaras E (2012) Gamma-aminobutyric acid A receptor, α -2 (*GABRA2*) variants as individual markers for alcoholism: a meta-analysis. *Psychiatric Genetics*, **22**: 189–96.