



# Fluid-mediated sources of granular temperature at finite Reynolds numbers

Aaron M. Lattanzi<sup>1,†</sup>, Vahid Tavanashad<sup>2</sup>, Shankar Subramaniam<sup>2</sup> and Jesse Capecelatro<sup>1,3</sup>

<sup>1</sup>Department of Mechanical Engineering, University of Michigan, Ann Arbor, MI 48109, USA

<sup>2</sup>Department of Mechanical Engineering, Iowa State University, Ames, IA 50011-2030, USA

<sup>3</sup>Department of Aerospace Engineering, University of Michigan, Ann Arbor, MI 48109, USA

(Received 3 December 2021; revised 29 March 2022; accepted 12 April 2022)

We derive analytical solutions for hydrodynamic sources and sinks to granular temperature in moderately dense suspensions of elastic particles at finite Reynolds numbers. Modelling the neighbour-induced drag disturbances with a Langevin equation allows an exact solution for the joint fluctuating acceleration–velocity distribution function P(v', a'; t). Quadrant-conditioned covariance integrals of P(v', a'; t) yield the hydrodynamic source and sink that dictate the evolution of granular temperature that can be used in Eulerian two-fluid models. Analytical predictions agree with benchmark data from particle-resolved direct numerical simulations and show promise as a general theory from gas–solid to bubbly flows.

Key words: multiphase and particle-laden flows

# 1. Introduction

Hydrodynamic interactions between viscous fluids and a disperse phase (particles, droplets or bubbles) give rise to complex dynamics that are important to many engineering and environmental applications. From the production of biofuels to post-combustion carbon capture, multiphase reactors are at the heart of nearly all chemical transformation processes. Environmental systems such as gravity currents, debris flows and sand dunes are also of great societal interest. Broadly speaking, the aforementioned examples are characterized by turbulent fluid flow and moderate to high solids volume fractions.

† Email address for correspondence: aaron.lattanzi@colorado.edu

© The Author(s), 2022. Published by Cambridge University Press. This is an Open Access article, distributed under the terms of the Creative Commons Attribution licence (https://creativecommons.org/licenses/by/4.0/), which permits unrestricted re-use, distribution, and reproduction in any medium, provided the original work is properly cited.

The kinetic theory of rapid granular flows is now generally accepted as a valid description of moderately dense particulate systems. Namely, Enskog theory connects rigorously the evolution of the single-particle distribution function

$$\frac{\partial f}{\partial t} + \boldsymbol{v} \cdot \nabla_{\boldsymbol{x}} f + \nabla_{\boldsymbol{v}} \cdot (\boldsymbol{a}_{h} f) = \boldsymbol{\Omega}$$
(1.1)

to continuum equations for the solids-phase moments, e.g. mass, momentum and kinetic energy (granular temperature) (Lun *et al.* 1984; Garzó & Dufty 1999). In (1.1), *f* is the average number density of particles at location *x* with velocity *v* at time *t*, subscripts on the  $\nabla$  operator denote the sample space variables being differentiated,  $a_h$  is the acceleration due to hydrodynamic interactions (other external forces are neglected), and  $\Omega$  is the collision operator. For granular flows, one would ignore the term involving  $a_h$  in (1.1) and complete a Chapman–Enskog expansion to arrive at macroscopic balance relations (e.g. granular temperature) and transport coefficients. However, neglecting the presence of a viscous fluid makes granular kinetic theories incapable of predicting solids motion in fluidized systems.

To address this deficiency, driven systems with stochastic velocity fluctuations have been theoretically (Puglisi *et al.* 1998; Cafiero, Luding & Jürgen Herrmann 2000; Pagonabarraga *et al.* 2001; Srebro & Levine 2004) and experimentally (Yu, Schröter & Sperl 2020) examined and incorporated into Chapman–Enskog expansions (Garzó *et al.* 2012; Khalil & Garzó 2020). Additionally, closures for hydrodynamic sources and sinks to granular temperature have been proposed from phenomenological scaling arguments and multipole simulations (Koch & Sangani 1999). However, fluid-mediated sources of granular temperature, resulting from a statistical description of hydrodynamic forces, have not been validated at finite Reynolds numbers and solids volume fraction. We show, for the first time, consistency between analytical solutions for sources and sinks to granular temperature and data obtained from particle-resolved direct numerical simulation (PR–DNS) at finite Reynolds numbers and solids volume fraction.

# 2. Homogeneous fluidization of spherical particles

In this study, we consider homogeneous fluidization of elastic smooth spheres (see figure 1). Elastic contacts conserve kinetic energy, thus collisions may redistribute particle velocity fluctuations  $\mathbf{v}'_p$  without providing a direct sink to granular temperature, defined as  $T = \langle \mathbf{v}'_p \cdot \mathbf{v}'_p \rangle/3$ . Therefore, capturing granular temperature in the present system requires appropriate specification of the particle acceleration due to hydrodynamic interactions. Here, angled brackets denote an ensemble average, and a single prime denotes a fluctuation from the ensemble average. A constant mean pressure gradient is imposed on the fluid to obtain a uniform slip velocity with mean Reynolds number  $Re_m = (1 - \langle \phi \rangle)\rho_f d_p |\langle \mathbf{w} \rangle|/\mu_f$ , which drives the particles to a steady granular temperature, where  $\langle \phi \rangle$  is the mean solids volume fraction,  $\rho_f$  is the fluid density,  $d_p$  is the particle diameter,  $\langle \mathbf{w} \rangle = \langle \mathbf{u}_f \rangle - \langle \mathbf{v}_p \rangle$  is the mean slip velocity between the fluid  $\langle \mathbf{u}_f \rangle$  and particles  $\langle \mathbf{v}_p \rangle$ , and  $\mu_f$  is the dynamic viscosity.

The evolution of granular temperature in this system is dictated by the covariance of fluctuating hydrodynamic acceleration  $a'_h$  and particle velocity  $v'_p$ :

$$\frac{\mathrm{d}T}{\mathrm{d}t} \equiv S - \Gamma = \frac{2}{3} \langle \boldsymbol{a}'_h \cdot \boldsymbol{v}'_p \rangle, \qquad (2.1)$$

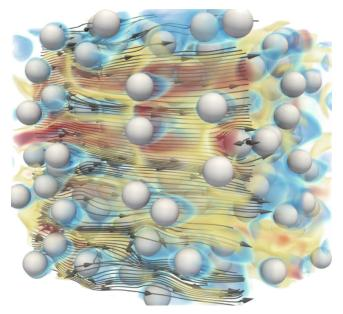


Figure 1. PR–DNS of homogeneous fluidization at  $Re_m = 20$ ,  $\rho_p/\rho_f = 1000$  and  $\langle \phi \rangle = 0.1$ . Arrows denote fluid streamlines; velocity magnitude shown in colour.

which contains sources S and sinks  $\Gamma$  (Tenneti, Mehrabadi & Subramaniam 2016). Therefore, accurate descriptions for  $a'_h$  are crucial to capturing T(t) in homogeneous fluidization of elastic spheres.

For a particle subjected to hydrodynamic forces, its total translational velocity  $v_p = \langle v_p \rangle + v'_p$  follows from

$$m_p \frac{\mathrm{d}\boldsymbol{v}_p}{\mathrm{d}t} = \int_{\partial \Omega} \boldsymbol{\tau} \cdot \boldsymbol{n} \,\mathrm{d}S,\tag{2.2}$$

where  $m_p$  is the particle mass, and surface integration of the fluid stress tensor  $\tau$ (comprised of pressure and viscous stress) gives the total hydrodynamic acceleration  $a_h$ . A model for  $a_h(t)$  has been obtained in the limit of an isolated sphere and Stokes flow by Maxey & Riley (1983); it involves a superposition of forces from the undisturbed fluid flow, quasi-steady drag, added mass and Basset history. At finite solids volume fractions and Reynolds numbers, analytical evaluation of the fluid stress integral is not tractable. Alternatively, correlations are often obtained from PR–DNS by ensemble averaging the net hydrodynamic force acting on a suspension. However, as shown in figure 1, particles interact with fluid wakes generated by their neighbours – referred to as pseudo-turbulent kinetic energy (PTKE) – leading to a distribution of hydrodynamic forces (Akiki, Jackson & Balachandar 2016) that drive relative motion between particles. The application of a drag correlation, obtained from ensemble averaging, cannot capture the distribution in hydrodynamic force. We describe this PTKE-induced drag distribution as a stochastic process in § 3. The predictive capability of the theory is emphasized in §4 for  $\{Re_m \in [10, 100]; \langle \phi \rangle \in [0.1, 0.4]; \rho_p / \rho_f \in [100, 1000]\}$ , where  $\rho_p$  is the particle density, and considerations are given to low density ratio (bubbly) flows  $\rho_p/\rho_f \ll 1$  in § **4.3**.

#### 3. Stochastic process and solutions

At the conditions considered here, hydrodynamic disturbances are attributed to PTKE generated by fluid boundary layers of neighbouring particles (Mehrabadi *et al.* 2015; Shallcross, Fox & Capecelatro 2020). Thus the drag force is decomposed into a mean contribution and a stochastic fluctuation  $a''_h$  according to

$$\boldsymbol{a}_{h} \equiv \frac{1}{m_{p}} \int_{\partial \Omega} \boldsymbol{\tau} \cdot \boldsymbol{n} \, \mathrm{d}S = \frac{1}{\tau_{d}} \left( \langle \boldsymbol{u}_{f} \rangle - \boldsymbol{v}_{p} \right) + \boldsymbol{a}_{h}^{\prime\prime}, \tag{3.1}$$

where  $\tau_d = \tau_p/F$  is the hydrodynamic time scale,  $\tau_p = \rho_p d_p^2/(18\mu_f)$  is the Stokes time scale, and  $F(\langle \phi \rangle, Re_m)$  is a correction to Stokes drag that may be obtained from PR-DNS. Ensemble averaging (3.1) gives  $\langle a_h \rangle$ . Removal of  $\langle a_h \rangle$  yields a reference frame that moves with the mean particle velocity and a fluctuating acceleration  $a'_h = -v'_p/\tau_d + a''_h$ , where it is reiterated that single primes denote a fluctuation from the ensemble average, while double primes denote a stochastic fluctuation. We describe  $a''_h$  with an appropriate acceleration Langevin equation (Lattanzi *et al.* 2021):

$$\mathrm{d}\boldsymbol{v}_{p}^{\prime} = -\frac{1}{\tau_{d}}\,\boldsymbol{v}_{p}^{\prime}\,\mathrm{d}t + \boldsymbol{a}_{h}^{\prime\prime}\,\mathrm{d}t, \qquad (3.2a)$$

$$da''_{h} = -\frac{1}{\tau_{a''}} a''_{h} dt + \sqrt{\frac{2}{\tau_{a''}}} \sigma_{a''} dW_{t}, \qquad (3.2b)$$

where  $\tau_{a''}$  is the integral time scale of the stochastic acceleration,  $\sigma_{a''}$  is the standard deviation, and  $dW_t$  is a Wiener process increment.

At this point, we consider some subtleties associated with (3.1). When applying drag correlations to PR–DNS data, Tenneti *et al.* (2010) showed that incorrect dynamics for the granular temperature were obtained if the instantaneous particle velocity was utilized. In the absence of the stochastic fluctuation,  $a'_h$  agrees with the observations of Tenneti *et al.* (2010) since velocity fluctuations can be dissipated only via  $-v'_p/\tau_d$ . However, Lattanzi *et al.* (2020) showed that  $a''_h$  leads to a covariance  $\langle a''_h \cdot v'_p \rangle$  that acts as a net source to granular temperature when averaged over all of  $a''_h - v'_p$  phase space. Therefore, the fluctuating hydrodynamic acceleration  $a'_h$  is comprised of a solely dissipative component  $-v'_p/\tau_d$  as well as a contribution from the stochastic process  $a''_h$ , which may act as a source or sink at the particle level but is overall a source when the entire suspension is considered.

Tenneti *et al.* (2010) showed that sources occur when the fluctuating acceleration is aligned with the fluctuating particle velocity (quadrants 1 and 3 in  $a'_h - v'_p$  phase space), and sinks occur for the converse case (quadrants 2 and 4). To quantify *S* and  $\Gamma$ , one must evaluate the quadrant-conditioned acceleration-velocity covariance; see (2.1). Thus we seek the joint probability distribution resulting from (3.2*a*) and (3.2*b*). Considering isotropic fluctuations and constant coefficients, we derive the acceleration-velocity distribution in Appendix A. Here, we report the salient result that the probability  $P(v', a'; t) = \mathcal{N}(0, \bar{\Sigma}^{-1}(t))$  is a normal distribution with time-dependent covariance

tensor  $\bar{\boldsymbol{\Sigma}}(t)$  given by

$$\bar{\Sigma}(t) = \begin{bmatrix}
\frac{1}{\tau_d^2} \sigma_{v'}^2(t) - \frac{1}{\tau_d} \sigma_{v'a''}(t) + \sigma_{a''}^2 & -\frac{1}{\tau_d} \sigma_{v'}^2(t) + \sigma_{v'a''}(t) \\
-\frac{1}{\tau_d} \sigma_{v'}^2(t) + \sigma_{v'a''}(t) & \sigma_{v'}^2(t)
\end{bmatrix},$$

$$\sigma_{v'}^2(t) = \sigma_{a''}^2 \hat{\tau}^+ \begin{bmatrix}
\tau_d \mathbb{E}_1 + 2\hat{\tau}^- (\mathbb{E}_1 - \mathbb{E}_2) + \mathbb{C}_0 \tau_d (1 - \mathbb{E}_1) - 2\rho_0 \sqrt{\frac{\mathbb{C}_0 \tau_d}{\hat{\tau}^+}} \hat{\tau}^- (\mathbb{E}_1 - \mathbb{E}_2)
\end{bmatrix},$$

$$\sigma_{v'a''}(t) = \sigma_{a''}^2 \hat{\tau}^+ \begin{bmatrix}
\mathbb{E}_2 + \rho_0 \sqrt{\frac{\mathbb{C}_0 \tau_d}{\hat{\tau}^+}} (1 - \mathbb{E}_2)
\end{bmatrix},$$
(3.3)

where  $\mathbb{E}_1 = [1 - \exp(-2t/\tau_d)]$ ,  $\mathbb{E}_2 = [1 - \exp(-t/\hat{\tau}^+)]$ ,  $\hat{\tau}^+ = \tau_d \tau_{a''}/(\tau_d + \tau_{a''})$ ,  $\hat{\tau}^- = \tau_d \tau_{a''}/(\tau_d - \tau_{a''})$ ,  $\rho_0 = \sigma_{v'a'',0}/(\sigma_{v',0}\sigma_{a''})$  is the initial correlation coefficient between the fluctuating velocity and stochastic acceleration, and  $\mathbb{C}_0 \ge 0$  is a proportionality constant that specifies the initial velocity variance  $\sigma_{v',0}^2$  as a fraction of the steady velocity variance  $\sigma_{v',\infty}^2 = \sigma_{a''}^2 \hat{\tau}^+ \tau_d$ . Following Stuart & Ord (2010), we derive relations for the quadrant-covariance of a joint-normal (see Appendix B):

$$S(t) = \frac{2\sqrt{\Sigma_{11}\Sigma_{22}}}{\pi} \left(\rho \arcsin\rho + \sqrt{1-\rho^2} + \frac{\pi}{2}\rho\right),\tag{3.4a}$$

$$\Gamma(t) = \frac{2\sqrt{\Sigma_{11}\Sigma_{22}}}{\pi} \left(\rho \arcsin \rho + \sqrt{1 - \rho^2} - \frac{\pi}{2}\rho\right),\tag{3.4b}$$

where  $\rho(t) = \Sigma_{12}/\sqrt{\Sigma_{11}\Sigma_{22}}$  is the correlation coefficient evaluated at time t.

Evaluation of (3.4) requires closure for the stochastic process. We approximate  $\tau_{a''}$  with the mean-free time between successive collisions (Chapman, Cowling & Burnett 1970):

$$\tau_{a''} \approx \tau_{col} = \frac{d_p}{24\langle \phi \rangle g_0} \sqrt{\frac{\pi}{T}},\tag{3.5}$$

where  $g_0$  is the radial distribution function at contact (Ma & Ahmadi 1988). Details regarding motivation for  $\tau_{a''} \approx \tau_{col}$  are provided in Lattanzi *et al.* (2021). Here, we summarize that the aforementioned study considers the time scale analysis of Wylie, Koch & Ladd (2003) and Mehrabadi *et al.* (2015), which characterizes a ratio between the mean particle response time to hydrodynamic force fluctuations and the mean time between collisions. For the hydrodynamic conditions emphasized in this study, results presented in Lattanzi *et al.* (2021) suggest that the mean collisional time scale is smaller than the mean hydrodynamic time scale, i.e. the flow is collisionally dominated. Furthermore, the steady granular temperature solution derived here, and given in (4.7), leads to quantitative agreement between theory and PR–DNS data for the hydrodynamic time scale (Lattanzi *et al.* 2021).

The drag time scale  $\tau_d(Re_m, \langle \phi \rangle)$  in (3.2*a*) is given by Tenneti, Garg & Subramaniam (2011), while the standard deviation  $\sigma_{a''}$  in (3.2*b*) is closed with a correlation obtained

from PR-DNS of freely evolving particle assemblies, given by

$$\sigma_{a''} = \beta f_{\langle \phi \rangle}^{\sigma_F} f_{iso} \, \frac{(1 - \langle \phi \rangle) \, |\langle w \rangle|}{\tau_p}, \tag{3.6a}$$

$$f_{\langle \phi \rangle}^{\sigma_F} = 5.39 \langle \phi \rangle - 4.00 \langle \phi \rangle^2 + 24.93 \langle \phi \rangle^3, \qquad (3.6b)$$

$$f_{iso} = \left(1 + 0.15 \, Re_m^{0.687}\right). \tag{3.6c}$$

Here,  $f_{iso}$  represents the drag correction for an isolated particle using the classical correlation of Schiller & Naumann (1933). We note that the correlation provided in (3.6) differs from that of stationary particle assemblies reported in Lattanzi *et al.* (2021). Here, the  $\beta$  factor is introduced to account for anisotropy. It is reiterated that stochastic fluctuations in the present theory are treated as isotropic, and the role of collisions is to redistribute components of the particle velocity fluctuations. To quantify hydrodynamic sources and sinks to granular temperature with an isotropic model, we average the force variance in all three directions. We note that  $\beta$  does not drive anisotropy in the granular temperature since the model is isotropic; future work along the lines discussed in § 5 will be needed to capture such phenomena. For conditions considered here, the force variance extracted from PR–DNS is observed to be ~3 times larger in the streamwise direction than the transverse directions (Lattanzi *et al.* 2021), yielding  $\beta = \sqrt{5/9}$  in the present work. We note that force anisotropy ( $\beta < 1$ ) may depend upon  $Re_m$  or  $\langle \phi \rangle$ , and future efforts to parametrize this quantity would be beneficial.

The present correlation for drag variation is fit to PR–DNS with freely evolving particles, while the correlation provided in Lattanzi *et al.* (2021) is fit to PR–DNS with fixed particles. It has been shown that the variance in hydrodynamic force grows with  $Re_T = \rho_f d_p \sqrt{T}/\mu_f$  (Huang *et al.* 2017). To gauge the role of particle mobility on drag variation, we consider the normalized standard deviation in streamwise hydrodynamic force for freely evolving and fixed particles (see figure 2). For  $\langle \phi \rangle \ge 0.2$ , the standard deviation in drag force is under-predicted by PR–DNS with fixed particles, when compared to freely evolving suspensions. Thus (3.6) takes the same form as that reported by Lattanzi *et al.* (2021), but with an anisotropy factor  $\beta$  and a solids volume fraction correction  $f_{\phi}^{\sigma_F}$  that is fit to data from PR–DNS with freely evolving particles. To this end, quantifying  $\sigma_{a''}$  over a wide range of conditions would also be of great value to the present theory.

Examining the theoretical inputs provided in (3.5)–(3.6) shows that  $\sigma_{a''}$  is constant for specified { $Re_m$ ;  $\langle \phi \rangle$ ;  $\tau_p$ }, but  $\tau_{a''} = f(T)$  varies in time. To account for the variable memory time scale, the constant-coefficient solutions in (3.3) are integrated forward in time by applying them to a time step  $\Delta t$ . More specifically, given a specified state at time *s*, the state at time  $s + \Delta t$  may be obtained by formally replacing  $t = \Delta t$  in (3.3). Repeating the procedure yields  $\bar{\Sigma}(t)$ , which may be utilized to compute S(t) and  $\Gamma(t)$  (see Appendix C).

## 4. Results

Analytical results are first compared with PR–DNS benchmark data for two canonical flows at  $Re_m = 20$ ,  $\langle \phi \rangle = 0.1$  and  $\rho_p / \rho_f = 1000$ . Namely, homogeneous heating systems (HHS) and homogeneous cooling systems (HCS) are examined in detail. In the former systems, particles are given an initial granular temperature  $T_0 = 0$ , while the latter

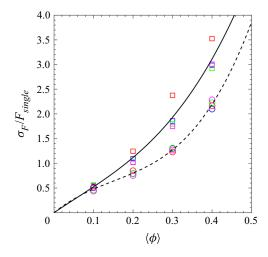


Figure 2. Standard deviation in drag force normalized by the drag force on an isolated sphere,  $F_{single} = 3\pi \mu_f d_p f_{iso} (1 - \langle \phi \rangle) |\langle w \rangle|$  (Schiller & Naumann 1933). Symbols denote PR–DNS data with freely evolving (square) and fixed (circle) particles. The solid line denotes (3.6*b*), while the dashed line denotes  $f_{\phi}^{\sigma_F}$  in Lattanzi *et al.* (2021);  $Re_m = 10$  (red),  $Re_m = 20$  (blue),  $Re_m = 50$  (green),  $Re_m = 100$  (magenta). Freely evolving PR–DNS data are at  $\rho_p / \rho_f = 100$ .

is initialized as  $T_0 > T_\infty$ , with  $T_\infty$  the steady granular temperature. Considering the dimensionless source  $\hat{S}(t) = S(t) \tau_p / ((1 - \langle \phi \rangle)^2 |\langle w \rangle|^2)$  (This normalization is not appropriate for the case of zero mean slip where the mean hydrodynamic drag is zero but there is a purely fluctuating part; such systems could be an interesting canonical case for model development.) and analogous dimensionless sink  $\hat{\Gamma}(t)$ , we observe acceptable agreement between analytical predictions and PR–DNS data (see figure 3). We note that T(t) is a result of integrating the difference  $S(t) - \Gamma(t)$ . Therefore, adding a constant to the source and sink at each time t preserves the difference, rendering T(t) invariant. For this reason, differences between S(t) and  $\Gamma(t)$  from PR–DNS and theory do not yield significant errors in the granular temperature. Physically speaking, departure between theory and simulations may be due to underlying assumptions in the model process – e.g. isotropic and constant  $\sigma_{a''}$  or the Markovian Ornstein–Uhlenbeck process with exponential autocorrelation function.

A direct consequence of characterizing accurately S(t) and  $\Gamma(t)$  is that the theory captures the temporal evolution of  $Re_T$  (see figure 3c). The ability of (3.3) to capture the granular temperature dynamics speaks to the statistical equivalence between the acceleration Langevin model and homogeneous fluidization of elastic particles at finite Reynolds numbers. To demonstrate equivalence at the level of joint statistics, we compare the acceleration–velocity probability distribution to scatter plots obtained from PR–DNS (see figure 4). Again, data extracted from PR–DNS are well characterized by P(v', a'; t) obtained from integration of (3.3). In HHS (figures 4a-c), granular temperature evolution is largely dominated by hydrodynamic sources (quadrants 1 and 3). By contrast, hydrodynamic sinks (quadrants 2 and 4) are dominant in HCS (figures 4d-f) since the systems must satisfy a fluctuation–dissipation relation and converge to a sustained particle velocity variance that results from a balance of source and sink.

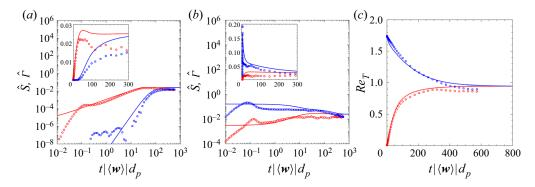


Figure 3. Non-dimensional source (red) and sink (blue) in (*a*) HHS with  $\rho_0 = 1$ , and (*b*) HCS with  $\rho_0 = -0.75$ , at { $Re_m = 20$ ;  $\langle \phi \rangle = 0.1$ ;  $\rho_p / \rho_f = 1000$ }. (*c*) Evolution of non-dimensional granular temperature for HHS (red) and HCS (blue). Analytic solution obtained from (3.4) (lines), PR–DNS data (symbols); insets show the same data with linear scaling.

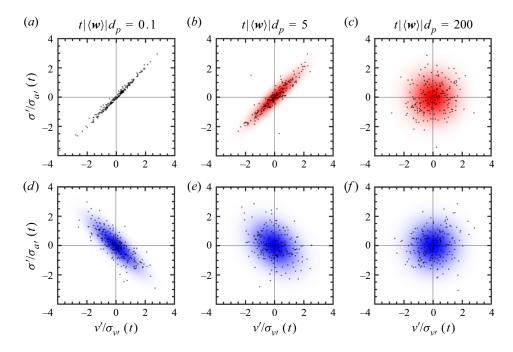


Figure 4. Joint p.d.f.s of the fluctuating particle acceleration and fluctuating particle velocity for HHS (a-c) and HCS (d-f). Analytic solution shown by colour, PR–DNS shown by symbols. The first and third quadrants correspond to sources of granular temperature, and the second and fourth quadrants correspond to dissipation.

#### 4.1. Reynolds number and solids volume fraction effects

To examine further the scaling and robustness of solutions presented herein, we consider  $Re_T(t)$  at  $Re_m \in [10, 100]$  with  $\langle \phi \rangle = 0.1$  and  $\rho_p / \rho_f = 100$  (see figure 5*a*). For the conditions considered, the theory predicts granular temperature evolution that is in accordance with PR–DNS results. However, we note that the  $Re_m = 100$  case shows a noticeable over-prediction for  $Re_T$  at steady state, with relative error  $\approx 18 \%$ . It should be noted that the that the anisotropy in fluid phase kinetic energy has an anomalous

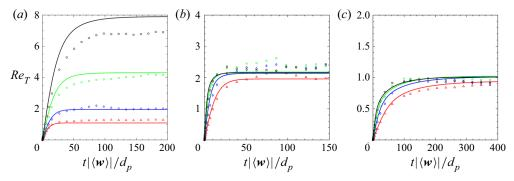


Figure 5. (a) Evolution of non-dimensional granular temperature in HHS for varying Reynolds number at  $\langle \phi \rangle = 0.1$ ,  $\rho_p / \rho_f = 100$ , with  $Re_m = 10$  (red),  $Re_m = 20$  (blue),  $Re_m = 50$  (green),  $Re_m = 100$  (black). Evolution of non-dimensional granular temperature for varying solids volume fraction at (b)  $Re_m = 20$ ,  $\rho_p / \rho_f = 100$ , and (c)  $\rho_p / \rho_f = 1000$ , with  $\langle \phi \rangle = 0.1$  (red),  $\langle \phi \rangle = 0.2$  (blue),  $\langle \phi \rangle = 0.3$  (green),  $\langle \phi \rangle = 0.4$ (black). Analytic solution shown by lines, PR–DNS shown by symbols.

dependence at  $\langle \phi \rangle = 0.1$ , when compared to higher solids volume fractions (Mehrabadi *et al.* 2015, Tavanashad *et al.* 2019). The anomalous anisotropy in fluid velocity fluctuations (see figures 2–3 and discussion in § 4.2 of Tavanashad *et al.* 2019) may in turn affect  $Re_T$  through anisotropy in the force fluctuations, which are not accounted for in the current model.

Probing the effect of solids volume fraction, we consider  $Re_T(t)$  at  $Re_m = 20$  with  $\langle \phi \rangle \in [0.1, 0.4]$  and  $\rho_p / \rho_f = 100$  (see figure 5b). Again, we observe reasonable agreement between theory and PR–DNS. Furthermore, the moderate growth in granular temperature for  $\langle \phi \rangle \ge 0.2$  is replicated appropriately with (3.6b). Repeating the analysis for  $\rho_p / \rho_f = 1000$ , which yields smaller steady granular temperature, again shows acceptable agreement with PR–DNS (see figure 5c). Thus the present results motivate further the notion that accurate and robust descriptions for  $\sigma_{a''}$  are of significant value to the present theory.

### 4.2. Comparison with Stokes flow theory

In this section, we consider comparison with the theory of Koch & Sangani (1999) (KS99), which was developed for inertial particles at moderate solids volume fractions and low Reynolds numbers (Stokes flow regime). The granular temperature balance for homogeneous fluidization of elastic particles (see (2.1)) is closed with KS99 theory according to

$$\frac{\mathrm{d}T}{\mathrm{d}t} \equiv S - \Gamma = \frac{d_p |\langle w \rangle|^2 R_s R_{drag}^2}{6\sqrt{\pi}\tau_p^2} T^{-1/2} - \frac{2R_{diss}}{\tau_p} T, \qquad (4.1)$$

where the coefficients appearing in (4.1) are given by

$$R_s = \frac{1}{g_0 \left( 1 + 3.5 \langle \phi \rangle^{1/2} + 5.9 \langle \phi \rangle \right)},\tag{4.2}$$

$$R_{drag} = \frac{1 + 3(\langle \phi \rangle/2)^{1/2} + (135/64)\langle \phi \rangle \ln\langle \phi \rangle + 17.14\langle \phi \rangle}{1 + 0.681\langle \phi \rangle - 8.48\langle \phi \rangle^2 + 8.16\langle \phi \rangle^3},$$
(4.3)

942 A7-9

A.M. Lattanzi, V. Tavanashad, S. Subramaniam and J. Capecelatro

$$R_{diss} = 1 + 3(\langle \phi \rangle / 2)^{1/2} + (135/64) \langle \phi \rangle \ln \langle \phi \rangle + 11.26 \langle \phi \rangle$$
$$\times \left(1 - 5.1 \langle \phi \rangle + 16.57 \langle \phi \rangle^2 - 21.77 \langle \phi \rangle^3\right) - \langle \phi \rangle g_0 \ln \varepsilon_m, \tag{4.4}$$

where  $\varepsilon_m = 0.01$  is the lubrication breakdown length. For homogeneous fluidization at a fixed Reynolds number, (4.1) yields a Bernoulli differential equation with constant coefficients, and may be solved analytically to obtain

$$T(t) = \left[\frac{a}{b} + \left(T_0^{3/2} - \frac{a}{b}\right) \exp\left(-\frac{3bt}{2}\right)\right]^{2/3},$$
(4.5)

where  $a = d_p |\langle w \rangle|^2 R_s R_{drag}^2 / (6\sqrt{\pi}\tau_p^2)$  is the source coefficient, and  $b = 2R_{diss}/\tau_p$  is the sink coefficient. In the long time limit, (4.5) yields a steady value

$$T_{\infty} = \left( |\langle w \rangle| R_{drag} \right)^2 \left[ \frac{R_s}{6\sqrt{\pi} \, St \, R_{diss}} \right]^{2/3},\tag{4.6}$$

where we emphasize that the Stokes number  $St = 2\tau_p |\langle w \rangle |R_{drag}/d_p$  is computed with the terminal velocity for an isolated sphere subject to Stokes drag, which is related to the slip velocity as  $U_t = |\langle w \rangle |R_{drag}$ . Equation (4.6) reveals that  $T_{\infty} \sim (\rho_p / \rho_f)^{-2/3}$  with KS99 theory.

Employing (4.5) and (4.1), the evolution of sources, sinks, and dimensionless granular temperature may be obtained readily for the conditions considered in figure 3 (see figure 6). Inspection of the source term in (4.1) shows that  $S \sim T^{-1/2}$  diverges as  $T \to 0$ . For the source-dominated heating system, KS99 theory predicts qualitatively incorrect evolutions for S(t) when compared to PR–DNS (see figure 6a). In fact, the slopes of the lines in figure 6(a) are given by the T exponent in (4.1) (namely, -1/2, 1) since the plot is in logarithmic scale. Since the balance in (4.1) may be formulated as an inhomogeneous first-order differential for  $U = T^{3/2}$ , the weakly singular source for T is mapped to a constant source for U, thereby yielding T(t) that is well-behaved in HHS. Therefore, KS99 theory predicts reasonable  $Re_T(t)$  in HHS, but does so by treating the fluid-mediated source term as a weakly singular impulse, which is physically incorrect. These results show that the hydrodynamic acceleration vector  $a_h$ , which plays a role in the Enskog equation (1.1), is not properly defined with KS99 theory. For HCS, S and  $\Gamma$  behaviour dramatically improves (see figure 6b); this implies that KS99 theory characterizes the hydrodynamic sink better than the source. The leading-order approximation to  $\Gamma$  is expected to follow the mean drag closure (a well-characterized quantity). Since KS99 theory employs a mean drag closure for  $\Gamma$ , improved predictions for dissipation-dominated flows are to be expected.

Repeating the parameter sweeps in figure 5 allows us to draw direct comparisons with KS99 theory over a wide range of conditions (see figure 7). At larger Reynolds numbers  $Re_m > 20$ , KS99 theory leads to under-predictions for the steady granular temperature, which is likely a consequence of extending the theory so far from Stokes flow (see figure 7*a*). At  $Re_m = 20$ , KS99 theory predicts the correct qualitative trends with increasing solids volume fraction and is in reasonable agreement with the present theory (see figures 7*b*,*c*).

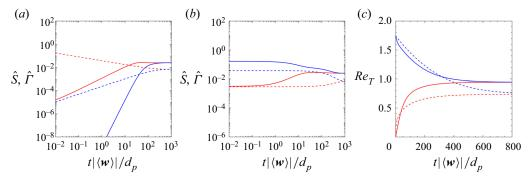


Figure 6. Same as figure 3, but dashed lines correspond to the theory of Koch & Sangani (1999).

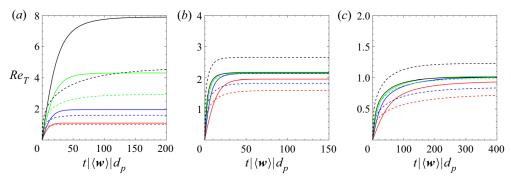


Figure 7. Same as figure 5, but dashed lines correspond to the theory of Koch & Sangani (1999).

#### 4.3. Density ratio scaling

While the present theory is designed around inertial particles at high density ratios  $\rho_p/\rho_f \gg 1$ , it is beneficial to consider the behaviour across density ratio. We first note that previous PR-DNS studies at  $\rho_p/\rho_f \ge 100$  have concluded that  $T_{\infty} \sim (\rho_p/\rho_f)^{-1}$ (Tang, Peters & Kuipers 2016; Tenneti et al. 2016), while the theory of KS99 predicts  $T_{\infty} \sim (\rho_p/\rho_f)^{-2/3}$  for inertial particles subject to Stokes flow. The aforementioned scalings from PR-DNS and theory will lead to unrealistic granular temperature for low density particles  $\rho_p/\rho_f \ll 1$ . The PR–DNS study of Tavanashad *et al.* (2019) showed that  $T_{\infty}$  levels off at low density ratio due to the additional dissipation associated with unsteady hydrodynamic forces (e.g. added mass and Basset history). Furthermore, for  $Re_m \in [10, 100]$  and  $\langle \phi \rangle = 0.1$ , Tavanashad, Passalacqua & Subramaniam (2021) showed that the correlation of Tenneti et al. (2011) replicated the mean drag forces obtained from freely evolving PR–DNS simulations of buoyant particles down to  $\rho_p/\rho_f = 0.01$ . Therefore, at  $Re_m = 20, 50, 100$  and  $\langle \phi \rangle = 0.1$ , we expect the  $\tau_d$  closure employed here to be reasonably accurate across density ratio. Taking  $\lim_{t\to\infty} \sigma_{y'}^2(t)$  in (3.3), we obtain an algebraic relation for the steady granular temperature resulting from the acceleration Langevin model:

$$T_{\infty} = \frac{\sigma_{a''}^2 \tau_d^2 \tau_{a''}(T_{\infty})}{\tau_d + \tau_{a''}(T_{\infty})}.$$
(4.7)

Solving (4.7) for  $T_{\infty}$  allows us to ascertain the behaviour of the present theory across a wide range of density ratios (see figure 8). Rather than a single power-law scaling,

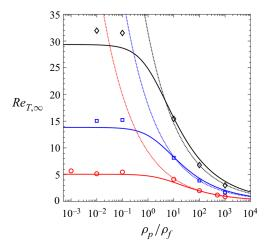


Figure 8. Non-dimensional granular temperature at steady state as a function of density ratio at  $Re_m = 20$  (red),  $Re_m = 50$  (blue),  $Re_m = 100$  (black), with  $\langle \phi \rangle = 0.1$  and  $\rho_p/\rho_f \in [0.001, 1000]$ . Analytical solutions are shown by solid lines, PR–DNS of Tavanashad *et al.* (2019) are shown by symbols, and n = -2/3 scaling is shown by dotted lines.

as deduced from inertial particle systems, the present theory predicts an exponent, n, that is itself a function of the density ratio, i.e.  $T_{\infty} \sim (\rho_p/\rho_f)^{n(\rho_p/\rho_f)}$ . Considering the asymptotic limit of  $\rho_p/\rho_f \rightarrow \infty$ , one may recognize that  $\tau_d \gg \tau_{a''}$ , thus  $T_{\infty} \sim \sigma_{a''}^2 \tau_d \tau_{a''}(T_{\infty})$ . Therefore, in the limit of infinitely large density ratio, the present theory predicts  $T_{\infty} \sim (\rho_p/\rho_f)^{-2/3}$ , which agrees with KS99. Furthermore, it is stressed that the n = -2/3 scaling replicates PR–DNS data for  $\rho_p/\rho_f \in [10, 1000]$  better than the correlation of Tenneti *et al.* (2016) with n = -1 scaling. Examining figure 7 in Tenneti *et al.* (2016), one may also observe the departure from n = -1 scaling out to  $\rho_p/\rho_f = 2000$ . For the asymptotic limit of  $\rho_p/\rho_f \rightarrow 0$ , one may recognize that  $\tau_d \ll \tau_{a''}$ , thus  $T_{\infty} \sim \sigma_{a''}^2 \tau_d^2$ . Therefore, in the limit of infinitely small density ratio, the present theory predicts  $T_{\infty} \sim (\rho_p/\rho_f)^0$ , which agrees with the PR–DNS of Tavanashad *et al.* (2019). In summary, the theory described herein exhibits correct scaling for the granular temperature dependence upon density ratio in the asymptotically inertial and buoyant particle limits, and captures qualitatively the magnitude of the steady granular temperature across the range of density ratios considered.

# 5. Conclusion

Analytical solutions for fluid-mediated sources of granular temperature were derived from an acceleration Langevin equation, which models drag disturbances in moderately dense suspensions of elastic particles at finite Reynolds numbers. Quadrant-conditioned covariance integrals of the joint fluctuating acceleration–velocity distribution function P(v', a'; t) yield directly the hydrodynamic source and sink. Analytical predictions for the evolution of source, sink and granular temperature are in agreement with data obtained from PR–DNS. Furthermore, the derived P(v', a'; t) agrees with acceleration–velocity scatter plots obtained from PR–DNS, and the theory predicts qualitatively correct steady granular temperature scaling for inertial and buoyant particles.

A variety of approaches may be taken when combining the present work with kinetic theory. The first, and most rigorous, approach would be to follow Garzó *et al.* (2012) and

start off with the Enskog equation in (1.1). The closure for hydrodynamic acceleration then has implications on the equilibrium distribution, the solids transport coefficients and the granular temperature balance (inclusion of  $S - \Gamma$ ). We also emphasize that anisotropic drag forces (observed here) may then lead to an equilibrium distribution that is an anisotropic Gaussian (Vié, Doisneau & Massot 2015), where anisotropy in the particle Reynolds stresses becomes a consequence of drag anisotropy and collisions. A deep dive into this first approach is of great value but beyond the scope of the present work. A second, and far simpler, approach is to append the granular temperature balance to include  $S - \Gamma$ . Since acceleration–velocity covariances are not transported quantities in standard two-fluid models, evaluation of  $\rho_0$  in the present theory poses a challenge for inhomogeneous flows. We consider a local equilibrium approximation for this term in Appendix C.

While results presented here at low density ratio are incipient, the modelling paradigm shows promise as a viable starting place for developing a theory across particle density ratio. In this spirit, improved  $\sigma_{a''}$  correlations may be obtained and utilized alongside drag correlations that are valid across density ratio (Tavanashad *et al.* 2021). These efforts may allow extension of the present theory beyond inertial particles, i.e. a general description for fluid-mediated sources to granular temperature that is valid from gas–solid to bubbly flows appears possible.

Finally, it is noted that the present theory is built upon the assumption that hydrodynamic forces within a suspension are normally distributed. While normal distributions have been observed by the authors at many of the considered conditions { $Re_m$ ;  $\langle \phi \rangle$ ;  $\rho_p / \rho_f$ }, as well as by others at similar conditions (Huang *et al.* 2017; Esteghamatian *et al.* 2018; Balachandar 2020), the mechanism(s) leading to normally distributed drag fluctuations pose an outstanding question. Future work that expounds upon the normal drag distribution would provide valuable insight into the regions of validity for the present theory.

Funding. This work was supported by National Science Foundation under grants CBET-1904742 and CBET-1438143.

Declaration of interests. The authors report no conflict of interest.

#### Author ORCIDs.

- Aaron M. Lattanzi https://orcid.org/0000-0002-3372-406X;
- Vahid Tavanashad https://orcid.org/0000-0001-8995-3526;
- Shankar Subramaniam https://orcid.org/0000-0002-8713-6634;
- Jesse Capecelatro https://orcid.org/0000-0002-1684-4967.

# Appendix A. The joint acceleration-velocity distribution

# A.1. Fokker–Planck solution

The system of stochastic differential equations in (3.2a) and (3.2b) may be solved in a weak (distributional) sense by considering the constant-coefficient Fokker–Planck equation in one dimension:

$$\frac{\partial P}{\partial t} + \frac{\partial}{\partial v'} \left[ \left( a'' - \frac{1}{\tau_d} v' \right) P \right] - \frac{1}{\tau_{a''}} \frac{\partial}{\partial a''} (a''P) = \frac{\sigma_{a''}^2}{\tau_{a''}} \frac{\partial^2 P}{\partial a''^2}, \tag{A1}$$

942 A7-13

where P(v', a''; t | u', b''; s) is the transition probability density function. Applying a Fourier transform to (A1),  $\mathcal{F}[P(x; t)] = \mathcal{P}(k; t)$ , we obtain

$$\frac{\partial \mathcal{P}}{\partial t} + \frac{k_{v'}}{\tau_d} \frac{\partial \mathcal{P}}{\partial k_{v'}} + \left[\frac{k_{a''}}{\tau_{a''}} - k_{v'}\right] \frac{\partial \mathcal{P}}{\partial k_{a''}} = -\frac{k_{a''}^2 \sigma_{a''}^2}{\tau_{a''}} \mathcal{P}.$$
 (A2)

Employing the method of characteristics (MOC), we seek a parametrization variable s such that

$$\frac{\mathrm{d}\mathcal{P}(t(s), k_{v'}(s), k_{a''}(s))}{\mathrm{d}s} = \frac{\partial\mathcal{P}}{\partial t}\frac{\mathrm{d}t}{\mathrm{d}s} + \frac{\partial\mathcal{P}}{\partial k_{v'}}\frac{\mathrm{d}k_{v'}}{\mathrm{d}s} + \frac{\partial\mathcal{P}}{\partial k_{a''}}\frac{\mathrm{d}k_{a''}}{\mathrm{d}s},\tag{A3}$$

and match the coefficients of (A3) with (A2) to yield a system of equations

$$\frac{\mathrm{d}t}{\mathrm{d}s} = 1,\tag{A4a}$$

$$\frac{\mathrm{d}k_{v'}}{\mathrm{d}s} = \frac{k_{v'}}{\tau_d},\tag{A4b}$$

$$\frac{dk_{a''}}{ds} = \frac{k_{a''}}{\tau_{a''}} - k_{v'},$$
(A4c)

$$\frac{\mathrm{d}\mathcal{P}}{\mathrm{d}s} = -\frac{k_{a^{\prime\prime}}^2 \sigma_{a^{\prime\prime}}^2}{\tau_{a^{\prime\prime}}} \,\mathcal{P}.\tag{A4d}$$

Integrating the system of equations gives

$$t = s + C_0, \tag{A5a}$$

$$k_{v'} = C_1 \exp\left(\frac{s}{\tau_d}\right),\tag{A5b}$$

$$k_{a''} = C_1 \hat{\tau}^- \exp\left(\frac{s}{\tau_d}\right) + C_2 \exp\left(\frac{s}{\tau_{a''}}\right), \qquad (A5c)$$

$$\mathcal{P} = C_3 \exp\left(-\frac{\sigma_{a''}^2}{2} \left[ \left(C_1 \hat{\tau}^-\right)^2 \frac{\tau_d}{\tau_{a''}} \exp\left(\frac{2s}{\tau_d}\right) + C_2^2 \exp\left(\frac{2s}{\tau_{a''}}\right) + 4C_1 C_2 \frac{\hat{\tau}^- \hat{\tau}^+}{\tau_{a''}} \exp\left(\frac{s}{\hat{\tau}^+}\right) \right] \right),$$
(A5d)

where  $\hat{\tau}^- = \tau_d \tau_{a''}/(\tau_d - \tau_{a''})$  and  $\hat{\tau}^+ = \tau_d \tau_{a''}/(\tau_d + \tau_{a''})$ . Taking  $C_0 = 0$ , we show that the MOC solution is invertible:

$$s = t, \tag{A6a}$$

$$C_1 = k_{v'} \exp\left(-\frac{t}{\tau_d}\right),\tag{A6b}$$

$$C_2 = \left[k_{a''} - k_{v'}\hat{\tau}^-\right] \exp\left(-\frac{t}{\tau_{a''}}\right). \tag{A6c}$$

**942** A7-14

# Fluid-mediated sources of granular temperature

# A.2. Arbitrarily correlated initial condition

We consider particles with specified initial velocity variance  $\sigma_{v',0}^2$  and initial acceleration–velocity covariance  $\sigma_{v'a'',0} = \rho_0 \sigma_{a''} \sigma_{v',0}$ . The initial condition allows us to consider general fluidization, which will encompass the cooling and heating systems probed by PR–DNS studies (Tenneti *et al.* 2010, 2016; Tavanashad *et al.* 2019). The correlated initial condition yields

$$\mathcal{F}\left[\mathcal{N}(\bar{\boldsymbol{\Sigma}}^{-1})\right] = \exp\left(-\frac{k_{a''}^2\sigma_{a''}^2}{2} - \frac{k_{v'}^2\sigma_{v',0}^2}{2} - k_{a''}k_{v'}\sigma_{v'a'',0}\right),\tag{A7}$$

where  $\mathcal{N}(\bar{\Sigma}^{-1})$  is the normal distribution with covariance matrix  $\bar{\Sigma}$ . Evaluating (A7) at  $k_i(0)$  gives the initial condition

$$\mathcal{P}(0) = \exp\left(-\frac{\sigma_{a''}^2}{2} \left[ \left(C_1 \hat{\tau}^-\right)^2 + C_2^2 + 2C_1 C_2 \hat{\tau}^- \right] - \frac{\sigma_{v',0}^2}{2} C_1^2 - \sigma_{v'a'',0} \left[ C_1^2 \hat{\tau}^- + C_1 C_2 \right] \right),\tag{A8}$$

which allows the  $C_3$  constant in (A5*d*) to be obtained:

$$C_{3} = \exp\left(\frac{\sigma_{a''}^{2}}{2} \left[ \left(C_{1}\hat{\tau}^{-}\right)^{2} \left(\frac{\tau_{d}}{\tau_{a''}} - 1\right) + 4C_{1}C_{2}\frac{\hat{\tau}^{-}\hat{\tau}^{+}}{\tau_{a''}} - 2C_{1}C_{2}\hat{\tau}^{-} \right] \right) \\ \times \exp\left(-\frac{\sigma_{v',0}^{2}}{2}C_{1}^{2} - \sigma_{v'a'',0} \left[C_{1}^{2}\hat{\tau}^{-} + C_{1}C_{2}\right] \right).$$
(A9)

After inverting the constants ( $C_1$ ;  $C_2$ ), and a considerable amount of algebra, the joint distribution solution in wave space is obtained:

$$\mathcal{P}(k_{v'}, k_{a''}; t) = \exp\left(-\frac{k_{a''}^2}{2}\sigma_{a''}^2 - \frac{k_{v'}^2}{2}\sigma_{v'}^2(t) - k_{a''}k_{v'}\sigma_{v'a''}(t)\right),\tag{A10a}$$

$$\sigma_{v'}^{2}(t) = \sigma_{a''}^{2} \hat{\tau}^{+} \left[ \tau_{d} \mathbb{E}_{2} + 2\hat{\tau}^{-} (\mathbb{E}_{2} - \mathbb{E}_{3}) + \mathbb{C}_{0} \tau_{d} (1 - \mathbb{E}_{2}) - 2\rho_{0} \sqrt{\frac{\mathbb{C}_{0} \tau_{d}}{\hat{\tau}^{+}}} \hat{\tau}^{-} (\mathbb{E}_{2} - \mathbb{E}_{3}) \right],$$
(A10b)

$$\sigma_{v'a''}(t) = \sigma_{a''}^2 \hat{\tau}^+ \left[ \mathbb{E}_3 + \rho_0 \sqrt{\frac{\mathbb{C}_0 \tau_d}{\hat{\tau}^+}} \left(1 - \mathbb{E}_3\right) \right],\tag{A10c}$$

$$\mathbb{E}_2 = \left\{ 1 - \exp\left(-\frac{2t}{\tau_d}\right) \right\},\tag{A10d}$$

$$\mathbb{E}_3 = \left\{ 1 - \exp\left(-\frac{t}{\hat{\tau}^+}\right) \right\}.$$
 (A10*e*)

Here,  $\mathbb{C}_0 \ge 0$  is a proportionality constant that specifies the initial velocity variance  $\sigma_{v',0}^2$ as a fraction of the steady velocity variance  $\sigma_{v',\infty}^2 = \sigma_{a''}^2 \hat{\tau}^+ \tau_d$ . Similarly,  $\rho_0 \in [-1, 1]$ is the initial correlation coefficient that specifies the initial covariance  $\sigma_{v'a'',0}$ . Since (A10*a*) is joint-normal in wave space, it will also be joint-normal in physical space. Furthermore, taking  $\lim \mathbb{C}_0 \to 0$  and  $\lim \rho_0 \to 0$  shows that the velocity variance  $\sigma_{v'}^2(t)$ and acceleration–velocity covariance  $\sigma_{v'a''}(t)$  match the solutions provided in Lattanzi *et al.* (2020).

## A.3. Total acceleration distribution

The total fluctuating hydrodynamic acceleration  $a'_h$  (see right-hand side of (3.2*a*)) includes contributions from deterministic drag and stochastic fluctuations:

$$a'_h = -\frac{1}{\tau_d} \, \boldsymbol{v}'_p + a''_h. \tag{A11}$$

To compare with PR–DNS, we require P(v', a'; t) rather than P(v', a''; t). Thus we seek to characterize the variances and covariances of total fluctuating hydrodynamic acceleration. The covariance tensors are given by

$$\left\langle \boldsymbol{a}_{h}^{\prime} \otimes \boldsymbol{a}_{h}^{\prime} \right\rangle = \frac{1}{\tau_{d}^{2}} \left\langle \boldsymbol{v}_{p}^{\prime} \otimes \boldsymbol{v}_{p}^{\prime} \right\rangle - \frac{1}{\tau_{d}} \left\langle \boldsymbol{v}_{p}^{\prime} \otimes \boldsymbol{a}_{h}^{\prime\prime} \right\rangle + \left\langle \boldsymbol{a}_{h}^{\prime\prime} \otimes \boldsymbol{a}_{h}^{\prime\prime} \right\rangle, \tag{A12a}$$

$$\left\langle \boldsymbol{v}_{p}^{\prime}\otimes\boldsymbol{a}_{h}^{\prime}\right\rangle =-\frac{1}{\tau_{d}}\left\langle \boldsymbol{v}_{p}^{\prime}\otimes\boldsymbol{v}_{p}^{\prime}\right\rangle +\left\langle \boldsymbol{v}_{p}^{\prime}\otimes\boldsymbol{a}_{h}^{\prime\prime}\right\rangle .\tag{A12b}$$

Substituting results from (A10b) and (A10c), we then obtain

$$\sigma_{a'}^2 = \frac{1}{\tau_d^2} \sigma_{v'}^2 - \frac{1}{\tau_d} \sigma_{v'a''} + \sigma_{a''}^2, \tag{A13a}$$

$$\sigma_{v'a'} = -\frac{1}{\tau_d} \, \sigma_{v'}^2 + \sigma_{v'a''}. \tag{A13b}$$

Therefore, the fluctuating acceleration–velocity distribution P(v', a'; t) is a normal distribution  $\mathcal{N}(\bar{\Sigma}^{-1})$  with time-dependent covariance tensor given by

$$\bar{\boldsymbol{\Sigma}} = \begin{bmatrix} \sigma_{a'}^2(t) & \sigma_{v'a'}(t) \\ \sigma_{v'a'}(t) & \sigma_{v'}^2(t) \end{bmatrix}.$$
(A14)

# Appendix B. Evaluation of quadrant-covariance integrals

To quantify the sources and sinks produced by the acceleration Langevin model, the quadrant-conditioned covariances must be computed:

$$2\langle v'a'\rangle \equiv S - \Gamma = 4 \int_0^\infty \int_0^\infty v'a' \mathcal{N}(\bar{\boldsymbol{\Sigma}}^{-1}) \, \mathrm{d}a' \, \mathrm{d}v' - 4 \int_{-\infty}^0 \int_0^\infty v'a' \mathcal{N}(\bar{\boldsymbol{\Sigma}}^{-1}) \, \mathrm{d}a' \, \mathrm{d}v', \tag{B1}$$

where  $\mathcal{N}(\bar{\Sigma}^{-1})$  is the derived normal probability distribution with covariance matrix given in (A14). To evaluate the integrals given in (B1), we proceed similarly to the derivation provided in Stuart & Ord (2010). For the source integral, substituting the Fourier

transform of the characteristic function in place of the normal distribution function yields

$$S = \frac{4}{(2\pi)^2} \int_0^\infty \int_0^\infty x_1 x_2 \int_{-\infty}^\infty \int_{-\infty}^\infty \exp\left(-\mathbf{i} \boldsymbol{k}^{\mathrm{T}} \boldsymbol{x} - \frac{1}{2} \, \boldsymbol{k}^{\mathrm{T}} \bar{\boldsymbol{\Sigma}} \, \boldsymbol{k}\right) \mathrm{d} \boldsymbol{k} \, \mathrm{d} \boldsymbol{x}, \qquad (B2)$$

where  $\mathbf{x} = [v' a']^{T}$  and  $\mathbf{k} = [k_{v'} k_{a'}]^{T}$ . Exchanging the order of integration and employing the identity

$$x_j \exp(-ik_j x_j) = i \frac{\partial}{\partial k_j} \left( \exp(-ik_j x_j) \right),$$
 (B3)

where no summation over j is implied, leads to

$$S = \frac{1}{\pi^2} \int_{-\infty}^{\infty} \int_{-\infty}^{\infty} \exp\left(-\frac{1}{2} \mathbf{k}^{\mathrm{T}} \bar{\boldsymbol{\Sigma}} \mathbf{k}\right) \prod_{j=1}^{2} \left(\mathrm{i} \frac{\partial}{\partial k_j}\right) \int_{0}^{\infty} \int_{0}^{\infty} \exp(-\mathrm{i} \mathbf{k}^{\mathrm{T}} \mathbf{x}) \,\mathrm{d}\mathbf{x} \,\mathrm{d}\mathbf{k}.$$
 (B4)

The innermost integrals over x may be interpreted as the Fourier transforms of the Heaviside function, which have principal values  $\prod_j (ik_j)^{-1}$ . After evaluating the derivatives, one obtains

$$S = \frac{1}{\pi^2} \int_{-\infty}^{\infty} \int_{-\infty}^{\infty} \exp\left(-\frac{1}{2} \mathbf{k}^{\mathrm{T}} \bar{\boldsymbol{\Sigma}} \mathbf{k}\right) \frac{1}{k_{v'}^2 k_{a'}^2} \,\mathrm{d}\mathbf{k}.$$
 (B5)

The exponential in (B5) will contain a covariance term  $-\rho \sigma_{v'} \sigma_{a'} k_{v'} k_{a'}$ , where  $\rho$  is the correlation coefficient. Differentiating both sides twice with respect to  $\rho$  yields

$$\frac{\mathrm{d}^2 S}{\mathrm{d}\rho^2} = \frac{\sigma_{v'}^2 \sigma_{d'}^2}{\pi^2} \int_{-\infty}^{\infty} \int_{-\infty}^{\infty} \exp\left(-\frac{1}{2} \,\boldsymbol{k}^{\mathrm{T}} \bar{\boldsymbol{\Sigma}} \boldsymbol{k}\right) \mathrm{d}\boldsymbol{k}. \tag{B6}$$

The above integral will yield the reciprocal of the normalization constant for a bi-normal distribution:

$$\frac{\mathrm{d}^2 S}{\mathrm{d}\rho^2} \equiv \frac{\sigma_{v'}^2 \sigma_{a'}^2}{\pi^2} \, 2\pi \left| \bar{\boldsymbol{\Sigma}} \right|^{-1/2} = \frac{2\sigma_{v'} \sigma_{a'}}{\pi} \, \frac{1}{\sqrt{1-\rho^2}}.\tag{B7}$$

Integrating twice and determining the constants – e.g. for sources S = 0,  $\rho = -1$  and  $S = 2\sigma_{v'}\sigma_{a'}$ ,  $\rho = 1$  – yields

$$S = \frac{2\sigma_{v'}\sigma_{a'}}{\pi} \left(\rho \arcsin \rho + \sqrt{1-\rho^2} + \frac{\pi}{2}\rho\right),\tag{B8}$$

$$\Gamma = \frac{2\sigma_{\nu'}\sigma_{a'}}{\pi} \left(\rho \arcsin \rho + \sqrt{1 - \rho^2} - \frac{\pi}{2}\rho\right).$$
(B9)

# Appendix C. Model implementation

# C.1. Integration of the constant-coefficient solution

To compute T(t), S(t) and  $\Gamma(t)$  from the constant-coefficient solution in (3.3) and covariance integrals in (3.4), we consider an implicit Euler discretization of the granular temperature balance

$$T^{n+1} = T^n + \Delta t (S^{n+1} - \Gamma^{n+1}),$$
(C1)

where *n* is the previous time step. When evaluating  $S^{n+1}$  and  $\Gamma^{n+1}$ , we hold the coefficients in (3.3) fixed and apply the solution to a time step  $\Delta t$  (consistent with the

non-anticipating nature of Itô integrals):

$$\bar{\boldsymbol{\Sigma}}^{n+1} = \begin{bmatrix} \frac{1}{\tau_d^2} \sigma_{v'}^2(\Delta t) - \frac{1}{\tau_d} \sigma_{v'a''}(\Delta t) + \sigma_{a''}^2 & -\frac{1}{\tau_d} \sigma_{v'}^2(\Delta t) + \sigma_{v'a''}(\Delta t) \\ -\frac{1}{\tau_d} \sigma_{v'}^2(\Delta t) + \sigma_{v'a''}(\Delta t) & \sigma_{v'}^2(\Delta t) \end{bmatrix}.$$
(C2)

For completeness, we consider the computation of  $\sigma_{v'a''}(\Delta t)$  as an example and note that the other terms in (C2) will follow the same form:

$$\sigma_{\nu'a''}^{n+1} = \sigma_{a''}^2 \hat{\tau}^{+n} \left[ \Delta \mathbb{E}_2 + \rho_0^n \sqrt{\frac{\mathbb{C}_0^n \tau_d}{\hat{\tau}^{+n}}} \left( 1 - \Delta \mathbb{E}_2 \right) \right],\tag{C3}$$

where  $\Delta \mathbb{E}_1 = [1 - \exp(-2\Delta t/\tau_d)]$ ,  $\Delta \mathbb{E}_2 = [1 - \exp(-\Delta t/\hat{\tau}^+)]$ , and all coefficients on the right-hand side are evaluated at the previous time step *n*. As noted in the main text,  $\sigma_{a''}^2$ and  $\tau_d$  are constants in homogeneous fluidization that depend only upon { $Re_m$ ;  $\langle \phi \rangle$ ;  $\tau_p$ }. Therefore,  $\tau_{a''}$ ,  $\mathbb{C}_0$  and  $\rho_0$  are the base quantities that must be updated at each time step. Evaluation of these terms at the previous time step *n* may be completed as follows:

$$\tau_{a''}^n = \frac{d_p}{24\langle\phi\rangle g_0} \sqrt{\frac{\pi}{T^n}},\tag{C4}$$

$$\mathbb{C}_0^n = \frac{T^n}{\sigma_{a''}^2 \tau_d \hat{\tau}^{+n}},\tag{C5}$$

$$\rho_0^n = \frac{\sigma_{v'a''}^n}{\sqrt{\sigma_{a''}^2 T^n}},$$
(C6)

where we note that  $T \to 0$  leads to  $\tau_{a''} \to \infty$  and  $\hat{\tau}^{\pm} \to \pm \tau_d$ . That is, the mean-free time diverges as the granular temperature tends to zero, but all coefficients in the solution remain bounded. Given initial conditions  $T_0 = \sigma_{v',0}^2$  and  $\rho_0 = \sigma_{v'a'',0} / (\sqrt{T_0 \sigma_{a''}^2})$ , the coefficients at the previous time step *n* may be computed readily and utilized to obtain the covariance matrix at the current time step,  $\bar{\Sigma}^{n+1}$ . The source and sink terms then become

$$S^{n+1} = \frac{2\sqrt{\Sigma_{11}^{n+1}\Sigma_{22}^{n+1}}}{\pi} \left(\rho^{n+1}\arcsin\rho^{n+1} + \sqrt{1 - \left(\rho^{n+1}\right)^2} + \frac{\pi}{2}\rho^{n+1}\right), \qquad (C7a)$$

$$\Gamma^{n+1} = \frac{2\sqrt{\Sigma_{11}^{n+1}\Sigma_{22}^{n+1}}}{\pi} \left( \rho^{n+1} \arcsin \rho^{n+1} + \sqrt{1 - \left(\rho^{n+1}\right)^2} - \frac{\pi}{2}\rho^{n+1} \right), \qquad (C7b)$$

where  $\rho^{n+1} = \Sigma_{12}^{n+1} / \sqrt{\Sigma_{11}^{n+1} \Sigma_{22}^{n+1}}$ . Repeating the process yields the reported evolution curves.

# C.2. Approximations for inelastic particles and inhomogeneous flows

While the present study does not aim to tackle the general problem of inhomogeneous flows with inelastic particles, some *ad hoc* extensions of the current theory may be deduced

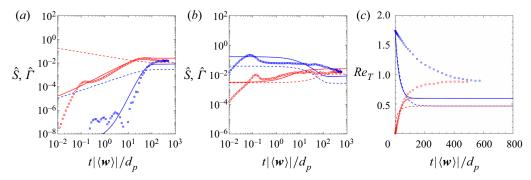


Figure 9. Same conditions as figure 3, with e = 0.5 in the present theory (solid lines) and KS99 (dashed lines). PR–DNS markers employ e = 1 and are shown just for reference.

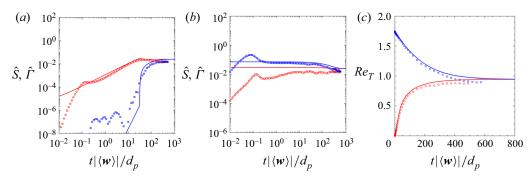


Figure 10. Same conditions as figure 3, with the approximation given in (C10).

readily. For homogeneous fluidization, explicitly including the collisional dissipation from KS99 into (C1) leads to

$$T^{n+1} = T^n + \Delta t \left( S^{n+1} - \Gamma^{n+1} - \frac{16(1-e)\langle \phi \rangle g_0}{d_p \sqrt{\pi}} \left( T^n \right)^{3/2} \right), \tag{C8}$$

where  $e \in [0, 1]$  is the restitution coefficient. It is now emphasized that the continuous form of (C8) does not match the moment equation for granular temperature resulting from (A1), since collisional dissipation was omitted from that derivation. For this reason, there exists an aliasing error where  $T^{n+1} \neq (\sigma_{v'}^2)^{n+1}$ . This is not the case for elastic particles in § C.1 where the moment equations match and thus  $T^{n+1} = (\sigma_{v'}^2)^{n+1}$ . By utilizing the granular temperature from the previous time step  $T^n$  when computing coefficients (e.g. (C4)), rather than the value predicted without collisional dissipation  $(\sigma_{v'}^2)^n$ , we account approximately for the aliasing error. Considering e = 0.5, we obtain results in HHS and HCS that are comparable to the numerical integration of KS99 theory (see figure 9). We note that the PR–DNS data in figure 9 correspond to e = 1 and thus should not match either of the lines. The PR-DNS data are included for reference to show the decrease in steady granular temperature and time required to reach steady state.

For inhomogeneous flows, specifying  $\rho_0$  poses a challenge since acceleration–velocity covariances are not transported quantities in classical kinetic theory. We emphasize that  $\sigma_{v'a''}(t)$  derived here is a consequence of solving a balance relation for this moment – i.e. the ordinary differential obtained by multiplying (A1) by a''v' and integrating

over a'' and v' space. For homogeneous systems, only an initial condition is required to solve the ordinary differential equation. By contrast, inhomogeneous flows would require the general balance relation obtained by taking the acceleration–velocity moment of (1.1). Since granular kinetic theories neglect  $a_h$  in (1.1), transport equations for this cross-moment are generally ignored. Therefore, within an Euler–Euler framework,  $T^n$ would be known at each computational cell (result of solution to granular temperature balance), but  $\sigma_{v'a''}^n$  would not be known. The simplest extension of the present theory to inhomogeneous flows requires a local equilibrium approximation in each computational cell:

$$\sigma_{v'a''}^n \approx \sigma_{v'a'',\infty} = \sigma_{a''}^2 \hat{\tau}^{+n}, \tag{C9}$$

$$\rho_0^n = \min\left(\frac{\sigma_{a''}\hat{\tau}^{+n}}{\sqrt{T^n}}, 1\right). \tag{C10}$$

Acceptable results are obtained with the local equilibrium approximation in HHS and HCS (see figure 10).

#### REFERENCES

- AKIKI, G., JACKSON, T. & BALACHANDAR, S. 2016 Force variation within arrays of monodisperse spherical particles. *Phys. Rev. Fluids* **1** (4), 044202.
- BALACHANDAR, S. 2020 Lagrangian and Eulerian drag models that are consistent between Euler–Lagrange and Euler–Euler approaches for homogeneous systems. *Phys. Rev. Fluids* **5** (8), 084302.
- CAFIERO, R., LUDING, S. & JÜRGEN HERRMANN, H. 2000 Two-dimensional granular gas of inelastic spheres with multiplicative driving. *Phys. Rev. Lett.* 84 (26), 6014–6017.
- CHAPMAN, S., COWLING, T. & BURNETT, D. 1970 The Mathematical Theory of Non-uniform Gases: An Account of the Kinetic Theory of Viscosity, Thermal Conduction and Diffusion in Gases. Cambridge University Press.
- ESTEGHAMATIAN, A., EUZENAT, F., HAMMOUTI, A., LANCE, M. & WACHS, A. 2018 A stochastic formulation for the drag force based on multiscale numerical simulation of fluidized beds. *Intl J. Multiphase Flow* **99**, 363–382.
- GARZÓ, V. & DUFTY, J. 1999 Dense fluid transport for inelastic hard spheres. Phys. Rev. E 59 (5), 5895–5911.
- GARZÓ, V., TENNETI, S., SUBRAMANIAM, S. & HRENYA, C. 2012 Enskog kinetic theory for monodisperse gas–solid flows. J. Fluid Mech. 712, 129–168.
- HUANG, Z., WANG, H., ZHOU, Q. & LI, T. 2017 Effects of granular temperature on inter-phase drag in gas-solid flows. *Powder Technol.* **321**, 435–443.
- KHALIL, N. & GARZÓ, V. 2020 Unified hydrodynamic description for driven and undriven inelastic Maxwell mixtures at low density. J. Phys. A: Math. Theor. 53 (35), 355002.
- KOCH, D. & SANGANI, A. 1999 Particle pressure and marginal stability limits for a homogeneous monodisperse gas-fluidized bed: kinetic theory and numerical simulations. J. Fluid Mech. 400, 229–263.
- LATTANZI, A., TAVANASHAD, V., SUBRAMANIAM, S. & CAPECELATRO, J. 2020 Stochastic models for capturing dispersion in particle-laden flows. J. Fluid Mech. 903, A7.
- LATTANZI, A.M., TAVANASHAD, V., SUBRAMANIAM, S. & CAPECELATRO, J. 2021 A stochastic model for the hydrodynamic force in Euler–Lagrange simulations of particle-laden flows. *Phys. Rev. Fluids* 7, 014301.
- LUN, C., SAVAGE, S., JEFFREY, D. & CHEPURNIY, N. 1984 Kinetic theories for granular flow: inelastic particles in Couette flow and slightly inelastic particles in a general flowfield. J. Fluid Mech. 140, 223–256.
- MA, D. & AHMADI, G. 1988 A kinetic model for rapid granular flows of nearly elastic particles including interstitial fluid effects. *Powder Technol.* 56 (3), 191–207.
- MAXEY, M. & RILEY, J. 1983 Equation of motion for a small rigid sphere in a nonuniform flow. *Phys. Fluids* **26** (4), 883–889.
- MEHRABADI, M., TENNETI, S., GARG, R. & SUBRAMANIAM, S. 2015 Pseudo-turbulent gas-phase velocity fluctuations in homogeneous gas-solid flow: fixed particle assemblies and freely evolving suspensions. *J. Fluid Mech.* 770, 210–246.
- PAGONABARRAGA, I., TRIZAC, E., VAN NOIJE, T. & ERNST, M. 2001 Randomly driven granular fluids: collisional statistics and short scale structure. *Phys. Rev.* E 65 (1), 011303.

- PUGLISI, A., LORETO, V., MARCONI, U., PETRI, A. & VULPIANI, A. 1998 Clustering and non-Gaussian behavior in granular matter. *Phys. Rev. Lett.* 81 (18), 3848–3851.
- SCHILLER, L. & NAUMANN, A. 1933 Fundamental calculations in gravitational processing. Z. Verein. Deutsch. Ing. 77, 318–320.
- SHALLCROSS, G., FOX, R. & CAPECELATRO, J. 2020 A volume-filtered description of compressible particle-laden flows. *Intl J. Multiphase Flow* 122, 103138.
- SREBRO, Y. & LEVINE, D. 2004 Exactly solvable model for driven dissipative systems. *Phys. Rev. Lett.* 93 (24), 240601.
- STUART, A. & ORD, K. 2010 Kendall's Advanced Theory of Statistics, Distribution Theory, 6th edn. Wiley.
- TANG, Y., PETERS, F. & KUIPERS, J. 2016 Direct numerical simulations of dynamic gas-solid suspensions. *AIChE J.* **62** (6), 1958–1969.
- TAVANASHAD, V., PASSALACQUA, A., FOX, R. & SUBRAMANIAM, S. 2019 Effect of density ratio on velocity fluctuations in dispersed multiphase flow from simulations of finite-size particles. *Acta Mechanica* 230 (2), 469–484.
- TAVANASHAD, V., PASSALACQUA, A. & SUBRAMANIAM, S. 2021 Particle-resolved simulation of freely evolving particle suspensions: flow physics and modeling. *Intl J. Multiphase Flow* **135**, 103533.
- TENNETI, S., GARG, R., HRENYA, C., FOX, R. & SUBRAMANIAM, S. 2010 Direct numerical simulation of gas-solid suspensions at moderate Reynolds number: quantifying the coupling between hydrodynamic forces and particle velocity fluctuations. *Powder Technol.* 203 (1), 57–69.
- TENNETI, S., GARG, R. & SUBRAMANIAM, S. 2011 Drag law for monodisperse gas-solid systems using particle-resolved direct numerical simulation of flow past fixed assemblies of spheres. *Intl J. Multiphase Flow* 37 (9), 1072–1092.
- TENNETI, S., MEHRABADI, M. & SUBRAMANIAM, S. 2016 Stochastic Lagrangian model for hydrodynamic acceleration of inertial particles in gas-solid suspensions. J. Fluid Mech. 788, 695–729.
- VIÉ, A., DOISNEAU, F. & MASSOT, M. 2015 On the anisotropic Gaussian velocity closure for inertial-particle laden flows. *Commun. Comput. Phys.* 17 (1), 1–46.
- WYLIE, J., KOCH, D. & LADD, A. 2003 Rheology of suspensions with high particle inertia and moderate fluid inertia. J. Fluid Mech. 480, 95–118.
- YU, P., SCHRÖTER, M. & SPERL, M. 2020 Velocity distribution of a homogeneously cooling granular gas. *Phys. Rev. Lett.* **124** (20), 208007.