The Journal of Laryngology and Otology

EDITED BY
WALTER HOWARTH

WITH THE ASSISTANCE OF V. E. NEGUS AND F. W. WATKYN-THOMAS

Contents

SOCIETIES' PROCEEDINGS-

ROYAL SOCIETY OF MEDICINE—SECTION OF LARYNGOLOGY AUSTRIAN OTOLOGICAL SOCIETY AUSTRIAN OTOLOGICAL SOCIETY

ABSTRACTS-

THE EAR
THE NOSE AND ACCESSORY
SINUSES

LETTER TO THE EDITOR

THE LARYNX
THE TONSIL AND PHARYNX
MISCELLANEOUS
GENERAL NOTES

London

Headley Brothers

109 Kingsway, W.C.2

Monthly, 4/- net post free

Annual Subscription, 40/- net

The Journal of Laryngology and Otology

(Founded in 1887 by Morell Mackenzie and Norris Wolfenden)

EDITED BY WALTER HOWARTH


ASSISTED BY

V. E. NEGUS AND F. W. WATKYN-THOMAS

- 1. Original Articles are accepted on the condition that they have not been published elsewhere.
- 2. Manuscripts should be typewritten, on one side only of the paper, and well spaced.
- 3. Galley proofs and engraver's proofs of illustrations are sent to the author. Corrections, which should be kept to a minimum, must be clearly marked and no additional matter added.
- 4. Orders for reprints should be sent when returning galley proofs, and for this purpose special forms are supplied, on which the price of the reprints is stated.
- 5. Authors of Original Communications on Oto-Laryngology in other Journals are invited to send a copy, or two reprints, to the Journal of Laryngology. If they are willing, at the same time, to submit their own abstract (in English, French, Italian, or German) it will be welcomed.
- 6. Editorial Communications may be addressed to The Editor, Journal of Laryngology, c/o Headley Brothers, 109 Kingsway, London, W.C.2.
- 7. The Annual Subscription commencing with the January issue is Forty Shillings, post free, and is payable in advance.
- 8. Single copies, both of the present and the previous series, are on sale at Four Shillings each.
- 9. All Subscriptions, advertising and business communications should be sent to the Publishers, Headley Brothers, 109 Kingsway, London, W.C.2.

United States of America

Orders for this Journal, for single parts or yearly subscriptions, may be sent either through a local bookseller, or to Messrs. G. E. STECHERT & Co., 31-33 East 10th Street, New York.



Esophagoscope with detachable Suction Tube and Proximal Lighting as designed for V. E. Negus, M.S., F.R.C.S.

Obtainable in 4 sizes

MADE BY

The $G_{\text{enito.}}U_{\text{rinary}}$ Mfg. Co. Ltd.

282 DEVONSHIRE STREET, LONDON, W.1

Telephone: WELBECK 3520, 3529

Telegrams: CYSTOSCOPE, WESDO, LONDON

GUY'S SILENT SUCTION APPARATUS

as made for

WM. MAYHEW MOLLISON, C.B.E., F.R.C.S.




"An efficient silent suction apparatus is essential in many throat investigations and operations and indeed is used for many operations on other parts of the body.

"The above illustration shows an Electric Suction Apparatus which can rightly claim to be more efficient than the apparatus generally in use. The suction is continuous and so powerful that clots of blood and the most tenacious mucus are quickly removed. The apparatus is quiet and can easily be moved about the operation theatre and from one theatre to another. It is possible to use it for intra-tracheal

insufflation at the same time as suction since the pump delivers sixty litres of air per minute. The valves in the cylinder head are strong and specially designed for silence in operation and the sump of the machine carries enough oil for six months' continuous use; this ensures efficiency with the minimum of attention. The entire unit is mounted in a robust mahogany case which is fitted with four rubber-tyred castors. On the side of the case two large screw necked bottles are mounted. These bottles are the commercial "Kilner"

type and can therefore be replaced with the minimum of expense. Blood and other fluids are removed from the operating field by the suction plant and find their way into the big bottle. The second bottle is a safety trap in the unlikely event of the first bottle becoming full at a moment when it is inconvenient to change it.

"There are no resistances to regulate the speed and in order to use the apparatus it is only necessary to connect it to the main electrical supply." The makers are Down Bros., Ltd., London.




DOWN BROS., LTD.

21 & 23 ST. THOMAS'S STREET, LONDON, S.E.1 (Opposite Guy's Hospital)

and at 22a CAVENDISH SQUARE, LONDON, W.

Telephone: MAYFAIR 0406

AEROL ATOMIZER COMBINATION No. 100



6/-

This highly efficient DeVILBISS Outfit meets the demand for a dependable nose and throat Atomizer already filled with

an approved solution. It forms a convenient prescription in cases of common colds, influenza, catarrh, sore throats and hay-fever.

The Aerol Compound in this Atomizer contains Camphor-Menthol, Oil Pine Needles, Oil Cinnamon, Oil Thuja Occidentalis, Chlorbutol and Neutral Hydrocarbon Oil.

Obtainable from all chemists or from the Sole Distributors in the United Kingdom.

AEROGRAPH COMPANY LIMITED

43 Holborn Viaduct, London, E.C.1

CV8-58

BACK NUMBERS OF THE JOURNAL OF LARYNGOLOGY

Back numbers of most issues of this Journal since 1900 can be obtained from Headley Brothers, 109 Kingsway, London, W.C.2. The following, however, are out of print, and no stock is at present available:

1902. February. January to June. 1921.

January to March, July to December. 1924.

1920. January and August. October, 1931.

If any subscribers have any of these copies which they do not need, it would be greatly appreciated if they would return them to the Publishers who will refund the full published price.

HEADLEY BROTHERS, 109 KINGSWAY, LONDON, W.C.2

For Advertisement space in this Journal write to

HEADLEY BROTHERS, 109 Kingsway, London, W.C.2

ROGERS' STANDARD SPRAYS



HAVE A

WORLD-WIDE REPUTATION

For Efficiency & Reliability
They are made in many forms, scientifically
designed for

designed for
NASAL, PHARYNGEAL, POST-NASAL
and LARYNGEAL TREATMENT

Particulars gladly supplied on request
Sole Manufacturer—

FRANK A. ROGERS (LATE OF OXFORD ST.)

1 Beaumont Street, London, W.1



THIRD EDITION.

FULLY REVISED AND ENLARGED.

Demy 8vo, 490 pp. 250 Text Illustrations and 19 plates (of which 8 are in colour). 20s. net, postage 9d.

DISEASES OF THE

NOSE, THROAT AND EAR

For Practitioners and Students

Edited by A. LOGAN TURNER, M.D., LL.D., F.R.C.S.E. Consulting Surgeon. Ear and Throat Department, Royal Infirmary, Edinburgh

With the collaboration of J. S. Fraser, M.B., F.R.C.S., W. T. GARDINER, M.C., M.B., F.R.C.S., J. D. Lithgow, M.B., F.R.C.S., G. Ewart Martin, M.B., F.R.C.S., and Douglas Guthrie, M.D., F.R.C.S.

"There is no other book which includes laryngology and otology with such success. . . . The present edition should surpass the previous issues in popularity."—British Medical Journal.

Bristoi: John Wright & Sons Ltd. New Illustrated Catalogue free. London: Simpkin Marshall Ltd.

Mail Your Order Now!

PROBLEMS OF THE DEAF

By MAX A. GOLDSTEIN, M.D., F.A.C.S.

610 Pages-273 Illustrations-Leather Bound

\$6.00 Postage prepaid

An unusual, authoritative and comprehensive volume of XIX chapters, covering every phase of work with the Deaf, Deafened and Speech Defective, by an otologist and teacher of 40 years' experience, including:

Chronological History of Deafness—Anatomy and Physiology—Mechanics of Speech—Speech Defects—Cerebral Localization—Hearing Tests—Methods of Instruction—The Acoustic Method—Training of Teachers—The Deaf Child—Hard-of-Hearing Child—Physician and Deaf Child—Parent of Deaf Child—Deafened Adult—Hearing Aids—Schools for the Deaf—Quacks and Quackeries—Research.

Published by THE LARYNGOSCOPE PRESS
912 South Kingshighway
ST. LOUIS, MO.

Announcing the New ILFORD FLUORAZURE INTENSIFYING SCREENS

(Levy-West)

Ilford Limited have pleasure in announcing the introduction of a new type of Intensifying Screen. This new screen possesses important advantages over Calcium Tungstate screens chiefly on account of its higher intensity of fluorescence. The Ilford Fluorazure screen is free from actinic after-glow, is very flexible and easily washable.

A brochure giving full particulars will be sent on application to

ILFORD LIMITED ILFORD LONDON



CENTRAL LONDON THROAT. NOSE AND EAR HOSPITAL

GRAY'S INN ROAD

(Near King's Cross Stations)

DAILY CLINICS. LECTURES ON FRIDAYS, 4 p.m.

OVER 11,000 NEW PATIENTS YEARLY. 50,000 ATTENDANCES

IN-PATIENT DEPARTMENT (Hospital and Recovery Home), 104 BEDS. In-Patient Operations Daily.

SPECIAL INTENSIVE COURSE OF LECTURES AND DEMONSTRATIONS

(including Operative Surgery Course; Anatomy and Physiology Class, Peroral Endoscopy Class and Pathology Class, especially suitable for D.L.O. Students), twice yearly—May and October. COURSES IN METHODS OF EXAMINATION AND DIAGNOSIS at frequent intervals.

SURGEONS

Mr. HAROLD KISCH

Mr. C. GILL-CAREY

Mr. ARCHER RYLAND

Mr. J. D. McLaggan Mr. W. A. Mill

Mr. F. W. WATKYN-THOMAS

ASSISTANT SURGEONS

Mr. A. LOWNDES YATES, Mr. N. ASHERSON, Mr. W. G. SCOTT-BROWN

CLINICAL ASSISTANTS

Are appointed from among those duly qualified gentlemen who have been enrolled as Post-Graduate Students of the Hospital.

For attendance on the practice of the Hospital-Three months 5 guineas Six months Special Intensive Course—

Clinical Course, £5 5s., Operative Surgery, £7 7s., Endoscopy, £6 6s., Pathology, £5 5s.

Further particulars on application 10

J. D. McLAGGAN, M.A., F.R.C.S., Dean.

JOHN H. YOUNG, Secretary-Superintendent

THE GOLDEN SQUARE THROAT, NOSE AND EAR HOSPITAL

Near Piccadilly Circus

LONDON, W.1

HONORARY MEDICAL STAFF

Surgeons

Mr. T. JEFFERSON FAULDER

Mr. F. CUNLIFFE ORMEROD

Mr. LIONEL COLLEDGE

Mr. A. R. DINGLEY Mr. G. H. HOWELLS

Mr. GILBERT CHUBB

Assistant Surgeons

Mr. S. A. BEARDS Mr. J. F. SIMPSON Mr. J. C. Hogg Mr. M. L. Formby

The Hospital now has 101 beds for In-patients and an annual Out-patient attendance of about 60,000.

CLINICAL INSTRUCTION

Clinical Instruction in the Diagnosis and Treatment of Diseases of the Throat, Nose and Ear is given daily in the Out-patient Department from 2 to 5 p.m., and on Tuesdays and Thursdays from 6.30 to 8 p.m. Major operations are performed daily, except Saturdays, in the In-patient Operating Theatres. Minor operations are performed in the Out-patient Department by the Assistant Surgeons on three mornings a week. Special Demonstrations are held in the Out-patient Department each Monday and Wednesday at 3 p.m. Practitioners and Medical Students are admitted to the practice of the Hospital, and Clinical Assistants, whose duty it is to assist the staff, are appointed from time to time among them. For further information apply to the Dean, Mr. F. CUNLIFFE ORMEROD



CONTENTS

					PAGE
Nasal Ciliated Epithelium, wi Infection and Treatm		AL REF			
Saint Louis	•	•	•	•	557
The Action of Cilia and the E	FFECT OF	Drugs	ON T	HEIR	
ACTIVITY. V. E. Negus, I	ondon	•	•	•	571
Nasal Flora and Reaction of t	HE NASAI	L Mucus	5.		
A. R. Tweedie, Nottingha	ım .		٠	•	586
Clinical Records—					
Acute Otitis Media and S	Syphilitic	Basal	Menin	gitis.	
Jiří Veselý, Prague .	•	•	•	•	590
A Case of Traumatic Ruptu	are of th	e Trach	iea.		
Dr. John Taylor, London	•	•			593
Societies' Proceedings—					
Royal Society of Medicine—Se	ction of L	aryngol	ogy		594
Austrian Otological Society					597
Austrian Otological Society	•		•		603
Abstracts—					
The Ear	•		•		61:
The Nose and Accessory Sinu	ses .				616
The Larynx				,	618
The Tonsil and Pharynx .	•				622
Miscellaneous					62
LETTER TO THE EDITOR .				÷	627
GENERAL NOTES					628