# ARTICLE

# Commercial Casualties: Political Boycotts and International Disputes

Jessica Chen Weiss<sup>1</sup>, Panle Jia Barwick<sup>2</sup>, Shanjun Li<sup>1</sup> and Jeremy L. Wallace<sup>1</sup> (D)

<sup>1</sup>Cornell University and <sup>2</sup>University of Wisconsin-Madison **Corresponding author:** Jeremy Wallace. Email: wallace@cornell.edu

(Received 21 March 2023; accepted 10 July 2023)

#### Abstract

We explore whether international disputes harm commerce by galvanizing consumer boycotts of foreign products. Boycotts increase the social penalty of owning goods associated with a foreign adversary, offsetting individual incentives to free ride or discount the utility of participation. By harming international commerce, boycotts can help reveal information about resolve and avoid more costly forms of conflict. Using administrative data on the universe of new passenger vehicle registration records in China from 2009 to 2015, we demonstrate that consumer boycotts that arose amid tensions between China and Japan over a territorial dispute in 2012 had significant and persistent effects on vehicle sales, especially in cities that witnessed anti-Japanese street demonstrations. The market share of Japanese brands dropped substantially during and after the boycott with long lasting effects. Our analysis provides concrete evidence of the short- and long-term impacts of international tensions on economic activities.

Keywords: boycott; commerce; trade; international conflict

#### Introduction

Do international disputes harm commerce by galvanizing consumer boycotts of foreign products, or do "consumers remain stuck in their habitual buying patterns" (Davis and Meunier 2011, 643)? In theory, boycotts represent a "commercial weapon" (Pollins 1989a) that could substitute for military coercion as international tensions rise. Consumers may shun foreign products which come to be seen as socially undesirable by way of citizen anger and perhaps state amplification. Yet consumers may not be willing to switch away from their preferred brands or products for long durations, given brand loyalty, differences in product quality, and incentives to free ride (Friedman 1999; Klein, Smith, and John 2004; Sen, Gürhan-Canli, and Morwitz 2001). How do international disputes remake consumer choices and shape patterns of global commerce? The objective of our study is to investigate this question in the context of calls for consumer boycotts triggered by a territorial dispute between

© The Author(s), 2023. Published by Cambridge University Press on behalf of the East Asia Institute. This is an Open Access article, distributed under the terms of the Creative Commons Attribution licence (http://creativecommons.org/ licenses/by/4.0/), which permits unrestricted re-use, distribution and reproduction, provided the original article is properly cited. China and Japan by leveraging detailed data on new vehicle registrations in China from 2009 to 2015.

Many studies have found that international conflict harms trade, even when the conflict falls short of military hostilities (Anderton and Carter 2001; Davis, Fuchs, and Johnson 2019; Glick and Taylor 2010; Keshk, Pollins, and Reuveny 2004; Kim and Rousseau 2005; Long 2008; Pollins 1989a, 1989b). Yet other studies have not found a significant impact of militarized disputes on international trade (e.g. Barbieri and Levy 1999; Morrow, Siverson, and Tabares 1998; Morrow 1999). At lower levels of political tensions, Davis and Meunier (2011) find that "aggregate economic flows and high salience sectors like wine and autos are unaffected by the deterioration of political relations," and that "sunk costs reduce incentives for state and private actors to link political and economic relations" in the globalized era.

We argue that despite sunk costs and brand attachments, calls for boycotts can still change consumer behavior in a persistent fashion when international tensions arise in large part through the mechanism of social desirability. Whether or not individual consumers agree with the call to consumer action, such calls can raise the social costs and material risks of owning certain types of goods, particularly in the case of highly visible and expensive products such as personal automobiles. If political control can shape social desirability of particular goods, then economic ties may serve less as a "shock absorber" (Davis and Meunier 2011, 632) than a conduit for signals of resolve (Gartzke, Li, and Boehmer 2001), perhaps akin to that argued under the expansive term "weaponized interdependence" (Farrell and Newman 2019; Flores-Macías and Kreps 2013; Kastner 2016).

Three differences distinguish our analysis from prior studies. First, we employ cityas well as national-level measures of the 2012 anti-Japanese protests to capture the strength of boycott activity. Spatial variation in the location of anti-Japanese protests captures community-level differences in the social stigma associated with owning a Japanese-branded automobile. In communities where citizens are able to overcome collective action barriers to participate in a street protest, individuals are more likely to be persuaded or pressured into joining a consumer boycott.

Second, we look at consumer purchases of locally produced foreign-branded goods, instead of imports. An important shortcoming of past studies is that they have largely overlooked the localization of production. In the era of globalization, "foreign" goods are often not imported but domestically assembled or produced, including through joint ventures (Oh 2013). In China, less than 5 percent of cars sold in China are imported (Barwick, Cao, and Li 2017), so trade data offer a limited window into the performance of foreign automobile brands in China.

Finally, we examine monthly data over several years to uncover possible shortterm effects that the annual or quarterly statistics used in previous research might mask as well as extending the analysis well after the events to assess potential longterm impacts.

We focus on the effect of the Sino-Japanese tensions in 2012 and the anti-Japanese boycott on the automobile industry. In some ways, the automobile sector represents a most-likely case for a consumer boycott to have measurable effects. First, the national identification of automobile brands is relatively strong compared with other consumer goods, such as clothing and household appliances. Second, cars are expensive and highly visible durable goods compared to home appliances, wines or other consumer goods studied in the literature. Cars are also used more often to signal social preference and status (Brown, Bulte, and Zhang 2011; Heffetz 2011; Kahn 2007). Third, the automobile market is one with many competitors and potential substitutes for those inclined to boycott. Fourth, automobiles face the possibility of vandalism or defacement, being both highly visible and often readily accessed in public. They are also easy to deface in costly ways; destruction or damage to vehicles is a regular practice in street demonstrations, including in anti-Japanese demonstrations in 2005 and 2010 in China.

Thus, compared with other cases of political tensions, such as US–French tensions over the Iraq war, the 2012 China–Japan crisis is a relatively likely context to observe the effects of a consumer boycott, at least at the national level. Tensions between China and Japan were also quite high in 2012, even higher than the 2010 flare-up in tensions over a collision between a Chinese fishing trawler and Japanese coast guard vessels near the islands. As one of the most likely settings for conflict escalation (Copeland 1996, 39), if political tensions do not harm commerce in this context, they are unlikely to do so in others.

At the same time, the particularities of the Chinese automobile market do not all suggest a bias towards finding a boycott effect. First, outside of housing, a vehicle is often the largest purchase that an individual or household will make. If consumers have brand preferences, one might expect those preferences to outweigh the politically induced sentiments of a boycott when deciding on such a durable and expensive good.

Second, the Chinese automobile sector is characterized by overwhelmingly domestic production. While automobile brands are linked with their home countries, the majority of automobiles sold in China are produced domestically by joint ventures between foreign automakers and Chinese firms, as required by the Chinese government.<sup>1</sup> A consumer contemplating changing purchasing choices and boycotting Japanese products may recognize that the reduced demands for those goods will likely harm the Chinese labor that makes them.

Third, the Chinese automobile market is fiercely contested and growing. Numerous entrants are locked in serious battle for a market that is already the world's largest, in the hundreds of billions of dollars annually.<sup>2</sup> Unlike a disturbance in a less consequential market, the dynamics of the Chinese automobile market are closely monitored by the international firms competing in it. The size of the stakes means that foreign invested firms often undertake efforts to preempt and remedy the potential effects of a political boycott, particularly if they have been targeted by protesters (Vekasi 2017). In the wake of the 2012 demonstrations, Japanese automakers unveiled new financial incentives and marketing campaigns in more than a hundred Chinese cities, including programs to compensate consumers whose cars were damaged in anti-Japanese boycotts.<sup>3</sup>

Prior studies of the economic effects of China–Japan tensions show mixed results. Looking between 1990 and 2006, Davis and Meunier (2011) find no effect of greater tensions on imports of Japanese products, while Heilmann (Forthcoming) finds a stark one-year decrease in Chinese imports of Japanese cars after the 2012 boycott. While Li and Liu (2019) find a sharp drop in Chinese imports of Japanese automobiles and cameras after the 2012 dispute and Chen, Du, and Yang (2020) find a brief dip in sales of Japanese-branded automobiles during a 2010 dispute between China and Japan, Luo and Zhou (2019) find that the boycott effect dissipated after six months.

Drawing upon a more spatially disaggregated dataset of boycott activity and the universe of individual registration records of new passenger vehicles in China during the escalation of tensions between China and Japan in 2012, we find that consumer boycotts can have significant and persistent effects on consumer purchases. Japanese-branded automobiles produced in China lost significant market share in the immediate aftermath of the boycott, and the loss of market share was larger in cities that witnessed anti-Japanese protests. These losses persisted for multiple years in contrast with past research showing a sharp but temporary drop in Japanese imports. Overall, these losses were substantial: sales of domestically produced Japanese brands fell by 1.1 million from August 2012 to the end of 2013, with an estimated value of nearly 200 billion *yuan* during this period.

These findings provide important evidence that commercial relations are still vulnerable—and may even be weaponized—amid political tensions in an era of globalization. The next section lays out existing perspectives on the linkage between political tensions, international commerce, and consumer behavior, and sets forth our argument about the local and national effects of political boycotts. The third section presents our findings from the Chinese automobile market and anti-Japanese boycott activity across mainland Chinese cities during the 2012 crisis between China and Japan. Last, we return to the theoretical debate over economic interdependence and conflict and conclude that consumer boycotts can be a potent channel for political tensions to shape international commerce.

# Political tensions and commerce: the role of consumer boycotts

The relationship between international conflict and commerce has long been debated. Liberal theorists from Montesquieu to Kant have argued along with numerous international relations scholars that international commerce fosters cooperation and deters conflict (e.g. Oneal and Russett 1997; Oneal et al. 1996; Polachek 1980). Realists have countered that commerce can aggravate interstate relations (Hirschman 1980; Waltz 1979). Both schools of thought may also be true: commerce may heighten tensions but restrain outright conflict between states (Copeland 2015; Pevehouse 2004).

Fundamental changes in the globalized economy and the diminished frequency of international war in the post-Cold War era necessitate updated empirical studies of international relations and commerce (Davis and Meunier 2011, 629). Yet such research has also reached mixed conclusions. Davis and Meunier (2011) find no significant effect of negative diplomatic events, including protest demonstrations, on US-French and China-Japan trade and investment. In contrast, Michaels and Zhi (2010) find that a sharp deterioration in American attitudes toward France in 2002–2003 was associated with a decline in bilateral trade. Fuchs and Klann (2013, 175) show that countries whose heads of state host the Dalai Lama suffer a yearlong decrease in exports to China, particularly machinery and transport equipment.

We move this debate forward by substantiating the theoretical and empirical foundations of the argument that consumer boycotts-that is, calls to abstain from purchasing particular goods-could serve as a potent "commercial weapon" in international disputes. For the threat of politicizing consumer behavior to be credible, they must have measurable effects. Yet existing studies of boycotts point in competing directions. On the one hand, scholars have argued that international tensions can activate "consumer ethnocentrism" and beliefs or social judgments about what purchases are patriotic and which are treasonous (Shimp and Sharma 1987). Consumers may participate in a boycott with the aim of self-fulfillment and self-expression (Friedman 1999), avoiding goods associated with a particular country of origin as a "vote pro or contra the policies and practices" of the country or as an "expressive act to signal anger".<sup>4</sup> As Pollins (1989a, 740) notes, "consumers may wish to express goodwill or solidarity toward those whom they identify as friends, while shunning or punishing those they perceive as foes." Klein, Ettenson, and Morris (1998) find that Chinese respondents who harbored more animosity toward Japan over its invasion and occupation during World War II were less likely to own a variety of Japanese goods, particularly electronics, independent of their assessment of product quality.<sup>5</sup> Sun et al. (2018) find a dramatic dip in purchases of Japanese automobiles in four Chinese cities for at least a year after the 2012 boycott.

On the other hand, consumers face a collective action problem in contemplating a boycott (John and Klein 2003). The individual cost of boycott participation reflects the lost utility from switching to other substitutes or delaying a purchase (Friedman 1999). The utility loss from substitution in turn hinges on the similarity of other products, while the horizon of purchase delay depends on the intensity and duration of the boycott. Consumers may be particularly reluctant to switch away from a particular country-of-origin if it is associated with superior product quality. Due to the simultaneous localization and globalization of production, consumers may also doubt whether a proposed boycott will have the desired expressive or substantive effect. These factors suggest that individuals remain stuck in habitual buying patterns, akin to a business's sunk costs (Davis and Meunier 2011, 643).

Both perspectives on individual participation in politically motivated boycotts have given insufficient weight to social factors and spatial heterogeneity. Numerous studies have shown that sociotropic factors often dominate individual perceptions of costs and benefits. Mansfield and Mutz (2009) show that individual preferences over free trade are driven more by perceptions of how the overall economy is performing than an individual's own skill or industry. Similarly, the social prestige or stigma associated with a particular set of brands or products affects consumer choices (Charles, Hurst, and Roussanov 2009; Veblen 1965) alongside material and expressive considerations. In the automobile market, for example, "community environmental-ism" shapes individual decisions to own hybrid vehicles (Kahn 2007).

We argue that political boycotts operate by altering the social penalty of owning goods associated with the targeted entity. Taste is neither natural nor arbitrary but socially constructed, with individuals seeking to distinguish themselves from others by what they consume and do not consume. Visible goods provide a costly indicator of status, with consumption choices presenting "opportunities to experience or assert one's position in social space, as a rank to be upheld, or a distance to be kept" (Bourdieu 1984, 57). In turn, peer influence affects what goods individuals deem socially desirable to consume conspicuously, such as cars, clothing, and jewelry. In China, a consumer survey found that more than seventy percent of car buyers relied on word of mouth in deciding what kind of cars to buy (Barwick, Cao, and Li 2017). Even less well-off individuals engage in consumption as status signaling, sometimes to the detriment of household purchases affecting nutrition and other less visible goods (Charles, Hurst, and Roussanov 2009; Chen and Zhang 2017).

Boycotters seek to influence consumer choices by increasing the social censure and material risk associated with the targeted goods. During an international dispute, boycotters target brands associated with the foreign country in a "surrogate boycott" (Friedman 1999) aimed at changing the foreign government's policies. Blacklists visibly tarnish the social stature associated particular brands, and individuals who defy the boycott risk being labeled unpatriotic or even stigmatized as a traitor (Goffman 1963; Jones 1984). As Li and Liu (2019) show, highly identifiable Japanese imports (such as automobiles and cameras) suffered more during the 2012 boycott in China than less salient raw and intermediate goods. Products that are visibly associated with the foreign adversary also risk defacement and devaluation on the secondary market.

We expect the social penalty that accompanies a political boycott to vary over space as well as time. Local communities are likely to support a political boycott with different degrees of intensity, reflecting differences in factors that affect subnational mobilization and nationalist protest (Wallace and Weiss 2015) as well as historic patterns of foreign occupation and trauma (Fouka and Voth 2013). In some locales, calls for boycotts are accompanied by street-level action, with protest placards, physical obstruction of the targeted businesses, and even property destruction, such as overturned cars and smashed windows. We expect political boycotts to have a stronger effect on consumer behavior in communities where street-level action makes visible the social penalty associated with boycotted goods. Such effects are likely to be detectable for at least the duration of the boycott, if not longer, so long as the underlying dispute is unresolved or fears of personal property damage persist.

# Boycotts, protests, and the 2012 China-Japan island dispute

We test these arguments in the context of a sovereignty dispute and crisis between China and Japan, which escalated in August and September of 2012. A Chinese boycott of Japanese brands arose following Japan's purchase of three of the contested Senkaku/Diaoyu islands in the East China Sea. In April 2012, Tokyo governor Shintaro Ishihara stated his intent to purchase the islands from their private Japanese owner and develop facilities on them. In July, Japan's central government announced that it would buy the islands to preempt Ishihara's bid. To dissuade Japan from proceeding with the sale, the Chinese government began a tacit campaign to use grassroots pressure to signal Chinese resolve (Weiss 2014). On the anniversary of Japan's surrender in World War II, the Chinese government allowed nationalist activists to land and plant flags on the islands for the first time in over fifteen years; this was covered live on Chinese state television and in banner headlines on Chinese websites and newspapers. Chinese internet censors uncharacteristically allowed calls of protest to remain online.<sup>6</sup> Street demonstrations outside Japan's embassy in Beijing began with the landing and continued the next day. When a rival group of Japanese activists landed on the islands on 19 August 2012, calls for anti-Japanese actions in China—including boycotts and demonstrations— proliferated. Over the next five weeks, over 377 street demonstrations took place in 208 of 287 Chinese prefectural-level cities.<sup>7</sup>

Anti-Japan demonstrations were accompanied by calls to boycott Japanese brands and merchants, aiming to compel the Japanese government to relinquish its claim to the islands. During the protests, many Japanese-branded cars, automobile dealerships, retailers, and restaurants were vandalized (Johnson and Shanker 2012). Even where demonstrators did not damage property, many protest placards and banners called for a boycott of Japanese goods (*dizhi rihuo*). Some protesters handed out flyers listing Japanese brands to boycott; one local newspaper published a similar list.<sup>8</sup> Although the Chinese government did not explicitly endorse the boycott, statecontrolled media gave prominent coverage to the anti-Japanese protests and consumer boycott. Weibo, China's version of Twitter (now X), featured a front-page poll asking users if they would participate in a boycott of Japanese goods, which became the hottest topic on the social media forum.<sup>9</sup>

#### Industry background and data

Our analysis focuses on passenger cars (sedans, SUVs, minivans and pickup trucks). The automobile industry in China is considered a strategic or pillar industry by central and local governments for its large spillover effects to both upstream (e.g., iron and steel) and downstream (e.g., sales and service) sectors and in overall economic growth (Barwick, Cao, and Li 2017). Before the turn of the century, the automobile manufacturing sector in China was relatively limited in terms of product range, and was focused exclusively on commercial vehicles such as buses and heavy-duty trucks. As household income rose, sales of new passenger cars skyrocketed from 0.85 million in 2001 to nearly 24 million in 2016, with total sales of all automobiles topping 28 million. Surpassing the US in 2009, China is now by far the largest automobile market in the world.

The Chinese automobile market is highly competitive, with nearly 70 producers offering more than 300 models each year. All major international automakers have a presence through joint ventures (JVs) with Chinese domestic producers. At the same time, many domestic automakers also produce indigenous models under own brand. Our analysis is at the brand level. We define a brand as the entire collection of vehicle models from a joint venture (e.g., FAW–VW, the joint venture between the First Auto Works and Volkswagen), the set of indigenous models of a domestic firm (e.g., FAW), or the imported models of a foreign automaker (e.g., Toyota). Automobile brands from JVs account for two-thirds of the market while domestic brands account for about 30 percent of the market, with the rest coming from imports. The high-end segment of the market is dominated by JVs and imports, while domestic firms concentrate on the low-end of the product spectrum.

Our data contain the universe of individual vehicle registration records from 2009 to 2015 for new passenger cars (sedans, SUVs, minivans, and pickup trucks), which

are compiled by the State Administration of Industry and Commerce.<sup>10</sup> There are a total of 100 million records with information on the location of registration (county), registration month, vehicle model, and attributes (size and type), and owner demographics (age, gender). We aggregate the data to the brand and city level, leading to 1,207,909 city-month-brand observations. We then merge the registration data with detailed vehicle attributes data from R. L. Polk and Company (henceforth, Polk; part of Information Handling Services Markit). The attributes include the manufacturer suggested retail prices (MSRPs) (yuan), vehicle size (length by width in m<sup>2</sup>), engine size (liters), and weight (tons). MSRPs are set by manufacturers and are the same nationwide for each model year. We do not observe real transaction prices and discounts offered by individual dealers may lead to transaction prices that are different from the MSRPs. However, Barwick, Cao, and Li (2021) discuss that MSRPs are likely a reasonable approximation of the unobserved transaction prices due to the lack of large price discounts and the retail price maintenance practice observed in the industry.

Table 1 presents summary statistics of vehicle attributes by the country-of-origin (COO), with the top panel showing the simple average and the bottom panel showing the sales-weighted average. We separate vehicle brands into six groups based on COO: domestic, German, Korean, Japanese, US, and other European brands (such as French, Swedish, and British brands). JV Brands are categorized by the country of the foreign partner, as these models inherit the same brand and model names as their international counterparts. Panel A suggests that German brands (e.g., Mercedes-Benz, BMW, Audi, Volkswagen) are the most expensive, while domestic indigenous brands are the least expensive. Japanese brands are most similar to US brands in price and other vehicle attributes, suggesting that the cross-brand substitution is likely to be the strongest between this pair.<sup>11</sup>

Figure 1 plots the total sales (in logarithm) by country-of-origin, while Figure 2 depicts market shares. In the beginning of the sample period in 2009, Japanese brands and domestic brands had similar market shares, with a healthy lead over other brands in the order of German, US, Korean, and other European (non-German) brands. By 2015, the end of the sample period, domestic brands had the largest market share by a considerable margin while Japanese and German brands competed closely for the second spot. US brands had gained a significant market share over time. The market share of Korean brands dropped slightly and that of other European brands remained largely stable.

During this seven-year period, the most salient pattern in the data is the rise of domestic brands and the decline of Japanese brands. The clear switch of market leadership between these two groups happened distinctively in September of 2012, at the height of the anti-Japanese demonstrations and boycott.<sup>12</sup> Relative to the pattern pre-August 2012, we observe a dramatic drop in the market share of Japanese brands and visible increases in which of other brands. The discrepancy remains evident several months later. Japanese brands never recovered after the boycott, and domestic brands collectively dominated the market, especially toward the end of the data period. The market position of German brands increased relative to Japanese brands: from being behind Japanese brands in 2009 to closely competing for the second spot after 2012.

Panel A: Vehicle Attributes by COO							
	Domestic	Japan	Korea	US	German	Non-German	Total
Price ('000 yuan)	94.55	181.65	147.01	189.8	272.66	154.23	153.7
Engine (liter)	1.71	1.99	1.82	1.94	1.94	1.77	1.84
Size (m <sup>2</sup> )	7.69	7.85	7.94	8.32	8.22	7.91	7.89
Weight (ton)	1.76	1.85	1.78	1.9	1.94	1.76	1.81
Total Sales (mil.)	21.97	19.06	8.66	12.22	17.74	4.77	84.43
Panel B: Sales-Weighted Vehicle Attributes by COO							
	Domestic	Japan	Korea	US	German	Non-German	Total
Price ('000 yuan)	86.28	173.79	134.77	154.39	227.28	136.5	155.9
Engine (liter)	1.62	1.93	1.73	1.77	1.84	1.71	1.78
Size (m <sup>2</sup> )	7.66	7.92	7.91	8.12	8.11	7.92	7.93
Weight (ton)	1.69	1.81	1.71	1.8	1.87	1.73	1.78

# Table 1. Summary Statistics of Vehicle Registration Data

Note: Summary statistics are based on the universe of new passenger car registrations from 2009 to 2015 in China. Vehicle size is defined as vehicle length by width.

395

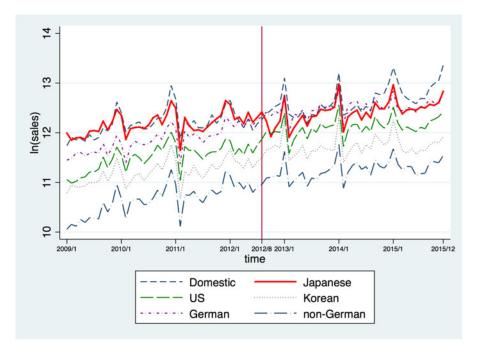
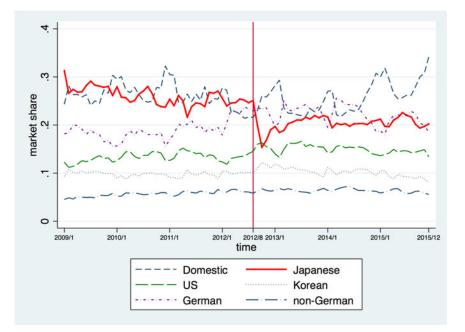


Figure 1. Brand Sales by Country of Origin.

Note: National sales in logarithm by month by country of origin. The red vertical line denotes the boycott event.



**Figure 2.** Market Shares by Country of Origin. Note: Market shares of different countries of origin by month.

To examine if the decline of Japanese automobile brands observed in the Chinese market was caused by reasons other than the boycott event, we investigate US market share dynamics during the same period. Appendix Table 1 presents the summary statistics of vehicles sold in the US by country of origin based on data from IHS Automotive. In stark contrast to the Chinese market, the sales and market share of Japanese brands in the US market were stable around August-September of 2012, as shown in the monthly vehicle sales and market share plots by country of origin from 2009 to 2015 in Appendix Figures 1 and 2. The pattern suggests that the decline of Japanese brands was confined within China and was not a worldwide phenomenon. It is worth noticing that March-May 2011 shows a sharp drop in the market share of Japanese brands in the US due to the disruption of automobile and more importantly, auto parts production in Japan due to earthquake and tsunami damage. All three major automakers, Toyota, Honda, and Nissan and their parts suppliers were affected. As a result, exports from Japan to the US market were low for several months. As the vast majority of Japanese brands sold in China were produced by JVs in China, and the parts suppliers are located within China as well, the tsunami did not have much impact on the Chinese market.<sup>13</sup>

The graphical evidence from the raw data demonstrates two important findings: (1) the anti-Japanese boycott in August–September 2012 is associated with a dramatic negative impact on vehicle sales of Japanese brands in China and the impact persists through the end of 2015; and (2) the large loss in market share by Japanese brands in China is accompanied by gains for other brands, altering the market position of different brands.

#### **Empirical framework**

Figures 1 and 2 provide consistent evidence that the boycott was associated with a large and persistent negative impact on new vehicle sales of Japanese brands at the national level. In this section, we employ detailed vehicle sales data to examine variation over space and time using a regression framework that can better control for unobserved demand shocks such as seasonality or economic conditions. In particular, we leverage city-level anti-Japanese protest data to assess community-level heterogeneity in the intensity of perceived change in social penalty associated with possessing a Japanese-branded car during the 2012 dispute.

The baseline regression equation specifies vehicle sales as the dependent variable and the boycott event as the key explanatory variable. Denote c as a city, b as a brand (e.g., Ford), and t as a month, the baseline regression equation is defined as:

$$\ln (S_{cbt}) = O_c \times D_t \times \beta + \eta_{cb} + \gamma_t + O_c \times t \times \alpha + \varepsilon_{cbt},$$

where  $S_{cbt}$  is the market share of brand b in city c and month t.  $O_c$  is a vector of dummy variables representing COO (e.g., Japan, US, and Korea) for brand c.  $D_t$  is a dummy variable indicating the boycott event, being 1 for all months after August 2012. The coefficient vector  $\beta$  on the interaction of these two variables captures the impact of boycott on sales (in percentage terms) for different brands by country of origin.<sup>14</sup>

We include a rich set of fixed effects to control for unobserved demand shocks that could confound the boycott event.  $\eta_{cb}$  is a set of city-brand fixed effects, controlling for the baseline sales of different brands across cities. This allows different cities to have different baseline market shares for a given brand. For example, a brand might have a larger market share in the city where it is manufactured or where vehicle attributes better match consumer demographics (e.g., income).  $\gamma_t$  is a set of yearmonth fixed effects to control for the impact of macroeconomic conditions on vehicle sales. Note that City-brand fixed effects  $\eta_{cb}$  subsumes COO fixed effects  $O_c$ . Time (i.e., year-month) fixed effects  $\gamma_t$  subsumes the event dummy  $D_t$ .

As we are particularly interested in the possibility that communities might have different levels of social penalty associated with the boycott and wave of demonstrations as well as the duration of such possible impacts, we examine the heterogeneous impact across cities by allowing the coefficient  $\beta$  to vary across cities based on city characteristics. We focus particularly on whether a city witnessed anti-Japanese street demonstrations in August or September 2012. To examine the long-term impact of the boycott on sales, we analyze models allowing the coefficient  $\beta$  to vary over time.

Finally, a remaining concern is that the observed reduction in vehicle sales of Japanese brands after the boycott might be due to other (unobserved) reasons, such as increased competition from local brands and European brands that induced consumers to switch their purchasing decisions. We use two strategies to address this concern. First, we include  $O_c \times t$  in regressions to control for different time trends across brands, for example, allowing for brands to have different growth rates over time. Second, we examine sales trends for Japanese brands relative to other brands prior to the start of the boycott in August 2012. If pre-boycott sales trends are similar, then post-boycott changes are likely driven by political tensions, rather than by unobserved confounding factors, analogous to the parallel-trend argument for Diff-in-Diff studies (Angrist and Pischke 2009).

# Regression results

Table 2 presents results for four regressions, in which the first three sequentially add more control variables. The third specification includes the full set of fixed effects and is our preferred specification. The coefficient estimate on the interaction between the Japan dummy and the boycott event dummy suggests that the market share of Japanese brands dropped on average by nearly a quarter, a substantial impact, after the protest and boycott wave in August and September 2012. The fourth specification uses data from 2012 to 2013 instead of the full data set from 2009 to 2015 to address the concern the ever-changing dynamic in automobile market in China, which could potentially be affected by many different market and non-market forces. Focusing on a shorter time window may better isolate the boycott event from other contemporaneous shocks. Nevertheless, the last regression based on data from 2012 to 2013 provides very similar coefficient estimates, suggesting that our findings are not driven by other shocks. The coefficient estimates from column 2.4 suggest that the boycott and protest wave reduced sales of Japanese brands by 1.1 million units from August 2012 to the end of 2013, compared to observed sales of Japanese brands of 5.2 million during 2012 and 2013.15

Variables	(2.1)	(2.2)	(2.3)	(2.4)
Boycott × Japan	-0.391***	-0.319***	-0.246***	-0.284***
	(0.008)	(0.011)	(0.008)	(0.007)
Constant	-4.953***	-4.808***	-4.810***	-5.432***
	(0.001)	(0.008)	(0.009)	(0.046)
City-Brand fixed effects	Y	Y	Y	Y
Year-Month fixed effects	Ν	Y	Y	Y
COO × Time Trend	Ν	Ν	Y	Y
Data Period	2009-2015	2009-2015	2009-2015	2012-2013
Number of obs.	1,192,506	1,192,506	1,192,506	354,535
R <sup>2</sup>	0.863	0.864	0.867	0.932

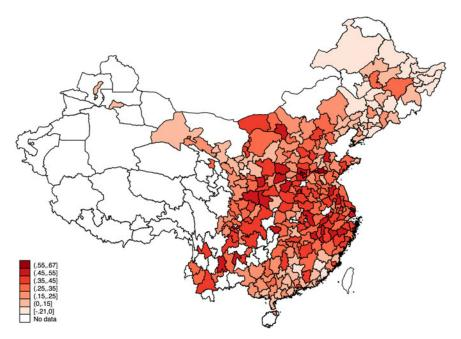
Table 2. Boycott Impact on Japanese Brand Sales

Note: The dependent variable is log(market shares). The unit of observation is city-month-model. Standard errors in parentheses are clustered at the city level: \* p < 0.05, \*\* p < 0.01, \*\*\* p < 0.001.

Did the boycott affect sales equally across China, or did some cities observe a stronger rejection of Japanese cars? Figure 3 presents a choropleth map of the estimated loss in Japanese market share across cities. These estimates come from a modified regression in column 2.4, with triple interactions of the boycott dummy, Japan dummy, and 266 city dummies based on the full sample from 2009 to 2015. The coefficient estimates on these 266 triple interactions (multiplied by -1) are shown in the map and point to significant heterogeneity across cities. While nearly all cities observed a negative impact for Japanese brand sales consistent with a strong national-level change in social penalty, there is a considerable range around the mean market share loss of 28 percent with some cities seeing Japanese brands lose over 65 percent of their market share.

Table 3 explores whether the presence of anti-Japanese protests helps account for spatial heterogeneity in sales impact. The first variable is the triple interaction of the boycott event dummy (post-August 2012), the protest dummy, and the dummy for Japanese brands. The protest dummy takes a value of one if the city had an anti-Japanese protest during August or September 2012. Two key results emerge. First, as in Table 2, there is a strong, statistically significant national-level boycott effect in all model specifications. The national-level effect's magnitude is smaller in these models that include city-level protest data than those in Table 2. This difference is due to the second key result: in addition to this national-level effect, Japanese sales were even more negatively impacted in cities that witnessed anti-Japanese protests (Table 3).

To explore these cross-city patterns further, we take the 266 coefficient estimates displayed on the map in Figure 3 as the dependent variable in an additional set of regressions. We examine their correlation with city demographics, historical factors, and the presence of automobile manufacturing plants in Table 4 where we regress the city coefficients on a rich set of city demographic variables. Across different



#### Figure 3. Heterogeneous Impacts by City.

Note: The heat map shows the reduction of the market share of Japanese brands due to the boycott event based on the specification of the last column in Table 2 by allowing the impact to be different across cities. The impacts are the coefficient estimates (multiplied by -1) on Boycott\*Japan\*City dummies following the last regression in Table 2. The darker color represents a larger reduction in the market share of Japanese brands.

Variables	(3.1)	(3.2)	(3.3)	(3.4)
Boycott × Protest × Japan	-0.103***	-0.103***	-0.102***	-0.074***
	(0.017)	(0.017)	(0.017)	(0.013)
Boycott × Japan	-0.315***	-0.244***	-0.171***	-0.230***
	(0.015)	(0.017)	(0.015)	(0.011)
Constant	-4.953***	-4.808***	-4.810***	-5.432***
	(0.001)	(0.008)	(0.009)	(0.046)
City-Brand fixed effects	Y	Y	Y	Y
Year-Month fixed effects	Ν	Y	Y	Y
COO × Time Trend	Ν	Ν	Y	Y
Data period	2009–2015	2009-2015	2009-2015	2012-2013
Number of obs.	1,192,506	1,192,506	1,192,506	354,535
R <sup>2</sup>	0.863	0.864	0.867	0.932

#### Table 3. Cities with Protests See Additional Losses for Japanese Brands

Note: The dependent variable is log(market shares). The unit of observation is city-month-model. Standard errors in parentheses are clustered at the city level: \* p < 0.05, \*\* p < 0.01, \*\*\* p < 0.001.

# Table 4. Impact Heterogeneity and City Demographics

	2009–2015			2012-2013			
Dep. Var. (City Coefficients)	Continuous	Binary (linear)	Binary (logit)	Continuous	Binary (linear)	Binary (logit)	
Ln (income/capita)	-0.0240	0.0266	0.0966	-0.0214	-0.0690	-0.3011	
	(0.0487)	(0.1556)	(0.6925)	(0.0342)	(0.1528)	(0.6910)	
Ln(population)	-0.0377*	-0.1540**	-0.6898**	-0.0292*	-0.1087*	-0.5139*	
	(0.0160)	(0.0512)	(0.2341)	(0.0114)	(0.0508)	(0.2347)	
% of college student in pop.	-0.1875	-0.6105	-2.6237	-0.1848	-0.0829	-0.3816	
	(0.6559)	(2.0956)	(9.5717)	(0.4667)	(2.0845)	(9.2938)	
If there was a protest	-0.0694**	-0.1908*	-0.8302*	-0.0451**	-0.2215**	-0.9763**	
	(0.0240)	(0.0766)	(0.3400)	(0.0170)	(0.0761)	(0.3442)	
If there was a large protest	-0.0280	-0.0742	-0.3239	-0.0234	-0.1212	-0.5456	
	(0.0242)	(0.0774)	(0.3446)	(0.0173)	(0.0771)	(0.3500)	
Occupied during WWII	0.0631*	0.2032*	0.9122*	0.0376	0.0390	0.1501	
	(0.0291)	(0.0931)	(0.4181)	(0.0207)	(0.0924)	(0.4090)	
Fully occupied during WWII	0.0011	-0.0077	-0.0319	-0.0297	-0.0240	-0.1058	
	(0.0254)	(0.0812)	(0.3534)	(0.0180)	(0.0806)	(0.3559)	
Patriotic base	0.0352	0.0771	0.3433	0.0362*	0.1667*	0.7637*	
	(0.0217)	(0.0694)	(0.3065)	(0.0154)	(0.0689)	(0.3123)	
Anti-Japan patriotic base	0.0172	0.0290	0.1423	-0.0207	-0.1346	-0.6002	
	(0.0284)	(0.0907)	(0.4034)	(0.0201)	(0.0899)	(0.4031)	

401

(Continued)

		2009–2015			2012-2013		
Dep. Var. (City Coefficients)	Continuous	Binary (linear)	Binary (logit)	Continuous	Binary (linear)	Binary (logit)	
Domestic brand plant	0.0048	-0.0596	-0.2979	0.0035	-0.0565	-0.2654	
	(0.0383)	(0.1223)	(0.5435)	(0.0280)	(0.1249)	(0.5658)	
Japanese joint venture plant	0.0166	0.3013	1.3357	0.0076	-0.0021	-0.0192	
	(0.0568)	(0.1813)	(0.8500)	(0.0404)	(0.1803)	(0.8369)	
Other joint venture plant	-0.0245	-0.0844	-0.4271	-0.0043	0.0939	0.4475	
	(0.0429)	(0.1370)	(0.6355)	(0.0314)	(0.1402)	(0.6442)	
Constant	0.2743	1.4525	4.4693	0.1697	2.1509	7.5496	
	(0.4797)	(1.5325)	(6.8183)	(0.3360)	(1.5010)	(6.7748)	
Number of obs.	266	266	266	266	266	266	
R <sup>2</sup>	0.1187	0.1157		0.1321	0.1295		

Note: The dependent variable is based on the 266 coefficient estimates on the triple interactions of Boycott\*Japan\*City dummies based on the specification in the column in Table 2. City-level income/per capita, population and college student ratio are based on 2010 population Census. The dependent variable in columns (1) and (4) is the raw coefficient estimates, while the other four specifications separate cities into high-impact (above-median) and low-impact cities and define the dependent variable as a binary variable. Columns (2) and (5) use OLS while Columns (3) and (6) use logit for estimation.

specifications, the results show that the impact on sales was larger in cities with a larger population and in cities that experienced anti-Japanese protests. Historical factors do not seem to affect the extent of the sales impact, results that are consistent with the additional analyses in Appendix Tables 3 and 4. That historical factors did not affect the magnitude of the boycott effect likely owes to the inclusion of city-brand fixed effects (Che et al. 2015). In addition, that so much of the country was affected by Japan's invasion and occupation, combined with substantial rural-to-urban and inter-regional migration over the last several decades, has likely muted geographic variation in this wartime legacy. The presence of an auto plant in the region and the COO associated with the plant also do not systematically explain heterogeneity in sales impact. The city-brand fixed effects capture differential purchasing patterns, with the non-findings here indicative of cities with automobile plants not having stronger changes in sales post-boycott and that the boycott was not primarily driven by government efforts to support national or local industries.<sup>16</sup>

Having examined heterogeneity across space, we now turn to heterogeneity in impacts over time by examining the duration of the boycott effect. We re-estimate specifications in column 2.4 of Table 2 but allow month-specific time trends for Japanese brands by interacting month dummies with the Japan dummy. The coefficient estimates, capturing the time trend in the market share of Japanese brands relative to other brands, are plotted in Figure 4.

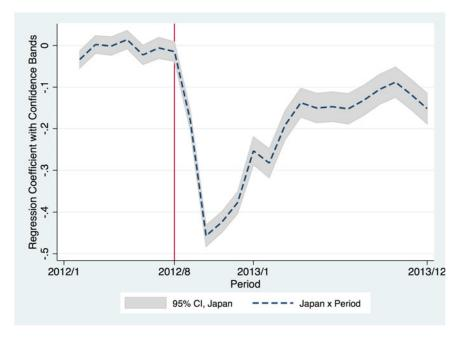


Figure 4. Coefficient Estimates on Japan × Year-Month, 2012–2013. Note: Coefficients estimates are from a regression similar to the last column of Table 2 replacing Boycott\*Japan with

Japan dummy interacting with year-month dummies using data from 2012 to 2013.

There are two important findings from this figure. First, it shows a small and statistically insignificant time effect before the boycott event in August 2012. This supports the common trend assumption in our empirical strategy: the boycott event itself rather than other unobserved factors caused the dramatic dip in sales after the boycott. Second, the boycott had a large and persistent impact on the market share of Japanese brands. Immediately after the boycott event, the market share of Japanese branded automobiles dropped by nearly 50 percent. Although the impact decayed over time, it never fully disappeared even more than a year after the boycott event.<sup>17</sup> This result is consistent with the raw market share data depicted in Figure 2, which suggests that the boycott was a watershed moment for German and especially Chinese brands to surpass Japanese brands and become market leaders (see also Appendix Tables 3 and 4). The event could have brought Chinese consumers more awareness to non-Japanese brands and changed brand preference. Overall, our analysis shows that this international crisis significantly altered the dynamics of the automobile market, an important sector for high-value and high-visibility consumer goods.

#### Discussion

Several factors may account for the large magnitude of the boycott effect we have documented, compared with studies that have found negligible (Ashenfelter, Ciccarella, and Shatz 2007; Davis and Meunier 2011; Pandya and Venkatesan 2016) or modest (Fouka and Voth 2013) effects. First, compared with other studies, relations between China and Japan are more fraught with potential for armed conflict. No preferential trading agreement or shared democratic institutions or values mitigate the likelihood of war (Mansfield and Pevehouse 2000), which would be unthinkable between fractious allies like the US and France or Germany and Greece. Moreover, Chinese views of Japan are marked by not only historical acrimony (Fouka and Voth 2013) but also an unresolved contemporary territorial dispute and rivalry for regional influence.

Second, compared with other periods of tension in China–Japan relations, the precipitating event for the 2012 boycott posed a greater challenge to China's territorial claims in the East China Sea and led to a much tougher Chinese government stance against Japan (on this point, see also Li and Liu 2019). Japanese prime ministerial visits to the Yasukuni war shrine, which had previously sparked anti-Japanese protests and calls for consumer boycotts in China, produced a far less militarized response from the Chinese government and even public admonishments by then-Commerce Minister Bo Xilai *against* a boycott of Japanese goods in 2005.<sup>18</sup> As such, tensions between China and Japan in 2012 were far more likely to harm commercial relations than the 1990–2006 period studied by Davis and Meunier (2011).

Third, our study takes into account the localization of production of many foreignidentified goods. Trade flows miss much of the action when it comes to consumer behavior in an increasingly globalized supply chain. Fourth, automobiles are much more publicly visible, expensive, and difficult to shield from community stigma and defacement than other consumer goods like wine, supermarket brands, or household electronics. Though those products are also common targets of political boycotts, our theory expects individuals to be more willing to defy a boycott when their consumption can be kept private and represents only a small share of household expenditures. These four factors appear to have overcome sources of bias against a boycott effect, including consumer habit, preference, and localized production via joint ventures.

We also find a long-lived boycott effect, one that persisted at least three years after the boycott began in August 2012. Prior studies have found that the boycott effect dissipates within 12 months (Fouka and Voth 2013;Heilmann Forthcoming; Li and Liu 2019; Luo and Zhou 2019) or as little as a week (Pandya and Venkatesan 2016). The persistent effects in our study likely result from a couple of factors. First, when goods are durable and brand appeal is socially constructed, brand choice can become path dependent. Second, the unresolved territorial dispute between China and Japan remained a source of heightened tensions through the end of 2014. Although the government censored calls for anti-Japanese boycotts and cracked down on anti-Japan protests after September 2012, consumers may have remained reluctant to buy an expensive, durable Japanese good, especially in communities that experienced protests during this crisis. Even though Chinese officials cautioned the public that going to war with Japan over the islands would derail China's economic development,19 such messages may have reinforced fears that war, along with renewed protests and boycotts, could be on the horizon. Political and military relations remained heated, including a January 2013 incident in which a Chinese naval frigate locked weapons radar on a Japanese helicopter, and the November 2013 announcement of a Chinese Air Defense Identification Zone over the disputed islands. It was not until November 2014 that the two governments agreed to set aside their "different positions" on the islands and gradually resume diplomatic and security exchanges.<sup>20</sup>

# Conclusion

Boycotts that succeed in imposing commercial "casualties" may help states avoid more costly forms of conflict. As economist Charles Frederick Remer wrote in his 1933 *A Study of Chinese Boycotts*, "if, as we hope, the accepted form of coercion is no longer to be war, the boycott in some form will, no doubt, find an important place".<sup>21</sup> To be credible instruments of diplomacy, boycotts must actually change consumer behavior, a proposition that has drawn both theoretical and empirical skepticism. We have shown that politically motivated boycotts can have large and persistent effects, particularly in cities where anti-foreign sentiment materialized in street demonstrations. This heterogeneity supports our argument that boycotts reflect not only individual preferences but also the heightened social penalty of goods associated with a foreign adversary. Most studies have focused on how political tensions alter the behavior of individual consumers and firms, without parsing effects at the community level. National shocks to commercial ties are often experienced unevenly, especially in a country with as many subnational communities as China.

We conclude by calling for more research on boycotts from a more diverse set of states and sectors. Many studies have examined the effect of political tensions on commerce between states that are democracies, allies, or both. Whether boycotts have an impact in such pairs of states is an important question, but not as a mechanism that could avert military conflict. Political boycotts where conflict is more likely could include Ukrainian calls to boycott Russian goods,<sup>22</sup> Pakistani calls to boycott Indian goods,<sup>23</sup> and Indian calls to boycott Chinese goods.<sup>24</sup>

Within this broader set of cases, it may be that authoritarian states are more effective than democracies at wielding boycotts as a commercial weapon. State involvement in shaping the information environment as well as political and economic behavior in the marketplace may send clearer signals of resolve. Boycotts that arise without state support signal public support for getting tough on the adversary but reveal less about the government's own intentions. Government endorsements send signals of state resolve, while public appetite for boycotts without or against state approval reveals popular pressures on the government to act. Authoritarian governments have been more central in directing commercial boycotts and stoppages, although the US Congress did change its cafeteria menu to list "freedom fries" to register displeasure with "our so-called ally, France."<sup>25</sup> After Turkey shot down a Russian fighter jet in 2015, Russian prime minister Dmitry Medvedev threatened retaliation against "foodstuffs, labor, and services from Turkish companies."<sup>26</sup> In response to US sanctions, Turkish president Tayyip Erdogan called for a boycott of US electronics, including Apple iPhones.<sup>27</sup>

Future studies may wish to look at the effect of elite endorsement or caution as well as other state efforts to hold up commerce to gain leverage in political disputes. Although the 2012 boycott against Japan was state-supported, the Chinese government has not always endorsed consumer boycotts. Amid tensions with Japan in 2005, Chinese officials specifically warned against a boycott's effects on the Chinese economy. After an international tribunal ruled against China's claims in the South China Sea in 2016, Chinese officials and state-affiliated media quashed the idea of a consumer boycott. Other Chinese efforts include alleged stoppages of rare earth exports to Japan in 2010 during the trawler crisis, restrictions on Philippine imports in 2012 during a standoff over territory in the South China Sea, and boycotts of Korean brands and cancellation of tourist visits in 2017, after South Korea agreed to deploy the US-supplied Terminal High Altitude Area Defense missile defense system.<sup>28</sup> During the 2012 boycott, the highly domesticated production of Japanese-branded automobiles meant that the local joint venture partners suffered collateral damage, with gains for indigenous brands only partially offsetting these domestic losses. The domestic costs of consumer boycotts may reduce its use as a commercial weapon but increase its credibility as a signal of resolve when employed.

**Supplementary material.** The supplementary material for this article can be found at https://doi.org/10. 1017/jea.2023.19.

Conflict of interest. The authors declare none.

# Notes

1. The Chinese government uses the "quid pro quo" or "market for technology" strategy in many sectors such as the automobile manufacturing sector whereby foreign firms are required to set up joint ventures with domestic firms in order to have production facilities in China. Foreign parties cannot claim more than 50 percent ownership.

2. \$503 billion in 2018.

**3.** Colum Murphy, "Territorial Dispute Continues to Affect Japanese Car Sales in China," *Wall Street Journal*, September 13, 2013, available at www.wsj.com/articles/territorial-dispute-continues-to-affect-japanese-car-sales-in-china-1378870221.

**4.** Pandya and Venkatesan 2016, 42, citing Sen, Gürhan-Canli, and Morwitz 2001; Verlegh and Steenkamp 1999, 537.

5. Klein, Ettenson, and Morris 1998, 96.

6. Cairns and Carlson 2016.

7. Weiss 2013, 2014; Wallace and Weiss 2015 and Foley, Wallace, and Weiss 2018.

8. "Anti-Japan Protests Spread across China," *FT*.com, September 18, 2012, www.ft.com/content/85f4f7a2-0138-11e2-99d3-00144feabdc0.

**9.** "Chinese Debate Boycotting Japanese Products over Islands Dispute," http://observers.france24.com/ en/20120821-online-chinese-debate-boycotting-japanese-products-over-islands-dispute-protest-weibo-pollcensorship, August 21, 2012.

**10.** We exclude institutional registration records (by government and commercial entities) from our empirical analysis, which account for less than 10 percent of all registration records. We also exclude imported brands from our empirical analysis given the small market share of imported vehicles (about 5%) and incomplete data on imports at the city-month level.

**11.** There is important heterogeneity under the broad categorization by COO. For example, Volkswagen is a strong competitor with Toyota and GM with similar product lineups, competing for the top spot in China as well as in the world automobile market.

**12.** The flare up in China–Japan relations, surrounding the Senkaku Islands, during September–October 2010, by contrast, is difficult to observe in the market share data (see Figure 2) as the comparative decline is small in size, not aligned in time with the diplomatic spat, and difficult to separate from the gradual downward trend of Japanese market share, c.f. Chen, Du, and Yang (2020).

13. Japan exported 2.38 million units of passenger vehicles to the US in 2011, accounting for nearly 19 percent of US passenger vehicle sales.

**14**. The use of logarithm on the dependent variable facilitates interpretation of the effect size but the qualitative results remain with a level regression.

**15.** As shown in Appendix Tables 3 and 4, the boycott event reduced market share of Japanese brands while increasing the market share of all other brands (relative to the excluded category of non-German European brands). US brands benefitted the most and on average saw an increase of nearly 37 percent in market share. German and Korean brands also benefitted substantially.

**16.** Kim (2018) shows that such protectionism helps explain biased media coverage of foreign auto recalls in China.

**17**. The same event-study analysis using data from 2012 to 2015 suggests that the sales of Japanese brands did recover even by the end of 2015. Nevertheless, the further out from the event, the more likely there will be confounding factors even if we allow for time-specific time trends for Japanese brands.

18. Vivian Wu, "Don't Boycott Japanese Goods, Says Minister," *South China Morning Post*, April 23, 2005. Accessed via Lexis Nexis.

**19.** According to General Liu Yuan, Political Commissar of the PLA's General Logistics Department: "China must avoid being drawn into an 'inadvertent' war...The United States and Japan are afraid of us catching up and will use all means to check China's development, but we absolutely must not take their bait." *Global Times*, February 4, 2013 (Chinese), http://opinion.huanqiu.com/opinion\_world/2013-02/3614115.html.

**20.** "China and Japan, in Sign of a Thaw, Agree to Disagree on a Disputed Island Group," *New York Times*, November 7, 2014.

21. Remer 1933, 251.

22. "Ukraine: App Helps People Boycott Russian Goods," BBC, April 2, 2014, accessed at www.bbc.com/ news/blogs-news-from-elsewhere-26853689.

**23.** "Pakistan vow to boycott Indian products," September 25, 2018, https://timesofislamabad.com/25-Sep-2018/pakistan-vow-to-boycott-indian-products.

24. "Boycott of Chinese Goods: How It Won't Help India But Can Harm China," https://economictimes. indiatimes.com/news/politics-and-nation/boycott-of-chinese-goods-how-it-wont-help-india-but-can-harm-china/articleshow/59541915.cms. **25.** Sean Loughlin, "House Cafeterias Change Names for 'French' Fries and 'French' Toast," March 12, 2003, accessed at www.cnn.com/2003/ALLPOLITICS/03/11/sprj.irq.fries/.

**26.** Natasha Bertrand, "Russia is Already Exacting Its Revenge on Turkey for Downing a Russian Warplane," *Business Insider*, November 26, 2015, www.businessinsider.com/russia-turkey-downed-jet-2015-11.

27. "Erdoğan Says Turkey Will Boycott US Electronic Products," *The Guardian*, August 14, 2018, www. theguardian.com/world/2018/aug/14/erdogan-turkey-boycott-us-lira-trump-pastor-brunson.

28. "China Wields Power with Boycott Diplomacy," www.ft.com/content/c7a2f668-2f4b-11e7-9555-23ef563ecf9a. See also Li and Liu 2019.

#### References

- Anderton, Charles H., and John R. Carter. 2001. "The Impact of War on Trade: An Interrupted Times-Series Study." *Journal of Peace Research* 38 (4): 445–457.
- Angrist, Joshua, and Jörn-Steffen Pischke. 2009. *Most Harmless Econometrics*. Princton: Princeton University Press.
- Ashenfelter, Orley, Stephen Ciccarella, and Howard J. Shatz. 2007. "French Wine and the U.S. Boycott of 2003: Does Politics Really Affect Commerce?" *Journal of Wine Economics* 2 (1): 55–74.
- Barbieri, Katherine, and Jack S. Levy. 1999. "Sleeping with the Enemy: The Impact of War on Trade." *Journal of Peace Research* **36** (4): 463–479.
- Barwick, Panle, Shengmao Cao, and Shanjun Li. 2017. "Local Protectionism, Market Structure, and Social Welfare: China's Automobile Market," working paper.
- Barwick, Panle, Shengmao Cao, and Shanjun Li. 2021. "Local Protectionism, Market Structure, and Social Welfare: China's Automobile Market." American Economic Journal: Economic Policy, 13 (4): 112–151.
- Bourdieu, Pierre. 1984. *Distinction: A Social Critique of the Judgement of Taste*. Cambridge, MA: Harvard University Press.
- Brown, P., E. Bulte, and X. Zhang. 2011. "Positional Spending and Status Seeking in Rural China." *Journal of Development Economics* 96: 139–149.
- Cairns, Christopher, and Allen Carlson. 2016. "Real-World Islands in a Social Media Sea: Nationalism and Censorship on Weibo during the 2012 Diaoyu/Senkaku Crisis." *The China Quarterly* **225**: 23–49.
- Charles, K. K., E. Hurst, and N. Roussanov. 2009. "Conspicuous Consumption and Race." *The Quarterly Journal of Economics* **124** (2): 425–467.
- Che, Yi, Julan Du, Yi Lu, and Zhigang Tao. 2015. "Once an Enemy, Forever an Enemy? The Long-Run Impact of the Japanese Invasion of China from 1937 to 1945 on Trade and Investment." *Journal of International Economics* **96** (1): 182–98.
- Chen, Xi, and Xiaobo Zhang. 2017. "Costly Posturing: Ceremonies and Early Child Development in China." IZA Discussion Paper No. 10662, April, 10, https://papers.ssrn.com/sol3/papers.cfm?abstract\_id=2949098.
- Chen, Zhao, Julan Du, and Hongli Yang. 2020. "Japanese-Brand Auto Sales in China under the Shadow of Oppositional Sentiments." *Pacific Economic Review* **25** (2): 272–305.
- Copeland, Dale C. 1996. "Economic Interdependence and War: A Theory of Trade Expectations." International Security 20 (4): 5-41.
- -----. 2015. Economic Interdependence and War. Princeton: Princeton University Press.
- Davis, Christina L., Andreas Fuchs, and Kristina Johnson. 2019. "State Control and the Effects of Foreign Relations on Bilateral Trade." *Journal of Conflict Resolution* 63 (2): 405–438.
- Davis, Christina L., and Sophie Meunier. 2011. "Business as Usual? Economic Responses to Political Tensions." *American Journal of Political Science* 55 (3): 628–646.
- Farrell, Henry, and Abraham L. Newman. 2019. "Weaponized Interdependence: How Global Economic Networks Shape State Coercion." *International Security* **44** (1): 42–79.
- Flores-Macías, Gustavo A., and Sarah E. Kreps. 2013. "The Foreign Policy Consequences of Trade: China's Commercial Relations with Africa and Latin America, 1992–2006." *The Journal of Politics* 75 (2): 357– 371.
- Foley, Kevin, Jeremy Wallace, and Jessica Chen Weiss. 2018. "The Political and Economic Consequences of Nationalist Protest in China: Repercussions of the 2012 Anti-Japanese Demonstrations." *China Quarterly* 236: 1131–1153.

- Fouka, Vasiliki, and Hans-Joachim Voth. 2013. *Reprisals Remembered: German-Greek Conflict and Car Sales during the Euro Crisis*. CEPR Press Discussion Paper No. 9704, https://cepr.org/publications/dp9704.
- Friedman, Monroe. 1999. Consumer Boycotts: Effecting Change Through the Marketplace and the Media. New York: Routledge.
- Fuchs, Andreas, and Nils-Hendrik Klann. 2013. "Paying a Visit. The Dalai Lama Effect on International Trade." *Journal of International Economics* **91** (1): 164–177.
- Gartzke, E., Q. Li, and C. Boehmer. 2001. "Investing in the Peace: Economic Interdependence and International Conflict." *International Organization* 55 (2): 391–438.
- Glick, Reuven and Alan M. Taylor. 2010. "Collateral Damage: Trade Disruption and the Economic Impact of War." *The Review of Economics and Statistics* **92** (1): 102–127.
- Goffman, E. 1963. Stigma: Notes on a Spoiled Identity. New York: Simon & Schuster.
- Heffetz, Ori. 2011. "A Test of Conspicuous Consumption: Visibility and Income Elasticities." *Review of Economics and Statistics* **93** (4): 1101–1117.
- Heilmann, Kilian. Forthcoming. "The Effectiveness of International Trade Boycotts. Journal of International Economics, forthcoming.
- Hirschman, Albert O. 1980. National Power and the Structure of Foreign Trade. Berkeley: University of California Press.
- John, Andrew, and Jill Klein. 2003. "The Boycott Puzzle: Consumer Motivations for Purchase Sacrifice." Management Science 49 (9): 1196–1209.
- Johnson, Ian, and Thom Shanker. 2012. "Beijing Mixes Messages Over Anti-Japan Protests." *The New York Times*, September 16, www.nytimes.com/2012/09/17/world/asia/anti-japanese-protests-over-disputed-islands-continue-in-china.html.
- Jones, E. E. 1984. Social Stigma: The Psychology of Marked Relationships. New York: WH Freeman.
- Kahn, Matthew. 2007. "Do Greens Drive Hummers or Hybrids? Environmental Ideology as a Determinant of Consumer Choice." *Journal of Environmental Economics and Management* 54 (2): 129–145.
- Kastner, Scott L. 2016. "Buying Influence? Assessing the Political Effects of China's International Trade." Journal of Conflict Resolution 60 (6): 980–1007.
- Keshk, Omar M. G., Brian M. Pollins, and Rafael Reuveny. 2004. "Trade Still Follows the Flag: The Primacy of Politics in a Simultaneous Model of Interdependence and Armed Conflict." *The Journal of Politics* 66 (4): 1155–1179.
- Kim, Hyung Min, and David L. Rousseau. 2005. "The Classical Liberals Were Half Right (or Half Wrong): New Tests of the 'Liberal Peace', 1960–88." *Journal of Peace Research* 42 (5): 523–543.
- Kim, Sung Eun. 2018. "Media Bias against Foreign Firms as a Veiled Trade Barrier: Evidence from Chinese Newspapers." American Political Science Review 112 (4): 954–970.
- Klein, Jill Gabrielle, Craig Smith, and Andrew John. 2004. "Why We Boycott: Consumer Motivations for Boycott Participation." *Journal of Marketing* 68 (3): 92–109.
- Klein, Jill Gabrielle, Richard Ettenson, and Marlene D. Morris. 1998. "The Animosity Model of Foreign Product Purchase: An Empirical Test in the People's Republic of China." *Journal of Marketing* 62 (1): 89–100.
- Li, Xiaojun, and Adam Liu. 2019. "Business as Usual? Economic Responses to Political Tensions between China and Japan." *International Relations of the Asia-Pacific* **19** (2): 213–236.
- Long, Andrew G. 2008. "Bilateral Trade in the Shadow of Armed Conflict." *International Studies Quarterly* **52** (1): 81–101.
- Luo, Zijun, and Yonghong Zhou. 2019. "Decomposing the Effects of Consumer Boycotts: Evidence from the Anti-Japanese Demonstration in China." *Empirical Economics* **58** (6): 2615–2634.
- Mansfield, Edward D., and Diana C. Mutz. 2009. "Support for Free Trade: Self-Interest, Sociotropic Politics, And Out-Group Anxiety." *International Organization* 63 (3): 425–457.
- Mansfield, Edward D., and Jon C. Pevehouse. 2000. "Trade Blocs, Trade Flows, and International Conflict." International Organization. Cambridge University Press 54 (4): 775–808.
- Michaels, Guy, and Xiaojia Zhi. 2010. "Freedom Fries." *American Economic Journal: Applied Economics* **2** (3): 256–281.
- Morrow, James D. 1999. "How Could Trade Affect Conflict?" Journal of Peace Research 36 (4): 481-489.

Morrow, James D., Randolph M. Siverson, and Tressa E. Tabares. 1998. "The Political Determinants of International Trade: The Major Powers, 1907–90." The American Political Science Review 92 (3): 649–661.

- Oh, Seung-Youn. 2013. "Fragmented Liberalization in the Chinese Automotive Industry: The Political Logic behind Beijing Hyundai's Success in the Chinese Market." The China Quarterly 216: 920–945.
- Oneal, John R., Frances H. Oneal, Zeev Maoz, and Bruce Russett. 1996. "The Liberal Peace: Interdependence, Democracy, and International Conflict, 1950–85." *Journal of Peace Research* 33 (1): 11–28.

Oneal, John R., and Bruce M. Russett. 1997. "The Classical Liberals Were Right: Democracy, Interdependence, and Conflict, 1950–1985." *International Studies Quarterly* **41** (2): 267–293.

Pandya, Sonal S., and Rajkumar Venkatesan. 2016. "French Roast: Consumer Response to International Conflict – Evidence from Supermarket Scanner Data." *Review of Economics and Statistics* 98 (1): 42–56.

- Pevehouse, Jon C. 2004. "Interdependence Theory and the Measurement of International Conflict." *The Journal of Politics* **66** (1): 247–266.
- Polachek, Solomon W. 1980. "Conflict and Trade." Journal of Conflict Resolution 24 (1): 55-78.

Pollins, Brian M. 1989a. "Conflict, Cooperation, and Commerce: The Effect of International Political Interactions on Bilateral Trade Flows." *American Journal of Political Science* **33** (3): 737–761.

- -----. 1989b. "Does Trade Still Follow the Flag?" American Political Science Review 83 (2): 465-480.
- Remer, Charles F. 1933. A Study of Chinese Boycotts with Special Reference to Their Economic Effectiveness. Baltimore: Johns Hopkins.
- Sen, Sankar, Zeynep Gürhan-Canli, and Vicki Morwitz. 2001. "Withholding Consumption: A Social Dilemma Perspective on Consumer Boycotts." *Journal of Consumer Research* 28 (3): 399–417.
- Shimp, Terence A., and Subhash Sharma. 1987. "Consumer Ethnocentrism: Construction and Validation of the CETSCALE." *Journal of Marketing Research* 24 (3): 280–289.
- Sun, Qi, Fang Wu, Shanjun Li, and Rajdeep Grewal. 2018. "Boycott and Demand Spillovers Related to Country-of-Origin: The Automobile Market in China." https://ssrn.com/abstract=3142667.
- Veblen, Thorstein. 1965. The Theory of the Leisure Class. 1899. New York: A.M. Kelley, Bookseller.
- Vekasi, Kristin. 2017. "Transforming Geopolitical Risk: Public Diplomacy of Multinational Firms for Foreign Audiences." *The Chinese Journal of International Politics* **10** (1): 95–129.
- Verlegh, Peeter W. J., and Jan-Benedict E. M. Steenkamp. 1999. "A Review and Meta-Analysis of Country-of-Origin Research." Journal of Economic Psychology 20 (5): 521–546.
- Wallace, Jeremy L., and Jessica Chen Weiss. 2015. "The Political Geography of Nationalist Protest in China: Cities and the 2012 Anti-Japanese Protests." *The China Quarterly* **222**: 403–429.
- Waltz, Kenneth Neal. 1979. Theory of International Politics. 1st ed. New York: McGraw-Hill.
- Weiss, Jessica. 2014. Powerful Patriots: Nationalist Protest in China's Foreign Relations. New York: Oxford University Press.
- Weiss, Jessica Chen. 2013. "Authoritarian Signaling, Mass Audiences, and Nationalist Protest in China." International Organization 67 (1): 1–35.

Cite this article: Weiss JC, Barwick PJ, Li S, Wallace JL (2023). Commercial Casualties: Political Boycotts and International Disputes. *Journal of East Asian Studies* 23, 387–410. https://doi.org/10.1017/jea.2023.19