Epidemiology and Psychiatric Sciences

cambridge.org/eps

Original Article

Department in which the research was

done: Australian Centre for Health Services Innovation, Institute of Health and Biomedical Innovation, School of Population Health and Social Work, Queensland University of Technology, 60 Musk Avenue Kelvin Grove, QLD 4059 Australia

Cite this article: Jadambaa A, Thomas HJ, Scott JG, Graves N, Brain D, Pacella R (2020). The contribution of bullying victimisation to the burden of anxiety and depressive disorders in Australia. *Epidemiology and Psychiatric Sciences* **29**, e54, 1–23. https://doi.org/10.1017/ S2045796019000489

Received: 1 May 2019 Revised: 10 July 2019 Accepted: 3 August 2019

Key words:

Behaviour problems; health outcomes; mental health; risk factors

Author for correspondence:

Amarzaya Jadambaa, E-mail: amarzaya. jadambaa@hdr.qut.edu.au; amarzayaj@gmail.com

© The Author(s) 2019. This is an Open Access article, distributed under the terms of the Creative Commons Attribution licence (http:// creativecommons.org/licenses/by/4.0/), which permits unrestricted re-use, distribution, and reproduction in any medium, provided the original work is properly cited.



The contribution of bullying victimisation to the burden of anxiety and depressive disorders in Australia

Amarzaya Jadambaa^{1,2} (), Hannah J. Thomas^{3,4,5} (), James G. Scott^{3,4,5,6} (), Nicholas Graves^{1,2}, David Brain^{1,2} () and Rosana Pacella^{1,2,7} ()

¹Australian Centre for Health Services Innovation, Institute of Health and Biomedical Innovation, Queensland University of Technology Kelvin Grove, Brisbane, QLD 4059, Australia; ²School of Public Health and Social Work, Queensland University of Technology Kelvin Grove, Brisbane, QLD 4059, Australia; ³Queensland Centre for Mental Health Research, The Park Centre for Mental Health, Wacol, QLD 4076, Australia; ⁴Faculty of Medicine, Centre for Clinical Research, The University of Queensland, Herston, QLD 4029, Australia; ⁵Faculty of Medicine, School of Public Health, The University of Queensland, Herston, QLD 4006, Australia; ⁶Metro North Mental Health, Royal Brisbane and Women's Hospital, Herston, QLD 4029, Australia and ⁷Research Office, University of Chichester, West Sussex, UK

Abstract

Aim. There is now a strong body of literature showing that bullying victimisation during childhood and adolescence precedes the later development of anxiety and depressive disorders. This study aimed to quantify the burden of anxiety and depressive disorders attributable to experiences of bullying victimisation for the Australian population.

Methods. This study updated a previous systematic review summarising the longitudinal association between bullying victimisation and anxiety and depressive disorders. Estimates from eligible studies published from inception until 18 August 2018 were included and meta-analyses were based on quality-effects models. Pooled relative risks were combined with a contemporary prevalence estimate for bullying victimisation for Australia in order to calculate population attributable fractions (PAFs) for the two mental disorder outcomes. PAFs were then applied to estimates of the burden of anxiety and depressive disorders in Australia expressed as disability-adjusted life years (DALYs).

Results. The findings from this study suggest 7.8% of the burden of anxiety disorders and 10.8% of the burden of depressive disorders are attributable to bullying victimisation in Australia. An estimated 30 656 DALYs or 0.52% (95% uncertainty interval 0.33–0.72%) of all DALYs in both sexes and all ages in Australia were attributable to experiences of bullying victimisation in childhood or adolescence.

Conclusion. There is convincing evidence to demonstrate a causal relationship between bullying victimisation and mental disorders. This study showed that bullying victimisation contributes a significant proportion of the burden of anxiety and depressive disorders. The investment and implementation of evidence-based intervention programmes that reduce bullying victimisation in schools could reduce the burden of disease arising from common mental disorders and improve the health of Australians.

Introduction

Bullying during childhood and adolescence is a significant public health issue in Australia. Contemporary prevalence estimates indicate that approximately 15% of children and adolescents (at least one in seven) have experienced bullying victimisation within the previous 12 months (Thomas et al., 2017; Jadambaa et al., 2019). Bullying by definition is a negative action on the part of one or more individuals that includes three components: intention to harm, repetition and a power imbalance between a victim and the perpetrator(s) (Olweus, 1993; Olweus, 2013). There is now a strong body of evidence that suggests experiences of bullying victimisation (being bullied) precedes the later development of mental illness (Moore et al., 2014; Moore et al., 2017). The negative consequences of bullying victimisation are not limited to childhood and adolescence and can persist into adulthood. Victims have been consistently found to be at an increased risk of internalising problems, in particular diagnoses of later anxiety and depressive disorders in adulthood (Hemphill et al., 2011; Copeland et al., 2013; Stapinski et al., 2014; Takizawa et al., 2014). Not only is bullying victimisation associated with an increased risk of these common mental disorders, but it also results in substantial costs for individuals, their families and society at large (Wolke and Lereya, 2015; Moore et al., 2015b).

Researchers have undertaken systematic reviews and meta-analyses examining the association between bullying victimisation and a range of health outcomes. Ttofi et al. (2011)

Table 1. Results of meta-analysis of the prevalence of bullying victimisation in childhood and adolescence in Australia (Jadambaa et al., 2019)

Type of Involvement	Recall period	Data points	Pooled prevalence %	95%CI	/ ² (%)	Cochran's Q	Test for heterogeneity (<i>p</i> -value)
Bullying victimisation exposure ^{a,b}	12 months	35	15.17	9.17-22.30	99.65	9804.70	<0.001

^aWhere studies reported victimisation only and victim-perpetration estimates, they were combined to give an overall victimisation rate that would be comparable to studies that did not specify the victim-perpetration grouping.

^bWhere studies reported traditional bullying, cyber bullying, traditional and cyber bullying (included both estimates), and not specified whether cyber or traditional bullying, they were combined to give an overall estimate.

conducted the first systematic review and meta-analysis of longitudinal studies and concluded that children who were bullied at school were twice as likely to develop depression compared to those who had not experienced bullying. This study focused on the later development of depression only. Another systematic review and meta-analysis (studies from inception until February 2015) identified mental disorders and substance use as the main consequences of bullying victimisation (Moore *et al.*, 2017). This analysis summarised the cross-sectional as well as longitudinal evidence separately in order to examine the dimension of time. The review concluded there was convincing evidence for a causal relationship between bullying victimisation and anxiety and depressive disorders in particular.

According to the most recent national survey, approximately one in five Australians aged 16–85 years meet the criteria for a mental disorder in the previous 12 months, which is the equivalent of 3.2 million Australians (Slade *et al.*, 2009). Overall, anxiety and depressive disorders (14.7 and 6.2%, respectively) were among the most commonly diagnosed (Slade *et al.*, 2009). The most recent Global Burden of Disease Study (GBD 2017) estimated that mental disorders ranked sixth in terms of overall disability-adjusted life years (DALYs) globally, and ranked fourth in Australia. Within the mental disorders group, depressive disorders (major depressive disorder and dysthymia) followed by anxiety disorders accounted for the most DALYs in Australia (Kyu *et al.*, 2018).

In GBD 2017, the burden of disease attributable to bullying victimisation was assessed for the first time. Overall, 0.16% of total DALYs for all disease causes for both sexes and all ages in Australia were attributable to bullying victimisation (Stanaway et al., 2018). When the estimates were further disaggregated by age group and disease cause, 12.2% of total DALYs for anxiety disorders, and 9.7% of total DALYs for depressive disorders were attributable to bullying victimisation for both sexes within the age group 10-24 years in Australia (Stanaway et al., 2018). The methodology used in global studies is often not well described limiting reproducibility (AbouZahr et al., 2017). As a result, there is a need for a local study to provide understanding of the Australian context to inform policy decisions. The current study sought to better understand how bullying victimisation among Australians influences the burden of the most common mental disorders, anxiety and depression. This study can support priority-setting and resource allocation decisions in the local context. The estimates from this study are the first comparison with those reported in GBD 2017.

The first aim of this study was to summarise the longitudinal evidence of an association between bullying victimisation and the later development of anxiety and depressive disorders. The second aim of this study was to estimate the burden of anxiety and depressive disorders attributable to child and adolescent bullying victimisation in Australia, based on the 12-month point prevalence estimated in a previous systematic review and meta-analytic study (Jadambaa *et al.*, 2019).

Methods

Exposure to bullying victimisation was treated as a risk factor for anxiety and depressive disorders, using counterfactual estimation and comparative risk assessment methods (Stanaway *et al.*, 2018). This involved comparing the current local health status with the theoretical minimum risk exposure level assumed to be zero exposure to bullying victimisation. Population attributable fractions (PAFs) were determined by the prevalence of exposure to bullying victimisation in the Australian population and the relative risks (RRs) of disease occurrence given exposure. This methodology has been used to estimate the burden of a related form of interpersonal violence, exposure to child maltreatment (Moore *et al.*, 2015*a*).

Types of bullying victimisation

Traditional bullying typically occurs face-to-face, and cyber bullying occurs in an online environment (Smith *et al.*, 2008). Exposure to bullying victimisation was included in this study where individuals are exposed to bullying in childhood and adolescence as victims only (*being bullied* – bullying victimisation) or as victim-perpetrators (*both being bullied and bullying others* – bullying victim-perpetration). Experiences of perpetrators (bullying others – bullying perpetration) were excluded.

Prevalence of exposure

Prevalence estimates from another systematic review and meta-analysis were used (Jadambaa *et al.*, 2019). This study estimated the 12-month prevalence of self-reported bullying victimisation experienced among Australian children and adolescents at 15.17%. This estimate included prevalence data for traditional as well as cyber forms of bullying victimisation (Table 1).

Mental disorders

In this study, mental disorders were classified according to the categories specified by the Diagnostic and Statistical Manual of Mental Disorders (DSM-IV-TR) (APA, 2000) and the International Classification of Diseases 10 (WHO, 1992), which align with the diagnostic tools reported in published cohort studies. *Anxiety disorders* included generalised anxiety disorder, agoraphobia and panic disorder, and social phobia, specific phobia and anxiety disorders not otherwise specified. *Depressive disorders included major depressive disorder and dysthymia.*

Relative risk estimates

Search strategy

This study updated a previous systematic review and meta-analysis (Moore et al., 2017) which reported studies identified from inception to January 2015. The processing and reporting of results are based on the recommendations from the Preferred Reporting Items for Systematic Reviews and Meta-Analyses (PRISMA) (Moher et al., 2010). The complete PRISMA checklist is presented in Appendix 1. The systematic search identified cohort studies that examined the association between bullying victimisation during childhood/adolescence and the later development of anxiety and depressive disorders. A review protocol was developed with search methods and inclusion/exclusion criteria specified in advance (Appendix 2). Four electronic databases (PubMed, EMBASE, ERIC and PsycINFO) were searched between 1 January 2015 and 18 August 2018 using the terms: 'child*', adolescen*, 'bull*', 'victim*', 'harass*', 'outcome', 'anxiety', 'depress*', 'longitudinal', 'cohort', 'Jan 2015-Aug 2018'. In addition, reference lists of included studies were screened for any other relevant study and authors were contacted to obtain more detailed information, as needed. Articles in languages other than English were translated if they were deemed relevant.

Inclusion and exclusion criteria

This systematic review included studies meeting the following inclusion criteria: (1) published in a peer-reviewed journal, (2) examined an association between exposure to bullying victimisation as a child or adolescent and later development of anxiety and depressive disorders, and (3) the study was longitudinal and population-based. Some studies reported associations for victimisation as well as victim-perpetration; in these cases, both estimates were included. Where available, the unadjusted and adjusted odds ratios (ORs) for bullying victimisation including victim-perpetration for anxiety and depressive disorders were extracted separately. Included studies reported effect sizes and 95% confidence intervals (CIs) comparing those exposed and not exposed. Alternatively, included studies provided the information from which effect sizes and CIs could be calculated. In the few instances where the same sample was reported across different publications, the most informative article was selected: for example, studies reporting sex- or age-specific prevalence estimates were selected over those providing combined estimates. All longitudinal cohort studies previously included by Moore et al. (2017) were also assessed against inclusion and exclusion criteria.

Data extraction and synthesis

The full text of papers that met inclusion criteria was retrieved and examined. The first author (AJ) independently assessed the articles for eligibility and any uncertainties were resolved through discussion with HT and RP. The following details were extracted for each study: study design, country, sample size, gender, follow-up period, assessment of bullying victimisation and health outcomes (Appendix 3).

There was a significant variation across studies in terms of model adjustments, which meant it was necessary to further explore the effects of adjustment over a series of sub-group analyses. Some studies controlled for demographics only (e.g. gender and age), environmental and/or family factors only (e.g. having a friend and parental social class) or outcomes at baseline only (e.g. anxiety or depression), whereas others controlled for a combination of variables. Also, a few studies reported unadjusted effect sizes. In order to account for different adjustment methods, the extracted data points were grouped so they were analysed in three sub-group analyses: (i) unadjusted, (ii) adjusted for demographic, family and/or environmental factors and (iii) adjusted for mental health outcomes at baseline in addition to demographic, family and/or environmental factors (Table A2, Appendix 3). Similarly, separate subgroup analyses were conducted for victimisation only and victimisation including victim-perpetration.

Quality assessment

Quality of studies was assessed using an adapted version of the Newcastle–Ottawa Scale for cohort studies (Wells *et al.*, 2000). This tool has been used in a previous systematic review and meta-analysis and described in more detail in Appendix 2 (Norman *et al.*, 2012). The quality assessment for each study is presented in Appendix 3. The total quality score for each study was the sum of the scores for individual assessment items. This was converted to a proportional quality score (the total quality score divided by 11, which was the maximum score possible) for use in a tool for meta-analysis in Microsoft Excel namely Meta-XL version 5.3.

Statistical analyses

Relative risk estimates and meta-analyses. Weighted summary measures were computed using MetaXL version 5.3, a plugin package for Microsoft Excel (Barendregt et al., 2013). RRs were chosen as the principal summary measure. If ORs were not reported in included studies, ORs and their 95% CIs were calculated based on provided exposed/non-exposed case numbers and exposed/non-exposed non-case numbers using a cohort study OR calculator in STATA 15.0 (StataCorp, 2017). All ORs were then converted to RR estimates using an imputation method which reconstructs fourfold tables and event frequency values from published and estimated ORs and their 95% CIs, given the sample sizes (Di Pietrantonj, 2006). The meta-analyses were then carried out using reconstructed RR estimates. In some cases, it was necessary to use reported ORs as an approximation of RR when there was insufficient information to do the OR-to-RR conversion (Davies et al., 1998). Specifically, four studies did not report the prevalence of depressive/anxiety disorders in the non-exposed group, and in these instances, the OR = RR assumption was made. Models were later tested with and without these four studies included to ensure there were no significant differences in the RR estimates.

A quality effects meta-analytic model was used to pool the RR estimates. This is a modified version of the fixed-effects inverse variance method that allows giving greater weight to studies of high quality and lower weight to studies of lesser quality by using the quality scores assigned to each study (Doi and Thalib, 2008; Doi *et al.*, 2011). Heterogeneity was quantitatively assessed using the Cochran's Q and I^2 statistics to evaluate whether the pooled studies represent a homogeneous distribution of effect sizes. Evidence of publication bias was investigated by means of funnel plots using the standard error on the *y*-axis.

Calculation of PAFs and attributable burden. The estimated pooled RRs calculated for anxiety and depressive disorders which were adjusted for key cofounders including the presence of mental disorders at baseline were paired with the prevalence estimate for bullying victimisation (Jadambaa et al., 2019) to

Adjustment status		Data points	Pooled RR	95% Cl Lower bound	95% Cl Upper bound	1 ² (%)	Cochran's Q	Test for heterogeneity (p-value)
Unadjusted	Pooled RR victimisation only	15	1.83	1.41	2.38	67.96	43.70	<0.001
	Pooled RR victimisation including victim-perpetration ^b	17	1.90	1.47	2.46	74.62	63.04	<0.001
	Pooled RR including OR = RR assumption/ victimisation including victim-perpetration ^b	19	1.88	1.47	2.41	72.40	65.21	<0.001
Adjusted for demographic, family	Pooled RR victimisation only	4	1.98	1.70	2.31	5.78	3.18	<0.001
and other environmental factors ^c	Pooled RR victimisation including victim-perpetration ^b	5	1.98	1.71	2.30	0	3.18	<0.001
	Pooled RR including OR = RR assumption/ victimisation including victim-perpetration ^b	7	1.89	1.67	2.13	0	5.39	<0.001
Adjusted for anxiety at baseline in	Pooled RR victimisation only	12	1.55	1.29	1.87	59.90	26.12	<0.001
addition to demographic, family and/or environmental	Pooled RR victimisation including victim-perpetration ^b	14	1.56 ^d	1.32	1.85	50.86	26.45	<0.001
factors	Pooled RR including OR = RR assumption/ victimisation including victim-perpetration ^b	20	1.52	1.35	1.72	34.06	28.81	<0.001

Table 2. Relative risk (RR) estimates for bullying victimisation and anxiety disorders from meta-analyses^a

^aOdds ratios (ORs) for bullying victimisation and anxiety disorders: ORs from original papers converted to RR estimates (Di Pietrantonj, 2006); included studies reported either traditional bullying only, cyberbullying only, traditional bullying and cyberbullying as a single estimate, or traditional bullying and cyberbullying as separate estimates (both estimates included); if studies reported two or more levels of frequency, higher level of frequency included; where studies reported anxiety disorders, general anxiety, social phobia, panic disorders, agoraphobia, anxiety disorder has been chosen as representative estimate of this study.

^bSome studies reported estimates for victimisation as well as victim-perpetration, both estimates were included.

^cWhere studies adjusted for demographic, environmental factors and family factors separately and/or some variables combined, best adjusted estimates were included.

^dPooled RR used for further analyses.

calculate PAFs using the following formula (Levin, 1953):

$$PAF = P(RR - 1)/P(RR - 1) + 1.$$

In this formula, 'P' is the prevalence of bullying victimisation and 'RR' is the relative risk of anxiety and depressive disorders from meta-analyses adjusted for demographic, environmental and family factors as well as anxiety and depression at baseline. PAFs were then applied to estimates of the burden of disease in Australia from GBD 2017 (Kyu *et al.*, 2018) for anxiety and depressive disorders, measured in DALYs [DALY = years of life lost due to premature death (YLL) + years lived with disability (YLD)].

Uncertainty analysis. Macro simulation-modelling techniques and MS EXCEL software were used to calculate uncertainty ranges around pooled point estimates. This interval reflects the main sources of sampling uncertainty in the calculations used (uncertainty in the prevalence of exposure and RRs).

Results

Systematic review, meta-analysis and relative risk estimates for bullying victimisation and health outcomes

A total of 402 articles were identified by the electronic database search, of which 143 were duplicates. Titles and abstracts for

259 unduplicated references were reviewed and a further 217 articles were excluded. Of the 64 studies assessed for eligibility, 22 longitudinal studies satisfied the pre-determined inclusion criteria [including 15 studies from the original published systematic review (Moore et al., 2017), and seven newly identified studies] (Fig. 1, Appendix 4). Length of follow-up time ranged from 6 months to 34 years. Studies were all conducted in high-income regions consisting of Europe (N = 12), North America (N = 7)and Australia (N = 3). Some studies examined the association between bullying victimisation and both depressive and anxiety disorders, while others examined the association between bullying victimisation and anxiety disorders only or depressive disorders only. Characteristics for all included studies are summarised in Appendix 3 (Table A1), along with the quality assessment procedure (Wells et al., 2000) and the total quality score for each study (Appendix 3, Table A2). Scores ranged from 4.5 to 10 out of 11. The test for heterogeneity was highly significant, with p < 0.001for all groups. Forest plots and funnel plots to visualise individual analyses as well as pooled estimates are presented in Appendix 4 (Figs 2, 3).

The results of the meta-analysis for RR estimates for bullying victimisation and anxiety disorders are presented in Table 2. Individuals experiencing bullying victimisation including victimperpetration in childhood and adolescence were found to have

Table 3. Relative risk (RR) estimates for bullying victimisation and depressive disorders from meta-analyses^a

Adjustment status		Data points	Pooled RR	95% CI Lower bound	95% CI Upper bound	1 ² (%)	Cochran's Q	Test for heterogeneity (<i>p</i> -value)
Unadjusted	Pooled RR victimisation only	18	1.78	1.53	2.09	77.44	75.36	<0.001
	Pooled RR victimisation including victim-perpetration ^b	20	1.85	1.55	2.19	80.68	98.38	<0.001
	Pooled RR including OR = RR assumption/ victimisation including victim-perpetration ^b	24	1.84	1.59	2.14	79.16	110.37	<0.001
Adjusted for demographic, family	Pooled RR victimisation only	10	1.89	1.54	2.33	58.26	21.56	<0.001
and environmental factors ^c	Pooled RR victimisation including victim-perpetration ^b	11	1.90	1.56	2.32	55.11	22.28	<0.001
	Pooled RR including OR = RR assumption/ victimisation including victim-perpetration ^b	20	1.72	1.38	2.15	75.16	76.51	<0.001
Adjusted for depression at	Pooled RR victimisation only	9	1.74	1.51	2.02	0	7.64	<0.001
baseline in addition to demographic, family and/or environmental	Pooled RR victimisation including victim-perpetration ^b	11	1.80 ^d	1.56	2.08	0	9.90	<0.001
factors	Pooled RR including OR = RR assumption/ victimisation including victim-perpetration ^b	23	1.73	1.46	2.05	70.62	74.88	<0.001

^aOdds ratios (ORs) for bullying victimisation and depressive disorders: ORs from original papers converted to RR estimates (Di Pietrantonj, 2006); included studies reported either traditional bullying only, cyberbullying only, traditional bullying and cyberbullying as a single estimate, or traditional bullying and cyberbullying as separate estimates (both estimates included); if studies reported two or more levels of frequency, higher level of frequency included.

^bSome studies reported estimates for victimisation as well as victim-perpetration, both estimates were included.

^cWhere studies adjusted for demographic, environmental factors and family factors separately and/or some variables combined, best adjusted estimates were included.

^dPooled RR used for further analyses.

twice the risk [RR = 1.98 (95% CI 1.71-2.30)] of later development of anxiety disorders compared to individuals not involved in bullying. When adjusting for baseline anxiety, the pooled RR was reduced to 1.56 (95% CI 1.32-1.85).

The results of the meta-analysis for RR estimates for bullying victimisation and depressive disorders are presented in Table 3. The pooled RR for depressive disorders for individuals who experienced bullying victimisation (including victim-perpetration) compared to those not involved in bullying was 1.90 (95% CI 1.56-2.32). Those exposed to bullying victimisation including victim-perpetrators had 1.9 times higher risk of later development of depressive disorders. The pooled RRs calculated based on ORs after adjusting for baseline depression was 1.80 (95% CI 1.56-2.08), indicating that those who had been bullied had 1.8 times higher risk of later development of depressive disorders. For both health outcomes, this study pooled RRs with and without OR = RR assumption and there were no significant differences in the RR estimates.

Population attributable fractions and attributable burden

For exposure to bullying victimisation, the calculated PAF for depressive disorders was 10.82% (95% uncertainty interval 5.71-16.05%) and for anxiety disorders was 7.83% (95%

uncertainty interval 3.51–12.73%) (Table 4). Overall, bullying victimisation during childhood and adolescence accounted for 0.52% of all DALYs (95% uncertainty interval 0.33–0.72%) for both sexes and all ages (Table 4) in Australia in 2017. For both sexes in the age group 10–24 years, 1.39% of all DALYS in Australia were attributable to bullying victimisation (95% uncertainty interval 0.87–1.90%).

Discussion

The current study assessed the burden of disease attributable to bullying victimisation during childhood and adolescence in Australia. The systematic review identified 22 longitudinal studies reporting an association between bullying victimisation in childhood and later development of anxiety and depressive disorders. Results showed that bullied children are at a significantly increased risk of later developing anxiety and depressive disorders compared with children not involved in bullying. This association remained statistically significant after controlling for demographic, family and other environmental factors, as well as baseline anxiety and/or depression. This result supports a causal relationship between bullying victimisation and the two outcome variables. Anxiety and depressive disorders have a high prevalence and are significant contributors to the burden of disease.

Table 4. Estimated burden attributable to bullying victimisation, Australia

DALYs by cause	PAF	DALYs for both sexes and all ages for Australia (GBD 2017)	DALYs attribu bullying victim Australia for b and all ages	isation in oth sexes	DALYs for both sexes and ages 10–24 years for Australia (GBD 2017)	DALYs attrib bullying vict in Australia sexes and a years (J	imisation for both ges 10–24
Anxiety disorders	7.83%	138 296	10 829)	30 877	241	8
95% Uncertainty interval	3.51% 12.73%						
Proportion of total DALYs			0.18%)		0.51	%
95% Uncertainty interval			0.08%	0.30%		0.23%	0.83%
Depressive disorders	10.82%	183 205	19 827	7	38 449	416	1
95% Uncertainty interval	5.71% 16.05%						
Proportion of total DALYs			0.34%)		0.88	%
95% Uncertainty interval			0.18%	0.50%		0.46%	1.30%
Anxiety + depressive disorders			30 656	5		657	8
95% Uncertainty interval			19 304 4	2 260		4129	9018
All causes		5 868 041			473 825		
Proportion of total DALYs			0.52%)		1.39	%
95% Uncertainty interval			0.33%	0.72%		0.87%	1.90%

PAF, population attributable fraction; DALYs, disability-adjusted life years.

GBD 2017 = source data for the number of DALYs for anxiety and depressive disorders (Kyu et al., 2018).

The current study estimated that 7.83% of anxiety disorders and 10.82% of depressive disorders are attributable to exposure to bullying victimisation during childhood and adolescence. It is important to understand not only the prevalence of mental disorders, but also the burden of illness that is attributable to their associated disability. This form of evidence informs the allocation of resources aimed at improving the health outcomes of people with mental disorders. Mental disorders are ranked fourth in Australia in terms of overall DALYs, and anxiety and depressive disorders are the most prevalent mental illnesses (Kyu et al., 2018). An estimated 30 656 DALYs (95% uncertainty interval 19304-42260) or 0.52% of DALYs for all causes in both sexes and all ages; and 6578 DALYs (95% uncertainty interval 4129-9018) or 1.39% of DALYs for all causes in both sexes in the age group 10-24 years in Australia were attributable to bullying victimisation during childhood and adolescence.

Recently, GBD 2017 comparative risk assessment added bullying victimisation as a risk factor for anxiety and depressive disorders (Stanaway *et al.*, 2018). The methodology used in GBD 2017 combined anxiety and depressive disorders data into a single estimate that pooled the RRs for both disorders together [RR = 1.79 (95% CI 1.63–1.98)]. Although a different type of meta-analytic method was used, this estimate is consistent with estimated RRs for those health outcomes in this study [anxiety disorders RR = 1.56 (95% CI 1.32–1.85) and depressive disorders RR = 1.80 (95% CI 1.56–2.08)]. Furthermore, the global study used adjusted prevalence estimates and reported results for specific age groups. The current study used the pooled prevalence of bullying victimisation and reports attributable DALYs across all age groups and for ages 10–24 years. The overall estimates of attributable DALYs due to bullying victimisation is higher (1.39%) for ages 10–24 years compared to other age groups – a result consistent with GBD 2017. Although these studies reported the burden attributable to bullying victimisation in different ways, they are broadly consistent in finding that bullying victimisation makes a significant contribution to DALYs.

It has been proposed that a reduction in the population prevalence of mental disorders in Australia and other high-income countries could be achieved through a systematic effort to prevent bullying victimisation (Scott *et al.*, 2014). A variety of effective intervention programmes have been implemented to address bullying in many countries. A systematic review and meta-analysis evaluating school-based anti-bullying programmes reported that interventions can reduce bullying victimisation by 15–16% and bullying perpetration by 19–20% (Gaffney *et al.*, 2018*b*). Programmes to specifically address cyberbullying have also been developed, and are reported to reduce cyberbullying victimisation by 14% and cyberbullying perpetration by 10–15% (Gaffney *et al.*, 2018*a*). Using results from this study, a reduction of between 10 and 20% in the prevalence of bullying victimisation among children and adolescents would result in the avoidance of 3000–5000 DALYs due to anxiety and depressive disorders in both sexes and all ages.

The current study illustrates the potential health benefits that could arise from the implementation of programmes to reduce bullying victimisation in Australia. To further support the case for implementation of bullying prevention, there is a need to quantify the costs related to anxiety and depressive disorders associated with bullying victimisation, as well as the value of lost productivity due to consequences of exposure to bullying victimisation during childhood and adolescence.

Strengths and limitations

There are several strengths of this study. The pooled findings from longitudinal cohort studies provide the opportunity to avoid recall bias of bullying victimisation. Also, the quality effects model allows quantifying studies not only according to sample size but also by study quality, giving greater weight to studies of high quality. Furthermore, this study controlled for pre-existing mental health problems by using pooled RRs adjusted for baseline mental health outcomes in order to quantify PAFs. Otherwise, the results would be an overestimate of the burden because the continuation of pre-existing psychopathology would not have been accounted for (Moore *et al.*, 2014). Finally, PAF estimates provide an opportunity to quantify the burden of mental disorders that could be avoided in future by reducing bullying victimisation prevalence through anti-bullying interventions.

The current study also had limitations. Due to the limited number of studies, the RR estimates for bullying victimisation and mental disorders were derived from research where the bullying victimisation was reported from different sources (selfreported, teacher and/or parent reported), while the prevalence estimate of bullying victimisation experience was from meta-analyses which were derived only from studies where bullying victimisation was self-reported. In addition, there was a large variance in the follow-up period of included longitudinal cohort studies. The influence of this variation has not been examined. For some included studies, both the exposure and the outcome occurred within the period of childhood and adolescence (i.e. 18 years or younger). In addition, there is a waning effect on outcomes with effect sizes that likely diminish over time (Stanaway et al., 2018). Hence, applying PAFs based on current prevalence in childhood and adolescence and a single RR value to the burden of anxiety and depressive disorders across all ages may overestimate the overall attributable burden. Finally, the focus of this study was on anxiety and depressive disorders only. But there are also other consequences of bullying victimisation including poor general health, non-suicidal self-injury and substance use, which were not included (Moore et al., 2017). However, the evidence-base for a causal relationship for many of these outcomes is limited and no firm conclusions have yet been made.

Conclusion

The quantification of the disease burden attributable to bullying victimisation demonstrates the significant morbidity caused by this exposure during childhood and adolescence. For this reason, the prevention of bullying victimisation should be a priority for public health policy and action. Health and education systems

need to respond by implementing evidence-based intervention programmes that reduce bullying in schools. The provision of a more preventive approach has the potential to reduce the burden of disease and improve the mental health of Australians.

Availability of Data and Materials. The datasets used and analysed during the systematic review and meta-analyses are available from the corresponding author on request.

Acknowledgements. The authors would like to acknowledge the support of the Australian Centre for Health Service Innovation (AusHSI) team members, Nicole White and Xing Lee, who provided advice on statistical analyses.

Financial support. This research is part of Amarzaya Jadambaa's PhD project which is funded by the Queensland University of Technology Postgraduate Research Award. JGS is supported by a National Health and Medical Research Council Practitioner Fellowship Grant APP1105807. JGS and HJT are employed by the Queensland Centre for Mental Health Research which receives its core funding from the Queensland Department of Health. The funder had no role in the design of the study and data collection, analysis and interpretation of results and in writing the manuscript or submitting for publication.

Conflict of interest. The author(s) declared no potential conflicts of interest with respect to the research, authorship and/or publication of this article.

Ethical standards. Not applicable.

References

- AbouZahr C, Boerma T and Hogan D (2017) Global estimates of country health indicators: useful, unnecessary, inevitable? *Global Health Action* 10, 1290370.
- **APA** (2000) Diagnostic and Statistical Manual of Mental Disorders (DSM-IV-TR). Washington, D.C.: American Psychiatric Association.
- Barendregt JJ, Doi SA, Lee YY, Norman RE and Vos T (2013) Meta-analysis of prevalence. *Journal of Epidemiology and Community Health* 67, 974–978.
- Bowes L, Joinson C, Wolke D and Lewis G (2015) Peer victimisation during adolescence and its impact on depression in early adulthood: prospective cohort study in the United Kingdom. *The British Medical Journal* **350**, h2469.
- **Copeland WE, Wolke D, Angold A and Costello EJ** (2013) Adult psychiatric outcomes of bullying and being bullied by peers in childhood and adolescence. *Journal of the American Medical Association: Psychiatry* **70**, 419–426.
- Davies HTO, Crombie IK and Tavakoli M (1998) When can odds ratios mislead? *British Medical Journal* **316**, 989–991.
- Di Pietrantonj C (2006) Four-fold table cell frequencies imputation in meta analysis. *Statistics in Medicine* 25, 2299–2322.
- Doi SA and Thalib L (2008) A quality-effects model for meta-analysis. *Epidemiology* 19, 94–100.
- Doi SA, Barendregt JJ and Mozurkewich EL (2011) Meta-analysis of heterogeneous clinical trials: an empirical example. *Contemporary Clinical Trials* 32, 288–298.
- Fahy AE, Stansfeld SA, Smuk M, Smith NR, Cummins S and Clark C (2016) Longitudinal associations between cyberbullying involvement and adolescent mental health. *Journal of Adolescent Health* **59**, 502–509.
- Farrington DP, Loeber R, Stallings R and Ttofi MM (2011) Bullying perpetration and victimization as predictors of delinquency and depression in the Pittsburgh Youth Study. *Journal of Aggression, Conflict and Peace Research* 3, 74–81.
- Fekkes M, Pijpers FI, Fredriks AM, Vogels T and Verloove-Vanhorick SP (2006) Do bullied children get ill, or do ill children get bullied? A prospective cohort study on the relationship between bullying and health-related symptoms. *Pediatrics* **117**, 1568–1574.
- Gaffney H, Farrington DP, Espelage DL and Ttofi MM (2018a). Are cyberbullying intervention and prevention programs effective? A systematic and meta-analytical review. *Aggression and Violent Behavior* **45**, 134–153.

- Gaffney H, Ttofi MM and Farrington DP (2018b). Evaluating the effectiveness of school-bullying prevention programs: an updated meta-analytical review. Aggression and Violent Behavior 45, 111–133.
- Geoffroy M-C, Boivin M, Arseneault L, Renaud J, Perret LC, Turecki G, Michel G, Salla J, Vitaro F and Brendgen M (2018) Childhood trajectories of peer victimization and prediction of mental health outcomes in midadolescence: a longitudinal population-based study. *Canadian Medical Association Journal* 190, E37–E43.
- Hemphill SA, Kotevski A, Herrenkohl TI, Bond L, Kim MJ, Toumbourou JW and Catalano RF (2011) Longitudinal consequences of adolescent bullying perpetration and victimisation: a study of students in Victoria, Australia. Criminal Behaviour and Mental Health 21, 107–116.
- Hemphill SA, Tollit M and Herrenkohl TI (2014) Protective factors against the impact of school bullying perpetration and victimization on young adult externalizing and internalizing problems. *Journal of School Violence* 13, 125–145.
- Hemphill SA, Kotevski A and Heerde JA (2015) Longitudinal associations between cyber-bullying perpetration and victimization and problem behavior and mental health problems in young Australians. *International Journal* of Public Health 60, 227–237.
- Jadambaa A, Thomas HJ, Scott JG, Graves N, Brain D and Pacella R (2019) Prevalence of traditional bullying and cyberbullying among children and adolescents in Australia: a systematic review and meta-analysis. Australian & New Zealand Journal of Psychiatry 53, 878–888.
- Kaltiala-Heino R, Fröjd S and Marttunen M (2010) Involvement in bullying and depression in a 2-year follow-up in middle adolescence. *European Child* & Adolescent Psychiatry 19, 45.
- Klomek AB, Sourander A, Kumpulainen K, Piha J, Tamminen T, Moilanen I, Almqvist F and Gould MS (2008) Childhood bullying as a risk for later depression and suicidal ideation among Finnish males. *Journal of Affective Disorders* 109, 47–55.
- Kyu HH, Abate D, Abate KH, Abay SM, Abbafati C, Abbasi N, Abbastabar H, Abd-Allah F, Abdela J and Abdelalim A (2018) Global, regional, and national disability-adjusted life-years (Dalys) for 359 diseases and injuries and healthy life expectancy (Hale) for 195 countries and territories, 1990–2017: a systematic analysis for the Global Burden of Disease Study 2017. The Lancet 392, 1859–1922.
- Lereya ST, Copeland WE, Costello EJ and Wolke D (2015) Adult mental health consequences of peer bullying and maltreatment in childhood: two cohorts in Two countries. *The Lancet Psychiatry* **2**, 524–531.
- Levin ML (1953) The occurrence of lung cancer in man. Acta Unio internationalis Contra Cancrum 9, 531–941.
- Moher D, Liberati A, Tetzlaff J, Altman DG and Group P (2010) Preferred reporting items for systematic reviews and meta-analyses: the Prisma statement. *International Journal of Surgery* 8, 336–341.
- Moore SE, Norman RE, Sly PD, Whitehouse AJ, Zubrick SR and Scott J (2014) Adolescent peer aggression and its association with mental health and substance use in an Australian cohort. *Journal of Adolescence* 37, 11–21.
- Moore SE, Scott JG, Ferrari AJ, Mills R, Dunne MP, Erskine HE, Devries KM, Degenhardt L, Vos T, Whiteford HA, McCarthy M and Norman RE (2015*a*). Burden attributable to child maltreatment in Australia. *Child Abuse Neglegt* **48**, 208–220.
- Moore SE, Scott JG, Thomas HJ, Sly PD, Whitehouse AJ, Zubrick SR and Norman RE (2015b). Impact of adolescent peer aggression on later educational and employment outcomes in an Australian cohort. *Journal of adolescence* 43, 39–49.
- Moore SE, Norman RE, Suetani S, Thomas HJ, Sly PD and Scott JG (2017) Consequences of bullying victimization in childhood and adolescence: a systematic review and meta-analysis. *World Journal of Psychiatry* 7, 60–76.
- Norman RE, Byambaa M, De R, Butchart A, Scott J and Vos T (2012) The long-term health consequences of child physical abuse, emotional abuse, and neglect: a systematic review and meta-analysis. *PLoS Medicine* 9, e1001349.
- **Olweus D** (1993) Bullying at School: What We Know and What We Can Do. Cambridge, MA: Blackwell.
- Olweus D (2013) School bullying: development and some important challenges. Annual Review of Clinical Psychology 9, 751–780.

- Patton GC, Olsson C, Bond L, Toumbourou JW, Carlin JB, Hemphill SA and Catalano RF (2008) Predicting female depression across puberty: a two-nation longitudinal study. *Journal of the American Academy of Child* & Adolescent Psychiatry 47, 1424–1432.
- Ranta K, Kaltiala-Heino R, Fröjd S and Marttunen M (2013) Peer victimization and social phobia: a follow-up study among adolescents. Social Psychiatry and Psychiatric Epidemiology 48, 533–544.
- Rothon C, Head J, Klineberg E and Stansfeld S (2011) Can social support protect bullied adolescents from adverse outcomes? A prospective study on the effects of bullying on the educational achievement and mental health of adolescents at secondary schools in East London. *Journal of Adolescence* 34, 579–588.
- Schoon I and Montgomery S (1997) The relationship between early life experiences and adult depression. Zeitschrift fur Psychosomatische Medizin und Psychoanalyse 43, 319–333.
- Scott JG, Moore SE, Sly PD and Norman RE (2014) Bullying in children and adolescents: a modifiable risk factor for mental illness. *Australian & New Zealand Journal of Psychiatry* 48, 209–212.
- Silberg JL, Copeland W, Linker J, Moore AA, Roberson-Nay R and York TP (2016) Psychiatric outcomes of bullying victimization: a study of discordant monozygotic twins. *Psychological Medicine* 46, 1875–1883.
- Slade J, Teesson W and Burgess P (2009) The Mental Health of Australians 2: Report on the 2007 National Survey of Mental Health and Wellbeing. Canberra, Australia: Department of Health and Ageing.
- Smith PK, Mahdavi J, Carvalho M, Fisher S, Russell S and Tippett N (2008) Cyberbullying: its nature and impact in secondary school pupils. *Journal of Child Psychology and Psychiatry* 49, 376–385.
- Sourander A, Jensen P, Rönning JA, Niemelä S, Helenius H, Sillanmäki L, Kumpulainen K, Piha J, Tamminen T and Moilanen I (2007) What is the early adulthood outcome of boys who bully or are bullied in childhood? The Finnish 'from a Boy to a Man' study. *Pediatrics* 120, 397–404.
- Sourander A, Gyllenberg D, Klomek AB, Sillanmäki L, Ilola A-M and Kumpulainen K (2016) Association of bullying behavior at 8 years of age and use of specialized services for psychiatric disorders by 29 years of age. Journal of the American Medical Association: Psychiatry 73, 159–165.
- Stanaway JD, Afshin A, Gakidou E, Lim SS, Abate D, Abate KH, Abbafati C, Abbasi N, Abbastabar H, Abd-Allah F, Abdela J, Abdelalim A, Abdollahpour I, Abdulkader RS, Abebe M, Abebe Z, Abera SF, Abil OZ, Abraha HN, Abrham AR, Abu-Raddad LJ, Abu-Rmeileh NM, Accrombessi MMK, Acharya D, Acharya P, Adamu AA, Adane AA, Adebayo OM, Adedoyin RA, Adekanmbi V, Ademi Z, Adetokunboh OO, Adib MG, Admasie A, Adsuar JC, Afanvi KA, Afarideh M, Agarwal G, Aggarwal A, Aghayan SA, Agrawal A, Agrawal S, Ahmadi A, Ahmadi M, Ahmadieh H, Ahmed MB, Aichour AN, Aichour I, Aichour MTE, Akbari ME, Akinyemiju T, Akseer N, Al-Aly Z, Al-Eyadhy A, Al-Mekhlafi HM, Alahdab F, Alam K, Alam S, Alam T, Alashi A, Alavian SM, Alene KA, Ali K, Ali SM, Alijanzadeh M, Alizadeh-Navaei R, Aljunid SM, Alkerwi A, Alla F, Alsharif U, Altirkawi K, Alvis-Guzman N, Amare AT, Ammar W, Anber NH, Anderson JA, Andrei CL, Androudi S, Animut MD, Anjomshoa M, Ansha MG, Antó JM, Antonio CAT, Anwari P, Appiah LT, Appiah SCY, Arabloo J, Aremu O, Ärnlöv J, Artaman A, Aryal KK, Asayesh H, Ataro Z, Ausloos M, Avokpaho EFGA, Awasthi A, Ayala Quintanilla BP, Ayer R, Ayuk TB, Azzopardi PS, Babazadeh A, Badali H, Badawi A, Balakrishnan K, Bali AG, Ball K, Ballew SH, Banach M, Banoub JAM, Barac A, Barker-Collo SL, Bärnighausen TW, Barrero LH, Basu S, Baune BT, Bazargan-Hejazi S, Bedi N, Beghi E, Behzadifar M, Behzadifar M, Béjot Y, Bekele BB, Bekru ET, Belay E, Belay YA, Bell ML, Bello AK, Bennett DA, Bensenor IM, Bergeron G, Berhane A, Bernabe E, Bernstein RS, Beuran M, Beyranvand T, Bhala N, Bhalla A, Bhattarai S, Bhutta ZA, Biadgo B, Bijani A, Bikbov B, Bilano V, Bililign N, Bin Sayeed MS, Bisanzio D, Biswas T, Bjørge T, Blacker BF, Bleyer A, Borschmann R, Bou-Orm IR, Boufous S, Bourne R, Brady OJ, Brauer M, Brazinova A, Breitborde NJK, Brenner H, Briko AN, Britton G, Brugha T, Buchbinder R, Burnett RT, Busse R, Butt ZA, Cahill LE, Cahuana-Hurtado L, Campos-Nonato IR, Cárdenas R, Carreras G, Carrero JJ, Carvalho F, Castañeda-Orjuela CA, Castillo Rivas J,

Castro F, Catalá-López F, Causey K, Cercy KM, Cerin E, Chaiah Y, Chang HY, Chang JC, Chang KL, Charlson FJ, Chattopadhyay A, Chattu VK, Chee ML, Cheng CY, Chew A, Chiang PPC, Chimed-Ochir O, Chin KL, Chitheer A, Choi JYJ, Chowdhury R, Christensen H, Christopher DJ, Chung SC, Cicuttini FM, Cirillo M, Cohen AJ, Collado-Mateo D, Cooper C, Cooper OR, Coresh J, Cornaby L, Cortesi PA, Cortinovis M, Costa M, Cousin E, Criqui MH, Cromwell EA, Cundiff DK, Daba AK, Dachew BA, Dadi AF, Damasceno AAM, Dandona L, Dandona R, Darby SC, Dargan PI, Daryani A, Das Gupta R, Das Neves J, Dasa TT, Dash AP, Davitoiu DV, Davletov K, De la Cruz-Góngora V, De La Hoz FP, De Leo D, De Neve JW, Degenhardt L, Deiparine S, Dellavalle RP, Demoz GT, Denova-Gutiérrez E, Deribe K, Dervenis N, Deshpande A, Des Jarlais DC, Dessie GA, Deveber GA, Dev S, Dharmaratne SD, Dhimal M, Dinberu MT, Ding EL, Diro HD, Djalalinia S, Do HP, Dokova K, Doku DT, Doyle KE, Driscoll TR, Dubey M, Dubljanin E, Duken EE, Duncan BB, Duraes AR, Ebert N, Ebrahimi H, Ebrahimpour S, Edvardsson D, Effiong A, Eggen AE, El Bcheraoui C, El-Khatib Z, Elyazar IR, Enayati A, Endries AY, Er B, Erskine HE, Eskandarieh S, Esteghamati A, Estep K, Fakhim H, Faramarzi M, Fareed M, Farid TA, Farinha CSES, Farioli A, Faro A, Farvid MS, Farzaei MH, Fatima B, Fay KA, Fazaeli AA, Feigin VL, Feigl AB, Fereshtehnejad SM, Fernandes E, Fernandes JC, Ferrara G, Ferrari AJ, Ferreira ML, Filip I, Finger JD, Fischer F, Foigt NA, Foreman KJ, Fukumoto T, Fullman N, Fürst T, Furtado JM, Futran ND, Gall S, Gallus S, Gamkrelidze A, Ganji M, Garcia-Basteiro AL, Gardner WM, Gebre AK, Gebremedhin AT, Gebremichael TG, Gelano TF, Geleijnse JM, Geramo YCD, Gething PW, Gezae KE, Ghadimi R, Ghadiri K, Ghasemi Falavarjani K, Ghasemi-Kasman M, Ghimire M, Ghosh R, Ghoshal AG, Giampaoli S, Gill PS, Gill TK, Gillum RF, Ginawi IA, Giussani G, Gnedovskaya EV, Godwin WW, Goli S, Gómez-Dantés H, Gona PN, Gopalani SV, Goulart AC, Grada A, Grams ME, Grosso G, Gugnani HC, Guo Y, Gupta R, Gupta R, Gupta T, Gutiérrez RA, Gutiérrez-Torres DS, Haagsma JA, Habtewold TD, Hachinski V, Hafezi-Nejad N, Hagos TB, Hailegiyorgis TT, Hailu GB, Haj-Mirzaian A, Haj-Mirzaian A, Hamadeh RR, Hamidi S, Handal AJ, Hankey GJ, Hao Y, Harb HL, Harikrishnan S, Haro JM, Hassankhani H, Hassen HY, Havmoeller R, Hawley CN, Hay SI, Hedayatizadeh-Omran A, Heibati B, Heidari B, Heidari M, Hendrie D, Henok A, Heredia-Pi I, Herteliu C, Heydarpour F, Heydarpour S, Hibstu DT, Higazi TB, Hilawe EH, Hoek HW, Hoffman HJ, Hole MK, Homaie Rad E, Hoogar P, Hosgood HD, Hosseini SM, Hosseinzadeh M, Hostiuc M, Hostiuc S, Hoy DG, Hsairi M, Hsiao T, Hu G, Hu H, Huang JJ, Hussen MA, Huynh CK, Iburg KM, Ikeda N, Ilesanmi OS, Iqbal U, Irvani SSN, Irvine CMS, Islam SMS, Islami F, Jackson MD, Jacobsen KH, Jahangiry L, Jahanmehr N, Jain SK, Jakovljevic M, James SL, Jassal SK, Javatilleke AU, Jeemon P, Jha RP, Jha V, Ji JS, Jonas JB, Jonnagaddala J, Jorjoran Shushtari Z, Joshi A, Jozwiak JJ, Jürisson M, Kabir Z, Kahsay A, Kalani R, Kanchan T, Kant S, Kar C, Karami M, Karami Matin B, Karch A, Karema C, Karimi N, Karimi SM, Kasaeian A, Kassa DH, Kassa GM, Kassa TD, Kassebaum NJ, Katikireddi SV, Kaul A, Kawakami N, Kazemi Z, Karyani AK, Kefale AT, Keivoro PN, Kemp GR, Kengne AP, Keren A, Kesavachandran CN, Khader YS, Khafaei B, Khafaie MA, Khajavi A, Khalid N, Khalil IA, Khan G, Khan MS, Khan MA, Khang YH, Khater MM, Khazaei M, Khazaie H, Khoja AT, Khosravi A, Khosravi MH, Kiadaliri AA, Kiirithio DN, Kim CI, Kim D, Kim YE, Kim YJ, Kimokoti RW, Kinfu Y, Kisa A, Kissimova-Skarbek K, Kivimäki M, Knibbs LD, Knudsen AKS, Kochhar S, Kokubo Y, Kolola T, Kopec JA, Kosen S, Koul PA, Koyanagi A, Kravchenko MA, Krishan K, Krohn KJ, Kromhout H, Kuate Defo B, Kucuk Bicer B, Kumar GA, Kumar M, Kuzin I, Kyu HH, Lachat C, Lad DP, Lad SD, Lafranconi A, Lalloo R, Lallukka T, Lami FH, Lang JJ, Lansingh VC, Larson SL, Latifi A, Lazarus JV, Lee PH, Leigh J, Leili M, Leshargie CT, Leung J, Levi M, Lewycka S, Li S, Li Y, Liang J, Liang X, Liao Y, Liben ML, Lim LL, Linn S, Liu S, Lodha R, Logroscino G, Lopez AD, Lorkowski S, Lotufo PA, Lozano R,

Lucas TCD, Lunevicius R, Ma S, Macarayan ERK, Machado ÍE, Madotto F, Mai HT, Majdan M, Majdzadeh R, Majeed A, Malekzadeh R, Malta DC, Mamun AA, Manda AL, Manguerra H, Mansournia MA, Mantovani LG, Maravilla JC, Marcenes W, Marks A, Martin RV, Martins SCO, Martins-Melo FR, März W, Marzan MB, Massenburg BB, Mathur MR, Mathur P, Matsushita K, Maulik PK, Mazidi M, McAlinden C, McGrath JJ, McKee M, Mehrotra R, Mehta KM, Mehta V, Meier T, Mekonnen FA, Melaku YA, Melese A, Melku M, Memiah PTN, Memish ZA, Mendoza W, Mengistu DT, Mensah GA, Mensink GBM, Mereta ST, Meretoja A, Meretoja TJ, Mestrovic T, Mezgebe HB, Miazgowski B, Miazgowski T, Millear AI, Miller TR, Miller-Petrie MK, Mini GK, Mirarefin M, Mirica A, Mirrakhimov EM, Misganaw AT, Mitiku H, Moazen B, Mohajer B, Mohammad KA, Mohammadi M, Mohammadifard N. Mohammadnia-Afrouzi M, Mohammed S, Mohebi F, Mokdad AH, Molokhia M, Momeniha F, Monasta L, Moodley Y, Moradi G, Moradi-Lakeh M, Moradinazar M, Moraga P, Morawska L, Morgado-Da-Costa J, Morrison SD, Moschos MM, Mouodi S, Mousavi SM, Mozaffarian D, Mruts KB, Muche AA, Muchie KF, Mueller UO, Muhammed OS, Mukhopadhyay S, Muller K, Musa KI, Mustafa G, Nabhan AF, Naghavi M, Naheed A, Nahvijou A, Naik G, Naik N, Najafi F, Nangia V, Nansseu JR, Nascimento BR, Neal B, Neamati N, Negoi I, Negoi RI, Neupane S, Newton CRJ, Ngunjiri JW, Nguyen AQ, Nguyen G, Nguyen HT, Nguyen HLT, Nguyen HT, Nguyen M, Nguyen NB, Nichols E, Nie J, Ningrum DNA, Nirayo YL, Nishi N, Nixon MR, Nojomi M, Nomura S, Norheim OF, Noroozi M, Norrving B, Noubiap JJ, Nouri HR, Nourollahpour Shiadeh M, Nowroozi MR, Nsoesie EO, Nyasulu PS, Obermeyer CM, Odell CM, Ofori-Asenso R, Ogbo FA, Oh IH, Oladimeji O, Olagunju AT, Olagunju TO, Olivares PR, Olsen HE, Olusanya BO, Olusanya JO, Ong KL, Ong SK, Oren E, Orpana HM, Ortiz A, Ota E, Otstavnov SS, Øverland S, Owolabi MO, Mahesh PA, Pacella R, Pakhare AP, Pakpour AH, Pana A, Panda-Jonas S, Park EK, Parry CDH, Parsian H, Patel S, Pati S, Patil ST, Patle A, Patton GC, Paudel D, Paulson KR, Paz Ballesteros WC, Pearce N, Pereira A, Pereira DM, Perico N, Pesudovs K, Petzold M, Pham HQ, Phillips MR, Pillay JD, Piradov MA, Pirsaheb M, Pischon T, Pishgar F, Plana-Ripoll O, Plass D, Polinder S, Polkinghorne KR, Postma MJ, Poulton R, Pourshams A, Poustchi H, Prabhakaran D, Prakash S, Prasad N, Purcell CA, Purwar MB, Qorbani M, Radfar A, Rafay A, Rafiei A, Rahim F, Rahimi Z, Rahimi-Movaghar A, Rahimi-Movaghar V, Rahman M, Rahman MHU, Rahman MA, Rai RK, Rajati F, Rajsic S, Raju SB, Ram U, Ranabhat CL, Ranjan P, Rath GK, Rawaf DL, Rawaf S, Reddy KS, Rehm CD, Rehm J, Reiner Jr. RC, Reitsma MB, Remuzzi G, Renzaho AMN, Resnikoff S, Reynales-Shigematsu LM, Rezaei S, Ribeiro ALP, Rivera JA, Roba KT, Rodríguez-Ramírez S, Roever L, Román Y, Ronfani L, Roshandel G, Rostami A, Roth GA, Rothenbacher D, Roy A, Rubagotti E, Rushton L, Sabanayagam C, Sachdev PS, Saddik B, Sadeghi E, Saeedi Moghaddam S, Safari H, Safari Y, Safari-Faramani R, Safdarian M, Safi S, Safiri S, Sagar R, Sahebkar A, Sahraian MA, Sajadi HS, Salam N, Salamati P, Saleem Z, Salimi Y, Salimzadeh H, Salomon JA, Salvi DD, Salz I, Samy AM, Sanabria J, Sanchez-Niño MD, Sánchez-Pimienta TG, Sanders T, Sang Y, Santomauro DF, Santos IS, Santos JV, Santric Milicevic MM, Sao Jose BP, Sardana M, Sarker AR, Sarmiento-Suárez R, Sarrafzadegan N, Sartorius B, Sarvi S, Sathian B, Satpathy M, Sawant AR, Sawhney M, Saylan M, Sayyah M, Schaeffner E, Schmidt MI, Schneider IJC, Schöttker B, Schutte AE, Schwebel DC, Schwendicke F, Scott JG, Seedat S, Sekerija M, Sepanlou SG, Serre ML, Serván-Mori E, Seyedmousavi S, Shabaninejad H, Shaddick G, Shafieesabet A, Shahbazi M, Shaheen AA, Shaikh MA, Shamah Levy T, Shams-Beyranvand M, Shamsi M, Sharafi H, Sharafi K, Sharif M, Sharif-Alhoseini M, Sharifi H, Sharma J, Sharma M, Sharma R, She J, Sheikh A, Shi P, Shibuya K, Shiferaw MS, Shigematsu M, Shin MJ, Shiri R, Shirkoohi R, Shiue I, Shokraneh F, Shoman H, Shrime MG, Shupler MS, Si S, Siabani S, Sibai AM, Siddiqi TJ, Sigfusdottir ID, Sigurvinsdottir R, Silva DAS, Silva JP, Silveira DGA, Singh JA, Singh NP, Singh V, Sinha DN, Skiadaresi E, Skirbekk V, Smith DL,

Smith M, Sobaih BH, Sobhani S, Somayaji R, Soofi M, Sorensen RJD, Soriano JB, Soviri IN, Spinelli A, Sposato LA, Sreeramareddy CT, Srinivasan V, Starodubov VI, Steckling N, Stein DJ, Stein MB, Stevanovic G, Stockfelt L, Stokes MA, Sturua L, Subart ML, Sudaryanto A, Sufiyan MB, Sulo G, Sunguya BF, Sur PJ, Sykes BL, Szoeke CEI, Tabarés-Seisdedos R, Tabuchi T, Tadakamadla SK, Takahashi K, Tandon N, Tassew SG, Tavakkoli M, Taveira N, Tehrani-Banihashemi A, Tekalign TG, Tekelemedhin SW, Tekle MG, Temesgen H, Temsah MH, Temsah O, Terkawi AS, Tessema B, Teweldemedhin M, Thankappan KR, Theis A, Thirunavukkarasu S, Thomas HJ, Thomas ML, Thomas N, Thurston GD, Tilahun B, Tillmann T, To QG, Tobollik M, Tonelli M, Topor-Madry R, Torre AE, Tortajada-Girbés M, Touvier M, Tovani-Palone MR, Towbin JA, Tran BX, Tran KB, Truelsen TC, Truong NT, Tsadik AG, Tudor Car L, Tuzcu EM, Tymeson HD, Tyrovolas S, Ukwaja KN, Ullah I, Updike RL, Usman MS, Uthman OA, Vaduganathan M, Vaezi A, Valdez PR, Van Donkelaar A, Varavikova E, Varughese S, Vasankari TJ, Venkateswaran V, Venketasubramanian N, Villafaina S, Violante FS, Vladimirov SK, Vlassov V, Vollset SE, Vos T, Vosoughi K, Vu GT, Vujcic IS, Wagnew FS, Waheed Y, Waller SG, Walson JL, Wang Y, Wang Y, Wang YP, Weiderpass E, Weintraub RG, Weldegebreal F, Werdecker A, Werkneh AA, West JJ, Westerman R, Whiteford HA, Widecka J, Wijeratne T, Winkler AS, Wiyeh AB, Wiysonge CS, Wolfe CDA, Wong TY, Wu S, Xavier D, Xu G, Yadgir S, Yadollahpour A, Yahyazadeh Jabbari SH, Yamada T, Yan LL, Yano Y, Yaseri M, Yasin YJ, Yeshaneh A, Yimer EM, Yip P, Yisma E, Yonemoto N, Yoon SJ, Yotebieng M, Younis MZ, Yousefifard M, Yu C, Zaidi Z, Zaman SB, Zamani M, Zavala-Arciniega L, Zhang AL, Zhang H, Zhang K, Zhou M, Zimsen SRM, Zodpey S, Murray CJL and Collaborators GBDRF (2018) Global, regional, and national comparative risk assessment of 84 behavioural, environmental and occupational, and metabolic risks or clusters of risks for 195 countries and territories, 1990–2017: a systematic analysis for the Global Burden of Disease Study 2017. *The Lancet* **392**, 1923–1994.

- Stapinski LA, Bowes L, Wolke D, Pearson RM, Mahedy L, Button KS, Lewis G and Araya R (2014) Peer victimization during adolescence and risk for anxiety disorders in adulthood: a prospective cohort study. Depression and Anxiety 31, 574–582.
- StataCorp (2017) Release 15. Statistical Software. StataCorp LLC: College Station, TX.
- Takizawa R, Maughan B and Arseneault L (2014) Adult health outcomes of childhood bullying victimization: evidence from a five-decade longitudinal British birth cohort. *American Journal of Psychiatry* **171**, 777–784.
- Thomas HJ, Connor JP, Lawrence DM, Hafekost JM, Zubrick SR and Scott JG (2017) Prevalence and correlates of bullying victimisation and perpetration in a nationally representative sample of Australian youth. *Australian & New Zealand Journal of Psychiatry* **51**, 909–920.
- **Ttofi MM, Farrington DP, Lösel F and Loeber R** (2011) Do the victims of school bullies tend to become depressed later in life? A systematic review and meta-analysis of longitudinal studies. *Journal of Aggression, Conflict and Peace Research* **3**, 63–73.
- Wells G, Shea B, O'Connell D, Peterson J, Welch V, Losos M and Tugwell P (2000) The Newcastle-Ottawa Scale (NOS) for assessing the quality of nonrandomised studies in meta-analyses. Ottawa: Ottawa Hospital Research Institute.
- WHO (1992) The Icd-10 Classification of Mental and Behavioural Disorders: Clinical Descriptions and Diagnostic Guidelines. Geneva: World Health Organization, pp. 227–227.
- Wolke D and Lereya ST (2015) Long-term effects of bullying. Archives of Disease in Childhood, 100, 879–885.
- Zwierzynska K, Wolke D and Lereya TS (2013) Peer victimization in childhood and internalizing problems in adolescence: a prospective longitudinal study. *Journal of Abnormal Child Psychology* **41**, 309–323.

1		1	
	2	d	
		2	
	1	P.	
		1	

https://doi.org/10.1017/S2045796019000489 Published online by Cambridge University Press

PRISMA 2009 Checklist

Section/topic	#	Checklist item	Reported on page #
ТІТСЕ			
Title	1	Identify the report as a systematic review, meta-analysis, or both.	Abstract
ABSTRACT			
Structured summary	2	Provide a structured summary including, as applicable: background; objectives; data sources; study eligibility criteria, participants, and interventions; study appraisal and synthesis methods; results; limitations; conclusions and implications of key findings; systematic review registration number.	Abstract
INTRODUCTION			
Rationale	3	Describe the rationale for the review in the context of what is already known.	Introduction
Objectives	4	Provide an explicit statement of questions being addressed with reference to participants, interventions, comparisons, outcomes, and study design (PICOS).	Introduction
METHODS			
Protocol and registration	S	Indicate if a review protocol exists, if and where it can be accessed (e.g., Web address), and, if available, provide registration information including registration number.	Method and Appendix 2
Eligibility criteria	9	Specify study characteristics (e.g., PICOS, length of follow-up) and report characteristics (e.g., years considered, language, publication status) used as criteria for eligibility, giving rationale.	Method and Appendix 2
Information sources	7	Describe all information sources (e.g., databases with dates of coverage, contact with study authors to identify additional studies) in the search and date last searched.	Method and Appendix 2
Search	ω	Present full electronic search strategy for at least one database, including any limits used, such that it could be repeated.	Method and Appendix 2
Study selection	6	State the process for selecting studies (i.e., screening, eligibility, included in systematic review, and, if applicable, included in the meta-analysis).	Method and Appendix 2
Data collection process	10	Describe method of data extraction from reports (e.g., piloted forms, independently, in duplicate) and any processes for obtaining and confirming data from investigators.	Method and Appendix 2
Data items	11	List and define all variables for which data were sought (e.g., PICOS, funding sources) and any assumptions and simplifications made.	Method and Appendix 2
Risk of bias in individual studies	12	Describe methods used for assessing risk of bias of individual studies (including specification of whether this was done at the study or outcome level), and how this information is to be used in any data synthesis.	Method and Appendix 2
Summary measures	13	State the principal summary measures (e.g., risk ratio, difference in means).	Method and Appendix 2
Synthesis of results	14	Describe the methods of handling data and combining results of studies, if done, including measures of consistency (e.g., 1 ²) for each meta-analysis.	Method and Appendix 2

Risk of bias across studies	15	Specify any assessment of risk of bias that may affect the cumulative evidence (e.g., publication bias, selective reporting within studies).	
Additional analyses	16	Describe methods of additional analyses (e.g., sensitivity or subgroup analyses, meta-regression), if done, indicating which were pre-specified.	Method and Appendix 2
RESULTS			
Study selection	17	Give numbers of studies screened, assessed for eligibility, and included in the review, with reasons for exclusions at each stage, ideally with a flow diagram.	Result, Figure 1
Study characteristics	18	For each study, present characteristics for which data were extracted (e.g., study size, PICOS, follow- up period) and provide the citations.	Results and Appendix 3
Risk of bias within studies	19	Present data on risk of bias of each study and, if available, any outcome level assessment (see item 12).	
Results of individual studies	20	For all outcomes considered (benefits or harms), present, for each study: (a) simple summary data for each intervention group (b) effect estimates and confidence intervals, ideally with a forest plot.	Results and Appendix 3
Synthesis of results	21	Present results of each meta-analysis done, including confidence intervals and measures of consistency.	Results and Tables 1 and 2
Risk of bias across	22	Present results of any assessment of risk of bias across studies (see Item 15).	
studies			
Additional analysis	23	Give results of additional analyses, if done (e.g., sensitivity or subgroup analyses, meta-regression [see Item 16]).	Results and Tables 1 and 2
DISCUSSION			
Summary of evidence	24	Summarize the main findings including the strength of evidence for each main outcome; consider their relevance to key groups (e.g., healthcare providers, users, and policy makers).	Discussion
Limitations	25	Discuss limitations at study and outcome level (e.g., risk of bias), and at review-level (e.g., incomplete retrieval of identified research, reporting bias).	Discussion
Conclusions	26	Provide a general interpretation of the results in the context of other evidence, and implications for future research.	Discussion
FUNDING			
Funding	27	Describe sources of funding for the systematic review and other support (e.g., supply of data); role of funders for the systematic review.	No external funding to declare

From: Moher D, Liberati A, Tetzlaff J, Altman DG, The PRISMA Group (2009). Preferred Reporting Items for Systematic Reviews and Meta-Analyses: The PRISMA Statement. PLoS Med 6(6): e1000097. doi:10.1371/journal.pmed1000097

Appendix 2: Review protocol

- Previous systematic review was conducted using PubMed, EMBASE, ERIC and PsycINFO electronic databases from inception until 28 February 2015 and included longitudinal and cross-sectional studies that examined the association between health and psychological outcome and bullying victimisation (Moore *et al.*, 2017).
- (2) Update this systematic review from 1 January 2015 until 18 August 2018 and include longitudinal studies only.

Primary database: Four electronic databases (PubMed, EMBASE, ERIC and PsycINFO)

Search terms:

Database	Search group	Search terms
Embase	Bullying victims	(bullied OR 'bullying'/exp OR bullying OR teas* OR harass* OR victimization OR victimisation OR intimidat*) AND (child* OR adolescen*) AND (outcome OR harm OR consequences OR 'risk'/exp OR risk) AND ('depress*':ab,ti OR 'anxiety':ab,ti) AND ('longitudinal':ab,ti OR 'cohort':ab,ti) AND [2015-2018]/py 99
PubMed	Bullying victims	(((((bullied OR bullying OR teas* OR harass* OR victimization OR victimisation OR intimidat*) AND (child* OR adolescen*) AND (outcome OR harm OR consequences OR risk))) AND (depress* OR anxiety)) AND ('2015/01/01'[PDat] : '3000/12/31'[PDat]) AND Humans[Mesh])) AND (longitudinal[Title/Abstract] OR cohort[Title/Abstract]) 111
ERIC	Bullying victims	(((Keywords:bullied OR Keywords:bullying OR Keywords:teas* OR Keywords:harass* OR Keywords:victimization OR Keywords: victimisation OR Keywords:intimidat*) AND (Keywords:child* OR Keywords: adolescen*) AND (Keywords:outcome OR Keywords:harm OR Keywords: consequences OR Keywords:risk)), and Publication Type: 'Journal Articles') AND (longitudinal OR cohort) AND (depress* OR anxiety) Limiters – Published Date: 20150101– 20181231 77
PsycINFO	Bullying victims	((Bullying OR bullied OR teas* OR harass* OR victimization OR victimisation OR intimidat*) AND (child* OR adolescen*) AND (outcome OR harm OR consequences OR risk)) AND AB (depress* OR anxiety) AND AB (longitudinal OR cohort) Limiters: Publication year: 2015–2018 115

Additional searching:

- Reference list review (any article pulled for possible inclusion)
- Contact with study authors
- Any article deemed suitable by reviewers is included for closer examination.

Inclusion/exclusion criteria

Inclusion criteria:

Studies were included if they were published in a peer-reviewed journal, reported an association between exposure to bullying victimisation and anxiety disorders or depressive disorders and were population based.

(1) Question of interest: Are individuals who have experienced bullying victimisation in childhood and adolescence at an increased risk of later development of anxiety disorders and depressive disorders compared with those who are not exposed?

Population: General population, children adolescents or adults.

Exposure: Victims of bullying – exposure to negative actions repeatedly and over time from one or more people and involves a power imbalance between the perpetrator/s and the victim.

Exposure measurement: Bullying victimisation could be self-reported, teacher reported, parent reported or clinician reported on either a validated scale or a questionnaire designed specifically for that study.

Age range for exposure: Bullying victimisation occurred between 0 and 18 years but studies also included if age not reported.

Comparison: Individuals not exposed to bullying victimisation.

Outcome: Two main health consequences of bullying: anxiety disorders and depressive disorders.

Outcome measurement: Diagnosed by a health professional or an objective measure, standardised/non-standardised screening instrument or self-reported outcomes also accepted.

(2) Study designs of interest: Prospective and retrospective cohort

No limits on language. Published since January 2015 up to 18 August 2018.

Articles in languages other than English deemed relevant based on its abstract are translated.

Exclusion criteria:

Articles initially excluded if they are duplicates or if the title clearly demonstrates that the exposure and outcome of interest are not the focus of the article. Articles are then excluded based on the following:

- The article does not examine an association between bullying victimisation and depression or anxiety (7).
- The study used cross-sectional data. Subsequently, one paper based on a longitudinal study was excluded because analyses were based on data within one wave, making them essentially cross-sectional in character (3).
- No effect size and uncertainty information reported or cannot be computed from information given (22).
- Bullying is considered as a risk factor/mediator between two other exposure and outcome variables.
- The study investigated the promotive and protective role of environmental, social and family support on the longitudinal relationship between victimisation and health outcomes (1).
- There is no control group or comparison group (just looked at the characteristics of the exposed group).
- The study was not population based.
- The study is a review article, a letter to the editor or a published abstract from a conference.
- The study based on unique population such as youth with disabilities, HIV/AIDS affected children and adolescents, bisexual and lesbian women, adults born at extremely low birth weight (4).
- Where there were multiple papers that reported on the same study population, the study that reported more detailed information was included (2).
- Studies used a dimensional peer nomination indicator (1).
- Studies examined mental and emotional wellbeing predictors of bullying victimisation (1).
- Studies examined bullying victimisation and health outcome at preschool age (1).

Data abstraction form Identification of the study:

- (1) Record the first authors' last name, initials
- (2) Record the journal name
- (3) Record the year of publication
- (4) Record the volume number
- (5) Record the page numbers

Characteristics of the study:

- (6) Study period
- (7) Study design
- (8) Sample size and gender
- (9) Retrospective/prospective analysis
- (10) Country
- (11) Type of bullying, frequency of bullying

- (12) Assessment of exposure
- (13) Outcomes (depression or anxiety)
- (14) Assessment of outcome

Other data:

(15) Effect size and 95% confidence interval: converted to relative risk (RR) estimates by Di Pietrantonj's (2006) method.

Quality assessment: Quality of studies was assessed using the tool above which was adapted from a tool for assessing the risk of bias in cohort studies (Newcastle–Ottawa scale for cohort studies) (Wells et al., 2000). The total quality score for each study is the sum of the scores for individual assessment items, the maximum quality score for this study was 11. This is converted to a proportional quality score for use in Meta-XL version 5.3 (the total quality score divided by the maximum score possible).

Quality assessment tool:

Qualit	y criteria	Quality score
Select	ion	
1.	Study design	Prospective cohort = 1
		• Retrospective cohort = 0
2.	Representativeness of the population	Representativeness of the wider population:
		 Population-based representative/clear description by authors that study sample is representative of the wider population = 1 No description of sample/inadequate description/targeted study or sample not representative (i.e. based on boys only or girls only) = 0
3.	Selection of the non-exposed cohort/controls	Drawn from the same population = 1
		• Drawn from a different source/no description = 0
4.	Definition of bullying provided for the participants	• Yes = 1
		• No/no description = 0
5.	Ascertainment of exposure to bullying: How the exposure to bullying was measured?	a. Was bullying measured/operationalised according to frequency (as opposed to a yes/no response)? b. Was prevalence estimated using a threshold that meets the criteria of repetition (threshold greater than 'once or twice')?
		 Responses coded: yes = 1 (if yes to both questions) Partial = 0.5 (if yes to one question) No = 0 (if no to both questions)
Comp	arability	
6.	Appropriate methods to control confounding:	 Controlled for prior psychological problems or outcome measure at baseline only/ controlled for prior psychological problems or outcome measure at baseline and demographic or SES or environmental and family factors = 2
		 Controlled for demographic + SES or environmental and family factors only = 1 Controlled for demographic factors only or there was no confounding controlled for = 0
Outco	me	
7.	Ascertainment of outcome: How was the outcome measured?	 Clinician reported or objective measure [use of a structured diagnostic interview for DSM-III/IV (DIS, DISC, CIDI) (mental health)] = 1
		 Questions from published health surveys/screening instruments or own system /symptoms described/no system/not specified/self-reported = 0
8.	Adequacy of follow-up of cohorts	• Completeness good (\geq 80%), with description of those lost to follow-up = 1
		 Completeness poor (<80%) or no statement = 0
9.	Was follow-up long enough for depression and anxiety to occur	More than 6 months = 1
		• Less than 6 months = 0
10.	Appropriate statistical analysis and information provided	• Exposed/non-exposed case numbers reported = 1
	provided	• Exposed/non-exposed case numbers not reported = 0

Appendix 3

Table A1. Summary of study characteristics

	First author/ publication year	Setting	Sample source	Gender	Type of exposure	Age of exposure (year)	Ascertainment of exposure	Health outcome	Age of outcomes assessed (years)	Assessment of health outcome
1	Bowes <i>et al.</i> (2015)	Avon, UK, Europe	Avon Longitudinal Study of Parents and Children (ALSPAC)	Males and females	Bullying victimisation (frequent and sometimes)	8,10,13	A modified version of the bullying and friendship interview (self-reported)	Depression	18	A self-administered computerised version of the clinical interview schedule-revised CIS-R
2	Copeland <i>et al.</i> (2013)	11 counties in Western North Carolina, USA, North America	The Great Smoky Mountain Study (GSMS)	Males and females	Bullying victimisation and bullying victim-perpetration	9–16	The child and their parent reported on whether the child had been bullied or teased or bullied others [part of Child and Adolescent Psychiatric Assessment (CAPA)]	Anxiety disorders, general anxiety, panic disorder, agoraphobia and depressive disorders: major/ minor depression, and dysthymia	19, 21, 24- 26	The Young Adult Psychiatric Assessment (YAPA) – structured diagnostic interview-diagnoses made included any DSM-IY anxiety disorders and depressive disorders
3	Fahy <i>et al.</i> (2016)	East London, UK, Europe	The Olympic Regeneration in East London (ORiEL) study	Males and females	Cyberbullying victimisation and cyberbullying victim-perpetration	11-12	A six-item scale (self-reported)	Depressive symptoms and social anxiety symptoms	12-14	Short Mood and Feelings Questionnaire (SMFQ)
4	Farrington et al. (2011)	PA, USA, North America	The Pittsburgh Youth Study	Males	Bullying victimisation	10-14	A specific questionnaire on bullying was completed by the boy and his mother	Depression	11-16	The boys completed the Recent Mood and Feelings Questionnaire and the mothers and teachers completed the child behaviour checklist (CBCL)
5	Fekkes <i>et al.</i> (2006)	The Netherland, Europe	The study population was derived from 18 Dutch elementary schools	Males and females	Bullying victimisation	9–11	The Dutch version of the Olweus Bully/Victim Questionnaire (self-reported)	Anxiety and depression	10-12	KIVPA, a Dutch instrument to measure psychosocial problems among children
6	Geoffroy <i>et al.</i> (2018)	Quebec, Canada, North America	The Quebec Longitudinal Study of Child Development	Males and females	Physical, verbal, relational and cyber bullying victimisation (moderate and severe)	7-13	A modified version of the Self-Report Victimization Scale	Generalised anxiety problems, social anxiety problems and depression/ dysthymia problems	15	The Mental Health and Social In-adaptation Assessment
7	Hemphill <i>et al.</i> (2011)	Victoria, Australia and Washington State, USA, North America	The International Youth Development Study (IYDS)	Males and females	Bullying victimisation	Year 7 and year 10	A modified version of the Communities that Care: bullying victimisation was assessed by asking students if they had been 'bullied recently' (teased or called names, had rumours spread about you, been deliberately left out of things, threatened physically or actually hurt) (self-reported)	Depressive symptoms	Year 11	The self-report Short Mood and Feelings Questionnaire (SMFQ)

Amarzaya Jadambaa et al.

Table A1. (Continued.)

https://doi.org/10.1017/S2045796019000489 Published online by Cambridge University Press

	First author/ publication year	Setting	Sample source	Gender	Type of exposure	Age of exposure (year)	Ascertainment of exposure	Health outcome	Age of outcomes assessed (years)	Assessment of health outcome
8	Hemphill et al. (2014)	Victoria, Australia	The sample for this study comprised Victorian students from the International Youth Development Study (IYDS)	Males and females	Bullying victimisation	16-17	A modified version of the Communities that Care: bullying victimisation was assessed by asking students if they had been 'bullied recently' (teased or called names, had rumours spread about you, been deliberately left out of things, threatened physically or actually hurt) (self-reported)	Depressive symptoms	18-19	Depressive symptoms were measured using th Kessler Psychology Distress Scale
9	Hemphill <i>et al.</i> (2015)	Victoria, Australia and Washington State, USA, North America	The International Youth Development Study (IYDS)	Males and females	Cyberbullying victimisation and cyberbullying victim-perpetration	14-16.5	Global single question: been bullied by another student who has used technology such as mobile-phones, the Internet, computers, answering machines or cameras? (self-reported)	Depressive symptoms	16-18.5	Depressive symptoms were measured using th self-report Short Mood and Feelings Questionnaire
10	Kaltiala-Heino <i>et al.</i> (2010)	Tampere and Vantaa, Finland, Europe	The Adolescent Mental Health Cohort Study (AMHC)	Males and females	Bullying victimisation	15	Question derived from the WHO Youth Health Study: the respondents were asked how frequently they had been bullied during the ongoing school term (self-reported)	Depression	17	R-BDI, a Finnish modification of the 13-item Beck Depressio Inventory
11	Klomek <i>et al.</i> (2008)	Finland, Europe	From a Boy to a Man Study	Males	Bullying victimisation (frequent and sometimes)	8	The child himself/ herself, a parent, and a teacher were asked about being victims of bullying	Depression symptoms (mild and severe)	18	The Beck's Depression Inventory (BDI)
12	Lereya <i>et al.</i> (2015)	Avon, South West England, UK, North Carolina, USA, Europe and North America	The Avon Longitudinal Study of Parents and Children in the UK (ALSPAC) and the Great Smoky Mountains Study in the USA (GSMS) longitudinal studies	Males and females	Bullying victimisation (being bullied only refers to being bullied by peers in at least one time point)	ALSPAC: 8-13; GSMS: 9- 16	ALSPAC: child interviewed: Bullying and Friendship Interview Schedule; GSMS: the child and their parent reported on whether the child had been bullied or teased or bullied others [part of Child and Adolescent Psychiatric Assessment (CAPA)]	ALSPAC: anxiety (generalised anxiety disorder, social phobia, specific phobia, panic disorder or agoraphobia); GSMS: anxiety disorder (generalised anxiety, agoraphobia, panic disorder, social phobia, obsessive- compulsive disorder and post-traumatic stress disorder)	ALSPAC :18; GSMS: 19, 21,24- 26	ALSPAC: a reliable and validated self-administered computerised version o the Clinical Interview Schedule (CIS-R); GSMS Young Adult Psychiatric Assessment (YAPA)

Table A1. (Continued.)

	First author/ publication year	Setting	Sample source	Gender	Type of exposure	Age of exposure (year)	Ascertainment of exposure	Health outcome	Age of outcomes assessed (years)	Assessment of health outcome
13	Patton <i>et al.</i> (2008)	Washington (WA), USA, and Victoria (VIC), Australia	The International Youth Development Study (IYDS)	Females	Bullying victimisation	10–15 (annually)	Self-reported global single question: Have you been bullied recently (teased or called names, had rumours spread about you, been deliberately left out of things, threatened physically or actually hurt)?	High depressive symptoms (12 months later)	10–15 (annually)	The Short Mood and Feelings Questionnaire designed for epidemiological survey research with adolescents. The onset of new depressive symptoms in the female subjects
14	Ranta <i>et al.</i> (2013)	Finland, Europe	The Adolescent Mental Health Cohort Study (AMHCS)	Males and females	Direct bullying victimisation and relational bullying victimisation	15	The self-reported question assessing subjection to bullying was derived from a WHO youth health study: 'How frequently have you been bullied during the ongoing school term?' Relational victimisation was assessed with a question: 'How frequently have other pupils not wanted to be with you and you had to be by yourself during the ongoing school term?'	Social phobia	17	Social phobia was assessed with the Social Phobia Inventory (SPIN): a 17-item self-report questionnaire for measuring fear, avoidance behaviours and physiological arousal in performance or social situations
15	Rothon <i>et al.</i> (2011)	London, UK, Europe	The Research with East London Adolescents: Community Health Survey (RELACHS)	Males and females	Bullying victimisation	11-14	Self-reported questions: 'How often have you been bullied in school this term?' A further category of 'never bullied' was added based on another item: 'Have you ever been bullied at school?'	Depressive symptoms	13-16	The Short Moods and Feelings Questionnaire (SMFQ)
16	Schoon and Montgomery (1997)	UK, Europe	The National Child Development Study (NCDS)	Males and females	Bullying victimisation (frequent and sometimes)	Birth to 7	The parents were asked to indicate whether the description is 'often', 'sometimes' or 'never' applies. Description: 'The child is harassed by other children'	Depression	33	To assess emotional distress and somatic symptoms associated with a depressive state, Ruter's Malaise questionnaire was used
17	Silberg <i>et al.</i> (2016)	Virginia, USA, North America	The Virginia Twin Study of Adolescent Behavioural Development (VTSABD) and The Young Adult Follow-Up Study (YAFU)	Males and females	Bullying victimisation	8-17	Self-reported and mother reported (CAPA) assessment of bullying victimisation has been used	Major depressive episode, generalised anxiety and panic attacks	≥18	The DSM-III-R based Structured Clinical Interview (SCID)

18

(Continued)

https://doi.org/10.1017/S2045796019000489 Published online by Cambridge University Press

	First author/ publication year	Setting	Sample source	Gender	Type of exposure	Age of exposure (year)	Ascertainment of exposure	Health outcome	Age of outcomes assessed (years)	Assessment of health outcome
18	Sourander et al. (2007)	Finland, Europe	From a Boy to a Man	Males	Bullying victimisation	8	The child himself/ herself, a parent, and a teacher were asked about being victims of bullying	Depressive disorders and anxiety disorders	18-23	The ICD-10 psychiatric diagnoses were based on health examinations performed by general physicians or senior psychiatrists
19	Sourander et al. (2016)	Finland, Europe	Finnish Nationwide 1981 Birth Cohort Study	Males and females	Bullying victimisation and bullying victim-perpetration (frequent)	8	Child, teacher, and parent were asked about bullying victimisation	Depressive disorders (ICD-10 codes F32-F39); anxiety, stress-related, adjustment, and somatoform disorders (ICD-10 codes F40-F48; abbreviated anxiety)	16-29	Use of specialised services for psychiatric disorders from 16 to 29 years of age was obtained from a nationwide hospital register, including outpatient and inpatient treatment
20	Stapinski <i>et al.</i> (2014)	Avon, UK, Europe	The Avon Longitudinal Study of Parents and Children (ALSPAC)	Males and females	Bullying victimisation (frequent and occasional)	13	A modified version of the Bullying and Friendship Interview Schedule (self-reported)	Any depression diagnosis, any anxiety disorders, general anxiety disorders, social phobia, specific phobia, panic disorder and agoraphobia	18	A self-administered computerised version of the CIS-R
21	Takizawa et al. (2014)	England, Scotland and Wales, Europe	The British National Child Development Study (NCDS)	Males and females	Bullying victimisation (frequent and occasional)	7 and 11	Parents were interviewed when participants were 7 and 11 years old	Any depression and any anxiety disorder	45	The depression and anxiety modules of the Revised Clinical Interview Schedule, administered by trained research nurses using computer-assisted personal interviewing as part of a clinical examination in the participants' homes
22	Zwierzynska et al. (2013)	Avon, UK, Europe	Avon Longitudinal Study of Parents and Children (ALSPAC)	Males and females	Bullying victimisation (stable and unstable)	8 and 10	Child reports were derived from a modified version of the Bullying and Friendship Interview Schedule at 8 and 10 years. Mother and teacher reports were derived from a single item 'Child is picked on or bullied by other children' at 7, 8 and 9 years from the mothers, and at 7 and 10 years from the teachers	Any anxiety disorder diagnosis and major depression diagnosis at 13 years, early (at 11– 12 years) and late depression symptoms (at 13–14 years)	11-14	The Short Mood and Feelings Questionnaire at ages 11, 12, 13 and 14 years; depressive disorder and anxiety disorder at 13 years measured by the Development and Well-Being Assessment

			Representativeness of the wider population: • Population	Selection of the		Ascertaiment of exposure to bullying. Julying was measured? Responses co- bulying was measured? Responses co- trong and a fight was to both questions) - Partial = 0.6 fit was to both questions)	Ascertainment of exposure to builying; How the exposure to builying was measured? Responses coded. • Ves = 1 (if yes to both questions) • No = 0 (if no to both questions)	posure to	Appropriate methods to control control control - Controlled for prior psychological problems or psychological problems or outcome measure at baseline and problems or outcome measure at baseline and demographic or SES or factors = 2	Assertainment of Assertainment of outcome: How was the outcome measured? - Clinician reported? - obtain reported diagnostic interview	Adequasy of follow-		
	Total score (maximum 11)	Study design: Prospective conont = 1 • Retrospective cohort = 0	representatives (rear description by authors that study sample is representative of the wder population = 1 . No description d'sample/ inadequate description/ targeted study or sample not representative (i.e. based on boys only or girls only) = 0	non-exposed cohort/controls: • Drawn from the same population = 1 0 Trawn from a description = 0	Definition of bullying provided for the participants: • Ves = 1 • No/No description = 0	a/ Was bullying measured/ measured/ operationalised according to frequency (as proposed to a yes/ho response)?	b/ Was prevalence estimated using a threshold that meets the criteria of repetition (reschold (reschold) (reschold) (reschold)	Overall	 controlled for demographic + SES or demographic + SES or provided for controlled for controlled for demographic factors only/ SES only/environmental and family factor only/ three was confounding controlled for/no 	pro Data (J) (10), DSC, C(D) (mental health) = 1 health) = 1 outsished health survey/screening instruments to rown system /symptoms decrified/no system/ not specified/self.	up of cohorts - Completeness good (>80%), with description of those lost to follow-up = 1 - Completeness poor (<98%) or no statement = 0	Was follow-up long enough for depression and anxiety to occur More than 6 months = 1 - Less than 6 months = 0	Appropriate statistical analysis and information provided esported = 1 exposed/moresposed case numbers not reported = 0
Bowes et al.	7ª	1	1	1	0	Yes	Yes	1	0	1	0	1	1
(2015)	86	1	1	1	0	Yes	Yes	1	1	1	0	1	1
	9c	1	1	1	0	Yes	Yes	1	2	1	0	1	1
Copeland	89	1	1	1	1	No	No	0	0	1	1	1	1
(CTN7) 10 12	10 ^a	1	1	1	1	No	No	0	2	1	1	1	1
Fahy et al.	4.5 ^a	1	1	1	0	Yes	No	0.5	0	0	0	1	0
(0107)	5.5 ^b	1	1	1	0	Yes	No	0.5	1	0	0	1	0
	6.5 ^c	1	1	1	0	Yes	No	0.5	2	0	0	1	0
Farrington	6ª	1	0	1	0	No description	No description	0	0	1	1	1	1
er al. (2011)	7 ^b	1	0	1	0	No description	No description	0	1	1	1	1	1
Fekkes et al.	6 ^a	1	0	1	1	Yes	Yes	1	0	0	0	1	1
(9007)	7 ^b	1	0	1	1	Yes	Yes	1	1	0	0	1	1
Geoffroy et al.	5.5ª	1	1	1	0	Yes	No	0.5	0	0	0	1	1
(8102)	6.5 ^b	1	1	1	0	Yes	No	0.5	1	0	0	1	1
	7.5°	1	1	1	0	Yes	No	0.5	2	0	0	1	1
Hemphill	5.9	1	0	1	0	Yes	Yes	1	0	0	1	1	0
et di. (2011)	70	1	0	1	0	Yes	Yes	1	2	0	1	1	0
Hemphill	e ⁹	1	0	1	0	Yes	Yes	1	0	0	1	1	1
(-TOZ) 'ID 13	7 ^b	1	0	1	0	Yes	Yes	1	1	0	1	1	1
Hemphill et al. (2015)	6 ^b	1	0	1	0	Yes	Yes	1	1	0	1	1	0
Kaltiala-Heino	6 ^a	1	0	1	1	Yes	Yes	1	0	0	0	1	1
et al. (2010)	7 ^b	1	0	1	1	Yes	Yes	1	1	0	0	1	1
	8°	1	0	1	1	Yes	Yes	1	2	0	0	1	1
Klomek et al.	6.5 ^a	1	0	1	0	Yes	No	0.5	0	1	1	1	1
(2002)	8.5°	1	0	1	0	Yes	No	0.5	2	1	1	1	1
Lereya et al.	6.5 ^a	1	1	1	0	Yes	No	0.5	0	1	0	1	1
(CTNZ)	7.5 ^b	1	1	1	0	Yes	No	0.5	1	1	0	1	1
	7.5ª	1	1	1	0	Yes	No	0.5	0	1	1	1	1

Table A2. Quality assessment

	8.5 ^b	1	1	1	0	Yes	No	0.5	1	1	1	1	1
Patton et al. (2008) -	6 ^b	1	0	0	0	Yes	Yes	1	1	1	1	1	0
(2008)	7 ^c	1	0	0	0	Yes	Yes	1	2	1	1	1	0
Ranta et al.	6 ^a	1	0	1	1	Yes	Yes	1	0	0	0	1	1
(2013) -	8 ^c	1	0	1	1	Yes	Yes	1	2	0	0	1	1
Rothon et al.	5 ^b	1	0	1	0	Yes	Yes	1	1	0	0	1	0
(2011) -	6 ^c	1	0	1	0	Yes	Yes	1	2	0	0	1	0
Schoon and Montgomery	6.5 ^a	1	1	1	0	Yes	No	0.5	0	0	1	1	1
(1997)													
Silberg et al. (2016)	5 ^a	1	0	1	0	No description	No description	0	0	1	1	1	0
Sourander	6.5 ^a	1	0	1	0	Yes	No	0.5	0	1	1	1	1
et al. (2007) –	8.5°	1	0	1	0	Yes	No	0.5	2	1	1	1	1
Sourander	7.5 ^a	1	1	1	0	Yes	No	0.5	0	1	1	1	1
et al. (2016) -	8.5 ^b	1	1	1	0	Yes	No	0.5	1	1	1	1	1
-	9.5 ^c	1	1	1	0	Yes	No	0.5	2	1	1	1	1
Stapinski	6.5ª	1	1	1	0	Yes	No	0.5	0	1	0	1	1
et al. (2014) –	8.5 ^c	1	1	1	0	Yes	No	0.5	2	1	0	1	1
Takizawa et al. (2014)	8.5 ^c	1	1	1	0	Yes	No	0.5	2	1	0	1	1
Zwierzynska	6.5°	1	1	1	0	Yes	No	0.5	2	0	0	1	0
et al. (2013) -	7.5°	1	1	1	0	Yes	No	0.5	2	1	0	1	0

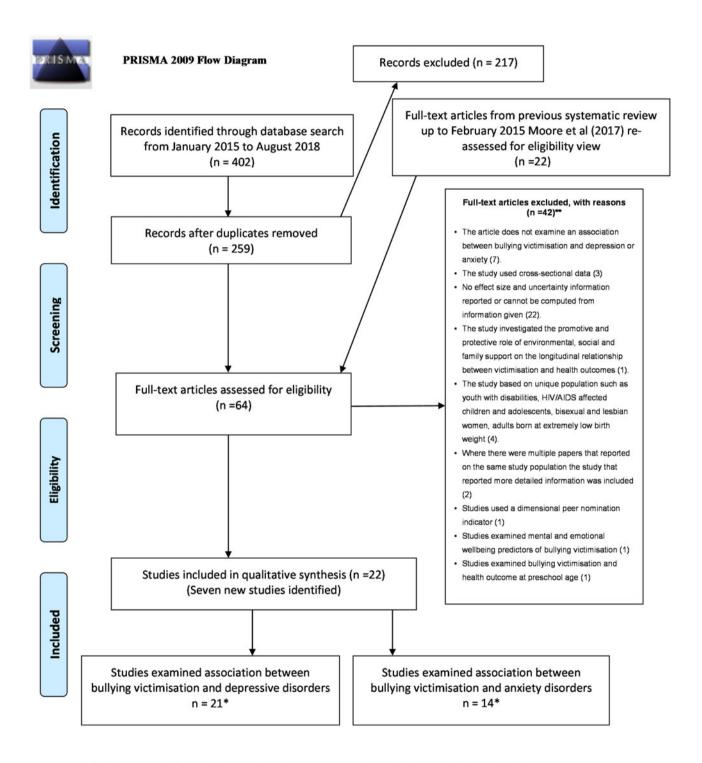
^aThere was no confounding controlled for/no statement.

^bControlled for demographic factors only/SES only/environmental and family factor only/demographic + SES or environmental and family factors only.

ccontrolled for prior psychological problems or outcome measure at baseline only/controlled for prior psychological problems or outcome measure at baseline and demographic or SES or environmental and family factors.

Appendix 4

See Figs 1-3.



* Total exceeds 22 because some studies examined association between bullying victimisation and both depression and anxiety

** Seven studies from Moore et al (2017)

Fig. 1. PRISMA flow diagram showing the process of study selection for inclusion in systematic review. *Total exceeds 22 because some studies examined association between bullying victimisation and both depression and anxiety. **Seven studies from Moore et al. (2017).

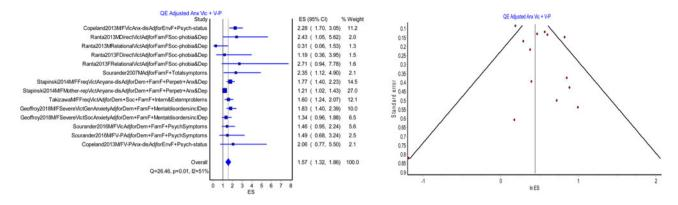


Fig. 2. Relationship between bullying victimisation and anxiety disorders (adjusted for baseline anxiety). Individual and combined relative risks.

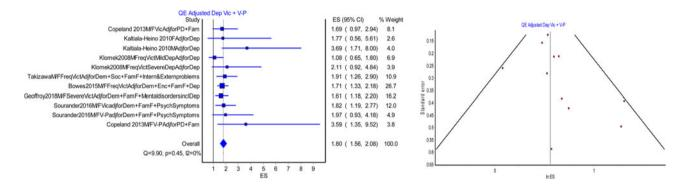


Fig. 3. Relationship between bullying victimisation and depressive disorders (adjusted for baseline depression). Individual and combined relative risks.