His work on the "Zergliederung des Gehörorgans" was translated with loving care by George Stone, of Liverpool, and has been unsurpassed for the minuteness of its directions for the dissection and preparation of

the ear by every method, including that by means of corrosion.

The "Lehrbuch der Ohrenheilkunde" has gone through five editions—the last in 1909—and has demonstrated the progressive mentality and maintained activity of this remarkable author. His "Wand-tafel zur Anatomie des Ohres" figure on the wall of every school of otology, as they did on those of his own, absurdly too small, clinic in Vienna. In this, however, room was found for life-sized portraits of Wylde and Toynbee. Those of us who in early days made a thorough study of Politzer's text-book, as translated by Dr. Cassells, of Glasgow, will, like the present writer, always owe a deep debt of gratitude to the author, who, while acknowledging his indebtedness to the inspiring influence of Toynbee, placed before us the science and art of otology as based on a sound pathology tested in the light of vast clinical study and experience.

One of the labours of love of his diffetime was his masterly "Geschichte der Ohrenheilkunde," of which a review appeared in this Journal in 1907. The work is full of antiquarian, classical and historical lore, and should be a cherished treasure to whoever is fortunate enough

to possess it.

Politzer was an artist in every way. Paintings, curios, travel were hobbies, and it may be said in all reverence that in all his relations of life the artist showed himself. He strove for efficiency; his speeches and papers in many languages were obviously prepared with care, and not left to the chance of the moment. His care of his health and strength was, in a sense, an art, and his remarkable preservation of mind and body could only have resulted from great original physical strength maintained by the exercise of care, wisdom and courage.

He was the greatest aurist in the world, and most will admit that his place is not as yet filled.

James Dundas-Grant.

#### NOTES AND QUERIES.

PARIS.

Dr. Bourgeois has been appointed to the post of Oto-Rhino-Laryngologist at the Laennec Hospital, left vacant by the death of Dr. Lombard.

Dr. F. Lemaitre is organising the service of oto-laryngology at the St. Louis Hospital—the fourth service of laryngology in Paris.

Dr. Georges Laurens is conducting classes of practical instruction in Otolaryngology at the Hôpital Saint-Joseph.

Dr. Wyatt Wingrave sends the enclosed cutting from the Quarterly Review (circa 1843):

ACCIDENT TO MR. BRUNEL.

"Mr. Brunel, the celebrated engineer, had several narrow escapes with his life, but the most extraordinary accident which befel him was that which occurred while one day playing with his children, and astonishing them by passing a half-sovereign through his mouth out at his ear. Unfortunately he swallowed the

<sup>1</sup> Sir Isambard Brunel of Great Western Railway and "Great Eastern" fame.

coin, which dropped into his windpipe. The accident occurred on April 3, 1843. and it was followed by frequent fits of coughing, and occasional uneasiness in the right side of the chest; but so slight was the disturbance of breathing that it was for some time doubted whether the coin had really fallen into the windpipe. After the lapse of fifteen days Sir Benjamin Brodie met Mr. Key in consultation, and they concurred in the opinion that most probably the half-sovereign was lodged at the bottom of the right bronchus. The day after, Mr. Brunel placed himself in a prone position on his face upon some chairs, and, bending his head and neck downwards, he distinctly felt the coin drop towards the glottis. A violent cough ensued, and on resuming the erect posture he felt as if the object again moved downwards into the chest. Here was an engineering difficulty, the like of which Mr. Brunel had never before encountered. The mischief was purely mechanical; a foreign body had got into his breathing apparatus, and must be removed, if at all, by some mechanical expedient. Mr. Brunel was, however, equal to the occasion. He had an apparatus constructed, consisting of a platform which moved upon a hinge in the centre. Upon this he had himself strapped, and his body was then inverted in order that the coin might drop downward by its own weight, and so be expelled. At the first experiment the coin again slipped towards the glottis, but it caused such an alarming fit of convulsive coughing and appearance of choking that danger was apprehended, and the experiment was discontinued. Two days after, on the 25th, the operation of tracheotomy was performed by Sir Benjamin Brodie, assisted by Mr. Key, with the intention of extracting the coin by the forceps, if possible. Two attempts to do so were made without success. The introduction of the forceps into the windpipe on the second occasion was attended with so excessive a degree of irritation, that it was felt the experiment could not be continued without imminent danger to life. The incision in the windpipe was, however, kept open, by means of a quill or tube, until May 13, by which time Mr. Brunel's strength had sufficiently recovered to enable the original experiment to be repeated. He was again strapped to his apparatus, his body was inverted, his back was struck gently, and he distinctly felt the coin quit its place on the right side of his chest. The opening in the windpipe allowed him to breathe while the throat was stopped by the coin, and it thus had the effect of preventing the spasmodic action of the glottis. After a few coughs the coin dropped into his mouth. Mr. Brunel used afterwards to say that the moment when he heard the gold piece strike against his upper front teeth was, perhaps, the most exquisite in his whole life. The half-sovereign had been in his windpipe for not less than six weeks." -- Quarterly Review.

ROYAL SOCIETY OF MEDICINE: OTOLOGICAL SECTION.

The next meeting of this Section will be held on January 21, 1921. Secretaries: Mr. Lionel Colledge and Mr. Norman Patterson.

ROYAL SOCIETY OF MEDICINE: LARYNGOLOGICAL SECTION.

The next meeting of this Section will be held on February 4, 1921. Secretaries: Dr. Irwin Moore and Mr. C. W. Hope.

#### SOME SPECIALIZATION.

Two Rotarian "Docs." met by chance in the Fifth District "Hostility Hut."

"Good morning, I see you are a doctor."

"Yes, are you?

"Yes-a specialist."

"So am I—the nose."
"Really?—Which side?"

The Rotarian, August, 1920.

### INDEX TO VOLUME XXXV, 1920.

#### SUBJECTS.

	PAG
Acoustic nerve tumour; operation (E. P. Poulton, W. M. Mollison)	. 333
Actinomyces in crypt of tonsils (W. D. Harmer, A. C. Stevenson)	. 114
Admoid obstruction revealed by bounding (W. D. Hailner, A. C. Stevenson)	
Adenoid obstruction revealed by bronchoscopy (Guisez)	. 59
Adenoids and appendicitis, latent, with latent sphenoidal sinusitis (P.	
Watson-Williams)	. 97
Adrenalin for treatment of vertigo (M. Vernet)	. 314
Air-passages, upper, lupus of; 128 cases (Capt. R. Webber)	. 7
——— foreign bodies in, see Foreign bodies.	
Antrum, mastoid, and lateral sinus, external location (Prentiss)	253
——— maxillary, infection of; colloidal manganese in (E. Watson	
Williams) .	199
——————————————————————————————————————	. 21
sarcoma of; radium treatment (Irwin Moore).	305
see also Sinus, maxillary.	
Aphonia, functional (J. Dundas Grant)	310
Aqueduct of Fallopius and facial paralysis (Dan McKenzie) . 135, 169.	
	1,244
Arytænoideus, paralysis of (H. J. Banks-Davis)	116
Audiometer, pitch-range, in otology (S. W. Dean, C. C. Bunch)	. 28
Auditory canal, external, and mastoid region, fibrosis of (L. W. Dean,	
M. Armstrong)	61
—— meatus, external, Vincent's angina of (A. Cheatle)	. 6
	354
Aural disability from military service, assessment of (A. Ryland)	-225
Aviation disabilities connected with the ear (Sydney Scott)	. 220
T) ' 1 (Tr) 1'	OFT
Baginsky (H.), obituary notice	351
Brunel's case of foreign body in bronchus, note on	. 384
Carrel-Dakin solution in mastoid surgery (Mahu, Moure and Sorrel)	
255, 25	6.287
Cerebro-spinal fever and sphenoidal empyema (D. Embleton).	122
Chloroma simulating mastoid disease (E. C. Lewis)	$\tilde{1}26$
Cholesteatoma and mastoid operation (J. Dundas Grant)	150
Cholesterin crystals, technique of examination for (G. W. Mackenzie) .	288
Choanæ, congenital occlusion of (Prof. Barraud)	122
Cocaine injection in tracheotomy (Sir StClair Thomson)	30
Colloideal manganese for antral infection (E. Watson-Williams)	199
——————————————————————————————————————	197
	0, 192
Cords, vocal, diagrammatic records of movements (A. Brown Kelly) .	161
fixation of; tracheotomy (E. D. D. Davis)	. 21
Cricoid (post-) region and upper end of esophagus, carcinoma of (Logan	
Turner)	34
Dacryocystitis, double (W. D. Harmer)	120
Deafness, acquired, can it lead to congenital deafness? (Macleod Yearsley)	
	$\frac{270}{263}$
——— sporadic congenital (J. K. Love) . , , , .	203
95	

386 Index.

Dontal agest involving nose (F. D. D. Davis)	PAGE 87
Dental cyst involving nose (E. D. D. Davis)	87
	193
	$\frac{133}{17}$
Diathermy in carcinoma of fauces (William Hill and Norman Patterson)  Dundas Grant (Sir James), note on	224
Dundas Grant (Sir James), note on	444
Ear complications in influenza (F. T. Hall)	189
internal, necrosis of; sequestration of labyrinth; recovery (W. M.	100
Mollison)	148
labyrinth of; Ewald's theory on endolymph currents (A. Rejtö).	176
	151
——— middle, suppuration, chronic (? pension) (J. F. O'Malley)	
(G. W. Mackenzie)	287
cholesteatoma and mastoiditis with many compli-	100
cations (Milne Dickie)	129
polypoid mass in (Lannois)	90
relation of, to aviation disabilities (Sydney Scott)	225
——————————————————————————————————————	379
semicircular canals; method of demonstrating relative position	0.1
and planes of incidence (J. D. Lithgow)	81
tick, spinose (Ornithodorus megnini, Dugès), in South Africa	
(R. Broom)	362
——— tuberculosis of, in infants (D. Guthrie)	99
vestibular nystagmus, quick phasis of (A. Rejtö)	103
Edinburgh Royal Infirmary Reports for year 1918 from Ear and Throat	
Department $7, 3$	4, 107
Empyema, sphenoidal sinus, in cerebro-spinal meningitis (E. A. Peters)	
${f E}$ pilaryngeal region, lateral pharyngotomy for exposure of large growths	
(W. Trotter)	289
Ethmoiditis, fulminating, with metastasis (Ira Frank)	23
Eustachian tube; significance in otology (D. Guthrie)	346
Ewald's theory, see Ear, labyrinth of.	
Facial paralysis and the aqueduct of Fallopius (Dan McKenzie), 135,	
169, 201, 244, 271, 290	3 995
surgical treatment (G. Fenwick)	155
	100
Torrigiani)	379
Fauces, carcinoma of; peroral excision; diathermy (W. Hill, N. Patterson)	
- pillars of; method of suturing (T. Guthrie)	102
Focal sepsis and chronic disease (S. Pern)	349
Foreign bodies in air- and food-passages, 17, 60, 125, 277, 278, 279, 280,	946
	r 900
281, 285, 309, 34 instruments for removal from lungs (Irwin Moore)	o, oot 285
body, rubber denture, in esophagus, use of galvano-cautery	400
(Claoué)	60
in skull base; bucco-pharyngeal extraction (Jacques)	
in skun base, bucco-pharyngear extraction (Jacques) .	62
Gerber (Prof. P.), obituary notice	350
Glosso-pharyngeal nerve, herpes zoster of (C. T. Neve)	224
Guaiacol as an anæsthetic (note) (Laurens).	64
	0.
Hay-fever and paroxysmal rhinorrhea; treatment (M. Agar).	312
Helio-electric methods versus tonsillectomy (T. M. Stewart)	154
Hill (W.), and St. Mary's Hospital (note) .	32
Hoarseness, paretic, simulating acute tuberculosis (L. Myers).	346
Holmes (Christian), obituary notice	158
T. G. and J. and	
Influenza, hæmorrhage in (M. A. Goldstein)	. 31
Irsay (A. Von), obituary notice	350
JOURNAL OF LARYNGOLOGY, RHINOLOGY AND OTOLOGY, future of	
(Editorial)	950
(12011011111).	353

	PAGE
Labyrinth, membranous, anatomy of (Milne Dickie).	76
Labyrinthitis, meningitis, etc.; colloidal silver injections (P. Watson-	
Williams)	197
Laryngeal nerve paralysis in tuberculosis (Irwin Moore)	118
Laryngectomy, total; indications; results (Sir C. J. Symonds)	257
Laryngo-fissure for intrinsic cancer of larynx, one year after (Sir StClair	
Thomson)	15
Laryngoscopy, indirect, digital retraction of epiglottis during (A. Ryland)	82
Larynx, adenomata (glandular tumours) of (Irwin Moore)	65
epithelioma of; "window" resection of thyroid cartilage (L. Lack)	54
extrinsic cancer of, four years after operation through side of	
neck (Sir StClair Thomson)	15
intrinsic cancer of (Sir StClair Thomson)	378
——————————————————————————————————————	
large cyst of (H. I. Schousboe)	123
——— leucoplasic papilloma of (E. Jacob)	60
papilloma of; radium and X-ray treatment (S. Jones).	113
perichondritis of (G. W. Dawson) .	19
tuberculosis of; prognostic importance (Sir StClair Thomson)	$\frac{123}{100}$
war injuries and neuroses (W. D. Harmer, H. Smurthwaite) 18	2, 183
see also Pharynx.	_
Lupus of upper air-passages; 128 cases (Capt. R. Webber)	. 7
simulated by tertiary syphilis of pharynx (Irwin Moore)	22
erythematosus, epithelioma in (W. Stuart-Low)	145
Manchester University, note on new library	192
Mastoid disease simulated by chloroma (E. C. Lewis)	126
gas bacillus infection of (W. W. Carter)	288
operation; brain abscess; further operations; recovery (W.	
Bowers)	155
—— Carrel-Dakin solution in	6, 287
bone-grafting after (Eagleton)	61
gas-embolism of lateral sinus (Baraud) .	. 221
——— in acute otitis media, indications for (Dench) .	254
——————————————————————————————————————	220
———— new dressing for wounds (Daure)	314
——————————————————————————————————————	312
answer to opponents (W. C. Bowers)	347
answer to opponents (W. C. Bowers)	314
for cholesteatoma (Sir J. Dundas Grant)	150
modified? justifiable (Kaufman)	287
structure and development; influence on inflammation (Mouret)	- 91
—— subperiosteal abscess; cure by paracentesis (Salinger).	286
Mastoidectomy, severe hæmorrhage after, in purpura (T. J. Harris)	190
toxic delirium (J. A. Robinson)	220
Mastoiditis (Major C. Holmes)	220
acute; internal jugular thrombosis; recovery (W. M. Mollison).	149
—— influenzal (Jacques, Daure)	220
subacute (Blackwell)	286
tuberculous, causing facial paralysis (W. M. Mollison).	146
value of X-ray examination (Dixon)	253
varieties of (Mouret)	92
Maxilla, superior, dental cysts of	. 193
Meningitis, cerebro-spinal, sphenoidal sinus empyema in (E. A. Peters)	11
lavage in (Bellin, Aloin and Vernet)	. 25
Meningo-encephalitis as only manifestation of mumps (T. Howard)	127
Mumps, bacteriology of (R. L. Haden)	$\frac{191}{197}$
meningo-encephalitis in (T. Howard)	. 127
Naso-pharynx, fibrous polypi of (Texier)	. 89
Navratil (Prof. von), obituary notice	350
25 <b>§</b>	

. 388 Index.

Nose, bacterial flora of, experiments on		154
——————————————————————————————————————		17
dental cyst involving floor (E. D. D. Davis)		87
papilloma of (G. W. Dawson)		19
saddle back; repair by parathn injection (J. Donelan).	•	20
septum of, submucous resection (J. A. Cavanaugh)	•	25
teratoid tumours in children (A. Brown Kelly).		15
transplantation of cartilage into (J. F. O'Malley		21
suppuration causing orbital abscess and exophthalmo	os (D. T.	
Vail)		24
tertiary syphilis; absorption of pre-maxilla (Dan McKe	enzie) .	309
and ear diseases, limitations of skiagram diagnosis	•	-31
and throat, hæmolytic streptococci in (M. S. Tongs) .	•	93
Obituary: Dr. Christian Holmes, 158; Prof. von Navratil,	350; A.	
Onodi, 350; A. von Irsay, 350; Prof. P. Gerber, 350; H. E	Baginsky,	
351; Prof. A. Politzer		381
Œsophageal strictures due to lye burns (G. F. Keiper)		221
Œsophagectasia, extreme (H. Batty Shaw)		349
see Esophagus, dilatation of.		
Esophagus, dilatation without anatomical stenosis (W. Hill).		337
upper end, and post-cricord region, carcinoma of .		34
Oleum sinapis, inhalation of, for inducing cough and expectora	ation (Sir	
J. Dundas-Grant)		308
Onodi (A.), obituary notice		350
Orbital abscess, etc., due to intranasal suppuration (D. T. Vail)		24
Osteitis of tip of petrous; lavage in meningitis (Bellin, A	loin and	
Vernet)		25
Osteomyelitis, acute, of temporal bone; operations; recov	very (H.	111
Tilley)	•	144
Otitic sclerosis, pathological physiology of (A. Raoult)	•	126
Otitis media, acute; indications for mastoid operation	1	254
mastoiditis; abducens paralysis (O. Sticl	kney) .	$\frac{29}{27}$
suppurative; early surgical intervention (C. Caldera).		27
	recovery	27
(H. Tanaka)	•	$\frac{27}{379}$
Oto-laryngological record of Italian Army Corps (S. Pusateri)		33
Otomycosis (A. Cheatle)	•	59 59
by zinc chloride (Prof. Lavrand)	•	345
by zinc chioride (1 for. Daviand)	•	040
Dalata tumous of (T. Douolos)		0.0
Palate, tumour of (J. Donelan)	•	20
Palatoplasty (Castex)	•	90
Paraffin injection in repair of nose  Pharamacal reflex (A. Cross)	•	$\frac{20}{275}$
Pharyngeal reflex (A. Croce)	•	$\frac{377}{121}$
	E D D.	121
Pharynx, oral and laryngeal, carcinoma of; early diagnosis (Davis)	Е. D. D.	321
pedunculated carcinoma of (A. Brown Kelly)	•	$\frac{321}{13}$
tertiary syphilis of, resembling lupus (Irwin Moore)	•	$\frac{16}{22}$
and larynx, nystagmoid movements in; brain condit	tions /A	. 22
Brown Kally	nons (A.	53
Brown Kelly)	•	$\frac{55}{222}$
tests for disease of (C. P. Howard)	•	380
tumour (A. W. Ormond, L. V. Cargill)	0.4	000 228 ,
sellar decompression for (W. Howarth)	94,	, 220 49
Politzer (Prof. A.), obituary notice	•	381
I officer (I tot. A.), objecting notice	•	901
Radium and X-ray treatment of papilloma of larvny		119

Reviews: Sluder's "Headaches and Eye Disorders of Nasal Origin," 62 Laurens' "Oto-Rhino-Laryngology" (Fox's translation), 63; Sin StClair Thomson's "John Coakley Lettsom, and the Foundation of the Medical Society of London," 94; Tilley's "Diseases of Nose and Throat," 95; Caldera and Balla's "Compendium of Medico-Lega Oto-Rhino-Laryngology," 127; Smith's "Anatomy and Surgery of Nose and Ear," 158; Gillies' "Plastic Surgery of Face," 316 "Medical Annual," 1920, 351; Syme's "Diseases of Nose, Throa	r f l l f f t
and Ear".  Royal Society of Medicine, Laryngological Section, 13, 53, 84, 114, 181	
210, 248, 277, 305, 33 ———————————————————————————————————	28, 160
discussion on "War Injuries and Neuroses o	. 248
Larynx"	
— Otological Section	. 144
Scabbard for adenoid instruments (B. Seymour Jones)	. 159
Sellar decompression for pituitary tumours (W. Howarth) .	. 49
Singer's nodules, incipient (Sir J. Dundas Grant)	. 307
Sinus, frontal; dangers of radical operations (P. Terrier)	. 25
——————————————————————————————————————	. 29
thrombosis (D. H. Ballon) . and mastoid antrum; external location (Prentiss)	. 348
and mastoid antrum; external location (Prentiss)	. 253
maxillary, carcinoma of (Irwin Moore)  see also Antrum, maxillary.	. 307
	3) 11
tuberculosis of (J. D. Kernan)	. 23
thrombosis, jugular phlebitis, etc. (W. S. Laurie)	. 381
Sinusitis, frontal; endo-nasal operation (Bourget)	. 345
sphenoidal. latent, in children with recurrent adenoids and appen	1-
dicitis (P. Watson-Williams)	. 97
with hypophysitis (T. R. Boggs, M. C. Winternitz)	. 121
Skiagram limitations in diagnosis of nose and ear disease (J. Guttman)	
Société Belge d'Otologie, etc., note on Annual Congress	. 224
Sphenoidal empyema and cerebro-spinal fever (D. Embleton).	. 122
Status lymphaticus and enlarged thymus gland (R. C. Newton)	. 127
Submaxillary calculus, large (Dan McKenzie)	. 85
gland suppuration (Dan McKenzie)	. 85
Teratoid tumours of nasal septum in children (A. Brown Kelly)	. 15
Thymus gland, enlarged, and status lymphaticus	. 127
Thyro-fissure; control of hæmorrhage (Irwin Moore) .	. 326
Thyroid cartilage, "window" resection of, in epithelioma of laryn	X
(Lambert Lack)	. 54
Tongue, thyroid tumour at base of (Lambert Lack)	. 84
Tonsil, sarcoma (?) of (A. Wylie) .	. 308
—— lingual, and goitre, glossodynia and focal infections (G. Sluder)	. 189
Tonsillectomy followed by dislocation of atlas (H. Swanberg).	. 188
——— mechanical and physiological considerations (H. C. Masland)	. 187
versus helio-electric methods (T. M. Stewart)	. 154
	25,378
Tonsillitis and pharyngitis after oral sepsis (H. B. Anderson).	. 124
with buccal spirochetes (Trétrôp).  Tonsils of children clinically non-tuberculous containing bacillus (R. S.	. 59
Austin)	). . 187
Trachea, tumour of; removal by peroral tracheoscopy (H. Tilley)	. 107
Tracheoscopy, peroral, for removal of tumour (H. Tilley)	. 1
Tracheotomy, tranquil, by injecting cocaine into windpipe (Sir StClai	r
Thomson	. 30
Trichotillomania with delusions of nasal origin (H. J. Banks-Davis)	. 118

Vertigo, treatment by adrenalin (M. Vernet) Vincent's angina of external auditory meatus (A. Cheatle)		314 6
X-ray examination, value of, in mastoiditis		253
AUTHORS.		
AGAR (Morley), treatment of hay-fever and paroxysmal rhinor Anderson (H. B.), tonsillitis and pharyngitis after oral sepsis Austin (R. S.), Bacillus tuberculosis in tonsils of children non-tuberculous	з.	312 124 187
BALLON (D. H.), lateral sinus thrombosis BANKS-DAVIS (H. J.), paralysis of arytænoideus .	·	348 116
		118 221 122
Bellin, Aloin and Vernet, osteitis at tip of petrous; meningitis.  Blackwell, subacute mastoiditis  Boggs (T. R.), and Winternitz (M. L.), hypophysitis with si	·	25 286 121
BOURGET (J.), endonasal operation in frontal sinusitis  BOWERS (W.), brain abscess (after mastoid); operations, recov  on opponents of radical mastoid operation		345 155 347
Brady (A. J.), abstracts  Broom (R.), spinose ear tick (Ornithodorus megnini, Dugès)  Africa	. 125, 349 in South 	362 362
Brown-Kelly (A.), three dental plates from esophagus Brunetti (F.), retention of projectile in nose	•	309 345
CALDERA (C.), early surgical intervention in otitis  and DESDERI, experiments on nasal flora and SANTI, modifications of nasal flora from plugging.	· · · · · · · · · · · · · · · · · · ·	27 154 153
CALICETI (P.), larvæ of Sarcophaga carnaria in the ear CARGILL (L. V.), hypopituitarism.  CARTER (W. W.), gas bacillus infection of mastoid.	·	379 223 288
CASTEX, palatoplasty CAVANAUGH (J. A.), submucous resection of nasal septum CHEATLE (A.), otomycosis  Vincent's angina of external auditory meatus	· .	90 25 33
CLAOUÉ, rubber denture in esophagus; use of galvano-cautery CLAVAND (D.), lateral sinus endophlebitis without thrombosis COLLEGGE and EWART, esophagotomy for foreign bodies		$\begin{array}{c} 6 \\ 60 \\ 29 \\ 125 \end{array}$
CROCE (A.), researches on pharyngeal pharynx  DAVIS (E. D. D.), dental cyst involving nose	•	377 87
early diagnosis of pharyngeal carcinoma fixation of both vocal cords; tracheotomy		321 21 314
DAWSON (G. W.), papilloma of nose	•	19 19 28
—— and Armstrong (M.), fibrosis of external auditory of mastoid region		61 254
DICKIE (J. K. Milne), abstracts 27, 93, 121-2, 15 ————————————————————————————————————	3-4, 345, 3°	$\begin{array}{c} 76 \\ 129 \end{array}$
Dixon, value of X-ray examination in mastoiditis	•	253

Index.	391
DONELAN (J.), presidential address at Laryngological Section	PAG . 248
repair of nose by paraffin injection	. 20
— tumour of palate	. 20
DUNDAS-GRANT (Sir James), functional aphonia	. 310
incipient singer's nodules .	. 307
inhalation of oleum sinapis for inducing cough and expecto	ration 308
inhalation of oleum sinapis for inducing cough and expecto obituary notice of Prof. Politzer radical mastoid operation for cholesteatoma .	. 381
radical mastoid operation for enclesteatoma	. 150
EAGLETON, bone-grafting after mastoid operation	01
Embleton (D.), sphenoidal empyema and cerebro-spinal fever	. 61 . 122
Fenwick (G.), surgical treatment of facial paralysis .	122
FOSTER (B.), local anæsthetic for tonsillectomy in adults	. 155
	. 125 9,89–93, 126,
For (R.), treatment of ozena by nasal functional re-education	
FRANK (Ira), fulminating ethmoiditis with metastasis .	. 59
Frank (17a), 1 diminating ethinolation with metastasis  Frank (J. S.), abstracts, 23–32, 61–2, 127, 155, 189–92, 221, 253–6, 2	. 23
French (J. Gay), foreign bodies in esophagus	
r RENCH (J. Gay), foreign boutes in asopinagus	. 280
GILL (E. G.), enucleation of tonsils with local anæsthesia .	. 378
	154, 187-91
GOLDSTEIN (M. A.), hæmorrhage in epidemic influenza	31
Grazzi (V.), can granular pharyngitis be cause of "febricula"?	. 121
Guisez, adenoid obstruction revealed by bronchoscopy	. 59
GUTHRIE (D.), abstracts	22, 224, 346
aural tuberculosis in infants	. 99
——————————————————————————————————————	. 346
GUTHRIE (T.), abstracts 123,	127, 380-1
method of suturing pillars of fauces	. 102
GUTTMAN (J.), limitations of skiagram diagnosis in nose and ear di	seases 31
HADEN (R. L.), bacteriology of mumps	101
HALL (F. T.), aural complications of influenza	. 191
HARMER (W. D.), double dacryocystitis	. 189 . 120
and Stevenson (A. C.), actinomyces in crypt of tonsil	. 182
HARRIS, end-results of radical mastoid operation	. 114 . 314
HARRIS (T. J.), severe hæmorrhage after mastoidectomy in purpu:	ra . 190
HASTINGS (S.), tooth-plate in esophagus; division by shears.	. 277
HILL (F. T.), lateral sinus hæmorrhage after mastoid operation	. 220
H <sub>1LL</sub> (W.), dilatation of esophagus without anatomical stenosis	. 337
extreme alar collapse	. 17
and Patterson (N.), carcinoma of fauces; peroral exc	ision ·
diathermy	. 17
Holmes (Major C.), mastoid cases	. 220
HOLMGREN (G.), foreign body in esophagus	. 380
HOWARD (C. P.), functional diagnosis of polyglandular disease	. 380
HOWARD (T.), meningo-encephalitis in mumps	. 127
HOWARTH (W.), sellar decompression for pituitary tumours .	. 49
HUTCHISON (A. J.), abstracts	25, 123
Ti con (E) nanillomatous lawanesal lavoonlabia	<b>C</b> O
JACOB (E.), papillomatous laryngeal leucoplakia	. 60
JACQUES, projectile in skull base; bucco-pharyngeal extraction	. 62
and DAURE, influenzal mastoiditis	. 220
JONES (S.), treatment of papilloma of larynx by radium and X ray	
KAUFMAN, is a modified radical operation justifiable?	. 287
Keiper (G. F.), esophageal strictures due to lye burns .	. 221

392 Index.

	PAGE
Kelly (A. Brown-), brain from case of nystagmoid movements in	
pharynx and larynx.	53
—— pedunculated carcinoma of pharynx	13
simple diagrammatic records of vocal cord movements	161
— teratoid tumours of nasal septum	15
Kernan (J. D.), tuberculosis of sphenoidal sinuses	23
T. ar (II Tambout) onitholisms of lawren removed by "window"	
LACK (H. Lambert), epithelioma of larynx removed by "window"	¥ i
resection of thyroid cartilage	54
thyroid tumour at base of tongue	84
Lannois, polypoid mass in ear	90
LAVRAND (Prof.), treatment of ozena by zinc chloride	345
Lewis (E. C.), chloroma simulating mastoid disease.	126
LOVE (J. K.), origin of sporadic congenital deafness.	263
LITHGOW (J. D.), method of demonstrating relative position and planes	
of incidence of the semicircular canals	81
Mid-marrow (O. A.) at the final delition of Theorem 1 Million to December 1	
M'ARTHUR (G. A.), statistical tables of Ear and Throat Department,	107
Royal Infirmary, Edinburgh .	107
McKenzie (Dan), absorption of premaxilla in tertiary syphilis	309
abstracts	312
large submaxillary calculus	85
submaxillary gland suppuration	85
the aqueduct of Fallopius and facial paralysis, 135, 169, 201, 244,	
271, 296	
MACKENZIE (G. W.), pathology of chronic middle-ear suppuration	287
——— technique of examination for cholesterin crystals	288
Mahu (G W.), application of Carrel method in acute mastoiditis .	255
Masland (H. C.), tonsillectomy	187
MAXTED (G.), malignant disease of pituitary body	222
Mollison (W. M.), acute mastoiditis; internal jugular thrombosis;	
recovery	149
—— facial paralysis from tuberculous mastoiditis	146
	148
——————————————————————————————————————	-10
MOORE (Irwin), adenomata (glandular tumours) of larynx	65
	307
foreign bodies in air- and food-passages, recorded at Section of	00,
Laryngology since 1908	281
——————————————————————————————————————	285
recurrent laryngeal nerve paralysis in tuberculosis	118
	$\frac{110}{305}$
tertiary syphilis of pharynx resembling lupus	22
thyrofissure, control of endolaryngeal hamorrhage	326
MOURET, reflections on mastoiditis	
structure and development of mastoid; influence on inflammation	92
	91
Myers (L.), paretic hoarseness simulating acute tuberculosis.	346
NEVE (C. T.), herpes zoster of glosso-pharyngeal nerve	224
NEWTON (R. C.), enlarged thymus gland and status lymphaticus	127
	121
O'MALLEY (J. F.), transplantation of cartilage into septum	21
Ormond (A. W.), pituitary tumour.	$\frac{-5}{94}$
	01
Pern (S.), association of chronic disease with focal sepsis	349
Peters (E. A.), sphenoidal sinus empyema in cerebro-spinal meningitis	11
Poulton (E. P.) and Mollison (W. M.), acoustic nerve tumour, opera-	
tion	333
PRENTISS, external location of lateral sinus and mastoid antrum	253
Pusateri (S.), otolaryngological record of Italian army corps.	379
· ·	,,,,
RAOULT (A.), pathological physiology of otitic sclerosis	126

Index. 393

•		
Rejtö (A.), Ewald's theory concerning endolymph currents Robinson (J. A.), toxic delirium following mastoidectomy Rose (F. A.), foreign body (nut-shell) in trachea		176 220 17
RYLAND (Archer), abstracts  ———————————————————————————————————	. 94, 222-4, 	349 354 82
		304
Salinger, cure of subperiosteal abscess of mastoid by paracel Schousboe (H. I.), large cyst of larynx	atesis .	$\begin{array}{c} 286 \\ 123 \end{array}$
SCOTT (Sydney), the ear in relation to disabilities in flying Shaw (H. Batty), extreme esophagectasia.		$\begin{array}{c} 225 \\ 349 \end{array}$
SLUDER (G.), lingual tonsil and goitre, glossodynia, and focal	$\inf_{ ext{ctions}}$	189 312
SMITH (M.), radical mastoid operation SMURTHWAITE (H.), war neuroses.		183
SOURDILLE (M.), dental cysts of superior maxilla STEWART (T. M.), tonsillectomy versus halio-electric methods	• •	193 154
STICKNEY (O.), abducens paralysis in otitis with mastoiditis STUART-LOW (W.), epithelioma in patch of lupus erythematos	 us .	$\begin{array}{c} 29 \\ 145 \end{array}$
SWANBERG (H.), anterior dislocation of atlas after tonsillecton SYMONDS (Sir C. J.), total laryngectomy; indications; results	ny .	$\frac{188}{257}$
TANAKA (H.), otitis media; sinus thrombosis, etc.; operation		27
TERRIER (P.), dangers of radical frontal operations.	·	25 89
TEXIER, naso-pharyngeal fibrous polypi THOMSON (Sir StClair), abstracts	· .	30
	•	$\frac{15}{378}$
——————————————————————————————————————	· .	$\begin{array}{c} 15 \\ 123 \end{array}$
tranquil tracheotomy by injecting cocaine in windpipe TILLEY (H.), acute osteomyelitis of temporal bone; operations		$\begin{array}{c} 30 \\ 144 \end{array}$
large malignant growth of antrum; removal. removal of intra-tracheal tumour by peroral tracheose	opv .	$\frac{21}{1}$
Top (Hunter), pin in bronchiole, coughed up later . ————————————————————————————————————	•	$\begin{array}{c} 278 \\ 279 \end{array}$
Tongs (M. S.), hemolytic streptococci in nose and throat		93 379
TORRIGIANI (C. A.), shell-burst paralysis of facial and other I TRETROP, tonsillitis with buccal spirochetes		59
TROTTER (W.), lateral pharyngotomy for growth in epilaryng TURNER (Logan), carcinoma of post-cricoid region and upp		289
esophagus		34
VAIL (D. T.), orbital abscess and exophthalmos due to suppuration	intranasal	24
VERNET (M.), abstracts	· .	$\frac{314}{314}$
WAGGETT (E. B.), and the Royal Society of Medicine (corresp WATSON-WILLIAMS (E.), antral infection and manganese		$\begin{array}{c} 256 \\ 199 \end{array}$
WATSON-WILLIAMS (P.), latent sphenoidal sinusitis in childre current adenoids and appendicitis	en with re-	97
Webber (Capt. R.), lupus of upper air-passages, 128 cases Whale (H. Lawson), abstracts	. 29, 220–1	$\begin{array}{c} 7 \\ 345 \\ 277 \end{array}$
WYLIE (A.), sarcoma (?) of left tonsil	: :	308
YEARSLEY (Macleod), abstracts  can acquired deafness lead to congenital deafness.	.123-6, 220	, 378 270

ADLARD AND SON AND WEST NEWMAN, LTD., IMPR., LONDON AND DORKING.

#### VOL. XXXV.—1920.

THE

# JOURNAL OF LARYNGOLOGY, RHINOLOGY, & OTOLOGY:

A RECORD OF CURRENT LITERATURE

RELATING TO

THE THROAT, NOSE, AND EAR.

PUBLISHED MONTHLY.

# nndon:

ADLARD & SON & WEST NEWMAN, LTD.

BARTHOLOMEW CLOSE, E.C.

ENTERED AT STATIONERS' HALL.

## THE JOURNAL OF LARYNGOLOGY, RHINOLOGY, AND OTOLOGY.

#### Founded in 1887 by MORELL MACKENZIE and NORRIS WOLFENDEN.

#### EDITORIAL COMMITTEE:

SIR CHAS. A. BALLANCE, K.C.M.G., C.B., M.V.O., F.R.C.S. (London). (Pres. Otol. Sect. R.S.M.)

H. S. BIRKETT, C.B., M.D.

Brig. Gen. C.A.M.C. (Montreal).

A. BROWN KELLY, D.SC., M.D. (Glasgow).

A. CHEATLE, F.R.C.S.

(Pres. Otol. Sect. Internat. Cong.)

J. S. FRASER, M.B., F.R.C.S.E. (Edinburgh).

SIR JAMES DUNDAS GRANT, K.B.E., M.A., M.D., F.R.C.S. (London).

WILLIAM HILL, M.D. (London).

W. Jobson Horne, M.A., M.D., M.R.C.P. (London). (Pres. Laryng. Sect. R.S. M.)
J. Macintyre, M.B., C.M. (Glasgow).
Sir W. Milligan, M.D., M.Ch. (Manchester).
Sir StClair Thomson, M.D., F.R.C.S. (London). (Pres. Laryng. Sect. Internat. Cong.)
Herbert Tilley, M.D., F.R.C.S. (London).
Logan Turner, M.D. (Edinburgh).
E. B. Waggett, D.S.O., M.B.
P. Watson-Williams, M.D. (Bristol).
Macleod Yearsley, F.R.C.S. (London).

#### EDITOR:

DAN MCKENZIE, M.D., F.R.C.S.E. (London).

#### ABSTRACTS EDITOR:

W. D. HARMER, M.C.(Cantab.), M.B., F.R.C.S.(London).

#### SUB-EDITOR:

ARCHER RYLAND, F.R.C S.E. (London).

#### WITH THE CO-OPERATION OF THE STAFF OF ABSTRACTORS:

Drs. Brady (Sydney, N.S.W.), John Darling (Edinburgh),

J. K. MILNE DICKIE (Edinburgh), DONELAN (London), CLAYTON FOX (London),

Perry Goldsmith (Toronto), Thos. Guthrie (Liverpool), A. Hutchison (Brighton),

J. D. LITHGOW (Edinburgh), A. McCall (Bournemouth),

CHICHELE NOURSE (London), KNOWLES RENSHAW (Manchester),

LINDLEY SEWELL (Manchester), ALEX. R. TWEEDIE (Nottingham),

C. E. WEST (London), G. HAROLD L. WHALE (London),

WRIGHT (Bristol), and WYLIE (London).

#### AND THE ASSISTANCE OF

MR. GEORGE BADGEROW (London), DRS. GRAZZI (Florence),

A. BROWN KELLY (Glasgow), E. LAW (London),

IRWIN MOORE (London), Holder Mygind (Copenhagen), D. Paterson (Cardiff),

URBAN PRITCHARD (London), F. A. Rose (London), A. SANDFORD (Cork),


SENDZIAK (Warsaw), RAYMOND VEREL (Aberdeen),

E. WAGGETT (London), SIR R. Woods (Dublin).

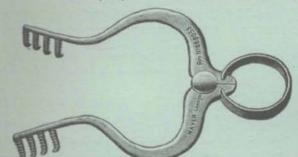
#### A NEW HEAD LAMP.

Devised by GILBERT CHUBB, M.B., D.Sc.Lond., F.R.C.S.Eng.





An improved lamp on the Klar principle; fitted with unbreakable mirror of speculum metal; easily adjusted and economical in use. (Vide Lancet, March 13th, 1920.)



#### A MASTOID RETRACTOR

Designed by B. SEYMOUR JONES, F.R.C.S., Surgeon, Birmingham Ear and Throat Hospital.

A simple self-retaining spring retractor; easily placed in position and removed and not liable to slip when in use.

#### A TONGUE HOLDER & DEPRESSOR for Tonsillectomy.

Suggested by JAMES DONELAN, Ch.M., M.B.

When removing the tonsils by dissection this tongue forceps has been found useful. The points are inserted transversely and well back in the dorsum of the tongue, which is depressed so as to give a good view and free the respiratory passages.



Particulars on application to

agens Phelps


CHIRON HOUSE. 59 & 61, New Cavendish St., LONDON, W. 1.

Telephone: MAYFAIR 6320 (2 lines).



Telegrams: "TREPHINE, WESDO, LONDON." CHIRON HOUSE,
59-61, New Cavendish St.,
London, W. 1.






# Chiron Examination Lamp (Regd.)

The Chiron Lamp has been approved by many leading Specialists, and we have no hesitation in recommending it as superior to any lamp yet produced. The Burner of the  $\frac{1}{2}$ -Watt type, of special design, gives a brilliant illumination of about 200 candle-power.

### TONSIL PASTE APPLICATOR.

Devised by IRWIN MOORE, M.B., C.M.Edin., Surgeon to the Throat Hospital, Golden Square.





Vide "The Treatment of Enlarged or Diseased Tonsils in Cases where Surgical Procedures are Contra-indicated" (Fournal of Laryngology, October, 1919).