A DIRECT METHOD TO MEASURE ¹⁴CO₂ LOST BY EVASION FROM SURFACE WATERS

M F Billett¹ • M H Garnett² • S M L Hardie^{2,3}

ABSTRACT. Recent methodological advances in the use of zeolite molecular sieves for measuring the isotopic signature of CO_2 have provided the opportunity to make direct measurements of ${}^{14}CO_2$ in various field situations. We linked a portable molecular sieve/pump/IRGA system to a floating chamber to demonstrate the potential of the method to quantify the isotopic signature ($\delta^{13}C$ and ${}^{14}C$) of CO_2 lost by evasion (outgassing) from surface waters. The system, which was tested on a peatland stream in Scotland, involved 1) an initial period of scrubbing ambient CO_2 from the chamber, 2) a period of CO_2 build-up caused by surface water evasion, and 3) a final period of CO_2 collection by the molecular sieve cartridge. The field test at 2 different sites on the same drainage system suggested that the results were reproducible in terms of $\delta^{13}C$ and ${}^{14}C$ values. These represent the first direct measurements of the isotopic signature of CO_2 lost by evasion from water surfaces.

INTRODUCTION

Surface waters in parts of the world are potentially significant flux pathways for CO_2 transport to the atmosphere; this has raised interesting questions about the nature and origin of CO_2 in terrestrial aquatic systems. In the Amazon Basin, evasion of CO_2 from wetlands is thought to account for 0.5 Gt C yr⁻¹ and may represent a significant proportion of the "missing" C in the global carbon cycle (Richey et al. 2002). Recent isotopic data have confirmed that the CO_2 is mainly derived from respiration of young (<5 yr) allochthonous organic matter (Mayorga et al. 2005); this highlights the important role that isotopes can play in establishing key terrestrial C pathways (Grace and Malhi 2002). Streams and lakes associated with northern peatlands are also typically supersaturated with CO_2 (Kling et al. 1991), which is almost wholly lost to the atmosphere by evasion. Initial measurements at 2 Scottish peatland sites (Hope et al. 2001; Billett et al. 2004) suggests that the flux is significant and may be comparable to other flux terms in the peatland C cycle.

The ease of collecting streamwater dissolved and particulate organic carbon (DOC and POC) samples coupled with the use of accelerator mass spectrometry (AMS) means that natural abundance ¹⁴C data are providing a significant amount of information about the age of organic carbon in surface waters. These data suggest that most, but not all, DOC in streamwater is modern (post-bomb, ¹⁴C-enriched) carbon (Schiff et al. 1997; Raymond and Bauer 2001a,b; Palmer et al. 2001). Older DOC with depleted ¹⁴C values appear to be derived from catchments like the Hudson River characterized by a higher degree of disturbance of the soil C pool (Raymond and Bauer 2001a). Data for rivers draining into the North Atlantic suggest that POC is ¹⁴C-depleted, with ¹⁴C ages ranging from modern to 4763 BP (Raymond and Bauer 2001a).

In contrast to DOC and POC and with the exception of the work by Mayorga et al. (2005), relatively little is known about the origin of CO_2 in streams and rivers. Methodological constraints have restricted isotopic studies of streamwater CO_2 , which have been based on an acidification step that converts all the dissolved inorganic carbon (DIC) to CO_2 , which is then captured cryogenically. This indirect "gas stripping" method, based on a procedure developed for seawater (Kroopnick et al. 1970; Kroopnick 1974), has been used to study the ¹³C composition of DIC in freshwaters and large river estuaries (Quay et al. 1992; Pawellek and Veizer 1994; Yang et al. 1996; Atekwana and Krishnamurthy 1998; Palmer et al. 2001). It has also been used to study ¹⁴CO₂ evolution from ¹⁴C labeled

¹Centre for Ecology and Hydrology, Bush Estate, Penicuik, Midlothian, EH26 0QB, United Kingdom.

²Natural Environment Research Council (NERC) Radiocarbon Laboratory, Rankine Avenue, Scottish Enterprise Technology Park, East Kilbride, G75 0QF, United Kingdom.

³Centre for Ecology and Hydrology, Library Avenue, Bailrigg, Lancaster, LA1 4AP, United Kingdom.

62 *M F Billett et al.*

organic substrates (e.g. Taylor et al. 1981). A recent paper by Mayorga et al. (2005), which presents ¹⁴C and ¹³C isotopic composition data for CO₂, is based on IRMS and AMS analysis of cryogenically purified CO₂ stripped after acidification of preserved water samples. The main difficulty with this indirect "gas stripping" method is that the isotopic composition of CO₂ lost by evasion is calculated and makes a number of assumptions about equilibrium reactions involving the various forms of DIC in streamwater (HCO₃⁻, CO₃^{2–}, free CO₂). The composition of DIC in freshwater is strongly pH dependent and is derived from a variety of sources, such as weathering, in-stream respiration of organic matter, soil inputs of CO₂, and atmospheric invasion of CO₂ (Wetzel 1983). There is a need to develop a direct method, which does not involve chemical manipulation of water samples, to both age and source the origin of CO₂ lost by evasion from water surfaces.

The method presented here uses a combination of a floating chamber and zeolite molecular sieves to trap sufficient CO_2 for AMS analysis. Molecular sieves have been used successfully to trap CO_2 (e.g. Bauer et al. 1992; Bol and Harkness 1995), and the method described below is based on a system designed and tested for portable use in the field (Hardie et al. 2005). The method was tested at 2 sites on Black Burn, a peatland stream draining Auchencorth Moss, located 17 km SW of Edinburgh (central Scotland). The catchment (335 ha) is the site of a major study of evasion from surface waters and is characterized at its outlet by low pH (mean 4.7), high TOC (mean 40.7 mg L⁻¹) drainage waters (Billett et al. 2004).

METHODS

Samples for the isotopic determination of CO_2 lost by evasion from surface waters were collected by linking a portable zeolite molecular sieve/pump/IRGA (infrared gas analyzer) system (Hardie et al. 2005) with a floating chamber (Figure 1). The latter consists of a 1-kg brown opaque injection molded polypropylene box supplied by H C Slingsby plc (UK), external dimensions 30.5 cm (length), 30.5 cm (width), and 15.2 cm (height). The base of the box (volume: 9464 cm³; basal area: 728 cm²) has a 1-cm-wide lip, making it both stable and easier to form an effective seal with the water surface. Four holes were drilled into "spines" at the corners of the box to enable it where necessary to be held in position at a specific location on the water surface. The sealed chamber has sufficient volume to float freely without any buoyancy aid. To maintain the seal between the chamber and the water surface, the base of the chamber is submerged 2–3 cm below the water level; this decreases the "effective volume" of the floating chamber to ~9000 cm³. Two auto-shutoff Quick CouplingsTM (Colder Products Company, USA) were fitted into holes drilled 10 cm from the opposite corners of the upper chamber surface to allow gas to be pumped in and out of the floating chamber.

Subsequent to the use of the above floating chamber, we have found that in higher flow and windier conditions (greater water turbulence) a more stable chamber is necessary to maintain an effective seal with the water surface. We have been successfully using a chamber (supplied by H C Slingsby plc) with a rectangular (rather than square) base with the following external dimensions: 45.5 cm (length), 30.5 cm (width), and 15.2 cm (height). The chamber has a volume of 15,400 cm³ and a basal area of 1141 cm².

Gas transfer between the stream surface and the atmosphere is controlled by the difference in gas concentration and turbulence at the air-water interface (Liss and Slater 1974); the latter caused by factors such as wind shear or, more importantly, streambed roughness and gradient. Locating the floating chamber close to zones of natural (or man-made) turbulence will selectively sample areas of the stream surface with high rates of degassing, and increase the amount of CO_2 available for trapping by the molecular sieve.

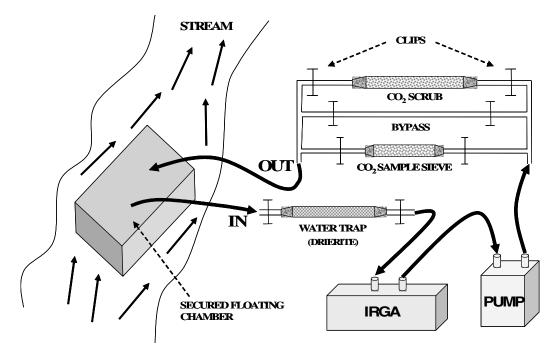


Figure 1 Schematic diagram to show the attachment of the floating chamber with the molecular sieve sampling system in the field.

The floating chamber is connected to a closed-loop sampling system, which first scrubs atmospheric CO_2 from the chamber, allows it to build up in the chamber, and then traps CO_2 lost by evasion from the water surface using a zeolite molecular sieve cartridge containing a type 13X molecular sieve (BDH, UK) (Figure 1). Initially, air from the chamber is drawn through a water trap (drierite; Alfa Aesar, Germany) into a portable IRGA (PP Systems, UK) and then out via a lightweight pump (flow rate ~600 mL min⁻¹) through a soda lime CO_2 scrub cartridge before re-entering the floating chamber through the second auto-shutoff coupling. A series of *T* pieces and WeLoc[®] clips (Scandinavia Direct, UK) allow the CO_2 scrub to be isolated after 30 min during which time 2 chamber volumes of air (18 L) have circulated through the system. CO_2 is then allowed to build up in the chamber as the air passes through an inert bypass cartridge; the rate of build-up can be continuously monitored by the inline IRGA. After a sufficient period of CO_2 build-up in the chamber (a function of the evasion rate), the zeolite molecular sieve cartridge is switched inline and the CO_2 trapped. The sampling time is a function of the rate of CO_2 build-up inside the chamber.

To test reproducibility and CO_2 recovery rates, the whole system was field tested on 13 August 2004 at Black Burn. Duplicate samples were collected from 2 sites (5 and 5A) located 750 m apart on the main stream channel (Figure 2). Evasion rates have been measured on 3 occasions at 5 different points along the main stream channel between January–August 2005 as part of a wider program of measurements in UK peatland streams. These results are presented to show how the ${}^{13}C/{}^{14}C$ "test" sites fit into the overall downstream spatial patterns in CO_2 evasion rates along Black Burn.

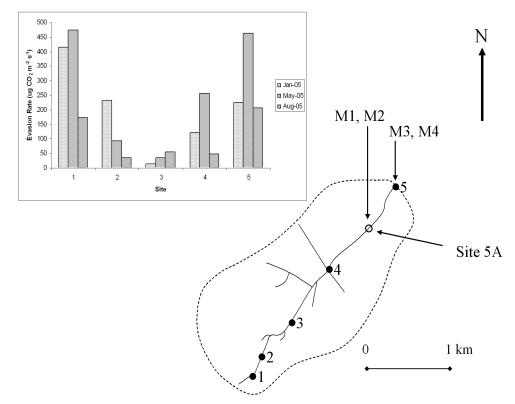


Figure 2 Location of the 2 sampling sites (5 and 5A) within the Auchencorth catchment and the variation in evasion rates along the length of Black Burn.

RESULTS

Evasion rates on the main stream channel at Auchencorth Moss varied from 14 to 475 μ g CO₂ m⁻² s⁻¹, with the lowest values occurring in the central part of the catchment where the stream is deep and slow flowing (Figure 2). Downstream trends exhibit significant and consistent spatial variation on different sampling occasions, temporal variation being strongly related to stream flow.

Figure 3 illustrates the changes in CO_2 concentrations occurring during the collection of the 4 "test" samples and demonstrates the 3 stages in the procedure: scrubbing, CO_2 build-up, and sampling. At both sites, CO_2 was scrubbed from the system for 30 min, sufficient time to allow 2 chamber volumes to be circulated through the system. At Site 5A, scrubbing was related to an increase in CO_2 concentrations because CO_2 was evaded from the stream surface faster than it was removed by the soda lime trap. At Site 5, CO_2 concentrations decreased because the evasion rate was lower. Following scrubbing, the rate of CO_2 increase can be used to calculate the evasion rate (knowing the chamber volume and surface area). This was significantly higher at Site 5A (Table 1), with chamber CO_2 concentrations reaching 1055 and 1155 ppmv within 10 min after the start of the build-up period.

We aimed to trap ~10 mL of CO₂ for each sample to provide sufficient material for AMS ¹⁴C analysis, ¹³C measurement, and to archive a sub-sample. Since previous tests have shown that the molecular sieve cartridges strip all the CO₂ from the airstream (Hardie et al. 2005), the amount of time to collect the required CO₂ was determined from the pump rate and chamber CO₂ concentration. For example, in the case of sample M1, the CO₂ concentration after CO₂ build-up was ~1000 ppmv;

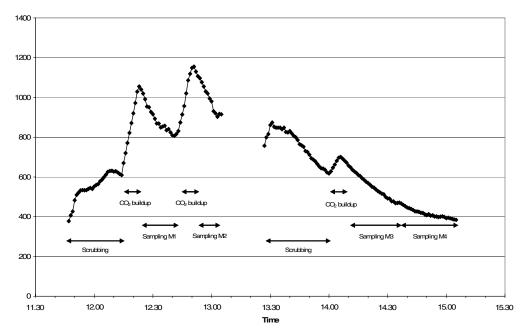


Figure 3 Temporal changes in CO_2 concentration during scrubbing, build-up, and sampling of CO_2 during the testing of the method.

Lab code (SUERC-)	Sample identifier	Site	14 C enrichment (% Modern ±1 σ)	Conventional ${}^{14}C$ age (yr BP ±1 σ)	$\begin{array}{l} \delta^{13}C_{VPDB}\% \\ (\pm 0.1) \end{array}$	CO ₂ recovered (mL)	CO_2 evasion rate (µg $CO_2 m^{-2} s^{-1}$)
5930	M1	5A	83.44 ± 0.30	1454 ± 29	-21.0	9.9	203
5933	M2	5A	83.56 ± 0.30	1443 ± 29	-21.1	8.6	147
5934	M3	5	89.94 ± 0.29	852 ± 26	-21.0	8.2	60
5937	M4	5	88.76 ± 0.29	958 ± 26	-21.6	6.5	nd

 Table 1 Isotopic data and evasion rates at the 2 test sites.

https://doi.org/10.1017/S0033822200035396 Published online by Cambridge University Press

therefore, at a pump rate of ~600 mL min⁻¹, approximately 0.6 mL min⁻¹ CO₂ would be sampled, and so the total required sampling time was ~17 min. However, due to CO₂ trapping on the molecular sieve, the CO₂ concentration in the chamber progressively decreased (Figure 3) and a slightly longer sampling time was required; for sample M1 we collected a total of 9.9 mL CO₂ in 18 min. The higher chamber CO₂ concentration for sample M2 permitted a shorter sampling time (12 min), but since the evasion rates were lower at Site 5, CO₂ collection in cartridges M3 and M4 took longer (30 min on both occasions).

The molecular sieve cartridges containing the sample require no special storage and were returned to the NERC Radiocarbon Laboratory for processing. The CO_2 was collected from each sieve cartridge by heating (500 °C) and cryogenically collecting the CO_2 released on a purpose-built vacuum rig (full details of the method are provided by Hardie et al. 2005). A sub-sample of the CO_2 was graphitized using Fe-Zn reduction and underwent ¹⁴C measurement on the 5MV AMS at the Scottish Universities Environmental Research Centre (Xu et al. 2004). A further sub-sample was analyzed for ¹³C concentration using the NERC Radiocarbon Laboratory's IRMS (VG Optima, UK).

¹³C concentrations are reported using the delta notation with ¹³C/¹²C variations relative to the international standard Vienna Pee Dee Belemnite (VPDB), described by the following equation:

$$\delta^{13}C(\%) = ({}^{13}C/{}^{12}C)_{\text{Sample}} - ({}^{13}C/{}^{12}C)_{\text{VPDB}} \times 1000({}^{13}C/{}^{12}C)_{\text{VPDB}}$$

¹⁴C results were expressed as % Modern and conventional ¹⁴C age, having been normalized to a δ^{13} C of -25% (Stuiver and Polach 1977).

Table 1 shows that between 6.5 and 9.9 mL of CO₂ was recovered from the molecular sieve cartridges for the 4 test samples. The replicate samples from Site 5A (M1 and M2) had identical (<1 σ) ¹⁴C ages and ¹³C concentrations; however, there was a slight difference between the replicates (M3 and M4) from Site 5. The 2- σ ranges for both the ¹⁴C and ¹³C values just failed to overlap. The ¹⁴C age of the evaded CO₂ differed far more between the 2 sampling locations; the mean age for samples from Site 5A was ~1450 BP, whereas 750 m downstream at Site 5 the age of the CO₂ was 500 to 600 yr younger.

DISCUSSION AND CONCLUSIONS

While floating chambers have been extensively used to measure gas release rates from lakes, estuaries, rivers, and streams (e.g. MacIntyre et al. 1995; Richey et al. 2002; Borges et al. 2004), the recent development and testing of a portable field system using zeolite molecular sieve cartridges (Hardie et al. 2005) has provided the opportunity to make a methodological step in the isotopic analysis of CO_2 lost by evasion from water surfaces. This avoids the need for sample acidification and can be carried out entirely in the field. The direct collection and analysis of CO₂ outgassed from the water surface allows this flux to be largely disconnected from the other components of dissolved inorganic carbon in streamwater. This is one of the main problems associated with indirect methods, in which the isotopic composition of CO_2 gas in equilibrium with DIC can be calculated assuming that a steady state or quasi-steady state exists between evaded CO_2 and CO_2 produced by withinstream production (Mayorga et al. 2005). Although a dynamic equilibrium exists between HCO₃-, CO₃²⁻, and free CO₂ in streamwater of low pH and high DOC (such as that characteristic of peatland drainage systems), most of the DIC is present in the form of free CO₂ (Wetzel 1983). A method that avoids chemical manipulation of the carbonate system and does not makes assumptions about equilibrium kinetics is therefore preferable and more likely to provide isotopic data that directly links CO_2 lost by evasion to its sources. The method may also be applied to a range of biogeochemically different aquatic environments, including high pH systems where carbonate dissolution is an important component of the equilibrium dynamics of DIC.

The data presented in Table 1 lists the first direct measured values of δ^{13} C and 14 C of CO₂ lost by evasion from water surfaces. The data demonstrate the reproducibility of the method; despite the replicates from Site 5 just failing to overlap at 2 σ , the other set of replicates had identical 13 C and 14 C contents at the <1- σ level. A possible reason for the small difference in the carbon isotope contents of the replicates from Site 5 could be due to inadequate scrubbing of the chamber prior to allowing the CO₂ to build up. This would result in a small component of atmospheric CO₂ contributing to the first samples in each pair of replicates from the 2 sites (i.e. M1 and M3). Given a pump rate of 600 mL min⁻¹ and assuming complete removal of the CO₂ from the gas stream, we calculated that scrubbing the equivalent of 2 chamber volumes would leave an estimated ~0.40 mL of atmospheric CO₂ in the chamber (assuming the chamber had an initial atmospheric CO₂ concentration of 380 ppm). Using mass balance and assuming an atmospheric ¹⁴C concentration of ~107% Modern (Levin and Kromer 2004) and ¹³C of -9‰, we can correct the first replicate of each of the 2 sets of samples for this possible source of contamination. For sample M1, the correction resulted in a slightly older ¹⁴C age (1550 ± 29 BP) and a shift in the ¹³C value to -21.5%; however, the results remain identical (at <2 σ) to those of the replicate M2. When the results for M3 are corrected for this small amount of contamination, the new results (¹⁴C age of 930 ± 26 BP and ¹³C of -21.6%) become identical to the replicate (M4) at the <1- σ level. Consequently, we consider that a greater amount of chamber air should be scrubbed prior to the CO₂ build-up stage, and recommend a minimum of the equivalent of 5 volumes be scrubbed. Although this would lead to a longer scrubbing period in the field, this can be reduced by using a pump with a flow rate greater than 600 mL min⁻¹.

Interestingly, the ¹⁴C results suggest that the CO₂ is relatively old. This implies that the CO₂ is either derived from deep (old) peat or that it contains the signature of carbonates that are known to occur in thin bands beneath the peat bog. Peat has been accumulating at Auchencorth Moss since the end of the last ice age (~10,000 BP) and reaches up to 10 m in thickness. The possibility that the CO₂ is derived from the peat is also supported by the δ^{13} C values, which are all very similar and consistent with an allochthonous, soil-derived source for CO₂. The values also fall in the middle of the range of values (-17.2 to -25.2‰) reported for soil atmosphere CO₂ samples collected from deep peat and riparian soil in the Brocky Burn catchment, NE Scotland (Palmer et al. 2001). Clearly, more data are required to investigate this further; the main aim here is to present the method rather than to hypothesize further about the origins of CO₂ lost by evasion from peatland surface waters.

In conclusion, the ability to ¹⁴C date CO_2 lost by evasion from surface waters and in other atmospheric samples using zeolite molecular sieves linked to a suitable collection system has the potential to improve our understanding of the C cycle; specifically, the technique is able to identify different sources of ¹⁴C-enriched or depleted atmospheric CO_2 . The direct method also removes some of the uncertainty associated with the indirect "gas stripping" method. Isotopic analysis of CO_2 clearly has the potential to provide answers to key questions about the cycling of C in the terrestrial environment.

ACKNOWLEDGMENTS

MFB acknowledges the support of NERC through an Advanced Research Fellowship and SMLH thanks the UK's Centre for Ecology and Hydrology for funding a NERC studentship. We also acknowledge the NERC for providing ¹⁴C support.

REFERENCES

- Atekwana EA, Krishnamurthy RV. 1998. Seasonal variations of dissolved inorganic carbon and δ^{13} C of surface waters: applications of a modified gas evolution technique. *Journal of Hydrology* 205:265–78.
- Bauer JE, Williams PM, Druffel ERM. 1992. Recovery of submilligram quantities of carbon dioxide from gas streams by molecular-sieve for subsequent determination of isotopic (C-13 and C-14) natural abundances. *Analytical Chemistry* 64(7):824–7.
- Billett MF, Palmer SM, Hope D, Deacon C, Storeton-West R, Hargreaves KJ, Flechard C, Fowler D. 2004. Linking land-atmosphere-stream carbon fluxes. *Global Biogeochemical Cycles* 18, GB1024, doi:10.1029/ 2003GB002058.
- Bol RA, Harkness DD. 1995. The use of zeolite molecular sieves for trapping low concentrations of CO₂ from environmental atmospheres. *Radiocarbon* 37(2):643– 7.

- Borges AV, Delille B, Schiettecatte LS, Gazeau F, Abril A, Frankignoulle M. 2004. Gas transfer velocities of CO₂ in three European estuaries (Randers Fjord, Scheldt and Thames). *Limnology and Oceanography* 49:1630–41.
- Grace J, Malhi Y. 2002. Carbon dioxide goes with the flow. *Nature* 416:594–5.
- Hardie SML, Garnett MH, Fallick AE, Rowland AP, Ostle NJ. 2005. Carbon dioxide capture using a zeolite molecular sieve sampling system for isotopic studies (¹³C and ¹⁴C) of respiration. *Radiocarbon* 47(3):441– 51.
- Hope D, Palmer SM, Billett MF, Dawson JJC. 2001. Carbon dioxide and methane evasion from a temperate peatland stream. *Limnology and Oceanography* 46: 847–57.
- Kling GW, Kipphut GW, Miller MC. 1991. Arctic streams and lakes as gas conduits to the atmosphere:

implications for tundra carbon budgets. *Science* 251: 298–301.

- Kroopnick P. 1974. The dissolved O_2 - CO_2 -¹³C system in the eastern equatorial Pacific. *Deep-Sea Research* 21: 211–7.
- Kroopnick P, Deuser WG, Craig H. 1970. Carbon-13 measurements on dissolved inorganic carbon at the North Pacific (1969) GEOSECS station. *Journal of Geophysical Research* 75:7668–71.
- Levin I, Kromer B. 2004. The tropospheric ¹⁴CO₂ level in mid-latitudes of the Northern Hemisphere (1959– 2003). *Radiocarbon* 46(3):1261–72.
- Liss PS, Slater PG. 1974. Flux of gases across the air-sea interface. *Nature* 247:181–4.
- MacIntyre S, Wanninkhof R, Chanton JP. 1995. Trace gas exchange across the air-water interface in freshwater and coastal marine environments. In: Matson PA, Harriss RC, editors. *Biogenic Trace Gases: Measuring Emissions From Soil and Water*. Oxford: Blackwell Science Ltd. p 52–97.
- Mayorga E, Aufdenkampe AK, Masiello CA, Krusche AV, Hedges JI, Quay PD, Richey JE, Brown TA. 2005. Young organic matter as a source of carbon dioxide outgassing from Amazonian rivers. *Nature* 436:538– 41.
- Palmer SM, Hope D, Billett MF, Dawson JJC, Bryant CL. 2001. Sources of organic and inorganic carbon in a headwater stream: evidence from carbon isotope studies. *Biogeochemistry* 52:321–38.
- Pawellek F, Veizer J. 1994. Carbon cycle in the upper Danube and its tributaries: $\delta^{13}C_{DIC}$ constraints. *Israel Journal of Earth Sciences* 43:187–94.
- Quay PD, Wilbur DO, Richey JE, Hedges JI, Devol AH. 1992. Carbon cycling in the Amazon River: implica-

tions from the ¹³C compositions of particles and solutes. *Limnology and Oceanography* 37:857–71.

- Raymond PA, Bauer JE. 2001a. Riverine export of aged terrestrial organic matter to the North Atlantic Ocean. *Nature* 409:497–500.
- Raymond PA, Bauer JE. 2001b. Use of ¹⁴C and ¹³C natural abundances for evaluating riverine, estuarine, and coastal DOC and POC sources and cycling: a review and synthesis. *Organic Geochemistry* 32:469–85.
- Richey JE, Melack JM, Aufdenkampe AK, Ballester VM, Hess LL. 2002. Outgassing from Amazonian rivers and wetlands as a large tropical source of atmospheric CO₂. *Nature* 416:617–20.
- Schiff SL, Aravena R, Trumbore SE, Hinton MJ, Elgood R, Dillon PJ. 1997. Export of DOC from forested catchments on the Precambrian Shield of central Ontario: clues from ¹³C and ¹⁴C. *Biogeochemistry* 36:43– 65.
- Stuiver M, Polach HA. 1977. Discussion: reporting of ¹⁴C data. *Radiocarbon* 19(3):355–63.
- Taylor CD, Ljungdahl PO, Molongoski. 1981. Technique for simultaneous determination of (³⁵S) sulfide and (¹⁴C) carbon dioxide in anaerobic aqueous samples. *Applied and Environmental Microbiology* 41:822–5.
- Wetzel RG. 1983. *Limnology*. 2nd edition. New York: Saunders College Publishing. 860 p.
- Xu S, Anderson R, Bryant C, Cook GT, Dougans A, Freeman S, Naysmith P, Schnabel C, Scott EM. 2004. Capabilities of the new SUERC 5MV AMS facility for ¹⁴C dating. *Radiocarbon* 46(1):59–64.
- Yang C, Telmer K, Veizer J. 1996. Chemical dynamics of the "St Lawrence" riverine system: δD_{H20} , $\delta^{18}O_{H20}$, $\delta^{13}C_{DIC}$, $\delta^{34}S_{sulfate}$, and dissolved ⁸⁷Sr/⁸⁶Sr. *Geochimica et Cosmochimica Acta* 60:851–66.